Employer Sponsered Insurance (ESI)

Fast Facts

March 2019



Business, insurance, state government and you

Working Together to


Insure Oklahoma!

The Insure Oklahoma Employer Sponsored Insurance program is designed to assist small business owners, employees and their dependents with health insurance premiums. Find out more information by visiting www.insureoklahoma.org.

Employer-Sponsored Insurance (ESI)

| | Total Current Enrollment | | | New Enrollment this Month | | |
|-----------|-----------------------------|--------|--------|------------------------------|--------|-------|
| | Male | Female | Total | Male | Female | Total |
| Employee | 4,296 | 6,757 | 11,053 | 190 | 285 | 475 |
| Spouse | 622 | 1,608 | 2,230 | 38 | 58 | 96 |
| Student | 42 | 71 | 113 | 3 | 9 | 12 |
| Dependent | 106 | 107 | 213 | 13 | 9 | 22 |
| Total | 5,066 | 8,543 | 13,609 | 244 | 361 | 605 |

ESI Member Monthly Enrollment



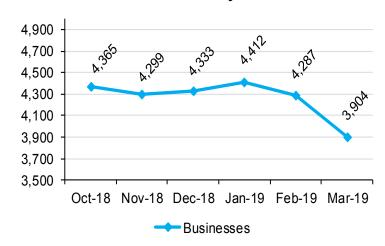
■Male Female Total

Employer Average Cost

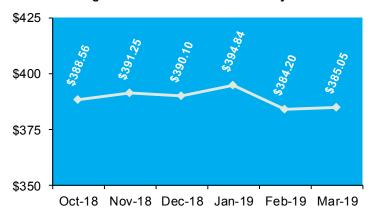


Employer Average Cost

ESI Business Monthly Enrollment



Average OHCA Premium Assistance Payments



| | Business Activity with Employee Participation Counts | | | | | | |
|---------|--|------------|----------|----------|------------|-------|--|
| | *None | 1 to 25 | 26 to 50 | 51 to 99 | 100 & Over | | |
| Current | 91 | 2,939 | 378 | 223 | 242 | 3,873 | |
| New | 0 | 27 | 2 | 2 | 0 | 31 | |
| Total | 91 | 2,966 | 380 | 225 | 242 | 3,904 | |

^{*}Some approved businesses may not have approved employees.

Data is compiled by the Office of Data Governance & Analytics and is valid as of the date of the report; any subsequent figures for this group for this time period may vary. www.insureoklahoma.org

Individual Plan (IP) Fast Facts

March 2019



Business, insurance, state government and you

Working Together to

Insure Oklahoma!

The Insure Oklahoma Individual Plan program is designed to provide Oklahoma individuals with health insurance for themselves and their dependents if eligible. It is available to Oklahomans who are not qualified for an employer-sponsored health plan and work for an Oklahoma small business with 250 or fewer full time employees; temporarily unemployed adults who are eligible to receive unemployment benefits through the Oklahoman Employment Security Commission; or working adults with a disability who work for any size employer and have a "ticket to work". Find out more information by visiting www.insureoklahoma.org

Individual Plan (IP)

| | Total Current Enrollment | | | New Enrollment this Month | | |
|----------|-----------------------------|--------|-------|------------------------------|--------|-------|
| | Male | Female | Total | Male | Female | Total |
| Employee | 1,580 | 2,538 | 4,118 | 256 | 553 | 809 |
| Spouse | 297 | 616 | 913 | 62 | 96 | 158 |
| Student | 68 | 116 | 184 | 19 | 22 | 41 |
| Total | 1,945 | 3,270 | 5,215 | 337 | 671 | 1,008 |

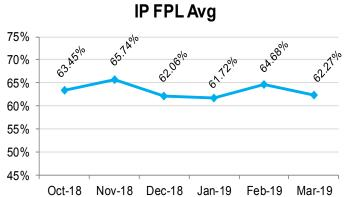
IP Member Monthly Enrollment 2/2 2,760 5,0 6,000 5,000 4,000 3,293 3,191 3,203 3,270 3,180 3.142 3,000 2,000 1,953 1,958 1,973 1.927 1,945 1,880 1,000 Oct-18 Nov-18 Dec-18 Jan-19 Feb-19 Mar-19

Female Total

Male

IP Member Avg Cost





| Average IP | Member Premium* | \$30.59 |
|------------|-----------------|---------|
| | | |