Employer Sponsered Insurance (ESI)

Fast Facts

January 2019

Business, insurance, state government and you Working Together to

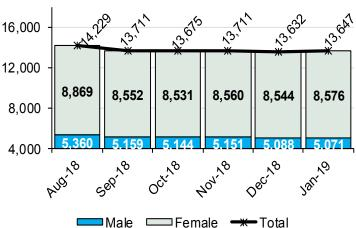
Insure Oklahoma!

The Insure Oklahoma Employer Sponsored Insurance program is designed to assist small business owners, employees and their dependents with health insurance premiums. Find out more information by visiting www.insureoklahoma.org.

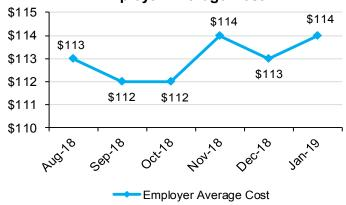
Employer-Sponsored Insurance (ESI)

		Total Current Enrollment			New Enrollment this Month		
	Male	Female	Total	Male	Female	Total	
Employee	4,287	6,803	11,090	281	568	849	
Spouse	629	1,596	2,225	56	89	145	
Student	38	60	98	5	8	13	
Dependent	117	117	234	15	23	38	
Total	5,071	8,576	13,647	357	688	1,045	

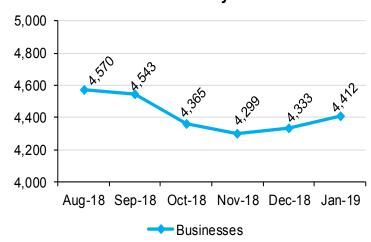
ESI Member Monthly Enrollment



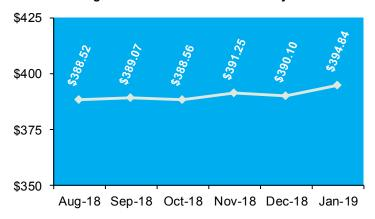
Employer Average Cost



ESI Business Monthly Enrollment



Average OHCA Premium Assistance Payments



	Business Activity with Employee Participation Counts					
	*None	1 to 25	26 to 50	51 to 99	100 & Over	Total
Current	223	3,296	378	213	232	4,342
New	0	48	10	5	7	70
Total	223	3,344	388	218	239	4,412

^{*}Some approved businesses may not have approved employees.

Data is compiled by the Office of Data Governance & Analytics and is valid as of the date of the report; any subsequent figures for this group for this time period may vary. www.insureoklahoma.org

Individual Plan (IP) Fast Facts

January 2019



Business, insurance, state government and you

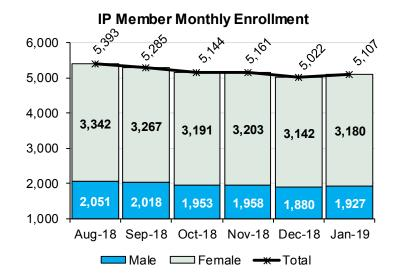
Working Together to

Insure Oklahoma!

The Insure Oklahoma Individual Plan program is designed to provide Oklahoma individuals with health insurance for themselves and their dependents if eligible. It is available to Oklahomans who are not qualified for an employer-sponsored health plan and work for an Oklahoma small business with 250 or fewer full time employees; temporarily unemployed adults who are eligible to receive unemployment benefits through the Oklahoman Employment Security Commission; or working adults with a disability who work for any size employer and have a "ticket to work". Find out more information by visiting www.insureoklahoma.org

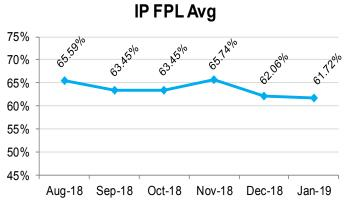
Individual Plan (IP)

	Total Current Enrollment			New Enrollment this Month		
	Male	Female	Total	Male	Female	Total
Employee	1,557	2,436	3,993	254	510	764
Spouse	296	618	914	55	91	146
Student	74	126	200	27	39	66
Total	1,927	3,180	5,107	336	640	976



IP Member Avg Cost





A	A00 T0
Average IP Member Premium*	\$30.70