Employer Sponsered Insurance (ESI)

Fast Facts

November 2018



Business, insurance, state government and you

Working Together to

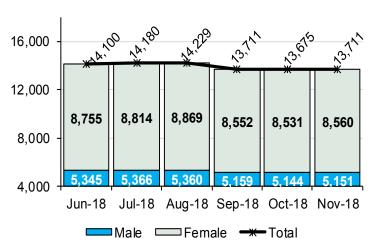
Insure Oklahoma!

The Insure Oklahoma Employer Sponsored Insurance program is designed to assist small business owners, employees and their dependents with health insurance premiums. Find out more information by visiting www.insureoklahoma.org.

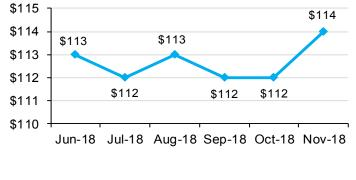
Employer-Sponsored Insurance (ESI)

| | | otal Curr Enrollme | | New Enrollment this Month | | |
|-----------|-------|-----------------------|--------|------------------------------|--------|-------|
| | Male | Female | Total | Male | Female | Total |
| Employee | 4,352 | 6,754 | 11,106 | 218 | 372 | 590 |
| Spouse | 640 | 1,639 | 2,279 | 28 | 77 | 105 |
| Student | 43 | 67 | 110 | 7 | 8 | 15 |
| Dependent | 116 | 100 | 216 | 24 | 15 | 39 |
| Total | 5,151 | 8,560 | 13,711 | 277 | 472 | 749 |

ESI Member Monthly Enrollment



Employer Average Cost

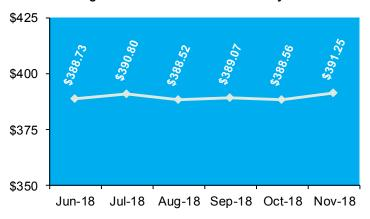


ESI Business Monthly Enrollment



Average OHCA Premium Assistance Payments

Employer Average Cost



| | Busine | ess Acti | vity with E | Employee | Participation | Counts |
|---------|--------|------------|-------------|----------|---------------|--------|
| | *None | 1 to 25 | 26 to 50 | 51 to 99 | 100 & Over | Total |
| Current | 226 | 3,253 | 359 | 216 | 220 | 4,274 |
| New | 0 | 19 | 5 | 1 | 0 | 25 |
| Total | 226 | 3,272 | 364 | 217 | 220 | 4,299 |

^{*}Some approved businesses may not have approved employees.

Data is compiled by the Office of Data Governance & Analytics and is valid as of the date of the report; any subsequent figures for this group for this time period may vary. www.insureoklahoma.org

Individual Plan (IP) Fast Facts

November 2018



Business, insurance, state government and you

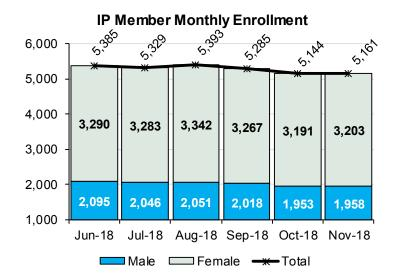
Working Together to

Insure Oklahoma!

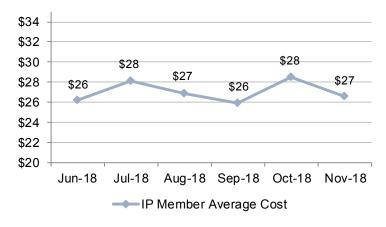
The Insure Oklahoma Individual Plan program is designed to provide Oklahoma individuals with health insurance for themselves and their dependents if eligible. It is available to Oklahomans who are not qualified for an employer-sponsored health plan and work for an Oklahoma small business with 250 or fewer full time employees; temporarily unemployed adults who are eligible to receive unemployment benefits through the Oklahoman Employment Security Commission; or working adults with a disability who work for any size employer and have a "ticket to work". Find out more information by visiting www.insureoklahoma.org

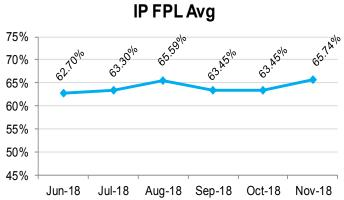
Individual Plan (IP)

| | Total Current Enrollment | | | New Enrollment this Month | | |
|----------|-----------------------------|--------|-------|------------------------------|--------|-------|
| | Male | Female | Total | Male | Female | Total |
| Employee | 1,586 | 2,431 | 4,017 | 232 | 441 | 673 |
| Spouse | 295 | 630 | 925 | 53 | 71 | 124 |
| Student | 77 | 142 | 219 | 20 | 45 | 65 |
| Total | 1,958 | 3,203 | 5,161 | 305 | 557 | 862 |



IP Member Avg Cost





| Average IP Member Premium* \$30.87 |
|------------------------------------|
|------------------------------------|