Employer Sponsered Insurance (ESI) Fast Facts

November 2016



Business, insurance, state government and you

Working Together to

Insure Oklahoma!

The Insure Oklahoma Employer Sponsored Insurance program is designed to assist small business owners, employees and their dependents with health insurance premiums. Find out more information by visiting <u>www.insureoklahoma.org</u>.

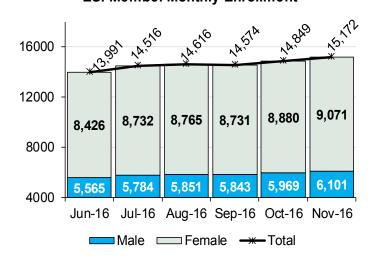
Employer-Sponsored Insurance (ESI)

	Total Current Enrollment			New Enrollment this Month		
	Male	Female	Total	Male	Female	Total
Employee	5,176	7,208	12,384	270	404	674
Spouse	743	1,684	2,427	51	75	126
Student	56	64	120	3	6	9
Dependent	126	115	241	21	14	35
Total	6,101	9,071	15,172	345	499	844

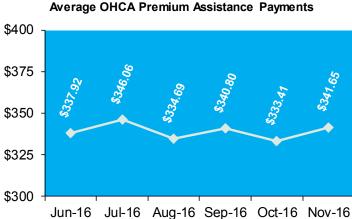
	Business Activity with Employee Participation Counts									
	*None	1 to 25	26 to 50	51 to 99	100 & Over	Total				
Current	108	3,277	318	170	147	4,020				
New	0	26	10	4	1	41				
Total	108	3,303	328	174	148	4,061				

*Some approved businesses may not have approved employees.

ESI Member Monthly Enrollment







Data is compiled by the Office of Data Governance & Analytics and is valid as of the date of the report; any subsequent figures for this group for this time period may vary. www.insureoklahoma.org

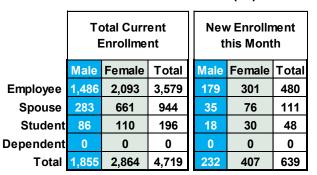
OHCA is in compliance with the Title VI and Title VI of the 1964 Civil Rights Act and the Rehabilitation Act of 1973. This document can be viewed on OHCA's website www.okhca.org under Research/Statistics and Data. The Oklahoma Health Care Authority does not discriminate on the basis of race, color, national origin, sex, religion, age or disability in employment or the provision of services.

Individual Plan (IP) Fast Facts November 2016

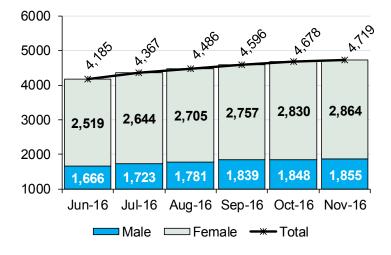


Working Together to Insure Oklahoma!

The Insure Oklahoma Individual Plan program is designed to provide Oklahoma individuals with health insurance for themselves and their dependents if eligible. It is available to Oklahomans who are not qualified for an employer-sponsored health plan and work for an Oklahoma small business with 250 or fewer full time employees; temporarily unemployed adults who are eligible to receive unemployment benefits through the Oklahoman Employment Security Commission; or working adults with a disability who work for any size employer and have a "ticket to work". Find out more information by visiting <u>www.insureoklahoma.org</u>



Individual Plan (IP)



IP Member Monthly Enrollment

Average IP Member Premium*	\$38.05

Additional analytics of the IP program will occur in subsequent fast facts

Data is compiled by the Office of Data Governance & Analytics and is valid as of the date of the report; any subsequent figures for this group for this time period may vary. www.insureoklahoma.org