Insure Oklahoma Fast Facts



Business, insurance, state government and you Working Together to *Insure Oklahoma!*

August 2015

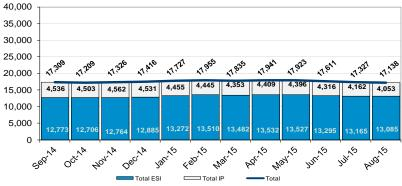
Insure Oklahoma is an innovative program Oklahoma has created to bridge the gap in the health care coverage for low-income working adults. Under the Employer-Sponsored Insurance (ESI) program, premium costs are shared by the state (60 percent), the employer (25 percent) and the employee (15 percent). The Individual Plan (IP) allows people who can't access the benefits through their employer, including those who are self-employed or may be temporarily unemployed, to buy health insurance directly through the state. Find out more information by visiting www.insureoklahoma.org or by calling 1-888-365-3742.

Insure Oklahoma Total Enrollment

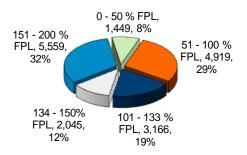
Qualifying Enrollment		Enrollment	% of Total
Employer Sponsored Insurance (ESI) Employer Sponsored Insurance (ESI)	Employee Spouse	10,820 1,952	63.13% 11.39%
Individual Plan (IP)	Employee	3,042	17.75%
Individual Plan (IP)	Spouse	841	4.91%
Student (ESI)		92	0.54%
Student (IP)		170	0.99%
Dependent (ESI)		221	1.29%
Dependent (IP)		0	0.00%
Businesses		3,597	
Carriers / HealthPlans		30 / 488	
Primary Care Physician		2,429	

Total Enrollment	47 420	ESI	13,085	76%
i otai Enrollment	17,138	IP	-,	24%

Total Insure Oklahoma Member Monthly Enrollment



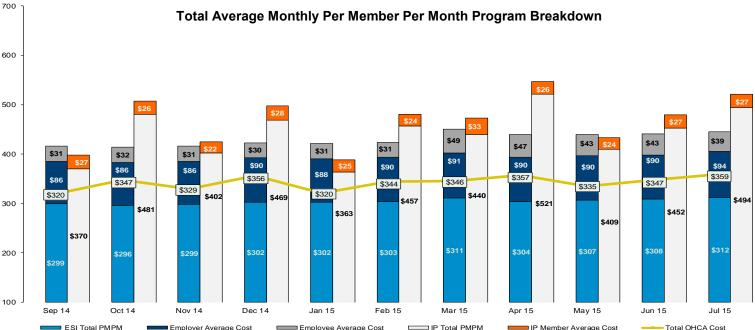
Federal Poverty Level Breakdown of Total Enrollment



*IP qualifying FPL decreased to 100%

Currently Enrolled		Change from Previous Year
Businesses	3,597	-15%
ESI Enrollees	13,085	1%
IP Enrollees	4,053	-13%

Latest Monthly Marketing Statistics	
Call Center - Calls Answered	3,825



Insure Oklahoma Fast Facts

oklahoma oklahoma

Business, insurance, state government and you Working Together to *Insure Oklahoma!*

August 2015

November 2005 Oklahoma implemented Insure Oklahoma Employer Sponsored Insurance (ESI), the

premium assistance for health insurance coverage targeting some 50,000 low-wage

working adults in Oklahoma.

January 2007 Insure Oklahoma implements the Individual Plan (IP) to assist sole proprieetors (self

employed), certain unemployed individuals, and working individuals who do not have access

to small group health coverage.

November 2007 Increased Insure Oklahoma ESI qualifying income guidelines from 185 to 200 percent of the

federal poverty level.

ESI available to businesses with 25 to 50 employees.

March 2009 Expanded IP to offer coverage for full-time Oklahoma college students within qualifying

income guidelines age 19 through 22.

ESI available to businesses with 50 to 99 employees.

August 2010 Expanded ESI to offer coverage for dependent children of Insure Oklahoma members that

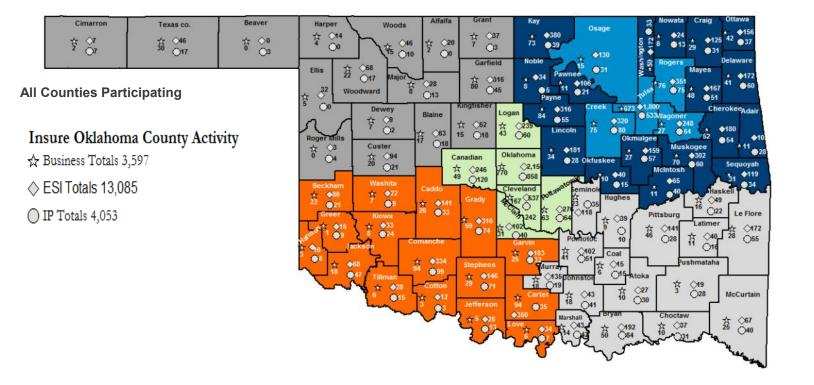
are between 186 to 200 percent of the federal poverty level.

September 2010 Expanded IP to offer coverage for dependent children of Insure Oklahoma members that are

between 186 to 200 percent of the federal poverty level.

January 2014 Decreased Insure Oklahoma IP qualifying income guidelines from 200 to 100 percent of the

federal poverty level.



Data is compiled by Reporting and Statistics and valid as of the date of the report; any subsequent figures for this group for this time period may vary. www.insureoklahoma.org