Employer Sponsored Insurance (ESI)

Fast Facts

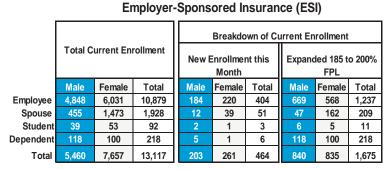


American,

1.230

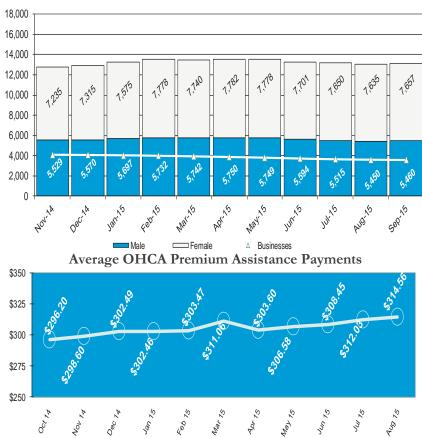
September 2015

The Insure Oklahoma Employer Sponsored Insurance program is designed to assist small business owners, employees and their dependents with health insurance premiums. Find out more information by visiting www.insureoklahoma.org.



Г	Business	•	Employee Pa	rticipation				
L	Counts							
	0 to 25	26 to 50	51 to 100	Total				
Current	3,245	200	95	3,540				
New	19	4	1	24				
Total	3,264	204	96	3,564				

Some approved businesses may not have approved employees.



Member and Employer Monthly Enrollment

Effective February 2007 OHCA Per Member Per Month reporting will be of the previous month due to semi-monthly payments verses monthly payments

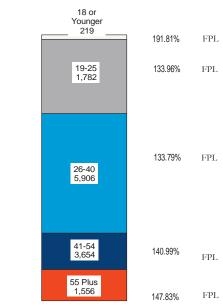
Multiple, 0 Caucasian, American 10,849 Indian, 783 Asian or Pacific Islander, 255 Black or African

Race Breakdown of ESI Members

Hispanic Ethnicity 1,058

Race is self-reported by members at the time of enrollment. The multiple race members have selected two or more races. Hispanic is an ethnicity not a race. Hispanics can be of any race and are accounted for in a race category above

Age Breakdown with Average Federal Poverty Level of ESI Members



Federal Poverty Level is used to determine income qualification.

	Insure Oklahoma ESI by Region						
	Employers	Employee/ Spouse	Participating Counties				
Region 1	408	1,812	16 of 16				
Region 2	233	837	16 of 16				
Region 3	1,112	3,533	6 of 6				
Region 4	850	2,834	5 of 5				
Region 5	637	2,874	18 of 18				
Region 6	324	1,227	16 of 16				
Total	3,564	13,117	77 of 77				

Regions identified on Insure Oklahoma/OEPIC Region map on next page.

Data is compiled by Reporting and Statistics and valid as of the date of the report; any subsequent figures for this group for this time period may vary. www.insureoklahoma.org

This publication is authorized by the Oklahoma Health Care Authority in accordance with state and federal regulations. Cost of the printing was \$1.75 for 5 copies. A copy has been given to the Oklahoma Department of Libraries. OHCA is in compliance with the Title VI and Oklahoma Health Care Authority does not discriminate on the basis of race, color, national origin, sex, religion, age or disability in employment or the provision of services

Individual Plan (IP) Fast Facts



Business, insurance, state government and you Working Together to Insure Oklahoma!

September 2015

The Insure Oklahoma Individual Plan program is designed to provide Oklahoma individuals with health insurance for themselves and their dependents if eligible. It is available to Oklahomans who are not qualified for an employer-sponsored health plan and work for an Oklahoma small business with 99 or fewer full time employees; temporarily unemployed adults who are eligible to receive unemployment benefits through the Oklahoman Employment Security Commission; or working adults with a disability who work for any size employer and have a "ticket to work". Find out more information by visiting <u>www.insureoklahoma.org</u>.

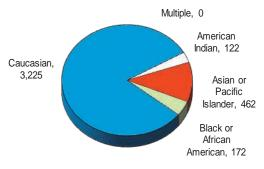
Individual Plan (IP) **Total Current Enrollment** New Enrollment this Month Male Female Total Male Female Total Employee 1.286 1,704 2,990 13 24 37 Spouse 217 607 824 2 8 6 65 1 Student 102 167 11 12 Dependent 0 0 0 0 0 0 Total 1.568 2.413 3,981 16 41 57

IP Application Type Breakdown



Unduplicated Counts	
IP Members SFY2016 (July 2015 - Current)	4,506
IP Members Since Program Inception March 2007	42,542
Miscellaneous	
Average IP Member Premium*	\$36.90
Average Federal Poverty Level of IP Members	61.36%
Federal Poverty Level is used to determine income qualification.	

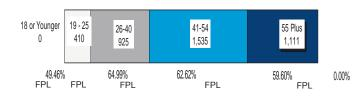
Race Breakdown of IP Members



Hispanic Ethnicity 204

Race is self-reported by members at the time of enrollment. The multiple race members have selected two or more races. Hispanic is an ethnicity not a race Hispanics can be of any race and are accounted for in a race category above.

IP Age Breakdown with Average Federal Poverty Level for each group.



*Dependents effective 9/1/2010 doesn't show on graph being a small group at this time.

*IP qualifying FPL decreased to 100%

Insure Oklahoma/OEPIC Region Map

					i i e i te gi e i i	map	1					01
		Cimarron	Texas	Beaver	Harper	Woods	Alfalfa	Grant	Kay	Osage	Nowata Cra	Ottawa
_					Woodw		Najor	Garfield	Noble 5 P	awnee 4	Rogers May	Delawar es 5
	ไทรเ	ire Oklahom	na IP by R	egion	an	Dewey	Blaine	ngfisher	Payne	Creek	ulsa Wagoner d	herokee
	PCP	Participating Counties	Members	Participating Counties	Roger Mills	Custer	Ca		Lincoln		ulgee	ee Sequoy
Region 1	283	16 of 16	514	16 of 16	Beckham	Washita	Caddo		3 Cleveland	ind ¹⁹	McIntosh	Haskell
Region 2	123	16 of 16	167	16 of 16				Grady 4	Cleveland at a c	eminol Hughes	4	LeFk
Region 3	830	6 of 6	1,364	6 of 6	Greer	Kiowa	1	ľ.	Clain Pot	my F	Pittsburg Latin	
Region 4	666	5 of 5	748	5 of 5	Harmon	G	omanche		and the second	ntotoc	6	
Region 5	302	18 of 18	650	18 of 18	Jackson			Stephens	1	Coal	6 Pushmata	ha
Region 6	277	16 of 16	538	16 of 16		Tillman	Cotton		Murray Carter	nnston Atok		
			3,981	77 of 77		1945		Jefferson	Garter			McCurt

Data is compiled by Reporting and Statistics and valid as of the date of the report; any subsequent figures for this group for this time period may vary. www.insureoklahoma.org

This publication is authorized by the Oklahoma Health Care Authority in accordance with state and federal regulations. Cost of the printing was \$1.75 for 5 copies. A copy has been given to the Oklahoma Department of Libraries. OHCA is in compliance with the Title VI and Title VII of the 1964 Civil Rights Act and the Rehabilitation Act of 1973. This document can be viewed on OHCA's website www.okhca.org/ research/data. The Oklahoma Health Care Authority does not discriminate on the basis of race, color, national origin, sex, religion, age or disability in employment or the provision of services.