Employer Sponsored Insurance (ESI)

Fast Facts

January 2015



Business, insurance, state government and you Working Together to Insure Oklahoma!

The Insure Oklahoma Employer Sponsored Insurance program is designed to assist small business owners, employees and their dependents with health insurance premiums. Find out more information by visiting www.insureoklahoma.org.

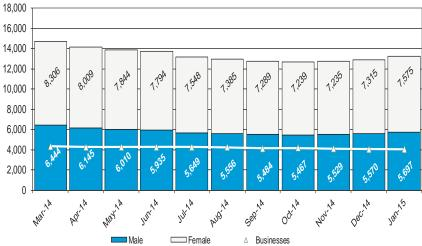
Employer-Sponsored Insurance (ESI)

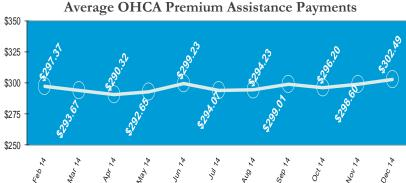
	Total Current Enrollment			Breakdown of Current Enrollment					
				New Enrollment this Month			Expanded 185 to 200% FPL		
	Male	Female	Total	Male	Female	Total	Male	Female	Total
Employee	5,071	5,878	10,949	304	403	707	661	489	1,150
Spouse	457	1,537	1,994	21	52	73	44	174	218
Student	43	62	105	2	1	3	5	11	16
Dependent	126	98	224	4	6	10	126	98	224
Total	5,697	7,575	13,272	331	462	793	836	772	1,608

	Business Activity with Employee Participation					
L	Counts					
	0 to 25	26 to 50	51 to 100	Total		
Current	3,708	210	77	3,995		
New	33	2	4	39		
Total	3,741	212	81	4,034		

Some approved businesses may not have approved employees.

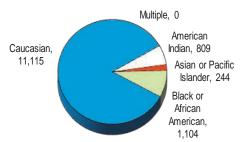
Member and Employer Monthly Enrollment





Effective February 2007 OHCA Per Member Per Month reporting will be of the previous month due to semi-monthly

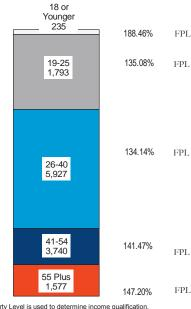
Race Breakdown of ESI Members



Hispanic Ethnicity 1,025

Race is self-reported by members at the time of enrollment. The multiple race members have selected two or more races. Hispanic is an ethnicity not a race. Hispanics can be of any race and are accounted for in a race category above.

Age Breakdown with Average Federal **Poverty Level of ESI Members**



Federal Poverty Level is used to determine income qualification

	Insure Oklahoma ESI by Region				
	Employers	Employee/ Spouse	Participating Counties		
Region 1	461	1,753	16 of 16		
Region 2	264	797	16 of 16		
Region 3	1,241	3,716	6 of 6		
Region 4	1,005	2,957	5 of 5		
Region 5	702	2,734	18 of 18		
Region 6	361	1,315	16 of 16		
Total	4,034	13,272	77 of 77		

Regions identified on Insure Oklahoma/OEPIC Region map on next page.

Data is compiled by Reporting and Statistics and valid as of the date of the report; any subsequent figures for this group for this time period may vary. www.insureoklahoma.org

Individual Plan (IP) Fast Facts

January 2015



Business, insurance, state government and you Working Together to *Insure Oklahoma!*

The Insure Oklahoma Individual Plan program is designed to provide Oklahoma individuals with health insurance for themselves and their dependents if eligible. It is available to Oklahomans who are not qualified for an employer-sponsored health plan and work for an Oklahoma small business with 99 or fewer full time employees; temporarily unemployed adults who are eligible to receive unemployment benefits through the Oklahoman Employment Security Commission; or working adults with a disability who work for any size employer and have a "ticket to work". Find out more information by visiting www.insureoklahoma.org.

Individual Plan (IP)

	Total Current Enrollment			
	Male	Female	Total	
Employee	1,484	1,839	3,323	
Spouse	241	714	955	
Student	63	114	177	
Dependent	0	0	0	
Total	1,788	2,667	4,455	

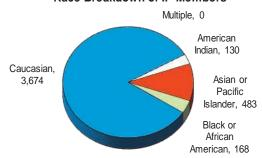
New Enrollment this Month					
Male	Female	Total			
16	35	51			
4	1	5			
1	6	7			
0	0	0			
21	42	63			

IP Application Type Breakdown



Unduplicated Counts	
IP Members SFY2015 (July 2014 - Current)	5,853
IP Members Since Program Inception March 2007	41,687
Miscellaneous	
Average IP Member Premium*	\$36.69
Average Federal Poverty Level of IP Members	61.51%
Federal Poverty Level is used to determine income qualification.	


Race Breakdown of IP Members



Hispanic Ethnicity 189

Race is self-reported by members at the time of enrollment. The multiple race members have selected two rmore races. Hispanic is an ethnicity not a race Hispanics can be of any race and are accounted for in a race category above.

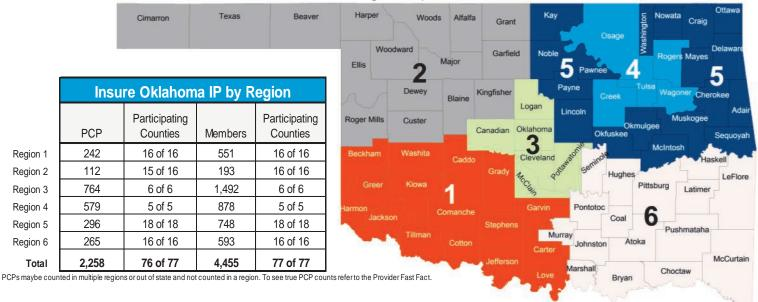
IP Age Breakdown with Average Federal Poverty Level for each group.



^{*}Dependents effective 9/1/2010 doesn't show on graph being a small group at this time.

*IP qualifying FPL decreased to 100%.

Insure Oklahoma/OEPIC Region Map



Data is compiled by Reporting and Statistics and valid as of the date of the report; any subsequent figures for this group for this time period may vary. www.insureoklahoma.org