Employer Sponsored Insurance (ESI)

Fast Facts

February 2014



Business, insurance, state government and you Working Together to *Insure Oklahoma!*

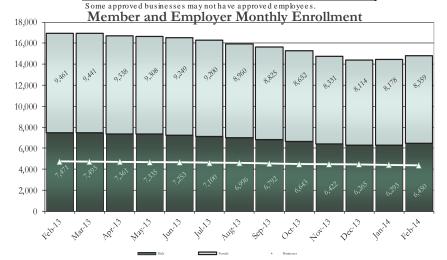
The Insure Oklahoma Employer Sponsored Insurance program is designed to assist small business owners, employees and their dependents with health insurance premiums. Find out more information by visiting www.insureoklahoma.org.

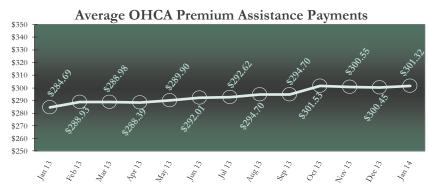
Employer-Sponsored Insurance (ESI)

	т	Total Current Enrollment			Breakdown		
					New Enrollment Month		
	Male	Female	Total	П	Male	Female	7
Employee	5,739	6,368	12,107	П	229	212	
Spouse	536	1,782	2,318	П	11	35	
Student	47	75	122	П	1	2	
Dependent	128	134	262	П	0	2	
Total	6,450	8,359	14,809	П	241	251	

В	Breakdown of Current Enrollment					
New Enrollment this Month			Expanded 185 to 200% FPL			
Male	Female	Total	Male	Female	Total	
229	212	441	706	602	1,308	
11	35	46	76	191	267	
1	2	3	7	11	18	
0	2	2	128	134	262	
241	251	492	917	938	1,855	

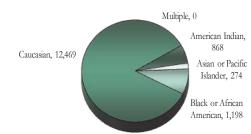
	Business Activity with Employee Participation Counts							
	0 to 25	0 to 25 26 to 50 51 to 100 Total						
Current	4,027	232	103	4,362				
New	27	3	0	30				
Total	4,054	235	103	4,392				





Effective February 2007 OHCA Per Member Per Month reporting will be of the previous month due to semi-monthly payments verses monthly payments.


Race Breakdown of ESI Members



Hispanic 992

Race is self-reported by members at the time of enrollment. The multiple race members have selected two or more races. Hispanic is an ethnicity not a race. Hispanics can be of any race and are accounted for in a race category above.

Age Breakdown with Average Federal Poverty Level of ESI Members



Federal Poverty Level is used to determine income qualification.

	Insure Oklahoma ESI by Region				
	Employers	Employee/ Spouse	Participating Counties		
Region 1	500	1,921	16 of 16		
Region 2	289	896	16 of 16		
Region 3	1,336	4,006	6 of 6		
Region 4	1,115	3,427	5 of 5		
Region 5	748	3,021	18 of 18		
Region 6	404	1,538	16 of 16		
Total	4,392	14,809	77 of 77		

Regions identified on Insure Oklahoma/OEPIC Region map on next page.

Data is compiled by Reporting and Statistics and valid as of the date of the report; any subsequent figures for this group for this time period may vary. www.insureoklahoma.org

Individual Plan (IP) Fast Facts

insure oklahoma

Business, insurance, state government and you Working Together to *Insure Oklahoma!*

American, 179

February 2014

The Insure Oklahoma Individual Plan program is designed to provide Oklahoma individuals with health insurance for themselves and their dependents if eligible. It is available to Oklahomans who are not qualified for an employer-sponsored health plan and work for an Oklahoma small business with 99 or fewer full time employees; temporarily unemployed adults who are eligible to receive unemployment benefits through the Oklahoman Employment Security Commission; or working adults with a disability who work for any size employer and have a "ticket to work". Find out more information by visiting www.insureoklahoma.org.

Individual Plan (IP)

	Total Current Enrollment					
	Male Female Total					
Employee	1,595	1,976	3,571			
Spouse	282	815	1,097			
Student	67	107	174			
Dependent	0	0	0			
Total	1,944	2,898	4,842			

	Breakdown of Current Enrollment					
New Enrollment this Month			Exp	Expanded 185 to 200% FPL*		
Male	Female	Total	Male	Female	Total	
14	24	38	0	0	0	
2	7	9	0	0	0	
0	1	1	0	0	0	
0	0	0	0	0	0	
16	32	48	0	0	0	

*IP qualifying FPL decreased to 100%.

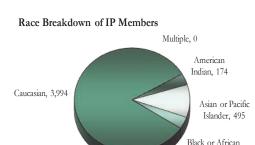
IP Application Type Breakdown



Unduplicated Counts	
IP Members SFY2014 (July 2013 - Current)	15,913
IP Members Since Program Inception March 2007	40,563
Miscellaneous	
Average IP Member Premium*	\$37.88
Average Federal Poverty Level of IP Members	64.66%
Federal Poverty Level is used to determine income qualification.	

*IP qualifying FPL decreased to 100%.

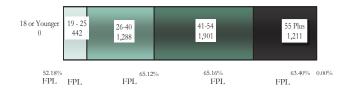
Insure Oklahoma/OEPIC Region Map




Hispanic 198

Race is self-reported by members at the time of enrollment. The multiple race members have selected two or more races. Hispanic is an ethnicity not a race. Hispanics can be of any race and are accounted for in a race category above.

IP Age Breakdown with Average Federal Poverty Level for each group.



^{*}Dependents effective 9/1/2010 doesn't show on graph being a small group at this time.



Data is compiled by Reporting and Statistics and valid as of the date of the report; any subsequent figures for this group for this time period may vary.