Insure Oklahoma Fast Facts

November 2013



Business, insurance, state government and you Working Together to *Insure Oklahoma!*

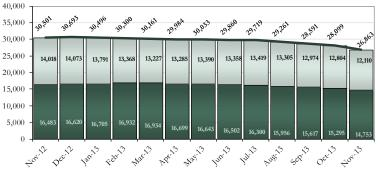
Insure Oklahoma is an innovative program Oklahoma has created to bridge the gap in the health care coverage for low-income working adults. Under the Employer-Sponsored Insurance (ESI) program, premium costs are shared by the state (60 percent), the employer (25 percent) and the employee (15 percent). The Individual Plan (IP) allows people who can't access the benefits through their employer, including those who are self-employed or may be temporarily unemployed, to buy health insurance directly through the state. Find out more information by visiting <u>www.insureoklahoma.org</u> or by calling 1-888-365-3742.

Insure Oklahoma Total Enrollment

Qualifying Enrollment		Enrollment	% of Total
Employer Sponsored Insurance (ESI)	Employee	11,976	44.58%
Employer Sponsored Insurance (ESI)	Spouse	2,351	8.75%
Individual Plan (IP)	Employee	8,736	32.52%
Individual Plan (IP)	Spouse	2,875	10.70%
Student (ESI)		106	0.39%
Student (IP)		393	1.46%
Dependent (ESI)		320	1.19%
Dependent (IP)		106	0.39%
Businesses		4,494	
Carriers / HealthPlans		22 / 488	
Primary Care Physician		1,998	

Total Enrollment	26,863	ESI	14,753	55%
	20,803	IP	12,110	45%

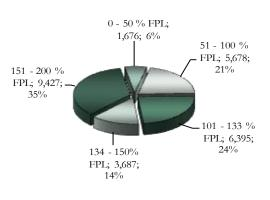
Total Insure Oklahoma Member Monthly Enrollment



525

500

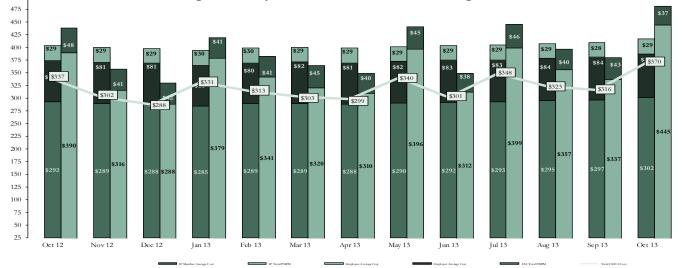
Federal Poverty Level Breakdown of Total Enrollment



Currently Enro	lled	Change from Previous Year
Businesses	4,494	-6%
ESI Enrollees	14,753	-10%
IP Enrollees	12,110	-14%

Latest Monthly Marketing Statistics	
Web Hits on InsureOklahoma.org	41,127
Call Center - Calls Answered	9,414

Total Average Monthly Per Member Per Month Program Breakdown



All the state share of the Insure Oklahoma program costs are budgeted from the state's tobacco tax revenues. (All financial information is previous month activity.)

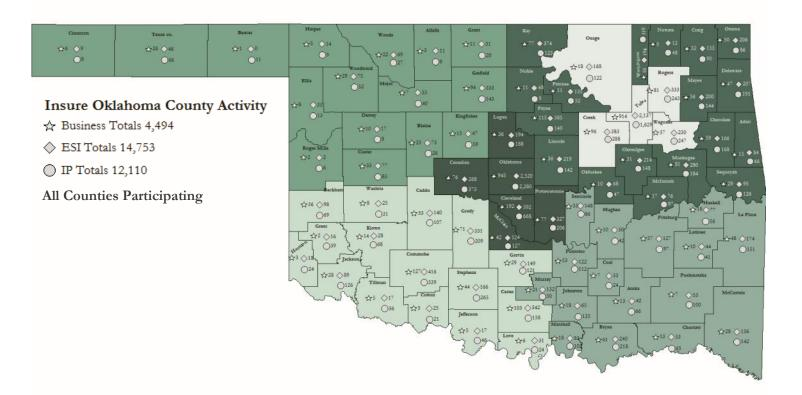
Data is compiled by Reporting and Statistics and valid as of the date of the report; any subsequent figures for this group for this time period may vary. www.insureoklahoma.org

Insure Oklahoma Fast Facts

November 2013



November 2005	Oklahoma implemented Insure Oklahoma Employer Sponsored Insuranœ (ESI), the premium assistanœ for health insuranœ œverage targeting some 50,000 low- wage working adults in Oklahoma.
January 2007	Insure Oklahoma implements the Individual Plan (IP) to assist sole proprieetors (self employed), œrtain unemployed individuals, and working individuals who do not have access to small group health coverage.
November 2007	Increased Insure Oklahoma ESI qualifying income guidelines from 185 to 200 percent of the federal poverty level.
	ESI available to businesses with 25 to 50 employees.
March 2009	Expanded IP to offer coverage for full-time Oklahoma college students within qualifying income guidelines age 19 through 22.
	ESI available to businesses with 50 to 99 employees.
August 2010	Expanded ESI to offer coverage for dependent children of Insure Oklahoma members that are between 186 to 200 percent of the federal poverty level.
September 2010	Expanded IP to offer coverage for dependent children of Insure Oklahoma members that are between 186 to 200 percent of the federal poverty level.



Data is compiled by Reporting and Statistics and valid as of the date of the report; any subsequent figures for this group for this time period may vary. www.insureoklahoma.org

This publication is authorized by the Oklahoma Health Care Authority in accordance with state and federal regulations. Cost of the printing was \$1.75 for 5 copies. A copy has been given to the Oklahoma Department of Libraries. OHCA is in compliance with the Title VI and Title VII of the 1964 Civil Rights Act and the Rehabilitation Act of 1973. This document can be viewed on OHCA's website www.okhca.org under Research/Statistics and Data. The Oklahoma Health Care Authority does not discriminate on the basis of race, color, national origin, sex, religion, age or disability in employment or the provision of services.