Employer Sponsored Insurance (ESI)

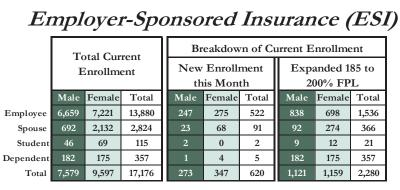
Business, insurance, state government and you Working Together to Insure Oklahoma!

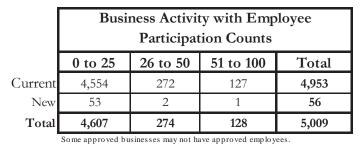
Fast Facts

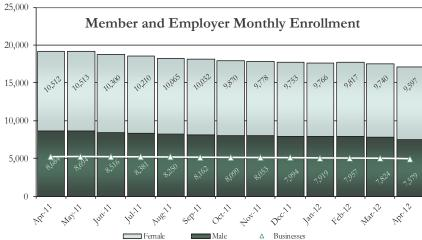


April 2012


The Insure Oklahoma Employer Sponsored Insurance program is designed to assist small business owners, employees and their dependents with health insurance premiums. Find out more information by visiting www.insureoklahoma.org.





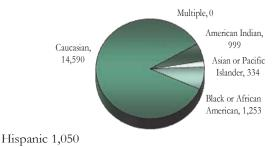


Average OHCA Premium Assistance Payments

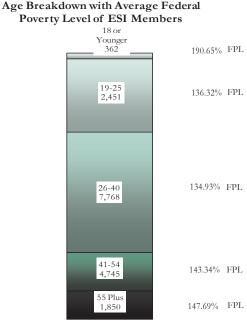


Effective February 2007 OHCA Per Member Per Month reporting will be of the previous month due to semi-monthly payments rses monthly payments

Race Breakdown of ESI Members



Race is self-reported by members at the time of enrollment. The multiple race members have selected two or more races. Hispanic is an ethnicity not a race. Hispanics can be of any race and are accounted for in a race category above.



Federal Poverty Level is used to determine income qualification.

	Insure Oklahoma ESI by Region							
	Employers	Employee/ Spouse	Participating Counties					
Region 1	576	2,121	16 of 16					
Region 2	332	1,010	16 of 16					
Region 3	1,532	4,763	6 of 6					
Region 4	1,307	3,999	5 of 5					
Region 5	809	3,464	18 of 18					
Region 6	453	1,819	16 of 16					
Total	5,009	17,176	77 of 77					

Regions identified on Insure Oklahoma/OEPIC Region map on next page.

Data is compiled by Reporting and Statistics and valid as of the date of the report; any subsequent figures for this group for this time period may vary. www.insureoklahoma.org

This publication is authorized by the Oklahoma Health Care Authority in accordance with state and federal regulations. Cost of the printing was \$1.75 for 5 copies. A copy has been given to the Oklahoma Department of Libraries. OHCA is in compliance with the Title VI and Title VII of the 1964 Civil Rights Act and the Rehabilitation Act of 1973. This document can be viewed on OHCA's website www.okhca.org/research/data. The Okla homa Health Care Authority does not discriminate on the basis of race, color, national origin, sex, religion, age or disability in employment or the provision of services.

Individual Plan (IP) Fast Facts



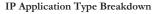
Business, insurance, state government and you Working Together to *Insure Oklahoma!*

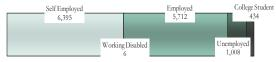
April 2012

The Insure Oklahoma Individual Plan program is designed to provide Oklahoma individuals with health insurance for themselves and their dependents if eligible. It is available to Oklahomans who are not qualified for an employer-sponsored health plan and work for an Oklahoma small business with 99 or fewer full time employees; temporarily unemployed adults who are eligible to receive unemployment benefits through the Oklahoman Employment Security Commission; or working adults with a disability who work for any size employer and have a "ticket to work". Find out more information by visiting <u>www.insureoklahoma.org</u>.

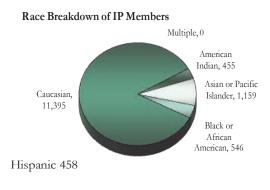
	Total Current Enrollment				Breakdown of Current Enrollment							
					New Enrollment this Month				Expanded 185 to 200% FPL			
	Male	Female	Total		Male	Female	Total		Male	Female	Total	
Employee	4,466	5,414	9,880		82	168	250		370	383	753	
Spouse	765	2,372	3,137		25	34	59		61	199	260	
Student	177	257	434		6	9	15		8	14	22	
Dependent	59	45	104		5	3	8		59	45	104	
Total	5,467	8,088	13,555		118	214	332		498	641	1,139	

Individual Plan (IP)






Unduplicated Counts	
IP Members SFY2012 (July 2011 - Current)	19,330
IP Members Sinœ Program Inœption March 2007	32,372
Miscellaneous	
Average IP Member Premium	\$62.12
Average Federal Poverty Level of IP Members	110.33%
Federal Poverty Level is used to determine income qualification.	

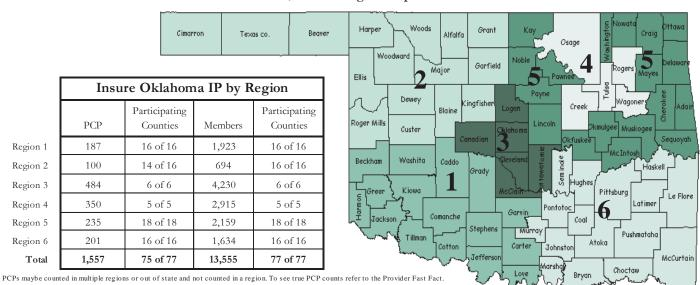


Race is self-reported by members at the time of enrollment. The multiple race members have selected two or more races. Hispanic is an ethnicity not a race. Hispanics can be of any race and are accounted for in a race category above.

IP Age Breakdown with Average Federal Poverty Level for each group.



*Dependents effective 9/1/2010 doesn't show on graph being a small group at this time.



Data is compiled by Reporting and Statistics and valid as of the date of the report; any subsequent figures for this group for this time period may vary. www.insureoklahoma.org

This publication is autorized by the Oklahoma Health Care Authority in accordance with state and federal regulations. Cost of the printing was \$1.75 for 5 copies. A copy has been given to the Oklahoma Department of Libraries. OHCA is in compliance with the Title VI and Title VII of the 1964 Civil Rights Act and the Rehabilitation Act of 1973. This document can be viewed on OHCA's website www.okhca.org/research/data. The Oklahoma Health Care Authority does not discriminate on the basis of race, color, national origin, sex, religion, age or disability in employment or the provision of services.

Insure Oklahoma/OEPIC Region Map