Employer Sponsored Insurance (ESI)

Fast Facts

November 2012



Business, insurance, state government and you Working Together to *Insure Oklahoma!*

The Insure Oklahoma Employer Sponsored Insurance program is designed to assist small business owners, employees and their dependents with health insurance premiums. Find out more information by visiting www.insureoklahoma.org.

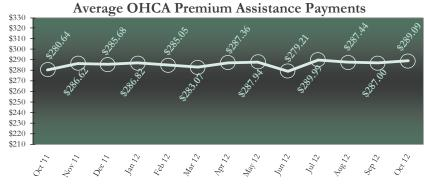
Employer-Sponsored Insurance (ESI)

	Tatal Comment				Breakdown of Current Enrollment					
	Total Current Enrollment			New Enrollment this Month			Expanded 185 to 200% FPL			
	Male	Female	Total	П	Male	Female	Total	Male	Female	Total
Employee	6,461	6,812	13,273	П	267	281	548	859	656	1,515
Spouse	629	2,080	2,709	П	26	47	73	83	254	337
Student	43	74	117	П	1	0	1	13	13	26
Dependent	204	180	384		5	6	11	204	180	384
Total	7,337	9,146	16,483		299	334	633	1,159	1,103	2,262

	Business Activity with Employee Participation Counts								
	0 to 25 26 to 50 51 to 100 Total								
Current	4,378	254	105	4,737					
New	42	3	2	47					
Total	4,420 257 107 4,784								
Some approved businesses may not have approved employees.									

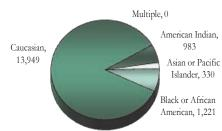
20,000
18,000
14,000
12,000
10,000
4,000
2,000

April peril peril



Effective February 2007 OHCA Per Member Per Month reporting will be of the previous month due to semi-monthly payments verses monthly payments.

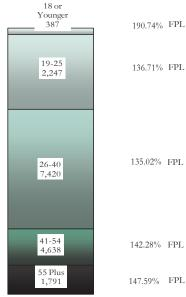
Race Breakdown of ESI Members



Hispanic 1,085

Race is self-reported by members at the time of enrollment. The multiple race members have selected two or more races. Hispanic is an ethnicity not a race. Hispanics can be of any race and are accounted for in a race category above.

Age Breakdown with Average Federal Poverty Level of ESI Members



Federal Poverty Level is used to determine income qualification.

	Insure Oklahoma ESI by Region					
	Employers	Employee/ Spouse	Participating Counties			
Region 1	544	2,060	16 of 16			
Region 2	310	966	16 of 16			
Region 3	1,467	4,565	6 of 6			
Region 4	1,235	3,832	5 of 5			
Region 5	780	3,278	18 of 18			
Region 6	448	1,782	16 of 16			
Total	4,784	16,483	77 of 77			

Regions identified on Insure Oklahoma/OEPIC Region map on next page.

Data is compiled by Reporting and Statistics and valid as of the date of the report; any subsequent figures for this group for this time period may vary. www.insureoklahoma.org

Individual Plan (IP) Fast Facts



Business, insurance, state government and you Working Together to *Insure Oklahoma!*

November 2012

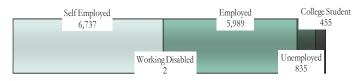
The Insure Oklahoma Individual Plan program is designed to provide Oklahoma individuals with health insurance for themselves and their dependents if eligible. It is available to Oklahomans who are not qualified for an employer-sponsored health plan and work for an Oklahoma small business with 99 or fewer full time employees; temporarily unemployed adults who are eligible to receive unemployment benefits through the Oklahoman Employment Security Commission; or working adults with a disability who work for any size employer and have a "ticket to work". Find out more information by visiting www.insureoklahoma.org.

Individual Plan (IP)

	Total Current Enrollment					
Male Female To						
Employee	4,559	5,634	10,193			
Spouse	785	2,443	3,228			
Student	195	260	455			
Dependent	64	78	142			
Total	5,603	8,415	14,018			

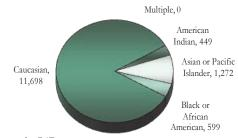
	Breakdown of Current Enrollment						
New Enrollment this Month				Expanded 185 to 200% FPL			
Male	Female	Total	П	Male Female Total			
104	151	255	Ш	331	369	700	
20	40	60	Ш	64	191	255	
10	6	16	Ш	5	11	16	
1	3	4	II	64	78	142	
135	200	335		464	649	1,113	

IP Application Type Breakdown



Unduplicated Counts	
IP Members SFY2013 (July 2012 - Current)	16,667
IP Members Since Program Inception March 2007	35,989
Miscellaneous	
Average IP Member Premium	\$62.15
Average Federal Poverty Level of IP Members	107.26%
Federal Poverty Level is used to determine income qualification.	


Race Breakdown of IP Members



Hispanic 567

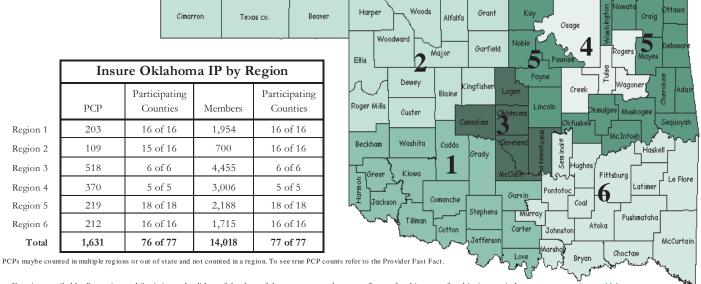
Race is self-reported by members at the time of enrollment. The multiple race members have selected two or more races. Hispanic is an ethnicity not a race. Hispanics can be of any race and are accounted for in a race category above.

IP Age Breakdown with Average Federal Poverty Level for each group.



^{*}Dependents effective 9/1/2010 doesn't show on graph being a small group at this time.

Insure Oklahoma/OEPIC Region Map



Data is compiled by Reporting and Statistics and valid as of the date of the report; any subsequent figures for this group for this time period may vary.