# Employer Sponsored Insurance (ESI)

Business, insurance, state government and you Working Together to Insure Oklahoma!

### Fast Facts

ł

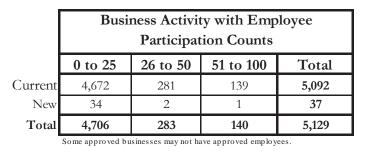
I

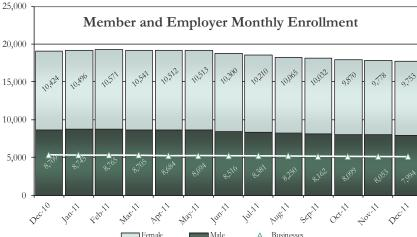





The Insure Oklahoma Employer Sponsored Insurance program is designed to assist small business owners, employees and their dependents with health insurance premiums. Find out more information by visiting www.insureoklahoma.org.

Employer-Sponsored Insurance (ESI											
	Total Current Enrollment			Breakdown of Current Enrollment							
					<sup>,</sup> Enrolli nis Mon		Expanded 185 to 200% FPL				
	Male	Female	Total	Male	Female	Total	Male	Female	Total		
Employee	7,031	7,227	14,258	220	257	477	878	737	1,615		
Spouse	716	2,276	2,992	22	53	75	89	300	389		
Student	51	71	122	2	1	3	10	10	20		
Dependent	196	179	375	3	4	7	196	179	375		
Total	7,994	9,753	17,747	247	315	562	1,173	1,226	2,399		



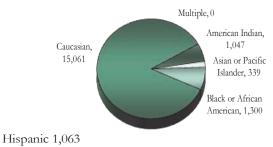


Average OHCA Premium Assistance Payments



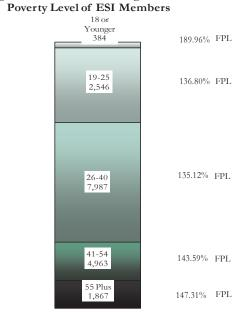
Effective February 2007 OHCA Per Member Per Month reporting will be of the previous month due to semi-monthly payments rses monthly payments

#### Race Breakdown of ESI Members



Race is self-reported by members at the time of enrollment. The multiple race members have selected two or more races. Hispanic is an ethnicity not a race. Hispanics can be of any race and are accounted for in a race category above.

Age Breakdown with Average Federal



Federal Poverty Level is used to determine income qualification.

	Insure Oklahoma ESI by Region								
	Employers	Employee/ Spouse	Participating Counties						
Region 1	588	2,148	16 of 16						
Region 2	332	1,048	16 of 16						
Region 3	1,586	4,960	6 of 6						
Region 4	1,349	4,186	5 of 5						
Region 5	817	3,574	18 of 18						
Region 6	457	1,831	16 of 16						
Total	5,129	17,747	77 of 77						

Regions identified on Insure Oklahoma/OEPIC Region map on next page

Data is compiled by Reporting and Statistics and valid as of the date of the report; any subsequent figures for this group for this time period may vary. www.insureoklahoma.org

This publication is authorized by the Oklahoma Health Care Authority in accordance with state and federal regulations. Cost of the printing was \$1.75 for 5 copies. A copy has been given to the Oklahoma Department of Libraries. OHCA is in compliance with the Title VI and Title VII of the 1964 Civil Rights Act and the Rehabilitation Act of 1973. This document can be viewed on OHCA's website www.okhea.org/research/data. The Oklahoma Health Care Authority does not discriminate on the basis of race, color, national origin, sex, religion, age or disability in employment or the provision of services.

## Individual Plan (IP) Fast Facts



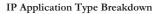
Business, insurance, state government and you Working Together to *Insure Oklahoma!* 

# December 2011

The Insure Oklahoma Individual Plan program is designed to provide Oklahoma individuals with health insurance for themselves and their dependents if eligible. It is available to Oklahomans who are not qualified for an employer-sponsored health plan and work for an Oklahoma small business with 99 or fewer full time employees; temporarily unemployed adults who are eligible to receive unemployment benefits through the Oklahoman Employment Security Commission; or working adults with a disability who work for any size employer and have a "ticket to work". Find out more information by visiting <u>www.insureoklahoma.org</u>.

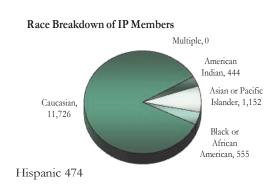
	Total Current Enrollment				Breakdown of Current Enrollment						
					New ]	Enrollm Month		Expanded 185 to 200% FPL			
	Male	Female	Total		Male	Female	Total	Male	Female	Total	
Employee	4,595	5,509	10,104		113	98	211	373	408	781	
Spouse	782	2,476	3,258		15	65	80	66	193	259	
Student	164	222	386		10	16	26	10	15	25	
Dependent	73	56	129		0	0	0	73	56	129	
Total	5,614	8,263	13,877		138	179	317	522	672	1,194	

## Individual Plan (IP)






Unduplicated Counts	
IP Members SFY2012 (July 2011 - Current)	17,454
IP Members Since Program Inception March 2007	30,769
Miscellaneous	
Average IP Member Premium	\$61.62
Average Federal Poverty Level of IP Members	111.15%
Federal Poverty Level is used to determine income qualification.	

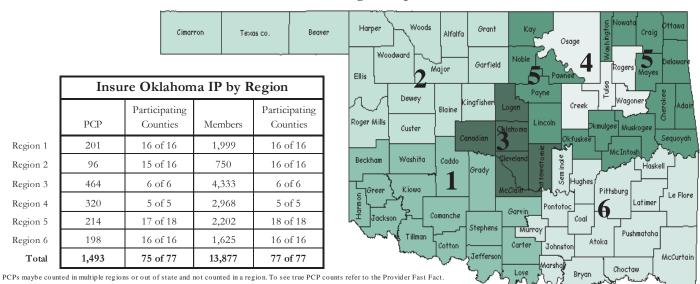


Race is self-reported by members at the time of enrollment. The multiple race members have selected two or more races. Hispanic is an ethnicity not a race. Hispanics can be of any race and are accounted for in a race category above.

#### IP Age Breakdown with Average Federal Poverty Level for each group.



\*Dependents effective 9/1/2010 doesn't show on graph being a small group at this time.



Data is compiled by Reporting and Statistics and valid as of the date of the report; any subsequent figures for this group for this time period may vary. www.insureoklahoma.org

This publication is authorized by the Oklahoma Health Care Authority in accordance with state and federal regulations. Cost of the printing was \$1.75 for 5 copies. A copy has been given to the Oklahoma Department of Libraries. OHCA is in compliance with the Title VI and Title VII of the 1964 Civil Rights Act and the Rehabilitation Act of 1973. This document can be viewed on OHCA's website www.okhca.org/research/data. The Oklahoma Health Care Authority does not discriminate on the basis of race, color, national origin, sex, religion, age or disability in employment or the provision of services.

#### Insure Oklahoma/OEPIC Region Map