Insure Oklahoma Fast Facts

insure oklahoma

Business, insurance, state government and you Working Together to *Insure Oklahoma!*

February 2010

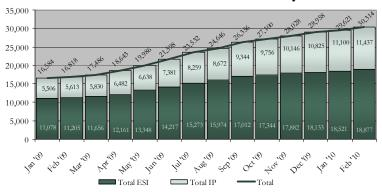
Insure Oklahoma is an innovative program Oklahoma has created to bridge the gap in the health care coverage for low-income working adults. Under the Employer-Sponsored Insurance (ESI) program, premium costs are shared by the state (60 percent), the employer (25 percent) and the employee (15 percent). The Individual Plan (IP) allows people who can't access the benefits through their employer, including those who are self-employed or may be temporarily unemployed, to buy health insurance directly through the state. Find out more information by visiting www.insureoklahoma.org or by calling 1-888-365-3742.

Insure Oklahoma Total Enrollment

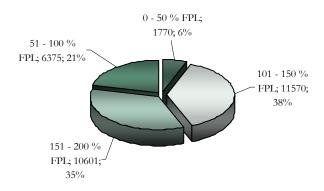
Qualifying Enrollment		Enrollment	% of Total
Employer Sponsored Insurance (ESI)	Employee	15,776	52.04%
Employer Sponsored Insurance (ESI)	Spouse	3,051	10.06%
Individual Plan (IP)	Employee	8,637	28.49%
Individual Plan (IP)	Spouse	2,645	8.73%
Student (ESI)		50	0.16%
Student (IP)		155	0.51%
Businesses (ESI)		5,630	
Businesses (IP)		4	
Carriers / HealthPlans		20 / 477	
Primary Care Physician		943	

Total Enrollment	30,314	ESI	18,877	62%
Total Ellionnent	30,314	IP	11,437	38%

Total Insure Oklahoma Member Monthly Enrollment



Federal Poverty Level Breakdown of Total Enrollment

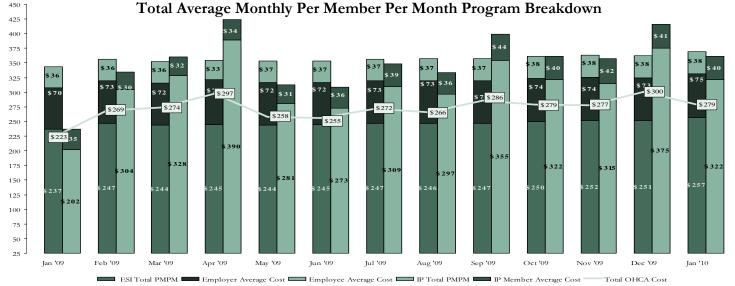


Currently Enrolled		Up from Previous Year
Businesses	5,634	59%
ESI Enrollees	18,877	77%
IP Enrollees	11,437	137%

ESI & IP Enrollee totals include Students

Latest Monthly Marketing Statistics		
Web Hits on InsureOklahoma.org	34,077	
Call Center - Calls Answered	13,513	

Call Center count now includes OHCA calls.(October 2009 was missing Employer calls.)



All the state share of the Insure Oklahoma program costs are budgeted from the state's tobacco tax revenues. (All financial information is previous month activity.)

Insure Oklahoma Fast Facts

February 2010



Business, insurance, state government and you Working Together to *Insure Oklahoma!*

November 2005 Oklahoma implemented Insure Oklahoma Employer Sponsored Insurance

(ESI), the premium assistance for health insurance coverage targeting some 50,000

low-wage working adults in Oklahoma.

January 2007 Insure Oklahoma implements the Individual Plan (IP) to assist sole propriectors

(self employed), certain unemployed individuals, and working individuals who do

not have access to small group health coverage.

November 2007 Increased Insure Oklahoma ESI qualifying income guidelines from 185 to 200

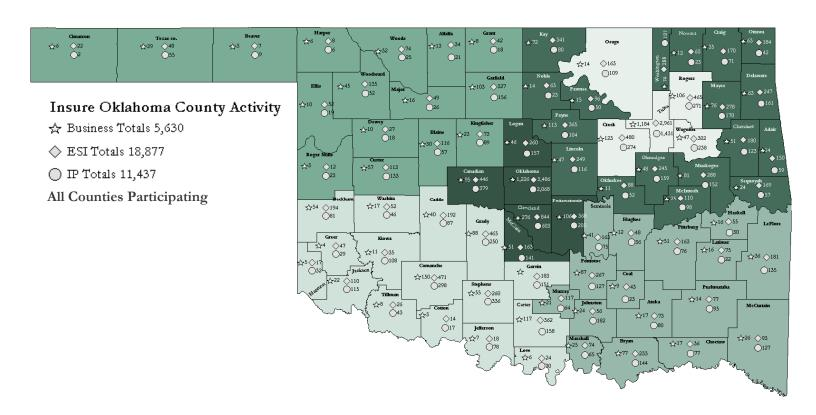
percent of the federal poverty level.

ESI available to businesses with 25 to 50 employees.

March 2009 Expanded IP to offer coverage for full-time Oklahoma college students within

qualifying income guidelines age 19 through 22.

ESI available to businesses with 50 to 99 employees.



Data is valid as of the date of the report; any subsequent figures for this group for this time period may vary. www.insureoklahoma.org