Employer Sponsored Insurance (ESI)

Business, insurance, state government and you Working Together to Insure Oklahoma!

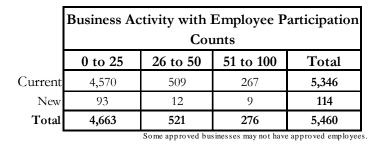
Fast Facts

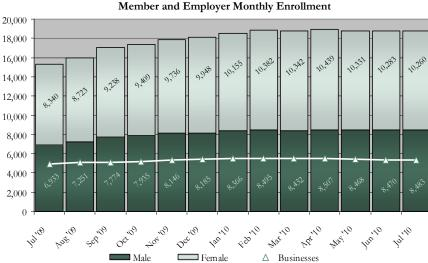


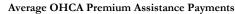
July 2010


The Insure Oklahoma Employer Sponsored Insurance program is designed to assist small business owners, employees and their spouses with health insurance premiums. Find out more information by visiting www.insureoklahoma.org.

	Total Current			Breakdown of Current Enrollment					
	Enrollment		New Enrollment this Month			Expanded 185 to 200% FPL*			
	Male	Female	Total	Male	Female	Total	Male	Female	Total
Employee	7,674	7,920	15,594	348	352	700	908	770	1,678
Spouse	779	2,312	3,091	51	106	157	82	240	322
Student	30	28	58	0	0	0	3	1	4
Total	8,483	10,260	18,743	399	458	857	993	1,011	2,004







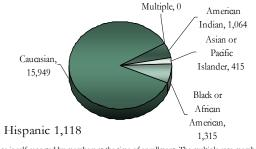


Effective February 2007 OHCA Per Member Per Month reporting will be of the previous month due to semi-monthly payments verses monthly payments.

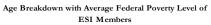
Data is valid as of the date of the report; any subsequent figures for this group for this time period may vary. www.insureoklahoma.org

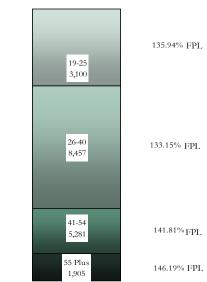
Reg Reg

Race Breakdown of ESI Members



Race is self-reported by members at the time of enrollment. The multiple race members have selected two or more races. Hispanic is an ethnicity not a race. Hispanics can be of any race and are accounted for in a race category above.





Federal Poverty Level is used to determine income qualification.

	Insure Oklahoma/OEPIC ESI by Region					
	Employers	Employee/ Spouse	Participating Counties			
Region 1	624	2,384	16 of 16			
Region 2	369	1,084	16 of 16			
Region 3	1,702	5,405	6 of 6			
Region 4	1,457	4,435	5 of 5			
Region 5	851	3,662	18 of 18			
Region 6	457	1,773	16 of 16			
Total	5,460	18,743	77 of 77			

Regions identified on Insure Oklahoma/OEPIC Region map on next page.

This publication is authorized by the Oklahoma Health Care Authority in accordance with state and federal regulations. Cost of the printing was \$1.75 for 5 copies. A copy has been given to the Oklahoma Department of Libraries. OHCA is in compliance with the Title VI and Title VII of the 1964 Civil Rights Act and the Rehabilitation Act of 1973. This document can be viewed on OHCA's web site www.okhca.org/research/data. The Oklahoma Health Care Authority does not discriminate on the basis of race, color, national origin, sex, religion, age or disability in employment or the provision of services.

Individual Plan (IP) Fast Facts



July 2010

The Insure Oklahoma Individual Plan program is designed to provide Oklahoma individuals with health insurance for themselves and their spouse if needed. It is available to Oklahomans who are not qualified for an employer-sponsored health plan and work for an Oklahoma small business with 99 or fewer full time employees; temporarily unemployed adults who are eligible to receive unemployment benefits through the Oklahoman Employment Security Commission; or working adults with a disability who work for any size employer and have a "ticket to work". Find out more information by visiting www.insureoklahoma.org.

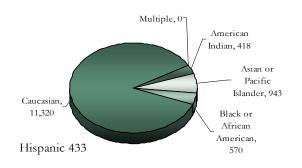
				Breakdown of Current Enrollment					
	Total Current Enrollment		New	New Enrollment this Month			Expanded 185 to 200% FPL*		
	Male	Female	Total	Male	Female	Total	Male	Female	Total
Employee	4,571	5,440	10,011	205	274	479	342	347	689
Spouse	690	2,341	3,031	30	90	120	63	179	242
Student	88	121	209	7	7	14	9	6	15
Total	5,349	7,902	13,251	235	364	613	405	526	946

IP Application Type Breakdown



Unduplicated Counts	
IP Members SFY2010 (July 2009 - Current)	13,251
IP Members Since Program Inception March 2007	21,239
Miscellaneous	
Average IP Member Premium	\$56.57
Average Federal Poverty Level of IP Members	111.71%
Federal Poverty Level is used to determine income qualification.	

Race Breakdown of IP Members



Race is self-reported by members at the time of enrollment. The multiple race members have selected two or more races. Hispanic is an ethnicity not a race. Hispanics can be of any race and are accounted for in a race category above.

IP Age Breakdown with Average Federal Poverty Level for each group.

19-25	26-40	41-54	55 Plus
1,310	3,979	5,028	2,934
93.95%	108.62%	114.20%	119.58%
FPL	FPL	FPL	FPL

Osaa

Cree

Pittsburg

ħ Coal

Atoko

Latim

Pushmatah

Choctaw

nde

Sem

Pontotoc

Johnste

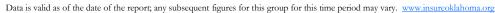
				Cimarron	Texa
	Insure O	klahoma/	OEPIC IP	by Reg	ion
	РСР	Participating Counties	Members	Participa Counti	0
Region 1	148	15 of 16	2,051	16 of 1	.6
Region 2	83	15 of 16	777	16 of 1	6
Region 3	286	6 of 6	4,094	6 of 6	
Region 4	239	5 of 5	2,761	5 of 5	5
Region 5	160	17 of 18	1,978	18 of 1	.8
Region 6	145	16 of 16	1,590	16 of 1	.6
Total	1,061	74 of 77	13,251	77 of 7	7

Insure Oklahoma/OEPIC Region Map

Beaver

as co

PCPs maybe counted in multiple regions or out of state and not counted in a region; the unduplicated PCP count is 1041.



This publication is authorized by the Oklahoma Health Care Authority in accordance with state and federal regulations. Cost of the printing was \$1.75 for 5 copies. A copy has been given to the Oklahoma Department of Libraries. OHCA is in compliance with the Title VII and Title VII of the 1964 Civil Rights Act and the Rehabilitation Act of 1973. This document can be viewed on OHCA's web site www.okhca.org/research/data. The Oklahoma Health Care Authority does not discriminate on the basis of race, color, national origin, sex, religion, age or disability in employment or the provision of services

Carte

Gran

Garfield

ingfish

Alfalfa

Major

Blaine

Caddo

Cotton

Woods

Dewey

Custer

Washita

Harpe

Ellis

Roger Mills

Beckhan

Woodu

Le Flore

McCurtai