Employer Sponsored Insurance (ESI)

Fast Facts

April 2010



Business, insurance, state government and you Working Together to Insure Oklahoma!

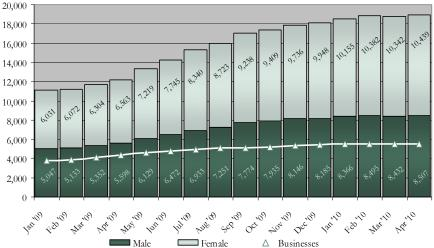
The Insure Oklahoma (Oklahoma Employer/Employee Partnership for Insurance Coverage-OEPIC) Employer Sponsored Insurance program is designed to assist small business owners, employees and their spouses with health insurance premiums. Find out more information by visiting www.insureoklahoma.org.

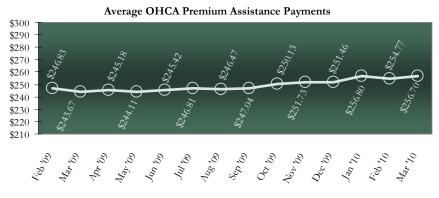
	Total Current Enrollment		Breakdown of Current Enrollment						
			New Enrollment this Month		Expanded 185 to 200% FPL*				
	Male	Female	Total	Male	Female	Total	Male	Female	Total
Employee	7,670	8,151	15,821	466	440	906	892	762	1,654
Spouse	808	2,260	3,068	52	119	171	95	247	342
Student	29	28	57	3	1	4	2	1	3
Total	8,507	10,439	18,946	521	560	1,081	989	1,010	1,999
*Expanded income qualifications from 185 to 200% effective November 2007.									

	Business Activity with Employee Participation					
	Counts					
	0 to 25	26 to 50	51 to 100	Total		
Current	4,516	593	371	5,480		
New	94	17	5	116		
Total	4,610	610	376	5,596		

Some approved businesses may not have approved employees.

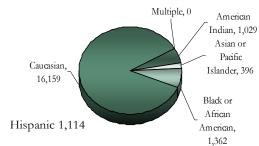
Member and Employer Monthly Enrollment





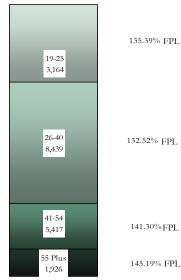
Effective February 2007 OHCA Per Member Per Month reporting will be of the previous month due to semi-monthly payments verses monthly payments.

Race Breakdown of ESI Members



Race is self-reported by members at the time of enrollment. The multiple race members have selected two or more races. Hispanic is an ethnicity not a race. Hispanics can be of any race and are accounted for in a race category above.

Age Breakdown with Average Federal Poverty Level of ESI Members



Federal Poverty Level is used to determine income qualification.

Insure Oklahoma/OEPIC ESI by Region					
Employers	Employee/ Spouse	Participating Counties			
631	2,445	16 of 16			
382	1,114	16 of 16			
1,772	5,545	6 of 6			
1,489	4,456	5 of 5			
846	3,593	18 of 18			
476	1,793	16 of 16			
5,596	18,946	77 of 77			

Region 1

Region 2

Region 3

Region 4 Region 5 Region 6 Total

Regions identified on Insure Oklahoma/OEPIC Region map on next page.

Individual Plan (IP) Fast Facts

Business, insurance, state government and you Working Together to Insure Oklahoma!

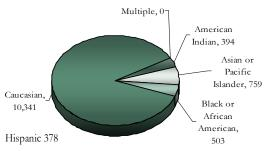
April 2010

The Insure Oklahoma (Oklahoma Employer/Employee Partnership for Insurance Coverage-OEPIC) Individual Plan program is designed to provide Oklahoma individuals with health insurance for themselves and their spouse if needed. It is available to Oklahomans who are not qualified for an O-EPIC employer-sponsored health plan and work for an Oklahoma small business with 99 or fewer full time employees; temporarily unemployed adults who are eligible to receive unemployment benefits through the Oklahoman Employment Security Commission; or working adults with a disability who work for any size employer and have a "ticket to work". Find out more information by visiting www.insureoklahoma.org.

	Total Current Enrollment			
	Male	Female	Total	
Employee	4,212	4,841	9,053	
Spouse	616	2,149	2,765	
Student	72	107	179	
Total	4,900	7,097	11,997	

Breakdown of Current Enrollment					
New !	Enrollm Month		Expanded 185 to 200% FPL*		
Male	Female	Total	Male	Female	Total
151	198	349	334	312	646
35	59	94	56	170	226
2	1	3	7	5	12
186	257	446	390	482	884

Race Breakdown of IP Members



Race is self-reported by members at the time of enrollment. The multiple race members have selected two or more races. Hispanic is an ethnicity not a race. Hispanics can be of any race and are accounted for in a race category above.

IP Application Type Breakdown



Unduplicated Counts	
IP Members SFY2010 (July 2009 - Current)	15,923
IP Members Since Program Inception March 2007	18,733
Miscellaneous	
Average IP Member Premium	\$55.20
Average Federal Poverty Level of IP Members	112.60%
Federal Poverty Level is used to determine income qualification.	

IP Age Breakdown with Average Federal Poverty Level for each group.

19-25	26-40	41-54	55 Plus
1,148	3,629	4,589	2,631
91.74%	110.22%	115.07%	120.73%
FPL	FPL	FPL	FPL

Cimarron Техаз со Insure Oklahoma/OEPIC IP by Region Participating Participating PCP Members Counties Counties 141 15 of 16 1,907 16 of 16

Region 1 Region 2 82 15 of 16 741 16 of 16 254 6 of 6 3,685 Region 3 227 5 of 5 2,487 Region 4 147 17 of 18 1,745 18 of 18 Region 5 132 16 of 16 1,431 16 of 16 Region 6

74 of 77

PCPs maybe counted in multiple regions or out of state and not counted in a region; the unduplicated PCP count is 995.

11,996

Insure Oklahoma/OEPIC Region Map Grant Beaver Alfalfa Woodward Garfield Major Ellis ingfish Blaine Roger Mills Custer Beckham Washita Pushmataha McCurtai

Data is valid as of the date of the report; any subsequent figures for this group for this time period may vary. www.insureoklahoma.org

6 of 6

5 of 5