Employer Sponsored Insurance (ESI)

Business, insurance, state government and you Working Together to Insure Oklahoma!

Fast Facts



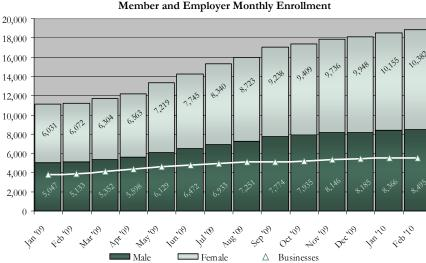
February 2010

The Insure Oklahoma (Oklahoma Employer/Employee Partnership for Insurance Coverage-OEPIC) Employer Sponsored Insurance program is designed to assist small business owners, employees and their spouses with health insurance premiums. Find out more information by visiting www.insureoklahoma.org.


	Total Current Enrollment		Breakdown of Current Enrollment						
			New Enrollment this Month			Expanded 185 to 200% FPL*			
	Male	Female	Total	Male	Female	Total	Male	Female	Total
Employee	7,677	8,099	15,776	296	493	789	896	759	1,655
Spouse	794	2,257	3,051	49	90	139	95	251	346
Dependent	24	26	50	1	2	3	1	1	2
Total	8,495	10,382	18,877	346	585	931	992	1,011	2,003

*Expanded income qualifications from 185 to 200% effective November 2007.

	Business Activity with Employee Participation						
	Counts						
	0 to 25	26 to 50	51 to 100	Total			
Current	4,469	667	399	5,535			
New	77	10	8	95			
Total	4,546	677	407	5,630			
		Some approved bu	sinesses may not have	approved employee			



Average OHCA Premium Assistance Payments

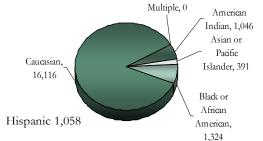


Effective February 2007 OHCA Per Member Per Month reporting will be of the previous month due to semi-monthly payments verses monthly payments

Data is valid as of the date of the report; any subsequent figures for this group for this time period may vary. www.insureoklahoma.org

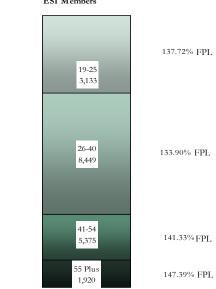
10,382

Race Breakdown of ESI Members



Race is self-reported by members at the time of enrollment. The multiple race members have selected two or more races. Hispanic is an ethnicity not a race. Hispanics can be of any race and are accounted for in a race category above.





Federal Poverty Level is used to determine income qualification.

	Insure Oklahoma/OEPIC ESI by Region				
	Employers	Employee/ Spouse	Participating Counties		
Region 1	635	2,470	16 of 16		
Region 2	394	1,139	16 of 16		
Region 3	1,800	5,567	6 of 6		
Region 4	1,474	4,371	5 of 5		
Region 5	838	3,576	18 of 18		
Region 6	489	1,754	16 of 16		
Total	5,630	18,877	77 of 77		

Regions identified on Insure Oklahoma/OEPIC Region map on next page.

This publication is authorized by the Oklahoma Health Care Authority in accordance with state and federal regulations. Cost of the printing was \$1.75 for 5 copies. A copy has been given to the Oklahoma Department of Libraries. OHCA is in compliance with the Title VI and Title VII of the 1964 Civil Rights Act and the Rehabilitation Act of 1973. This document can be viewed on OHCA's web site www.okhca.org/research/data. The Oklahoma Health Care Authority does not discriminate on the basis of race, color, national origin, sex, religion, age or disability in employment or the provision of services.

Individual Plan (IP) Fast Facts

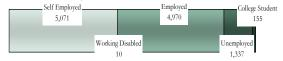


February 2010

The Insure Oklahoma (Oklahoma Employer/Employee Partnership for Insurance Coverage-OEPIC) Individual Plan program is designed to provide Oklahoma individuals with health insurance for themselves and their spouse if needed. It is available to Oklahomans who are not qualified for an O-EPIC employer-sponsored health plan and work for an Oklahoma small business with 99 or fewer full time employees; temporarily unemployed adults who are eligible to receive unemployment benefits through the Oklahoman Employment Security Commission; or working adults with a disability who work for any size employer and have a "ticket to work". Find out more information by visiting **www.insureoklahoma.org**.

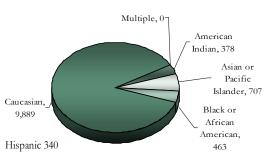
	Total Current Enrollment		Breakdown of Current Enrollment						
			New Enrollment this Month			Expanded 185 to 200% FPL*			
	Male	Female	Total	Male	Female	Total	Male	Female	Total
Employee	4,029	4,608	8,637	162	229	391	306	315	621
Spouse	589	2,056	2,645	28	74	102	57	158	215
Dependent	58	97	155	4	6	10	4	4	8
Total	4,676	6,761	11,437	190	303	503	363	473	844

IP Application Type Breakdown



Unduplicated Counts	
IP Members SFY2010 (July 2009 - Current)	14,586
IP Members Since Program Inception March 2007	17,452
Miscellaneous	
Average IP Member Premium	\$53.41
Average Federal Poverty Level of IP Members	115.41%
Federal Poverty Level is used to determine income qualification.	

Race Breakdown of IP Members



Race is self-reported by members at the time of enrollment. The multiple race members have selected two or more races. Hispanic is an ethnicity not a race. Hispanics can be of any race and are accounted for in a race category above.

IP Age Breakdown with Average Federal Poverty Level for each group.

-		~	•	
	19-25	26-40	41-54	55 Plus
	1,073	3,446	4,370	2,548
	96.12%	113.67%	116.32%	122.04%
	FPL	FPL	FPL	FPL

			c c	Cimarron	Texas co.
	Insure O	klahoma/	OEPIC IP	by Reg	gion
	РСР	Participating Counties	Members	Particip Count	0
Region 1	145	15 of 16	1,849	16 of	16
Region 2	83	15 of 16	709	16 of	16
Region 3	240	6 of 6	3,551	6 of	6
Region 4	213	5 of 5	2,323	5 of	5
Region 5	143	17 of 18	1,647	18 of	18
Region 6	119	16 of 16	1,358	16 of	16
Total	943	74 of 77	11,437	77 of	77

PCPs maybe counted in multiple regions or out of state and not counted in a region; the unduplicated PCP count is 955.

Data is valid as of the date of the report; any subsequent figures for this group for this time period may vary. www.insureoklahoma.org

This publication is authorized by the Oklahoma Health Care Authority in accordance with state and federal regulations. Cost of the printing was \$1.75 for 5 copies. A copy has been given to the Oklahoma Department of Libraries. OHCA is in compliance with the Title VI and Title VII of the 1964 Civil Rights Act and the Rehabilitation Act of 1973. This document can be viewed on OHCA's web site www.okhca.org/research/data. The Oklahoma Health Care Authority does not discriminate on the basis of race, color, national origin, sex, religion, age or disability in employment or the provision of services.

Insure Oklahoma/OEPIC Region Map

Beaver

gı	ton wiap
	Harper Woods Alfalfa Grant Kay Osage S Nowata Craig Ottawa
	Ellis Major Garfield Pauna Rogers Mayes
	Roger Mills
	Custer Canadian Cklahoma Okfuskee Muskogee Sequoyah
	Green Kiowa Welchim and and Pitteburg
	Jackson J Le Flore Jackson J Le Flore Jackson J Le Flore Jackson J Le Flore Jackson J Le Flore Pontotoc Coal Flore Pushmataha
	Corter Johnston Atoka Jefferson Marshop McCurtain
	Love Physics Bryan Conoctal Across

2/9/2010