# Employer Sponsored Insurance (ESI)

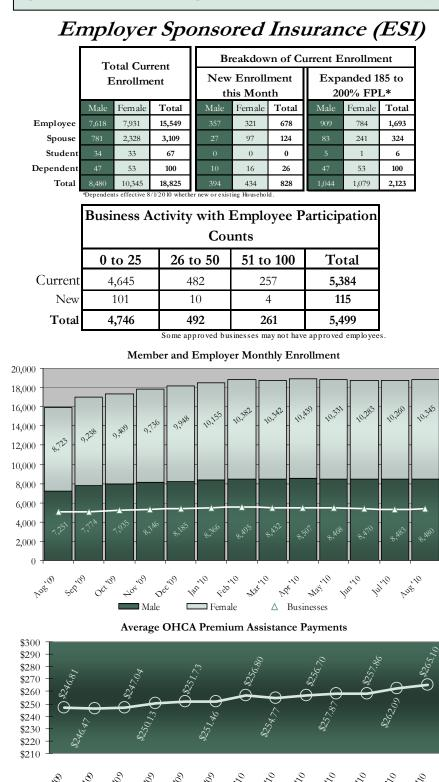
Business, insurance, state government and you Working Together to *Insure Oklahoma!* 

### Fast Facts

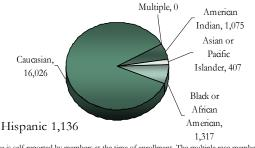


August 2010

The Insure Oklahoma Employer Sponsored Insurance program is designed to assist small business owners, employees and their spouses with health insurance premiums. Find out more information by visiting **www.insureoklahoma.org**.

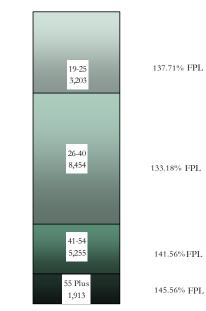


### Race Breakdown of ESI Members



Race is self-reported by members at the time of enrollment. The multiple race members have selected two or more races. Hispanic is an ethnicity not a race. Hispanics can be of any race and are accounted for in a race category above.





Federal Poverty Level is used to determine income qualification.

	Insure Oklahoma/OEPIC ESI by Region					
	Employers	Employee/ Spouse	Participating Counties			
Region 1	625	2,388	16 of 16			
Region 2	369	1,092	16 of 16			
Region 3	1,716	5,413	6 of 6			
Region 4	1,461	4,476	5 of 5			
Region 5	864	3,662	18 of 18			
Region 6	464	1,794	16 of 16			
Total	5,499	18,825	77 of 77			

Regions identified on Insure Oklahoma/OEPIC Region map on next page.

Effective February 2007 OHCA Per Member Per Month reporting will be of the previous month due to semi-monthly payments verses monthly payments.

Data is valid as of the date of the report; any subsequent figures for this group for this time period may vary. www.insureoklahoma.org

This publication is authorized by the Oklahoma Health Care Authority in accordance with state and federal regulations. Cost of the printing was \$1.75 for 5 copies. A copy has been given to the Oklahoma Department of Libraries. OHCA is in compliance with the Title VI and Title VII of the 1964 Civil Rights Act and the Rehabilitation Act of 1973. This document can be viewed on OHCA's web site www.okhca.org/research/data. The Oklahoma Health Care Authority does not discriminate on the basis of race, color, national origin, sex, religion, age or disability in employment or the provision of services.

### Individual Plan (IP) Fast Facts



Business, insurance, state government and you Working Together to Insure Oklahoma!

## August 2010

The Insure Oklahoma Individual Plan program is designed to provide Oklahoma individuals with health insurance for themselves and their spouse if needed. It is available to Oklahomans who are not qualified for an employer-sponsored health plan and work for an Oklahoma small business with 99 or fewer full time employees; temporarily unemployed adults who are eligible to receive unemployment benefits through the Oklahoman Employment Security Commission; or working adults with a disability who work for any size employer and have a "ticket to work". Find out more information by visiting www.insureoklahoma.org.

	Total Current Enrollment				Breakdown of Current Enrollment					
					New Enrollment this Month			Expanded 185 to 200% FPL*		
	Male	Female	Total		Male	Female	Total	Male	Female	Total
Employee	4,485	5,306	9,791		112	162	274	335	336	671
Spouse	672	2,298	2,970		22	53	75	60	174	234
Student	91	128	219		2	2	4	9	6	15
Dependent	0	0	0		0	0	0	0	0	0
Total	5,248	7,732	12,980		136	217	353	404	516	920
-	#Den and a	at a ffe at in a	0/1/2010 what	h		ting Hausels	- 14			

Individual Plan (IP)

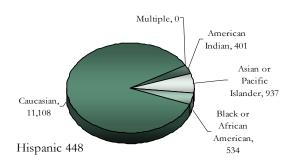
\*Dependents effective 9/1/2010 whether new or existing Household

**IP** Application Type Breakdown

Self Employed			Employed		College Student
5,638			5,449		278
	Working	Disabled		Unemp	bloyed
	_	6		1,6	

Unduplicated Counts	
IP Members SFY2010 (July 2009 - Current)	13,995
IP Members Since Program Inception March 2007	21,756
Miscellaneous	
Average IP Member Premium	\$56.49
Average Federal Poverty Level of IP Members	111.80%
Federal Poverty Level is used to determine income qualification.	

#### Race Breakdown of IP Members



Race is self-reported by members at the time of enrollment. The multiple race members have selected two or more races. Hispanic is an ethnicity not a race. Hispanics can be of any race and are accounted for in a race category above.

#### IP Age Breakdown with Average Federal Poverty Level for each group.

19-25	26-40	41-54	55 Plus
1,272	3,887	4,910	2,911
92.74%	108.74%	114.35%	119.92%
FPL	FPL	FPL	FPL

				Cimarron	Texas co.
	Insure O	klahoma/	OEPIC IP	by Reg	ion
	РСР	Participating Counties	Members	Participa Counti	0
Region 1	166	16 of 16	2,014	16 of 1	6
Region 2	83	15 of 16	745	16 of 1	6
Region 3	346	6 of 6	4,006	6 of 6	
Region 4	240	5 of 5	2,682	5 of 5	
Region 5	163	17 of 18	1,952	18 of 1	8
Region 6	154	16 of 16	1,581	16 of 1	6
Total	1,152	75 of 77	12,980	77 of 7	7

PCPs maybe counted in multiple regions or out of state and not counted in a region; the unduplicated PCP count is 116

Data is valid as of the date of the report; any subsequent figures for this group for this time period may vary. www.insureoklahoma.org This publication is authorized by the Oklahoma Health Care Authority in accordance with state and federal regulations. Cost of the printing was \$1.75 for 5 copies. A copy has been given to the Oklahoma Department of Libraries. OHCA is in compliance with the Title VII and Title VII of the 1964 Civil Rights Act and the Rehabilitation Act of 1973. This document can be viewed on OHCA's web site www.okhca.org/research/data. The Oklahoma Health Care Authority does not discriminate on the basis of race, color, national origin, sex, religion, age or disability in employment or the provision of services.

#### Insure Oklahoma/OEPIC Region Map

Reave

	Ellis Woodward Major Garfield Noble Pawnee Mayes Delaware
	Roger Mills Custer Creek Kingfisher Logan Lincoln Dkmulgee Muskogee Samuel
	Beckham Washita Caddo Grady Kiowa 1 Kiowa Le Flore
	Jackson J Comanche Stephens Murray Coal Pushmataha Tillman Cotton Jefferson Atoka McCurtain
65.	Love Marshall Bryan Choctaw

Grant

Woods

Harpe