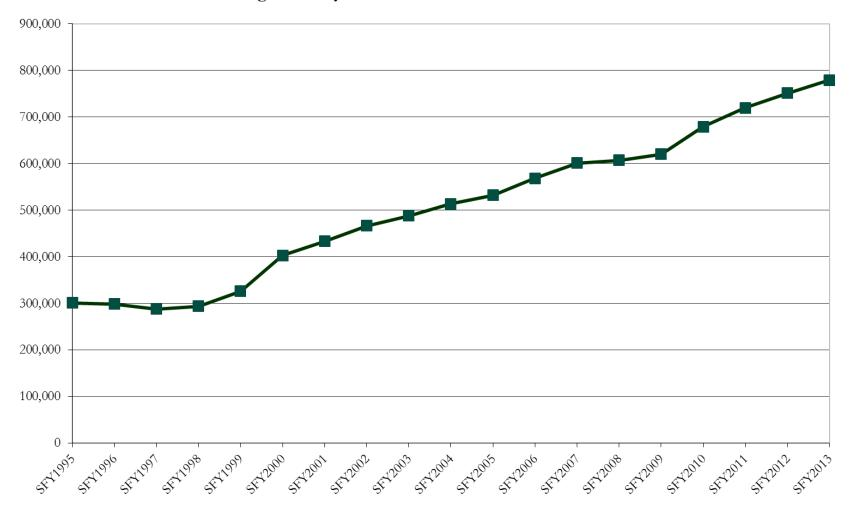
Board Report

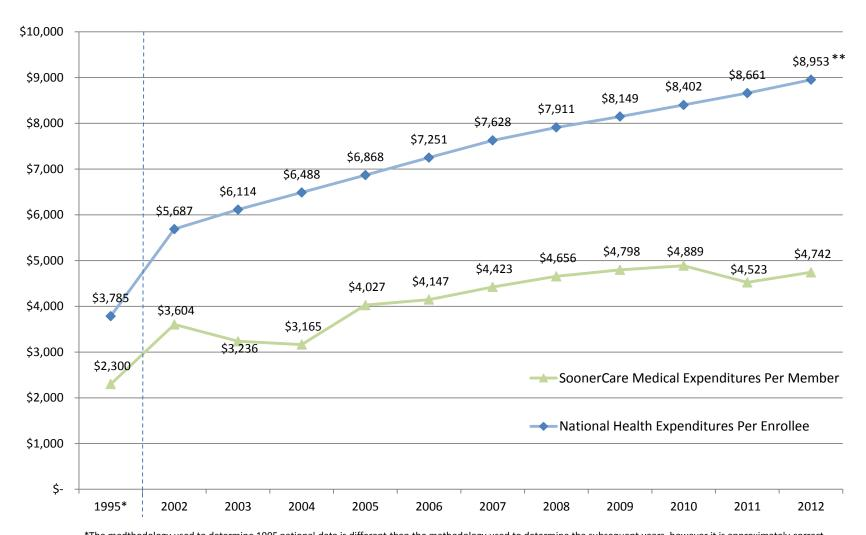
Garth L. Splinter, M.D.
State Medicaid Director
August 2013

Historic Average Monthly SoonerCare Enrollment Per State Fiscal Year



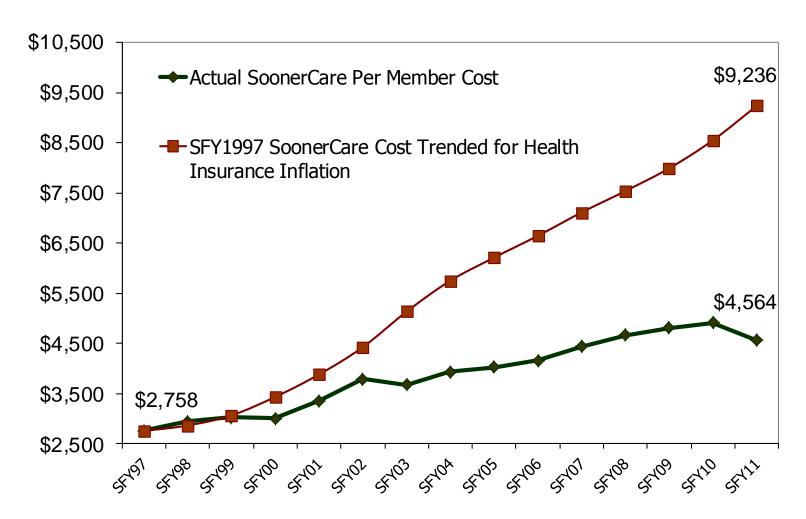
State Fiscal Year (SFY) is July - June. Data prior to SFY2000 is from the OKDHS County Summary Report. During SFY1998 Title 19 expansion and CHIP were implemented. SoonerPlan and Oklahoma Cares enrollment began in the last half of SFY2005. In SFY2006 OHCA implemented 12 month certifications and TEFRA.

SoonerCare and National Medical Expenditures

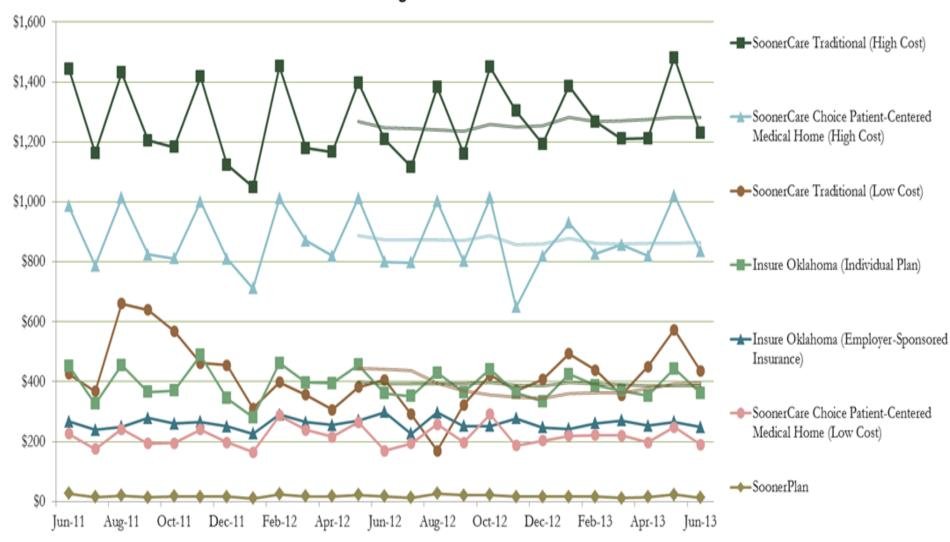


^{*}The medthodology used to determine 1995 national data is different than the methodology used to determine the subsequent years, however it is approximately correct. Members/Enrollees and medical expenditures include supplemental hospital payments and are based on state fiscal year (July through June) from the OHCA Annual Reports. National Health Expenditures Per Capita from Centers for Medicare and Medicaid Services, Office of the Actuary, National Health Statistics Group, at www.cms.hhs.gov/NationalHealthExpendData/ (see Historical; NHE summary including share of GDP, CY 1960-2005; file nhegdp05.zip. **2012 National Health Expenditures are projections, http://www.cms.gov/Research-Statistics-Data-and-Systems/Statistics-Trends-and-Reports/NationalHealthExpendData/Downloads/Proj2011PDF.pdf.

Oklahoma's SoonerCare Average PMPM Cost as Trended by Health Insurance Inflation (SFY'97-'11)

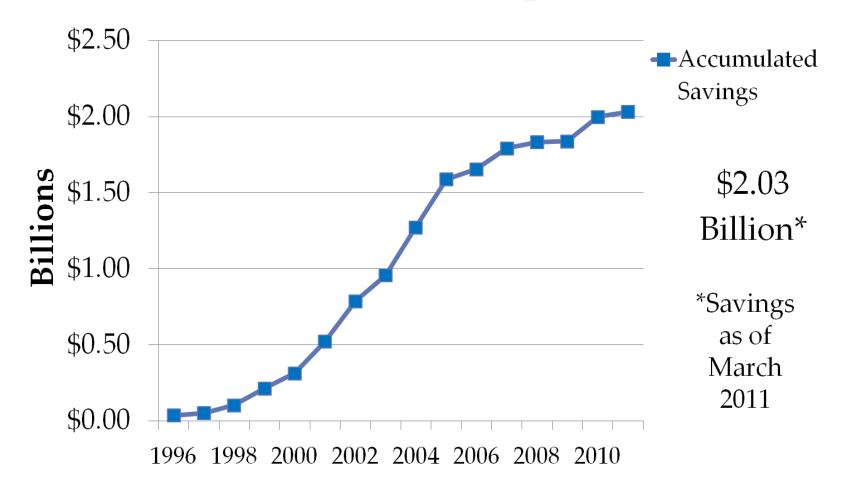


SoonerCare Average Per Member Per Month



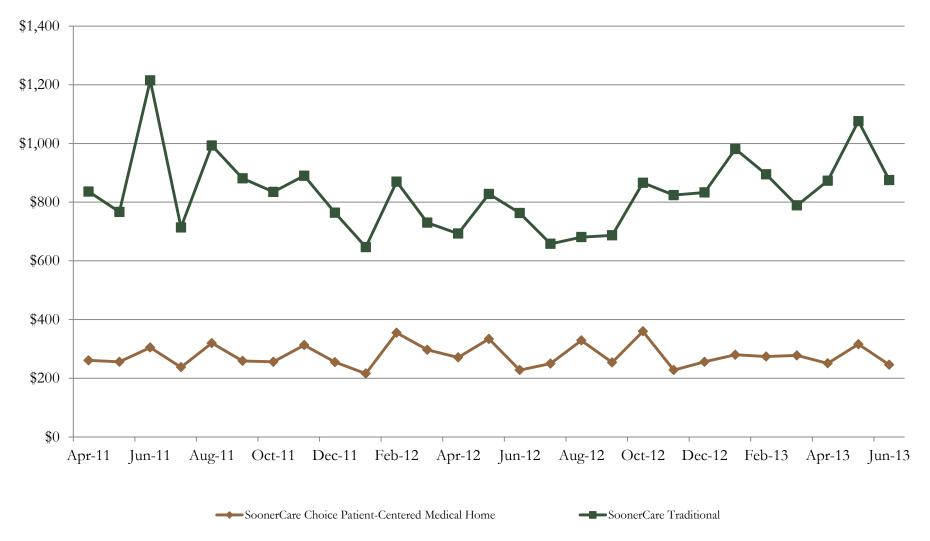
Low Cost includes members qualified under Children/Parents (TANF) and Other; High Cost members qualify under Aged, Blind or Disabled, Oklahoma Cares, TEFRA or a Home and Community-Based Services waiver.

Demonstration Waiver Accumulated Savings



SoonerCare Per Member Per Month (PMPM)

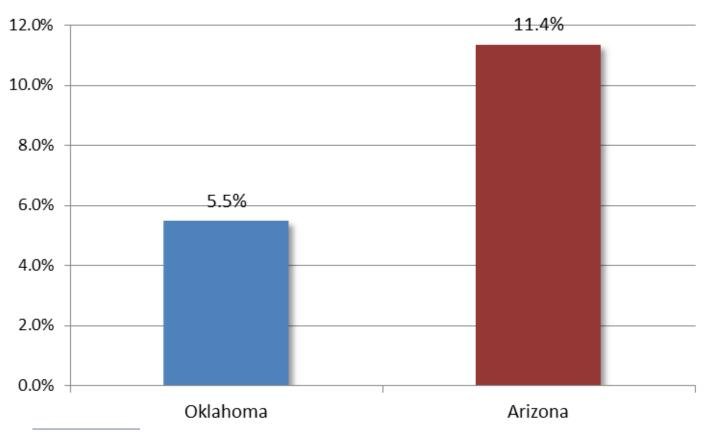
Patient-Centered Medical Home vs. Traditional



Non-member specific expenditures are excluded. These include, but are not limited to, Medicare Part A/B Premiums, Electronic Health Records (EHR) Incentive payments, Graduate Medical Education (GME) payments and Supplemental Hospital Offset Payment Program (SHOPP) payments.

TRENDS - COST EFFECTIVENESS cont'd

Administrative Cost Comparison – OK and AZ*



Sources: OHCA 2012 Annual Report; Arizona AHCCCS FY 2013 budget