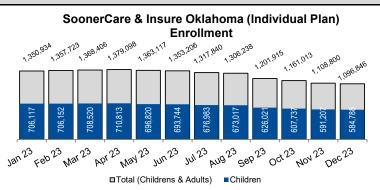
Dental Fast Facts

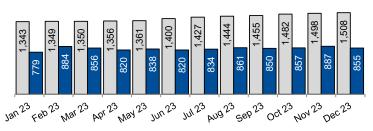


October - December 2023

OHCA's Dental Program provides a dental care benefit for adults 21 years of age and older and children under 21 years of age who are enrolled in SoonerCare (Traditional & Choice) program. Services for adults are limited to: Emergency Extractions, Smoking and Tobacco Use Cessation Counseling and Medical and Surgical services. The program provides the basic medically necessary treatment for children. Providers must have prior authorization for certain specified services before delivery of that service, unless the service is provided on an emergency basis. Beginning 7/2/21, adults are also eligible for preventive care including cleanings, fluoride, and periodontal scaling; exams; x-rays; restorative care (fillings); partial and full dentures.

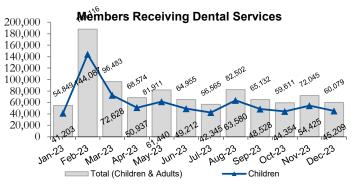


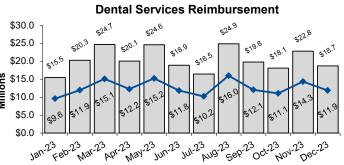


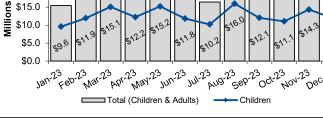


Contracted Provider Network

Rendering Provider Network







Dental Services Paid for the Quarter October - December 2023	Children (Under Age 21)			Total (Children and Adults)		
Category of Services***	Number of Services**	Members Served*	Average Number Services per Member	Number of Services**	Members Served*	Average No. Services per Member
Adjunctive General Services , Consultation, Miscellaneous Services)	45,610	29,854	1.5	48,423	30,739	1.6
Diagnostic ations, Imaging)	303,435	109,554	2.8	407,078	139,180	2.9
Endodontics es, Endodontics, Apexification)	18,387	8,419	2.2	18,426	8,444	2.2
Oral & Maxillofacial Surgery s, Surgical Procedures)	33,438	13,592	2.5	94,322	25,228	3.7
Orthodontics terceptive, Comprehensive)	3,627	3,612	1.0	3,627	3,612	1.0
Periodontics lon-Surgical)	222	136	1.6	8,382	4,020	2.1
Preventive (Prophylaxis, Fluoride, Preventive Services)	222,967	98,527	2.3	245,101	112,394	2.2
Prosthodontics - Fixed connected permanent crowns)				54	10	5.4
Prosthodontics - Removable Partial Dentures)	87	72	1.2	13,010	6,965	1.9
Restorative ns, Crowns)	105,230	29,374	3.6	136,106	39,074	3.5
Total* (Unduplicated)	733,003	127,598	5.7	974,529	167,982	5.8

* The Total is an unduplicated count; members are only being counted once. Members Served counts members multiple times if they have multiple Category of Services

** Claims with multiple services will be counted multiple times.

*** Other categories of services are not included.

This publication is authorized by the Oklahoma Health Care Authority in accordance with state and federal regulations. OHCA is in compliance with Title VI and Title VII of the 1964 Civil Rights Act and the Rehabilitation Act of 1973. For Additional copies, you can go online to OHCA's websitewww.okhca.org/research/data. The Oklahoma Health Care Authority does not discriminate on the basis of race, color, national origin, gender, religion, age or disability in employment or the provision of services. Data was compiled by Office of Data Governance & Analytics and is subjected to change.