Behavioral Health Fast Facts January 2024

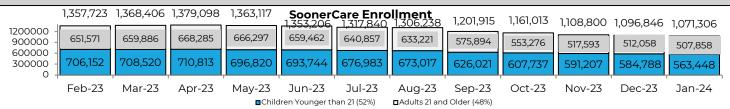


15,131

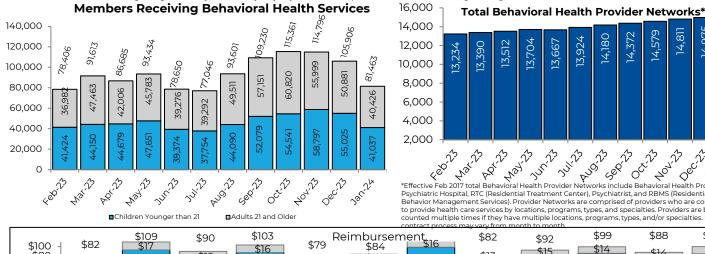
14,811

14,97

OHCA's Behavioral Health Program provides a behavioral health care benefit for adults 21 years of age and older and children under 21 years of age who are enrolled in SoonerCare (Traditional & Choice) programs.

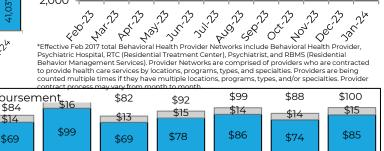


Notes: The enrollment numbers are SoonerCare only Insure Oklahoma is excluded, all other figures include both SoonerCare & IP The increase in enrollment beginning in January 2014 was by majority due to the requirment to maintain coverage through March 2014



Jun-23

■BH Services Dollars*



Oct-23

Nov-23

Dec-23

Jan-24

\$93

Mar-23

\$15

\$74

Apr-23

\$87

May-23

\$80 \$60 \$40 \$20 \$0

Millions

\$16

\$66

Feb-23

Jul-23

Aug-23

■ Psychotropic Drug*

Sep-23

Category of Service	Children Younger than 21			Adults 21 and Older		
	Reimbursement	Members Served*	Average per Member	Reimbursement	Members Served*	Average per Member
Inpatient (Acute-General)	\$194,887	89	\$2,190	\$1,098,252	389	\$2,823
Inpatient (Acute-Freestanding)	\$3,449,681	601	\$5,740	\$3,061,666	605	\$5,061
Psychiatric Residential Treatment Facility (PRTF)	\$564,286	104	\$5,426			
Outpatient	\$19,548,925	34,134	\$573	\$23,442,494	32,036	\$732
Psychologist	\$419,130	2,629	\$159	\$533,173	4,410	\$121
Psychiatrist	\$947,332	3,116	\$304	\$357,652	1,425	\$251
Residential Behavior Mgmt Services (Group)	\$845,537	190	\$4,450			
Residential Behavior Mgmt Services (TFC)	\$235,873	104	\$2,268			
SMI/SED Case Management	\$389,284	5,027	\$77	\$187,491	2,601	\$72
Other OP Behavioral HIth Services	\$61,844	158	\$391	\$516,193	1,298	\$398
Health Homes						
ССВНС	\$9,701,009	8,873	\$1,093	\$8,675,213	8,117	\$1,069
Total** (Unduplicated)	\$36,357,788	55,025	\$661	\$37,872,134	50,881	\$744

*Behavioral Health Services Reimbursement is based on category of service. It does not include diagnosis information, which may not include all the expenses related to behavioral health services. Behavioral Health Services Reimbursement average 9% (as of SFY 2011) of the overall annual SoonerCare budget (excluding Psychotropic Drugs?), *There were no adjustments applied this month for the Adult Inpatient (Acute **The Total is an unduplicated count, members are only being counted once. Member Served counts members multiple times if they have multiple Category of Services, however, they are only counted once under each

Reporting of figures are based on the final payment date of the claims. Trends from month to month vary due to sporadic billing, or Provider contract process This publication is authorized by the Oklahoma Health Care Authority in accordance with state and federal regulations. OHCA is in compliance with Title VI and Title VII of the Civil rights Act and the Rehabilitation Act o 1973. For additional copies, you can go online to OHCA's website www.okhca.org/research/data. The Oklahoma Health Care Authority does not discriminate on the basis of race, color, national origin, gender, religion, age or disability in employment or the provision of services. The data was compliled by Office of Data Governance & Analytics and is valid as of the report date and is subject to change

^{*}Totals may not sum correctly due to rounding calculations

^{**}Prescription claims that are not coded with diagnostic information and drugs used to treat behavioral health conditions may be used for some physical health conditions as well. This figure inc