# American Indian Fast Facts **March 2024**



Validation Percent		Total American Indian Enrollment	Total Enrollment (includes Insure Oklahoma)	Percent of Total
Self Reported	45%	172.556	1,026,622	17%
Verified	55%	172,550	1,020,022	17 70

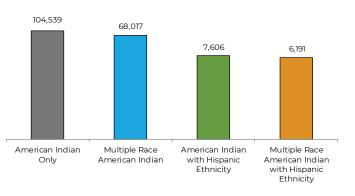
Total Enrollment is the number of members enrolled in SoonerCare and Insure Oklahoma.

#### American Indian Enrollment by Aid Category

Qualifying Group	Enrollment	% of Total
Children/Parents	111,468	64.60%
Aged/Blind/Disabled	16,690	9.67%
Oklahoma Cares	19	0.01%
TEFRA	111	0.06%
OTHER	2,196	1.27%
SoonerPlan	1,341	0.78%
Insure Oklahoma		
Employer-Sponsored Insurance (ESI)	485	0.28%
Expansion	40,246	23.32%

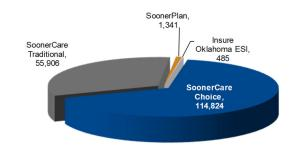
OTHER group includes—Child Custody-Refugee-Qualified Medicare Beneficiary-SLMB-DDSD Supported Living-Program of All Inclusive Care for the Elderly (PACE)-Soon to be Sooners (STBS) and TB patients, For more information go to w a.org under Individuals then to Programs.

American Indian Race Breakdown

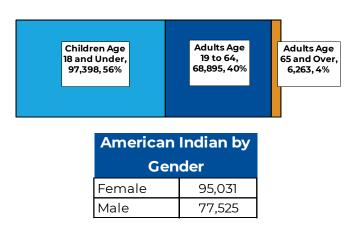


Race is self-reported by members at the time of enrollment. The multiple race members have selected two or more races. Hispanic is an ethnicity not a race.

#### American Indian Enrollment by Delivery System



#### Age Breakdown of American Indian Enrollment

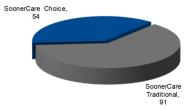


## Indian Health Service/Tribal/Urban (I/T/U) Providers

### I/T/U Providers by Program

I/T/U Clinics & Hospitals			
Clinics	75		
Hospitals	9		

I/T/U Providers Accepting Non-Indian Members



This publication is authorized by the Oklahoma Health Care Authority in accordance with state and federal regulations. OHCA is in compliance with the Title VI and Title VII of the 1964 Civil Rights Act and the Rehabilitation Act of 1973. For additional copies, you can go online to OHCA's web site www.okhca.org under Research/Statistics and Data. The Oklahoma Health Care Authority does not discriminate on the basis of race, color, national origin, gender, religion, age or disability in employment or the provision of services. The data is valid as of the report date and is subject to change.

25

#### American Indian by County - March 2024



