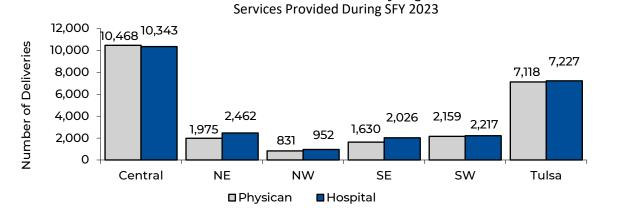
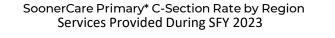


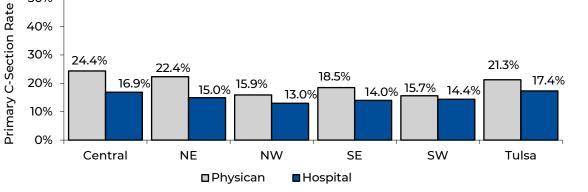
SoonerCare Total Deliveries by Region SFY 2023			
Region	Physican	Hospital	
Central	10,468	10,343	
NE	1,975	2,462	
NW	831	952	
SE	1,630	2,026	
SW	2,159	2,217	
Tulsa	7,118	7,227	
Total	24,181	25,227	



SoonerCare Total Deliveries by Region

SoonerCare Primary C-Section Rate by Region SFY 2023			
Region	Physican	Hospital	
Central	24.4%	16.9%	
NE	22.4%	15.0%	
NW	15.9%	13.0%	
SE	18.5%	14.0%	
SW	15.7%	14.4%	
Tulsa	21.3%	17.4%	



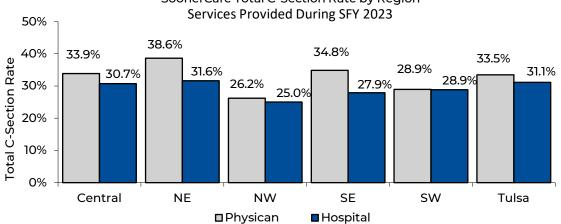


*Eligible for primary, ie. excludes repeat C-section.

50%



SoonerCare Total C-Section Rate by Region SFY 2023			
Region	Physican	Hospital	
Central	33.9%	30.7%	
NE	38.6%	31.6%	
NW	26.2%	25.0%	
SE	34.8%	27.9%	
SW	28.9%	28.9%	
Tulsa	33.5%	31.1%	



SoonerCare Total C-Section Rate by Region