# LONG TERM CARE TRAINING

Oklahoma Health Care Authority LTC Cost Report and QOC Training March 2022



## **AGENDA**

- Legislation
- Quality of Care (QOC) Report
  - Purpose of QOC Form
  - QOC Portal Access
  - User Profile
  - Facility Homepage
  - Instructions for Direct Care Staffing
  - Staffing Ratios
  - Facility Totals/QOC Submission
- Penalties
- Appeal Process
- Long Term Care Cost Reporting
  - Who What & Where
- Schedules
- Tips & FAQs
- Questions?

## **LEGISLATION**

#### Quality of Care Reporting

- > State Regulation Section 317:30-5-131.2.
- Authorizes the Oklahoma Health Care Authority to assess a monthly service fee (Quality of Care Fee) to each licensed nursing facility in the state. The fee assessed on a per patient day basis. The amount of the fee is uniform for each facility type.
- The Administrative Rules in detail-317:30-5-131.2. Quality of care fund requirements and report (oklahoma.gov)

#### Long Term Care Cost Reporting

- > State Regulation Section 317:30-5-132
- ➤ Each Medicaid-participating long-term care facility is required to submit an annual uniform cost report, designed by the Oklahoma Health Care Authority (OHCA), for the state fiscal year just completed. The state fiscal year is July 1 through June 30. The reports must be submitted to the OHCA on or before October 31st following the end of the state fiscal year just completed.
- > The report must be prepared on the basis of generally accepted accounting principles and the accrual basis of accounting, except as otherwise specified in the cost report instructions.
- > The Administrative Rules in detail 317:30-5-132. Cost reports (oklahoma.gov)

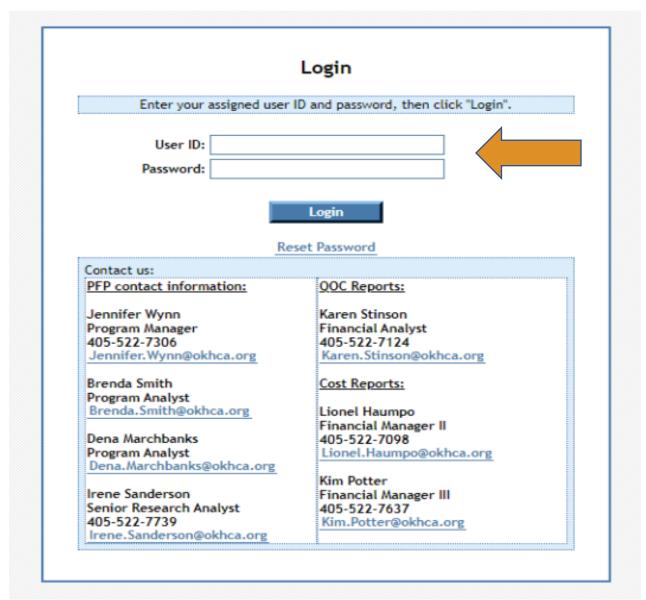
# QUALITY OF CARE (QOC) REPORT

# PURPOSE OF QOC FORM

- The form is used to report monthly statistical information
  - > Direct-care-staff to resident ratios
  - ➤ Total gross receipts
  - ➤Total patient days
  - ➤Total available bed days
  - ▶Total Medicaid and Medicare days
  - > Resident census
  - >CNA & nurse tenure
- The form must be completed each month online by all nursing facilities.

# QOC PORTAL ACCESS

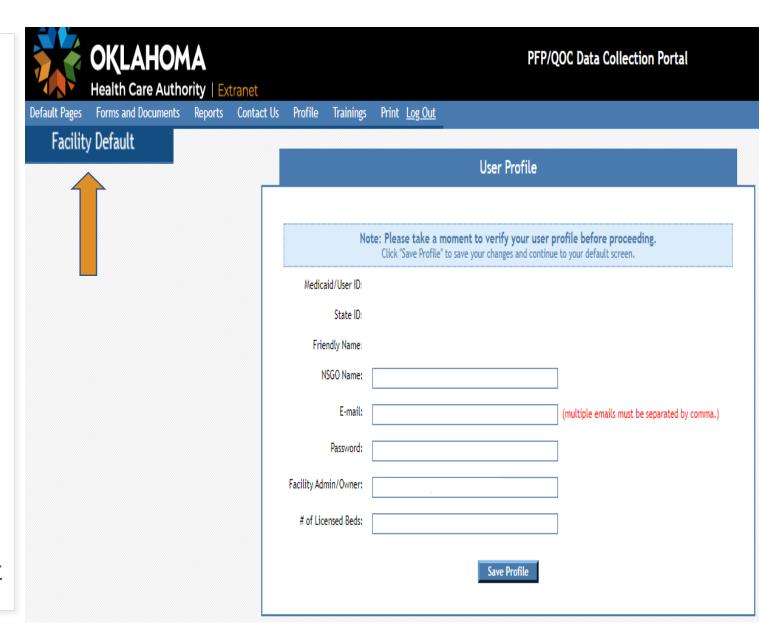
- Log onto web address:
  - https://foe.okhca.org:456/foe gocextyernalportal/
- User ID: Always Medicaid ID # or private facility 9-digit #.
- Password: Only one password assigned to each facility.
- Password Reset: Password will expire every 90 days.



### **USER PROFILE**

- Facility Information
  - Medicaid/User ID
  - State ID#
  - Facility Name
  - NSGO Name
  - E-mail
  - Password
  - Facility Admin/Owner
  - # of Licensed Beds
- Default Pages

   Facility Default



## **FACILITY HOMEPAGE**

- Nursing Home Information
- Form instructions
- Notes Issues with downloading form

#### Facility Homepage

**Nursing Home Information** 

**State ID: 007** 

Federal (Medicaid) ID: 00000057 Facility Name 1: Saints Nursing Home Facility Name 2: Saints Nursing Home

**NSGO Name:** 

PFP Participant □

Phone Number: (405) 777-9311

Address: 300 Heaven Gate Blvd. El Reno, OK 73125

Instructions


- 1. To edit a form, click on the name of the form in the "Upcoming Submissions" list below.
- 2. The entry form will appear. Enter the information into the form as instructed.
- 3. To save the information in the form, click the "Save" button located at the bottom of the entry form.
- 4. Once you have completed entering ALL information into a form, click on the "Submit to OHCA" button located at the bottom of the entry form. This will mark the form as complete and move it to the "Completed Submissions" list.
- 5. Items that are not completed by the specified due date will appear in the "Overdue Submissions" list. Overdue items will be locked and data entry will not be allowed. To unlock an overdue item, you will need to contact OHCA to have the form unlocked for editing.

Notes

. If you are experiencing any issues with this site or do not have regular access to an internet connection, you may download electronic versions of the Pay for Performanceforms HERE.

#### **INSTRUCTIONS**

- To complete the form, click on "Quality of Care Report", listed at the top of the page under Upcoming Submissions.
- Enter data in the form.
- Click on save
  - This will mark the form as complete and move it to the "Completed Submissions" list.
  - ➤ Items that are not completed by the specified due date will appear in the "Overdue Submissions" list.
  - Overdue items will be locked and data entry will not be allowed. You will need to <u>contact OHCA</u> to unlock an overdue item for editing.



## QUALITY OF CARE MONTHLY REPORT

- Date Period
- Notes

   Contact person for portal issues
- Instructions
- File upload information

#### Quality of Care Monthly Report

Data Last Updated On: 4/1/2022 9:35:42 AM

#### Data Period: March 2022

#### **Nursing Home Information**

State ID:

Federal (Medicaid) ID:

Facility Name 1:

Facility Name 2:

NSGO Name:

PFP Participant?:

Phone Number:

Address:

Notes

• If you are experiencing issues with the portal, you may contact Karen Stinson at 405-522-7124 or ltcaudit@okhca.org.

Instructions

- Enter the requested Quality of Care information into the fields provided. NOTE: You may optionally upload a file containing your data using the "File Upload" tool below.
- . Enter any additional comments in the textbox at the bottom of the form, if desired.
- . Click the "Sign" button and follow the instructions to sign the form.
- . If you are finished entering ALL data into the form:
  - You can print the form for your records by clicking the "Print" button and using the window that appears to select your printer and print the document.
  - Click the "Submit to OHCA" button to save the data and submit the completed form.
- If you just want to save your current changes and return to the form later, click the "Save" button to save the data without submitting it to OHCA.
- NOTE: It is recommended that you manually save your changes at least every 10 minutes. If you do not save it within that time period, the system will automatically save your current data. This "autosave" feature will cause your screen to reload.

File Upload

To upload a file follow the instructions below: NOTE: Upload files will ONLY be accepted in the following format: Click here for QOCR file

- 1. Click on the "Browse" button. A new window will open. Locate the file you wish to upload.
- 2. Click on the "Open" button. Your selected file name should now be displayed in the textbox next to the "Browse" button.
- Click on the "Upload" button. If your file is accepted, your QOC data will load into the form. If errors occur, they will be displayed in the lower-right corner of the screen.
- 4. Verify that the data loaded into the form is correct.
- 5. Click on the "Save" button to save the uploaded data.

Choose File No file chosen



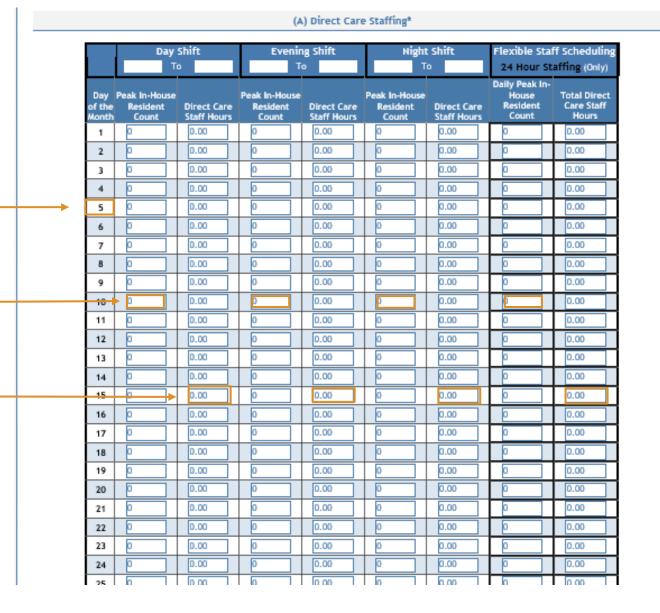
Upload

## **DIRECT CARE HOURS**

- Direct care hours: (Only 2 Options)
  - > Shifts (day, evening, and night) Report all hours worked during day, evening, or night shifts.
  - ➤ 24 Hour Based Scheduling Day, evening, and night shift hours totaled for the month.
  - Facilities must maintain a direct-care service rate of at least (2.9) hours of direct-care service per resident per day.
- Direct care staff is limited to:
  - ➤ Registered Nurses
  - > Physical Therapists (Professional)
  - ➤ Licensed Practical Nurses
  - ➤ Occupational Therapist (Professional)
  - > Nurse Aides
  - ➤ Respiratory Therapist (Professional)
  - > Certified Medication Aides
  - > Speech Therapist (Professional)
  - ➤ QIDP (ICFs/IID only)
  - ➤ Therapy Aide/Assistant

# DIRECT CARE HOURS

- Day of the Month These dates coincide with calendar days.
- Peak In-House Resident Count -Enter the maximum number of in-house residents at any point in time during the applicable shift for each day of the month and each shift.
- Direct Care Staff Hours Enter the total number of hours worked during the applicable shift by direct care staff for each day of the month and each shift.
- Totals Verify the automated number is correct.

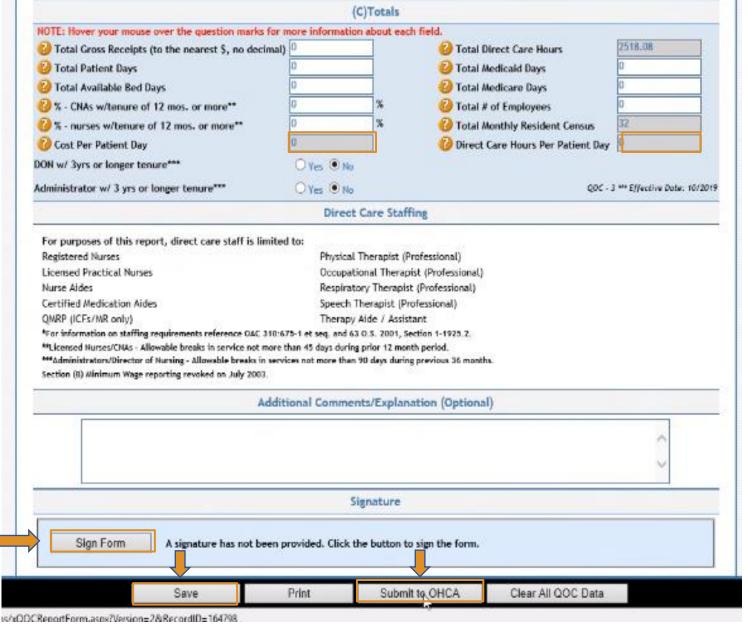


## STAFFING RATIOS

- Direct Care Staff to Resident Ratios:
  - From 7:00 am to 3:00 pm, one direct-care staff to every six residents, or major fraction thereof,
  - From 3:00 pm to 11:00 pm, one direct-care staff to every eight residents, or *major fraction thereof*, and
  - From 11:00 pm to 7:00 am, one direct-care staff to every fifteen residents, or *major fraction thereof*.
  - These same ratios apply to both regular Nursing Facilities and Regular ICF/IID Facilities. The Ratios for Acute Care (16 beds or less) ICF/IID Facilities are 1:4; 1:4 and 1:8, respectively for the three shifts

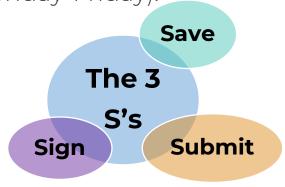
#### **FACILITY TOTALS**

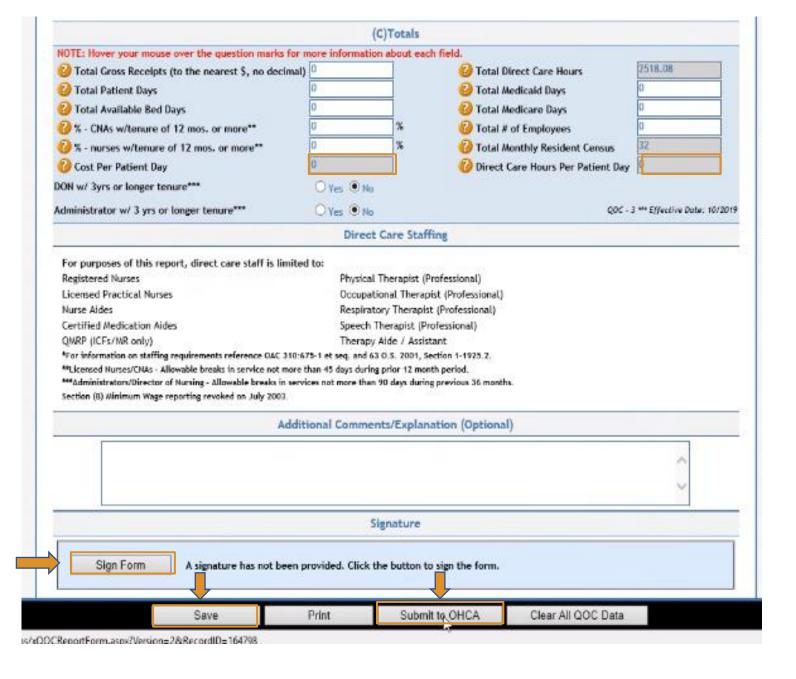
- ➤ Unshaded & Shaded fields
- > Total Gross Receipts
- > Total Patient Days
- > Total Available Bed Days
- > CNA w/tenure of 12 mos. or less
- Nurse w/tenure of 12 mos. or less
- ➤ Medicaid Days
- ➤ Medicare Days
- > # of Employees



# QOC SUBMISSION

The QOC report must be submitted by 5 p.m. (CST) on the 15<sup>th</sup> of the following month. If the 15<sup>th</sup> falls upon a holiday or a weekend (Saturday-Sunday), the report will be due by 5 p.m. (CST) the following business day (Monday-Friday).





## **PENALTIES**

- Reports not submitted by the monthly submission deadline are subject to the \$150 initial administrative fee.
  - A notification letter will be submitted and if we have not received the QOC report after the certified mail receipt has been received a <u>\$150 daily</u> administrative penalty will accrue for each calendar day after the date the notification was received.
- Reports that do not contain the <u>required</u> information in each section will be considered incomplete and subject to the \$150 per calendar day penalty, until a completed report is formally submitted.

#### **APPEAL PROCESS**

- In order to initiate an appeal, a provider must file the appropriate LD-3 form, within thirty (30) calendar days.
- If the appropriate LD-3 form is not received timely, the ALJ (Administrative Law Judge) will cause a letter to be issued stating that the appeal will not be heard.
- A decision will be issued by the ALJ within forty-five (45) days. The facility has a right to file a CEO appeal, if they disagree with the judgment.



#### OKLAHOMA HEALTH CARE AUTHORITY PROVIDER/PHYSICIAN APPEAL FORM

In order to process your grievance request, all of the requested information must be supplied. Failure to provide all of the information may result in dismissal of your appeal.

#### Provider Information: Company Name (if any): Provider ID#: Individual Name (if any):\_\_\_\_\_ Federal Tax ID# Mailing Address: CITY STATE ZIP CODE Phone Number: ( ) Date of Adverse Action: Authorized Representative Information (if any): ZIP CODE Phone Number: ( ) Provider or Legal Representative Signature: Summary of Case: Please attach a statement identifying the specific agency action or decision from which you are appealing, together with the legal and factual bases for your appeal. You may also attach copies of any documents you would like to be considered. Please return the completed form and attachments to: Docket Clerk, OHCA Office of Hearings and Appeals 405-530-3444 (fax) P.O. Drawer 18497 405.522.7217 (docket clerk) Oklahoma City, OK 73154-0497 Email: docketclerk@okhca.org







PHONE Admin: 405-522-7300 Helpline: 800-987-7767

# LTC COST REPORTING

## WHO WHAT & WHERE?

- Who is required to file a Medicaid LTC Cost Report?
  - AIDS Facilities
  - Reg Nursing Facilities
  - Reg ICF/IID Facilities
  - Acute ICF/IID Facilities
- What type of Medicaid LTC Cost Report do I need to file?
  - Full year submission
  - Partial year submission
  - Combined partial year submission
- Where do I file my LTC Cost Report?
  - Provider Portal
  - Data Entry File for Partial Year Reporting

# FULL YEAR SUBMISSION

- Provider Portal Entry
  - ➤ All facilities that had an effective contract for the complete fiscal year (7-1 thru 6-30).
  - Must file in the Provider Portal www.ohcaprovider.com
- Registration
  - > Welcome Letter
- For additional Assistance please contact the Internet Helpdesk at: (800) 522-0114, Option 2, then Option 1.



**Provider Portal** 

Home

Contact Us

Friday 07/23/2021 09:11 AM CST



Forgot User ID?

Register Now

Where do I enter my password?

#### Protect Your Privacy!

Always log off and close all of your browser windows



- ▶ EVS Guide
- ▶ Insure Oklahoma
- ► Child Health (EPSDT)
- ▶ Provider Enrollment

#### Broadcast Messages

OHCA has added more dates in July for provider training webinars titled "SoonerCare Expansion: Healthy Adult Program."

These webinars will address the adult expansion population enrolled in the Healthy Adult Program, eligibility requirements, benefits and costsharing.

#### Recommended Audience: Contracted SoonerCare providers

Register to attend the "SoonerCare Expansion: Healthy Adult Program" webinar on Wednesday, July 21, 2021 from 2 p.m. to 3:30 p.m.: https://okhca.zoom.us/webinar/register/WN ppERJTRPQquSftQ4unDs5q

Register to attend the "SoonerCare Expansion: Healthy Adult Program" webinar on Thursday, July 22, 2021 from 2 p.m. to 3:30 p.m.: https://okhca.zoom.us/webinar/register/WN\_S98hWfGHSQmRCVMFM-Ekyw

Register to attend the "SoonerCare Expansion: Healthy Adult Program" webinar on Tuesday, July 27, 2021 from 10:00 am to 11:30 a.m.:

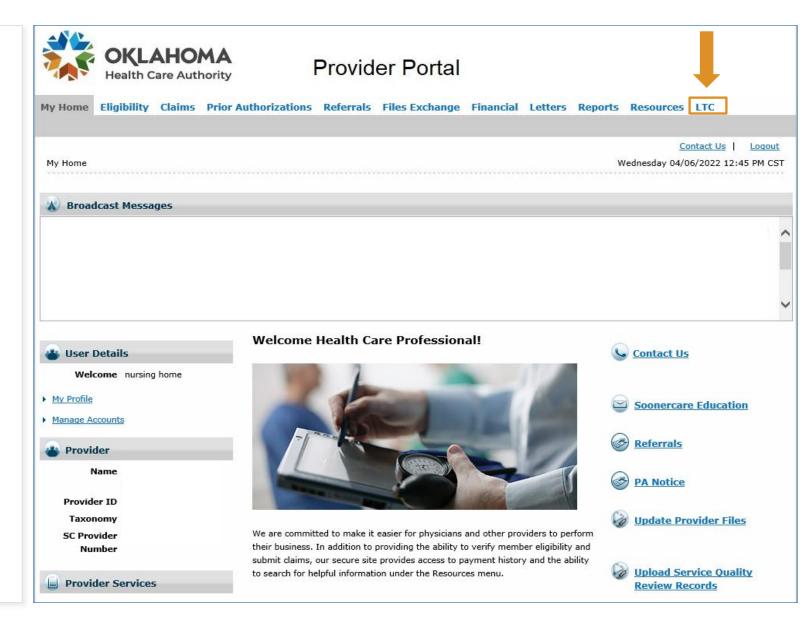
#### What can you do in the Soonercare Provider Portal

The Oklahoma Health Care Authority's secure portal is intended for providers, clerks and billing agents. This site gives you the opportunity to maintain provider information, access claim and prior authorization related functions, and receive messages from the OHCA that apply specifically to you.



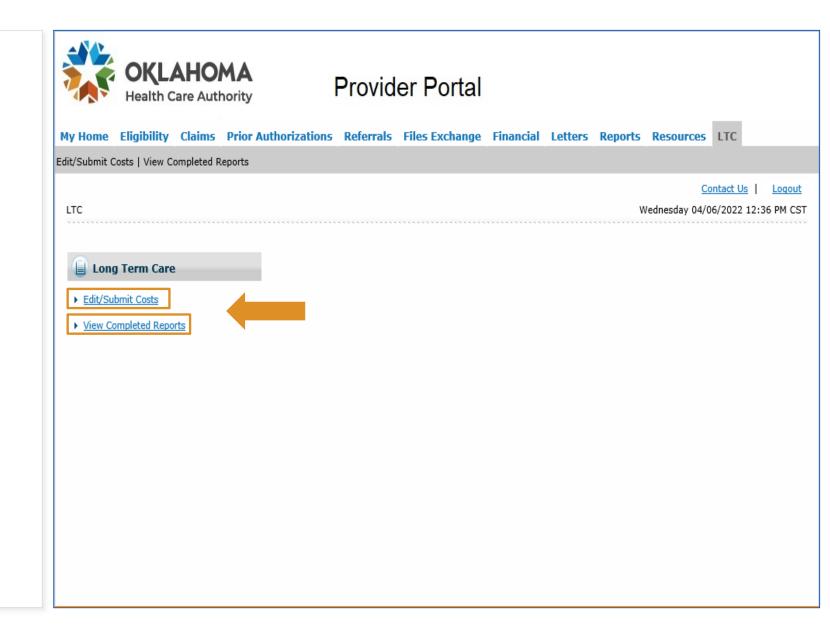
## FULL YEAR SUBMISSION (LTC)

- Entry to the LTC Cost Report
  - Click on the blue LTC tab at the top right-hand corner of the page.
- No LTC Tab listed
  - Contact the Administrator of the facility to inquiry about permissions.



# COST REPORT OPTIONS

- Edit/Submit Costs
  - > New entries
  - ➤ Modification/Changes
- View Completed Reports
  - > Print
  - > View

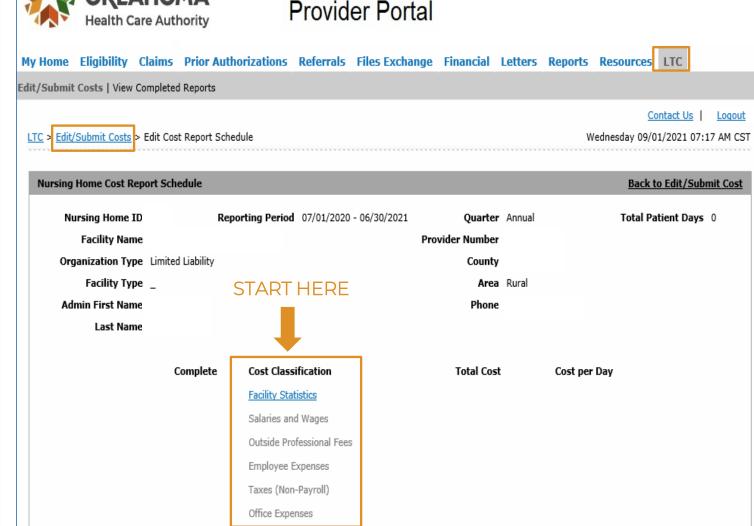


## **COST REPORT ENTRY**

Under the "Cost Classification" column, click on Facility Statistics to begin the cost reporting process.

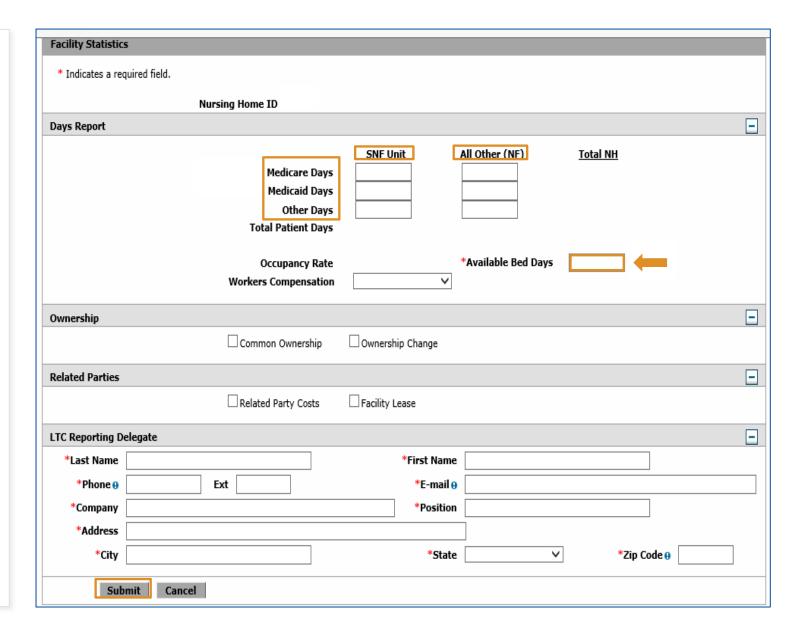


#### **Provider Portal**



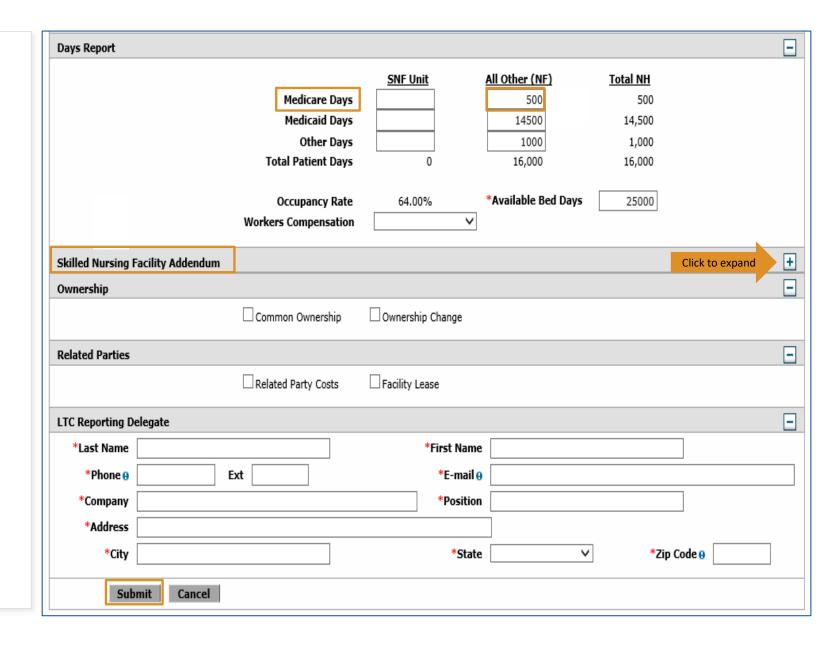
# **FACILITY STATISTICS**

- Days
  - ➤ Medicare Days
  - ➤ Medicaid Days
  - ➤ Other Days
- Nursing Facilities
  - > SNF Unit
  - ➤ All Other (NF)
- Available Bed Days
  - > 365 Days x total # of licensed beds.



# FACILITY STATISTICS CONT.

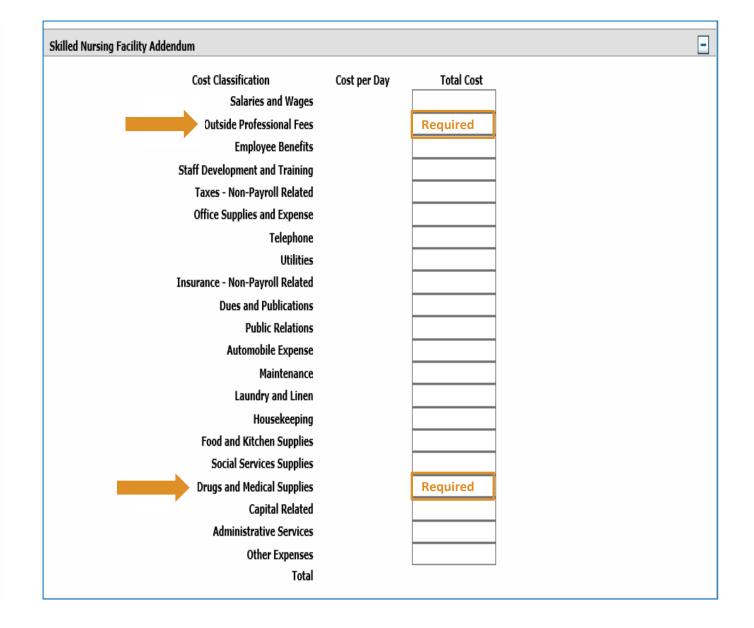
If you include Medicare Days, the "Skilled Nursing Facility Addendum" will automatically populate.



# SKILLED NURSING FACILITY ADDENDUM

#### Medicare Days Reported:

- Report Outside Professional Fees.
- ➤ Report Drug and Medical Supplies.
- ➤ Report in Salaries and Wages, if your therapists are no longer contract labor.



# PARTIAL YEAR SUBMISSION

## Data Entry File for Partial Year Reporting:

Facilities who newly contracted with Medicaid <u>during</u> the reporting fiscal year, or had a change of ownership during the reporting fiscal year, will be required to submit their cost report using the "Data Entry File for Partial Year Reporting"

To locate the partial year form, go to: www.Oklahoma.gov/ohca

- Click on providers/Long Term Care Services/ Long Term Care Facilities. You will find the form listed under the title named Cost Reports.
- Once complete you have the option to either email or mail the form to OHCA Attn: LTC Financial Management.



About Individuals Providers Research Policy Member Login Apply Contact

Oklahoma Health Care Authority Providers Types LTC Facilities Long-Term Care Facilities

## **Long-Term Care Facilities**

#### Enrollment

- Long-Term Care Facility enrollment requires a contract. Nursing facility contracts are located on the enrollment page.
- PASRR Determinations

#### **Cost Reports**

- Cost Report Instructions
- . Examples of Data Entry Screens
- Data Entry File for Partial Year Reporting



## **COMBINED PARTIAL YEAR**

#### Combined Partial Year Submission:

- >Two partial year cost reports (New Owners + Original Owners)
- > Combine the two together as one.
- ➤ Enter in the Provider Portal/ Using New Owners login.

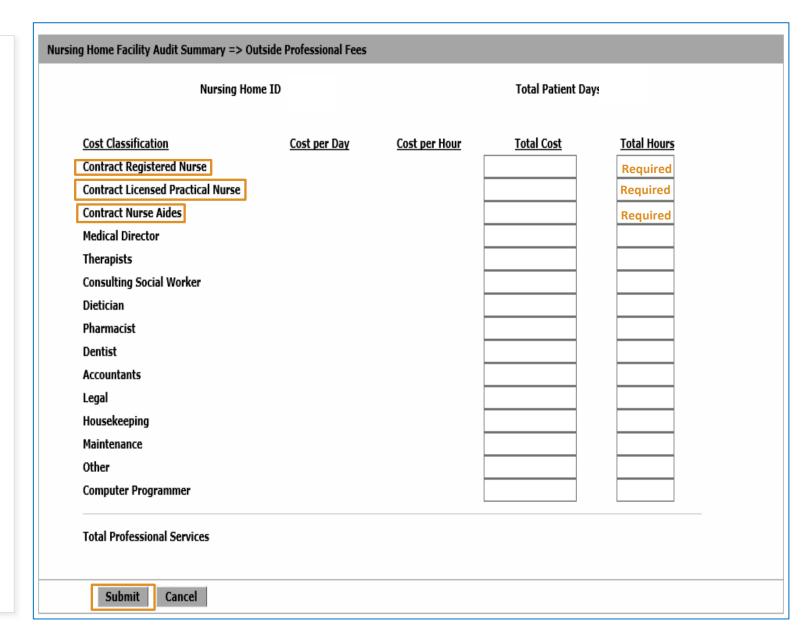
# LTC COST REPORT SCHEDULES

# OUTSIDE PROFESSIONAL FEES

Reporting Contract Labor

Classifications that <u>require</u> total hours:

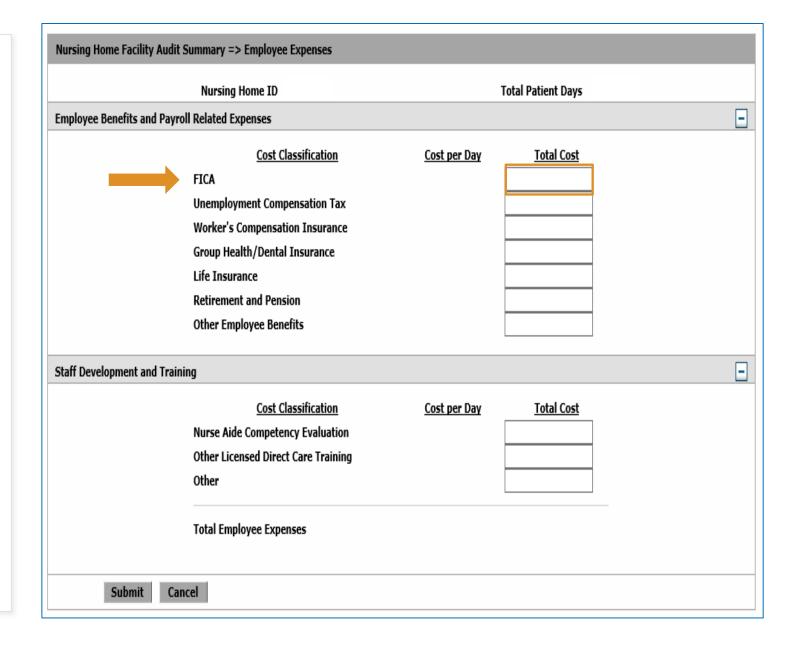
- ➤ Contract Registered Nurse
- Contract Licensed Practical Nurse
- > Contract Nurse Aides



# **EMPLOYEE EXPENSES**

#### Items to watch for:

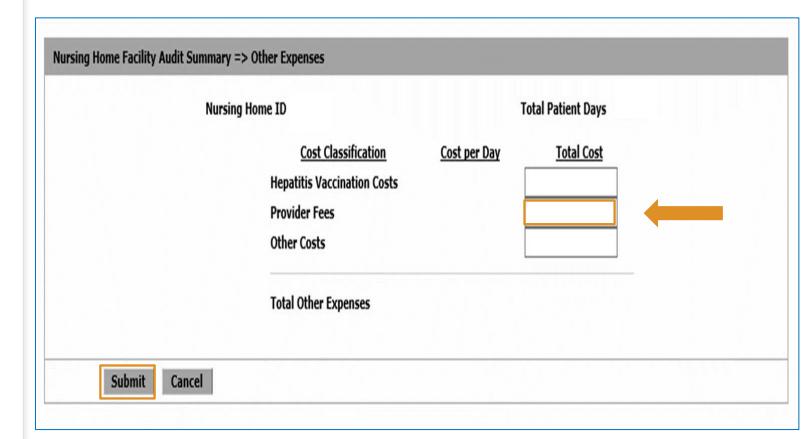
- > FICA should be reported at 7.65%
- ➤ Increase or significant decrease in an expense category
- ➤ Should be 20% or less of salary and wages.



### **OTHER EXPENSES**

#### Reporting Provider Fees:

- ➤ All nursing facilities must report provider fees.
- ➤ Provider fees are a set rate per facility type.



# TIPS & FAQ

# DON'T FORGET...

#### **TIPS**

- If a box or line does not pertain to you, please leave it blank, do not enter a zero.
- ➤ You must click on and open every schedule on the main page, even if you do not have expenses to report. (Submit button will be disabled until this step is completed).
- > If you make an entry error and need to delete an amount:
  - Click inside the box or field you want to delete
  - In the upper right corner, click on the "x"
  - If the above steps do not work, check your web browser, the web page may not be compatible with the browser you are using. (Internet Explorer version 7.0 and later, Mozilla Firefox version 2.0 and later, Google Chrome 38 and later), these are all compatible.



### How do I know my QOC report has been received?

Answer: Once you press the submit to OHCA button, you will receive a pop up that verifies it has been accepted.

You may also go into the facility web portal and look at the completed submission section.

A confirmation will be sent to the email address listed in the portal. Please make sure a correct email is listed in the system.



Am I required to submit a QOC report if my facility temporarily closes?

Answer: Notify Karen Stinson by email or phone for details.

My facility is closing, and I need to submit a QOC report for the first 15 days of the month and the form will not accept my report.

Answer: You will need to report the last day the facility had residents on the last day of the calendar month.

What is the difference between therapeutic leave and hospital leave?

Answer: Therapeutic leave is any planned leave other than hospitalization that is the benefit of the residents. Hospital leave is planned or unplanned leave when the residents are admitted to a licensed hospital. Therapeutic leave must be clearly documented in the resident's plan of care before payment for a reserved bed can be made.

# QUESTIONS?



## GET IN TOUCH

OHCA 4345 N. Lincoln Blvd. Oklahoma City, OK 73105 Kim Potter

Fred Mensah Fred.Mensah@okhca.org Kim.Potter@okhca.org Karen Stinson <u>Karen.Stinson@okhca.org</u> Lionel Haumpo@okhca.org Office: 405-522-7294 Office: 405-522-7637 Office: 405-522-7124 Office: 405-522-7098





