

PINNACLE PLAN MEASURES

MONTHLY SUMMARY REPORT

September 2023

The Department of Human Services (DHS) is committed to improving the safety, permanency, and well-being of children served by the child welfare system. Public reporting is critical to ensuring transparency and accountability of the current performance on the measures included in the Pinnacle Plan. The OKDHS Metrics, Baselines, and Targets Agreement - 3/7/13 outlines how the outcomes and other indicators are to be measured and reported. Monthly, Quarterly, and Semi-Annual Reports will be made published on the OKDHS Infonet and made available to the public.

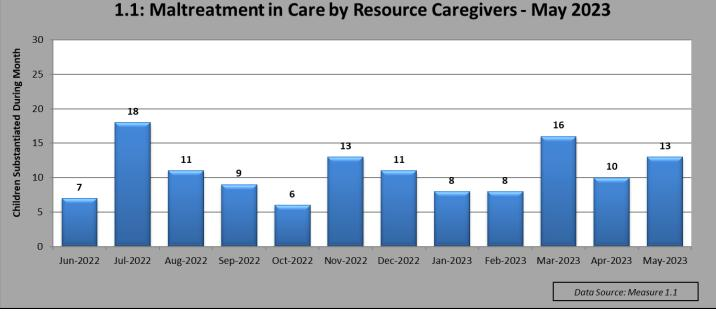
Oklahoma is committed to good faith efforts and positive trending toward the goals outlined in the plan. Each monthly report will include four performance areas, comprised of ten specific metric elements. These are: Foster Care Safety, Counts for New Foster Homes and TFC homes, Worker Contacts, and Shelter Usage. The demographics of children served during the reporting period are included in monthly and semi-annual reports as context data. This information is provided to assist in understanding the population being served by the child welfare system.

Beginning with the August 2014 Monthly Report, there has been a decrease in the lag time to 30 days from the end of the reporting period to the time that the data is reported on Measure 2 – Resource Homes, Measure 3 – Frequency of Worker Contacts, and Measure 5 – Shelter Use. There will continue to be a 90-day lag time on Measure 1 – Foster Care Safety to allow time for the Program Review Process to be completed.

OKDHS was the first state agency to have a federally approved Statewide Automated Child Welfare Information System (KIDS System) and continually strives for high quality data. The data in this report is subject to change due to ongoing data entry, changes in policy, changes in practice, and changes in definitions, and/or data quality issues that may be discovered through the process.

If you have questions or feedback regarding the Pinnacle Plan, please email us at dhs.childwelfareplan@okdhs.org

Pinna	cle		Pinnacle Plan Measures - Monthly Summary	Report - Sep	otember 2023		
Meas	ure	Name	Description	Period Ending	M	onthly Count	
					# c	of Victims - May	
Foster Care Safety	1.1	Maltreatment in Care by Resource Caregivers	Of all children in foster care during the reporting period, the number of victims of substantiated or indicated maltreatment (abuse and/or neglect) by foster parent or facility staff member.	5/31/2023		13 Children	
Foste Saf	1.2 Maltreatment in Care by Parents		Of all children in foster care during the reporting period, the number of victims of substantiated or indicated maltreatment (abuse and/or neglect) by a parent.	5/31/2023		0 Children	
					July Total	SFY23 Tot	al to Date
Resource Homes	2.1	New Family Foster Care Homes	Newly approved Foster Homes	7/31/2023	22	22 Foste	r Homes
Reso	2.3	New Therapeutic Foster Homes	Newly approved Therapeutic Foster Homes (TFC and ITFC)	7/31/2023	0	0 TFC/ ITE	C Homes
					Contacts Made	Contacts Required	% Contacts Made
Worker Contacts	3.1	Frequency of Worker Contacts	The percentage of the total minimum number of required monthly face-to- face contacts that took place during the reporting period between case workers and children in foster care for at least 1 calendar month during the reporting period.	7/31/2023	5,872	5,953	98.6%
Worker (3.2	Frequency of Primary Worker Contacts	The percentage of the total minimum number of required monthly face-to- face contacts that took place during the reporting period between primary caseworkers and children in foster care for at least 1 calendar month during the reporting period.	7/31/2023	5,473	5,792	94.5%
		L		L	July Total	6 Month To	tal - NIGHTS
	5.1	Shelter Use Age 0-1 Years	The number of child-nights during the past six months involving children under age 2 years.	7/31/2023	0 Nights 0 Children	0 Ni	ghts
r Use	5.2	Shelter Use Age 2-5 Years	The number of child-nights during the past six months involving children age 2 years to 5 years.	7/31/2023	0 Nights 0 Children	6 Ni	ghts
Shelter Use	5.3	Shelter Use Age 6-12 Years	The number of child-nights during the past six months involving children age 6 years to 12 years.	7/31/2023	513 Nights 28 Children	3,233	Nights
	5.4	Shelter Use Age 13 and Over	The number of child-nights during the past six months involving children age 13 years or older.	7/31/2023	1,785 Nights 100 Children	10,844	Nights
			The percentage of all Child Welfare Workers that meet caseload standards, are close to meeting workload standards, and are over		% of Workers that Meet Standard	1-20% Above Standard	>20% Above Standard
spe			workload standards. (Point in Time as last day of Quarter and Quarterly Total)	Quarterly	98.1%	1.8%	0.1%
Caseloads	7.1	Worker Caseloads		Report: 4/1/2023-	95.2%	4.3%	0.5%
Ca	Cas		Supervisor Ratios - Statewide the number of Child Welfare Workers in respect to the number of supervisors.	6/30/2023	% of Supervisors that Meet Standard	1-20% Above Standard	>20% Above Standard
					95.9%	3.3%	0.5%
			Demographical Information on Children In Care,		NOTE:** This is n	ot a Pinnacle I	Plan Measure
		Context Data	including age and race			raphical Data (



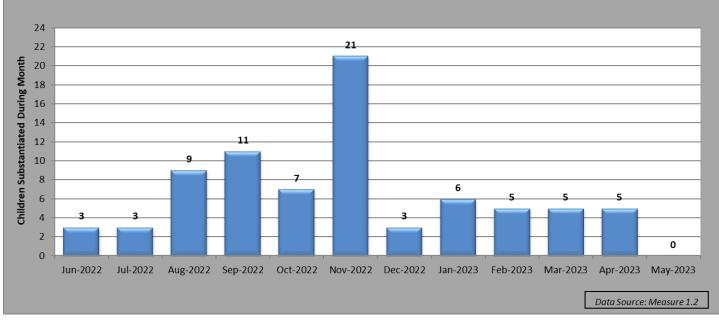
1.1: Maltreatment in Care b	y Resource Caregivers - May 2023
-----------------------------	----------------------------------

	Jun-2022	Jul-2022	Aug-2022	Sep-2022	Oct-2022	Nov-2022	Dec-2022	Jan-2023	Feb-2023	Mar-2023	Apr-2023	May-2023
# of												
Substantiations	7	18	11	9	6	13	11	8	8	16	10	13

Data: The Maltreatment in Care Measure by Resource Caregiver incorporates a 90-day delay from the time the investigation is complete to the report date. This delay allows for further review which may result in changes in the findings. All substantiations on children in Out of Home Care will go through an automatic Program Review. The data reported reflects substantiations in the month that the investigation was completed and not necessarily in the month that the abuse or neglect occurred. This measure includes all children placed in traditional foster care homes, kinship homes (relative or non-relative), therapeutic foster care homes, group homes, shelters, and residential facilities. This measure also includes children substantiated of maltreatment by the Office of Client Advocacy while placed in institutional settings. Every time a child is a substantiated as a victim, that child will be counted in the monthly reporting. Children who are victimized more than once will be counted in each month their victimization is substantiated. Note: This is different from the federal metric, which counts each child only once, even if a child is victimized more than once in the course of a year.

Comments – September 2023:

For the month of May 2023 there were a total of 13 substantiations of Maltreatment while in Out of Home Care. Of the 13 children, 4 were placed in Kinship/Relative Foster Care homes, 6 were placed in CW Foster Family Care homes, 2 were placed in CW Foster Family Care-Supported homes, and 1 was placed in a Therapeutic Foster Care home. Of the 13 substantiated victims in May 2023, 6 had a substantiated finding of threat of harm only.



1.2: Maltreatment In Care by Parents - May 2023

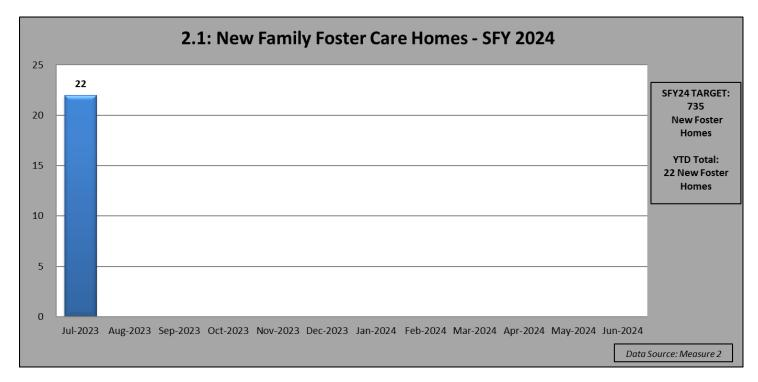
	Jun-2022	Jul-2022	Aug-2022	Sep-2022	Oct-2022	Nov-2022	Dec-2022	Jan-2023	Feb-2023	Mar-2023	Apr-2023	May-2023
#of												
Substantiations	3	3	9	11	7	21	3	6	5	5	5	0

Data: The Maltreatment in Care by Parents measure incorporates a 90-day delay from the time the investigation is complete to the report date. This delay allows for further review which may result in changes in the findings. The data reflects substantiations in the month that the investigation was completed and not necessarily in the month that the abuse or neglect occurred.

Beginning with the November 2013 report, every time a child is a victim, that child will be counted. Children who are victimized more than once will be counted in each month their victimization is substantiated. Note: This is different from the federal metric, which counts each child only once, even if a child is victimized more than once in the course of a year. Also, children who are disclosing abuse that occurred prior to coming into DHS custody will not be included in the count of monthly victims.

Comments – September 2023:

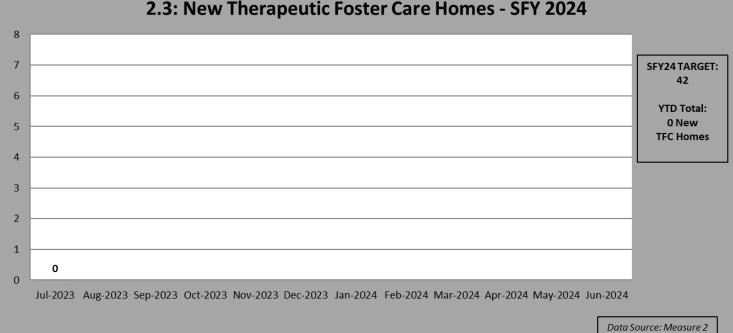
For the month of May 2023, there were no substantiations of abuse by parents of children in out of home care.



	Jul-2023	Aug-2023	Sep-2023	Oct-2023	Nov-2023	Dec-2023	Jan-2024	Feb-2024	Mar-2024	Apr-2024	May-2024	Jun-2024	Total
# of New													
FFC Homes	22												22

Data: Total Count of New Foster Homes includes all Foster Family Homes and Supported Foster Homes by month that they were opened using the agreed upon criteria. (This does not include Kinship or Tribal Homes.) The target for SFY24 is 735 new foster homes.

Comments – September 2023: In July 2023, there were 22 foster homes opened that met the Pinnacle Plan criteria to be counted as new at the time of reporting. As of 7/31/23, there were a total of 22 new homes for SFY24. The Foster Family Care net gain as of 7/31/23 was -30 homes. The net gain target for SFY24 is 19 homes.

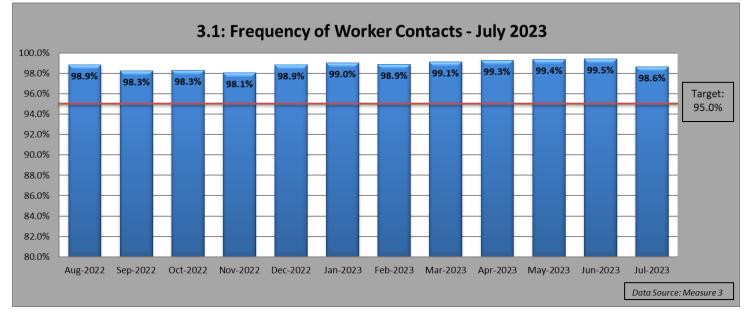


	Jul-2023	Aug-2023	Sep-2023	Oct-2023	Nov-2023	Dec-2023	Jan-2024	Feb-2024	Mar-2024	Apr-2024	May-2024	Jun-2024	Total
# of New													
TFC Homes	0												0

Data: Total Count of New Therapeutic Foster Homes includes all new TFC Homes, by month that they were opened using the agreed upon criteria. The target for new TFC Homes in SFY24 is 49 new TFC homes.

Comments - September 2023: In July 2023, no new TFC homes and no new ITFC homes were opened for a total of zero new therapeutic homes during the month. As of 7/31/23, there were a total of 0 new TFC and ITFC homes for SFY24. The TFC net gain as of 7/31/23 was -2 homes for SFY24. The Net Gain target for SFY24 is 15 homes.

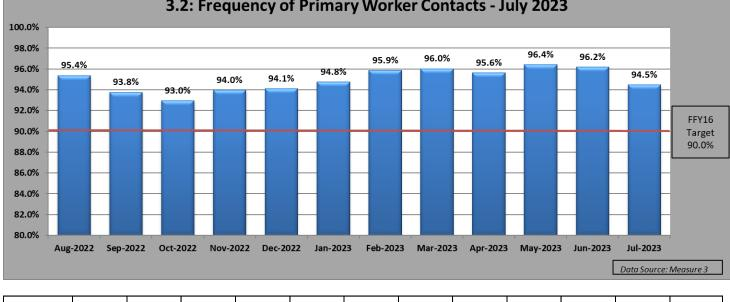
Monthly Summary Report September 2023 3.1: Frequency of Worker Contacts



	Aug-2022	Sep-2022	Oct-2022	Nov-2022	Dec-2022	Jan-2023	Feb-2023	Mar-2023	Apr-2023	May-2023	Jun-2023	Jul-2023
Contacts												
Made by Any												
Worker	6211	6213	6312	6279	6232	6224	6226	6215	6165	6074	5992	5872
Minimum												
Contacts												
Required	6283	6323	6421	6402	6304	6285	6296	6269	6208	6111	6025	5953
% Made	98.9%	98.3%	98.3%	98.1%	98.9%	99.0%	98.9%	99.1%	99.3%	99.4%	99.5%	98.6%

Data: The Data reflects the total number of required visits due to children in Out of Home Care and the number of total required visits made for a given month. Only one visit per month is counted even though multiple visits may have been made during the month.

Comments – September 2023: The visitation rate for all worker visits in July 2023 was 98.6%.

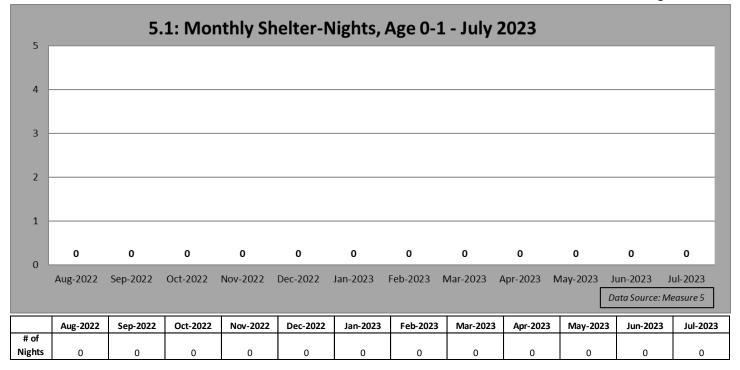


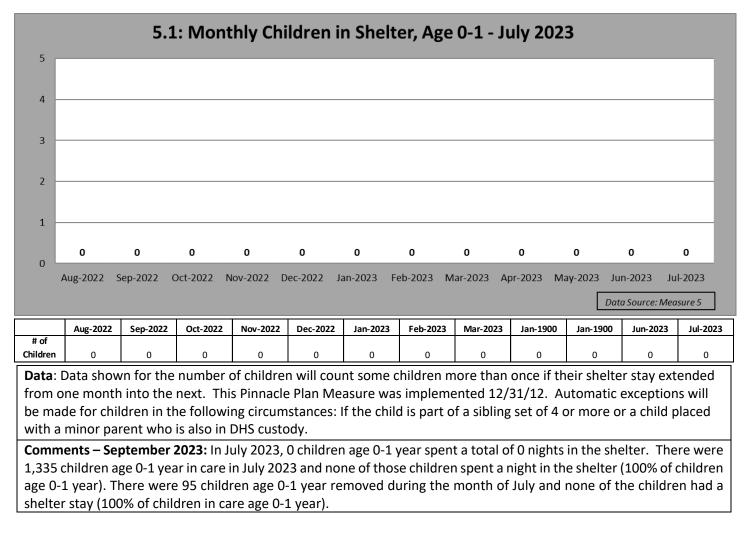
3.2: Frequency of Primary Worker Contacts - July 2023

	Aug-2022	Sep-2022	Oct-2022	Nov-2022	Dec-2022	Jan-2023	Feb-2023	Mar-2023	Apr-2023	May-2023	Jun-2023	Jul-2023
Contacts Made by Primary Worker	5806	5748	5790	5840	5758	5777	5860	5855	5785	5745	5643	5473
Minimum Contacts Required	6087	6130	6229	6215	6118	6096	6112	6097	6050	5958	5867	5792
% Made	95.4%	93.8%	93.0%	94.0%	94.1%	94.8%	95.9%	96.0%	95.6%	96.4%	96.2%	94.5%

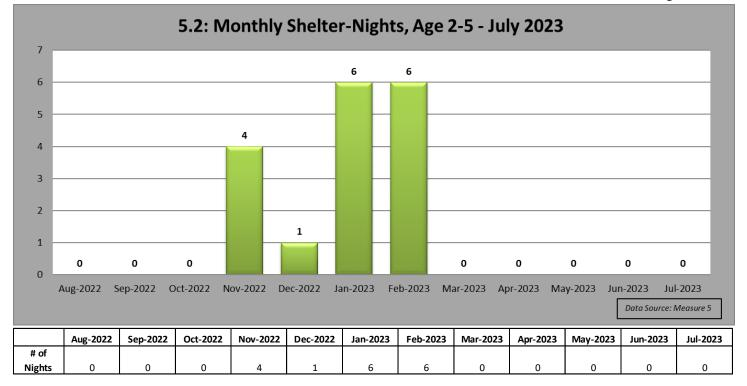
Data: The Data reflects the total number of required visits due to children in Out of Home Care and the number of total required visits made by the primary assigned worker for a given month. Only one visit per month by the primary worker is counted even though multiple visits may have been made by multiple workers during the month. Beginning in October 2015, the target for FFY16 is 90.0%.

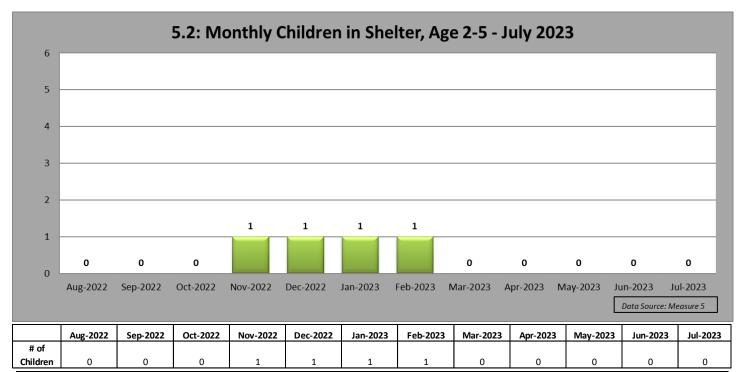
Comments - September 2023: The worker visitation rate for primary workers in July 2023 was 94.5%.





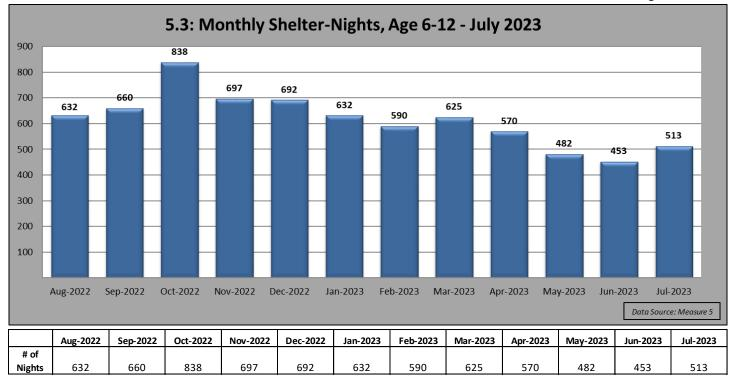
Monthly Summary Report September 2023 5.2: Shelter Use – Age 2-5 Year

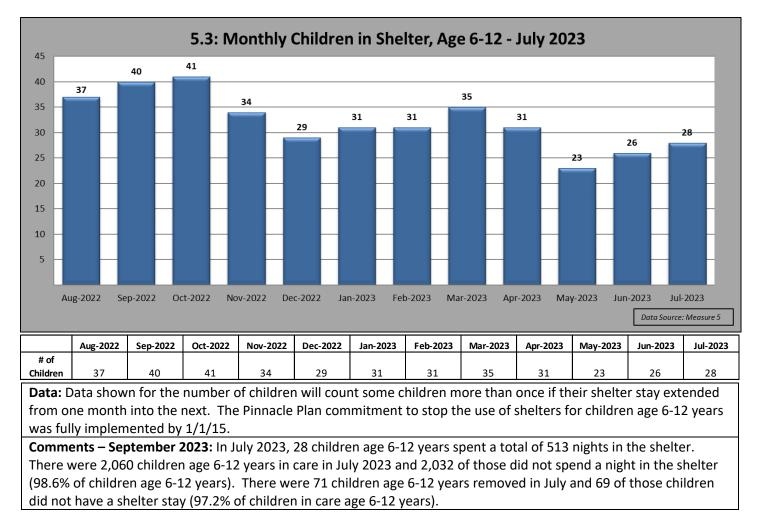


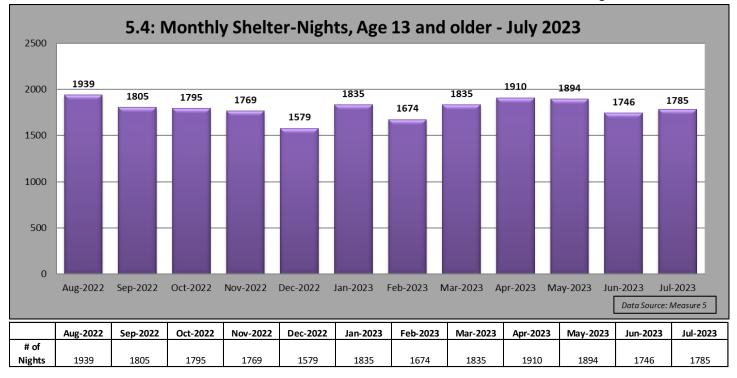


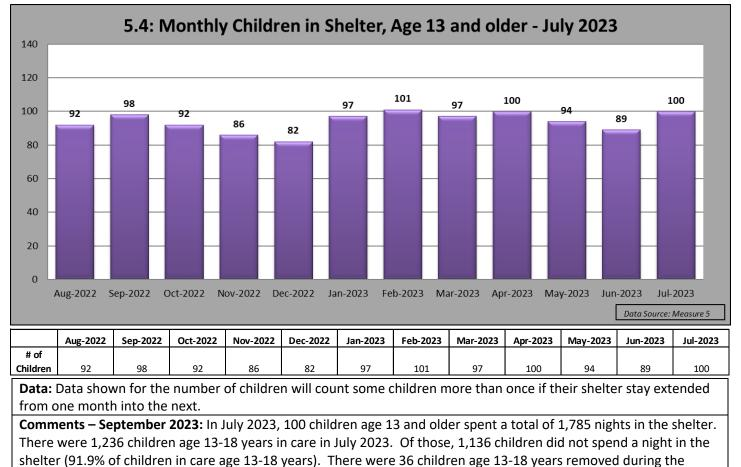
Data: Data shown for the number of children will count some children more than once if their shelter stay extended from one month into the next. The Pinnacle Plan commitment to stop the use of shelters for children age 2-5 years was implemented on 7/1/13.

Comments – September 2023: In July 2023, 0 children age 2-5 years spent a total of 0 nights in the shelter. There were 1,934 children age 2-5 years in care in July 2023 and none of those children spent a night in the shelter (100% of children age 2-5 years). There were 61 children age 2-5 years removed during the month of July and none of those children had a shelter stay (100% of children in care age 2-5 years).

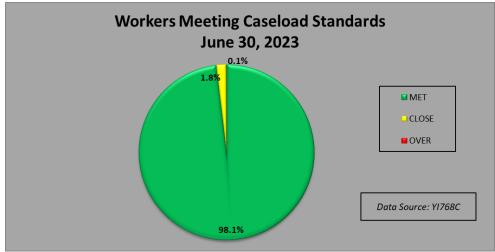








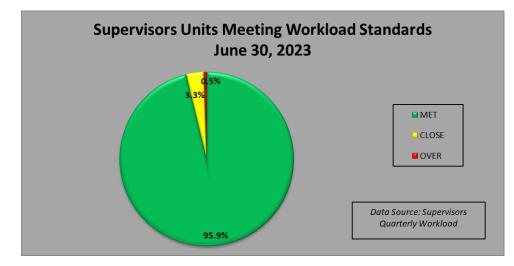
month of July and 28 of these children did not have a shelter stay (77.8% of children in care age 13-18 years).



Quarter	Quarterly Workload Standards Report									
April 1, 2023 - June 30, 2023										
Worker Type	Worker Days	% Met	% Close	% Over						
ADOPTION SPECIALIST	4204	99.7%	.3%	.0%						
RESOURCE FAMILY SPECIALIST	15980	97.4%	2.6%	.1%						
COMPREHENSIVE	4527	97.1%	2.7%	.1%						
PERMANENCY PLANNING	45961	96.1%	3.8%	.1%						
PREVENTIVE/VOLUNTARY	4804	96.2%	3.3%	.5%						
INVESTIGATION	29998	90.6%	7.8%	1.6%						
RECRUITMENT	2713	100.0%	.0%	.0%						
YTS	3413	99.9%	.1%	.0%						
TOTAL	111600	95.2%	4.3%	.5%						
Data Source: Quarterly Workload Summary, Run Date 7/1/23										

Data: Utilizing the standards set forth in the Pinnacle Plan, each individual type of case is assigned a weight and then the weights are added up in order to determine a worker's caseload. The consolidated workload tracking process allows Oklahoma to factor in the worker's "Workload Capacity." A snapshot is taken every morning at 12:00 am of the workload of all Child Welfare workers. The entire workload of workers with a qualifying assignment to a case (CPS, PP, FCS, Adoption, and Resource) are calculated and compared against the caseload standards. The workload is classified as meeting standards if it is 100% or below a caseload. If the workload is over 100% but less than 120% of a caseload, it is considered to be "over but close"; otherwise the workload is considered to be over the standard. The measure tracks each worker - each day to determine if they meet the standard, and this is called a "worker day". Work performed by Child Welfare Specialists, is broken into multiple categories. This measure will look specifically at Permanency Planning, Preventive/Voluntary, Investigation, Adoption, Resource Family Specialist, Recruitment, and Adoption Transition Unit Workers. For reporting purposes, the Quarterly totals will be included, as well as a point in time percentage of the number of workers "meeting," "close," and "over" workload standards on the last day of the reporting period.

Comments – July 2023: As of 6/30/23, using the point in time YI768C Workload data report, the percentage of Child Welfare Workers meeting the standard is 98.1%, with 1.8% being "Close", and 0.1% being "Over Standard". Of the 1233 workers, 1210 workers were meeting workload standards, 22 workers were close, and 1 worker was over the standard. For the period of Apr 1, 2023 – Jun 30, 2023, the quarterly data shows that the percentage of Child Welfare Workers "meeting" the standard is 95.2%, with 4.3% being "Close", and 0.5% "Over Standard."



Data: This measure looks at Supervisor Units in regards to the worker standard per unit. There are two parts to determine if a supervisor unit meets the standard. First, the measure looks at the number of Child Welfare Workers each supervisor is currently supervising in their unit. The target is for each unit to have a ratio of 5 Child Welfare Workers to 1 Supervisor. If a Unit has a ratio of 5:1 or less, they are considered to meet the standard. Units are "Close" if they are 1-20% over with a ratio of 6:1. All Units with a ratio of 7:1 or over are considered "Over". Each worker accounts for 0.2% of a supervisor's workload capacity. Secondly, the measure looks at any of those supervisors who are currently supervising caseload carrying workers and also have primary assignments on their own workload. Because these workload assignments deduct from a supervisor's capacity to supervise their workers, this additional caseload must be factored into the measurement. Initially a supervisor was allowed to carry up to two case assignments, and those case assignments would not be calculated into the total workload. Any additional assignments on a supervisor's caseload would then be calculated at the same case type weight as on the worker's caseload and then combined with the supervisor capacity, which includes the number of workers supervised. Beginning with the reporting period ending December 2019, supervisors were no longer allotted the one or two assignments that did not add to the overall workload total. All assigned, countable work is now calculated into the supervisor's workload. With this combined calculation of the supervisor's workload capacity, it is then determined how many of these supervisor units are meeting the workload standard. This information is based on KIDS ORG data and HRMD Data and is point in time as of the last date of the reporting period.

Comments – July 2023: The total number of Child Welfare Supervisor Units "Meeting the Standard" is 95.9%, with 3.3% being "Close", and 0.5% "Over Standard". There are 369 supervisor units with 354 units meeting the standard, 12 units close and 2 units over the standard.

Co	Context Data									
Children in Out of Home Care Population Served										
July 2023 - 6,565 Children										
Age	# of Children	% of Total								
0-1 Years	1335	20.3%								
2-5 Years	1934	29.5%								
6-12 Years	2060	31.4%								
Over 13 Years	1236	18.8%								
TOTAL	6565	100.0%								
Race	# of Children	% of Total								
White	2850	43.4%								
African American	673	10.3%								
Multi Race	2498	38.1%								
Native American	534	8.1%								
Pacific Islander / Asian	10	0.2%								
TOTAL	6565	100.00%								
Hispanic	1116	17.0%								
*Note: Hispanic or Latino origin is not counted as a primary race										

