

PINNACLE PLAN MEASURES

MONTHLY SUMMARY REPORT

July 2022

The Department of Human Services (DHS) is committed to improving the safety, permanency, and well-being of children served by the child welfare system. Public reporting is critical to ensuring transparency and accountability of the current performance on the measures included in the Pinnacle Plan. The OKDHS Metrics, Baselines, and Targets Agreement - 3/7/13 outlines how the outcomes and other indicators are to be measured and reported. Monthly, Quarterly, and Semi-Annual Reports will be made published on the OKDHS Infonet and made available to the public.

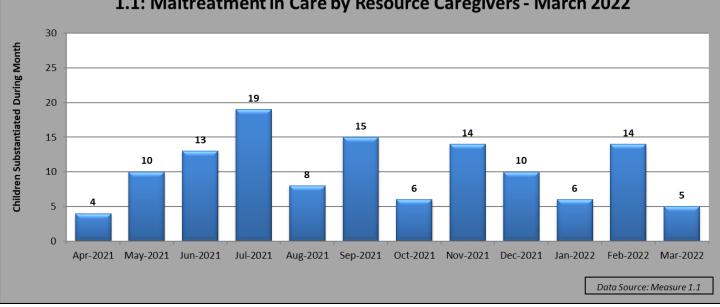
Oklahoma is committed to good faith efforts and positive trending toward the goals outlined in the plan. Each monthly report will include four performance areas, comprised of ten specific metric elements. These are: Foster Care Safety, Counts for New Foster Homes and TFC homes, Worker Contacts, and Shelter Usage. The demographics of children served during the reporting period are included in monthly and semi-annual reports as context data. This information is provided to assist in understanding the population being served by the child welfare system.

Beginning with the August 2014 Monthly Report, there has been a decrease in the lag time to 30 days from the end of the reporting period to the time that the data is reported on Measure 2 – Resource Homes, Measure 3 – Frequency of Worker Contacts, and Measure 5 – Shelter Use. There will continue to be a 90-day lag time on Measure 1 – Foster Care Safety to allow time for the Program Review Process to be completed.

OKDHS was the first state agency to have a federally approved Statewide Automated Child Welfare Information System (KIDS System) and continually strives for high quality data. The data in this report is subject to change due to ongoing data entry, changes in policy, changes in practice, and changes in definitions, and/or data quality issues that may be discovered through the process.

If you have questions or feedback regarding the Pinnacle Plan, please email us at dhs.childwelfareplan@okdhs.org

Pinna	cle		Pinnacle Plan Measures - Monthly Summ	•	- July 2022	- -	
Measu	ure	Name	Description	Period Ending	M	onthly Count	
					# of	Victims - March	
Foster Care Safety	1.1	Maltreatment in Care by Resource Caregivers	Of all children in foster care during the reporting period, the number of victims of substantiated or indicated maltreatment (abuse and/or neglect) by foster parent or facility staff member.	3/31/2022		5 Children	
Foste Saf	1.2	Maltreatment in Care by Parents	Of all children in foster care during the reporting period, the number of victims of substantiated or indicated maltreatment (abuse and/or neglect) by a parent.	3/31/2022		12 Children	
					May Total	SFY22 Tot	al to Date
Resource Homes	2.1	New Family Foster Care Homes	Newly approved Foster Homes	5/31/2022	50	479 Fost	er Homes
Reso Hoi	2.3	New Therapeutic Foster Homes	Newly approved Therapeutic Foster Homes (TFC and ITFC)	5/31/2022	1	26 TFC/ IT	FC Homes
					Contacts Made	Contacts Required	% Contacts Made
Worker Contacts	3.1	Frequency of Worker Contacts	The percentage of the total minimum number of required monthly face- to-face contacts that took place during the reporting period between case workers and children in foster care for at least 1 calendar month during the reporting period.	5/31/2022	6,373	6,452	98.8%
Worker (3.2	Frequency of Primary Worker Contacts	The percentage of the total minimum number of required monthly face- to-face contacts that took place during the reporting period between primary caseworkers and children in foster care for at least 1 calendar month during the reporting period.	5/31/2022	5,927	6,242	95.0%
					May Total	6 Month To	tal - NIGHTS
	5.1	Shelter Use Age 0-1 Years	The number of child-nights during the past six months involving children under age 2 years.	5/31/2022	0 Nights 0 Children	0 Ni	ghts
Shelter Use	5.2	Shelter Use Age 2-5 Years	The number of child-nights during the past six months involving children age 2 years to 5 years.	5/31/2022	0 Nights 0 Children	0 Ni	ghts
Shelte	5.3	Shelter Use Age 6-12 Years	The number of child-nights during the past six months involving children age 6 years to 12 years.	5/31/2022	820 Nights 42 Children	4,759	Nights
	5.4	Shelter Use Age 13 and Over	The number of child-nights during the past six months involving children age 13 years or older.	5/31/2022	1,588 Nights 92 Children	9,173	Nights
			The percentage of all Child Welfare Workers that meet caseload standards, are close to meeting workload standards, and are over		% of Workers that Meet Standard	1-20% Above Standard	>20% Above Standard
ds			workload standards. (Point in Time as last day of Quarter and Quarterly Total)	Quarterly	97.8%	1.7%	0.5%
Caseloads	7.1	Worker Caseloads	(Former frame as fast day of Quarter and Quartery fotal)	Report: 4/1/2022-	90.6%	6.4%	3.0%
Ca			Supervisor Ratios - Statewide the number of Child Welfare Workers in respect to the number of supervisors.	6/30/2022	% of Supervisors that Meet Standard	1-20% Above Standard	>20% Above Standard
					91.8%	5.8%	2.4%
		Context Data	Demographical Information on Children In Care, including age and race			is is not a Pini emographical	

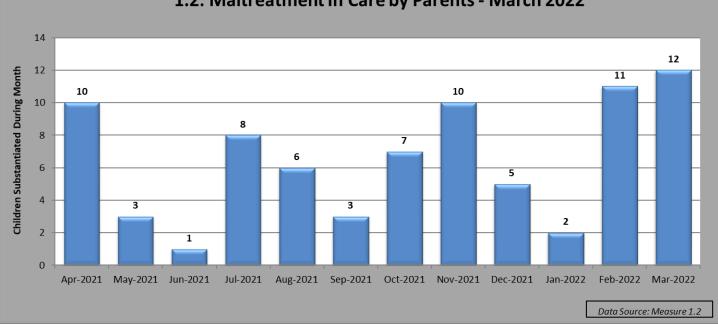


1.1: Maltreatment in Care b	y Resource Caregivers - March 2022
-----------------------------	---

	Apr-2021	May-2021	Jun-2021	Jul-2021	Aug-2021	Sep-2021	Oct-2021	Nov-2021	Dec-2021	Jan-2022	Feb-2022	Mar-2022
#of												
Substantiations	4	10	13	19	8	15	6	14	10	6	14	5

Data: The Maltreatment in Care Measure by Resource Caregiver incorporates a 90-day delay from the time the investigation is complete to the report date. This delay allows for further review which may result in changes in the findings. All substantiations on children in Out of Home Care will go through an automatic Program Review. The data reported reflects substantiations in the month that the investigation was completed and not necessarily in the month that the abuse or neglect occurred. This measure includes all children placed in traditional foster care homes, kinship homes (relative or non-relative), therapeutic foster care homes, group homes, shelters, and residential facilities. This measure also includes children substantiated of maltreatment by the Office of Client Advocacy while placed in institutional settings. Every time a child is a substantiated as a victim, that child will be counted in the monthly reporting. Children who are victimized more than once will be counted in each month their victimization is substantiated. Note: This is different from the federal metric, which counts each child only once, even if a child is victimized more than once in the course of a year.

Comments – July 2022: For the month of March 2022 there were a total of 5 substantiations of Maltreatment while in Out of Home Care. These victims were reported in 2 referrals for children in foster care and 3 referrals for children in OCA placements. There were 2 children involved in the 2 referrals for foster care. Both of these children were placed in a Kinship/Relative Foster Family Care Home. Of the 3 children placed in OCA placements, 1 was placed in an OCA Level D+ Residential Therapeutic Facility, 1 child was placed in an OCA Level E Residential Therapeutic Facility, and 1 child was placed in an OCA Detention Facility. Of the 5 substantiated victims in March 2022, 2 had a substantiated finding of threat of harm only.



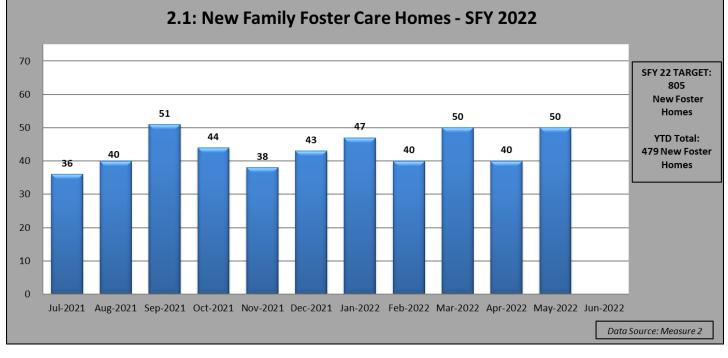
1.2: Maltreatment In Care by Parents - March 2022

	Apr-2021	May-2021	Jun-2021	Jul-2021	Aug-2021	Sep-2021	Oct-2021	Nov-2021	Dec-2021	Jan-2022	Feb-2022	Mar-2022
#of												
Substantiations	10	3	1	8	6	3	7	10	5	2	11	12

Data: The Maltreatment in Care by Parents measure incorporates a 90-day delay from the time the investigation is complete to the report date. This delay allows for further review which may result in changes in the findings. The data reflects substantiations in the month that the investigation was completed and not necessarily in the month that the abuse or neglect occurred.

Beginning with the November 2013 report, every time a child is a victim, that child will be counted. Children who are victimized more than once will be counted in each month their victimization is substantiated. Note: This is different from the federal metric, which counts each child only once, even if a child is victimized more than once in the course of a year. Also, children who are disclosing abuse that occurred prior to coming into DHS custody will not be included in the count of monthly victims.

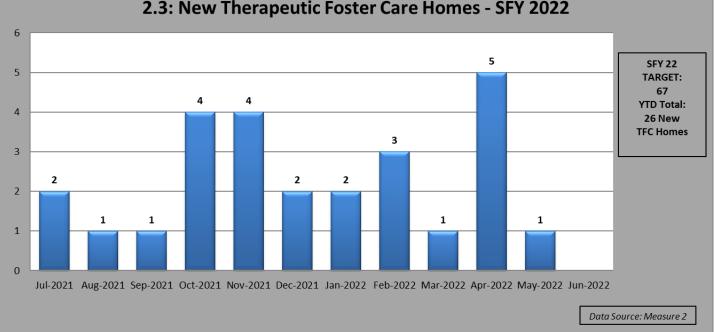
Comments – July 2022: For the month of March 2022, there were 12 substantiations of abuse by parents of children in out of home care. These 12 victims were reported in 5 referrals. Nine children were in trial reunification and 3 children were in CW Foster Family Care-Supported homes. Of the 12 substantiated victims in March 2022, 11 had a substantiated finding of threat of harm only.



	Jul-2021	Aug-2021	Sep-2021	Oct-2021	Nov-2021	Dec-2021	Jan-2022	Feb-2022	Mar-2022	Apr-2022	May-2022	Jun-2022	Total
# of New													
FFC Homes	36	40	51	44	38	43	47	40	50	40	50		479

Data: Total Count of New Foster Homes includes all Foster Family Homes and Supported Foster Homes by month that they were opened using the agreed upon criteria. (This does not include Kinship or Tribal Homes.) The target for SFY22 is 805 new foster homes.

Comments – July 2022: In May 2022, there were 50 foster homes opened that met the Pinnacle Plan criteria to be counted as new at the time of reporting. As of 5/31/22, there were a total of 479 new homes for SFY22. The Foster Family Care net gain as of 5/31/22 was -320 homes. The net gain target for SFY21 is 73 homes.

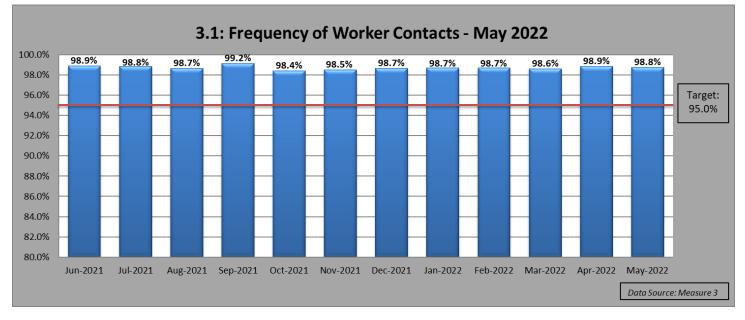


2.3: New Therapeutic Foster Care Home	s - SFY 2022
---------------------------------------	--------------

	Jul-2021	Aug-2021	Sep-2021	Oct-2021	Nov-2021	Dec-2021	Jan-2022	Feb-2022	Mar-2022	Apr-2022	May-2022	Jun-2022	Total
# of New													
TFC Homes	2	1	1	4	4	2	2	3	1	5	1		26

Data: Total Count of New Therapeutic Foster Homes includes all new TFC Homes, by month that they were opened using the agreed upon criteria. The target for new TFC Homes in SFY22 is 111 new TFC homes.

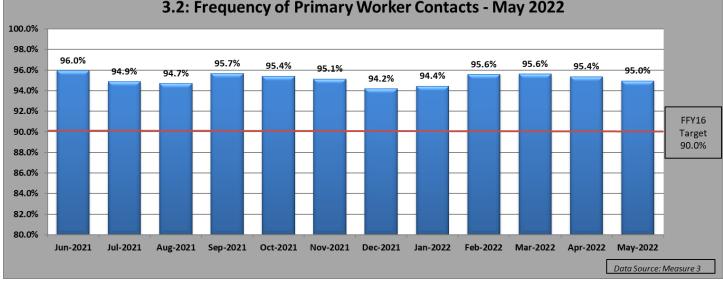
Comments – July 2022: In May 2022, 1 new TFC home and 0 new ITFC homes opened for a total of 1 new therapeutic home during the month. There are a total of 26 new TFC and ITFC homes for SFY22. The TFC net gain as of 5/31/22 was 6 homes for SFY22. The Net Gain target for SFY22 is 30 homes.



	Jun-2021	Jul-2021	Aug-2021	Sep-2021	Oct-2021	Nov-2021	Dec-2021	Jan-2022	Feb-2022	Mar-2022	Apr-2022	May-2022
Contacts												
Made by Any												
Worker	6994	6870	6740	6762	6696	6683	6524	6570	6533	6409	6429	6373
Minimum												
Contacts												
Required	7072	6951	6830	6819	6803	6785	6613	6655	6617	6499	6502	6452
% Made	98.9%	98.8%	98.7%	99.2%	98.4%	98.5%	98.7%	98.7%	98.7%	98.6%	98.9%	98.8%

Data: The Data reflects the total number of required visits due to children in Out of Home Care and the number of total required visits made for a given month. Only one visit per month is counted even though multiple visits may have been made during the month.

Comments – July 2022: The visitation rate for all worker visits in May 2022 was 98.8%.

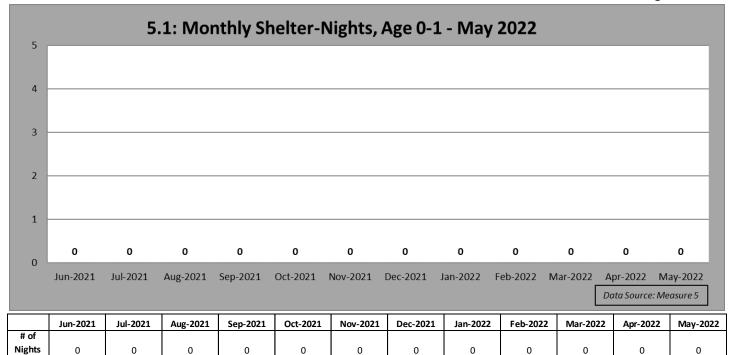


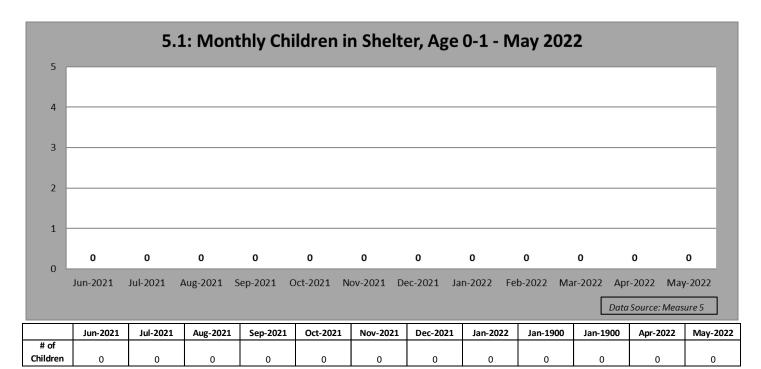
3.2: Frequency of Primary Worker Contacts - May 2022

	Jun-2021	Jul-2021	Aug-2021	Sep-2021	Oct-2021	Nov-2021	Dec-2021	Jan-2022	Feb-2022	Mar-2022	Apr-2022	May-2022
Contacts Made by Primary Worker	6572	6380	6255	6320	6292	6262	6028	6085	6116	6005	5998	5927
Contacts Required	6849	6724	6606	6605	6594	6582	6400	6443	6398	6280	6289	6242
% Made	96.0%	94.9%	94.7%	95.7%	95.4%	95.1%	94.2%	94.4%	95.6%	95.6%	95.4%	95.0%

Data: The Data reflects the total number of required visits due to children in Out of Home Care and the number of total required visits made by the primary assigned worker for a given month. Only one visit per month by the primary worker is counted even though multiple visits may have been made by multiple workers during the month. Beginning in October 2015, the target for FFY16 is 90.0%.

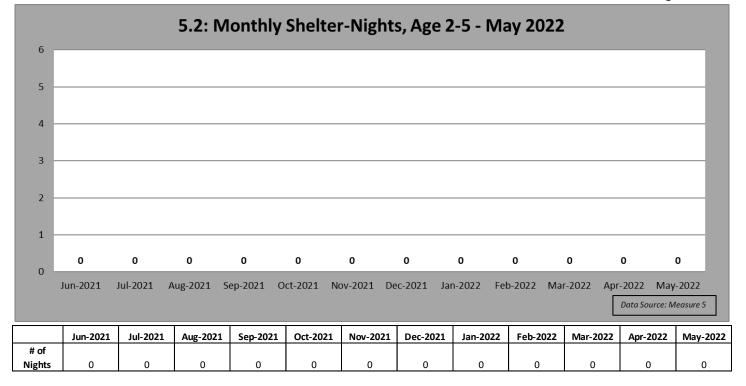
Comments – July 2022: The worker visitation rate for primary workers in May 2022 was 95.0%.

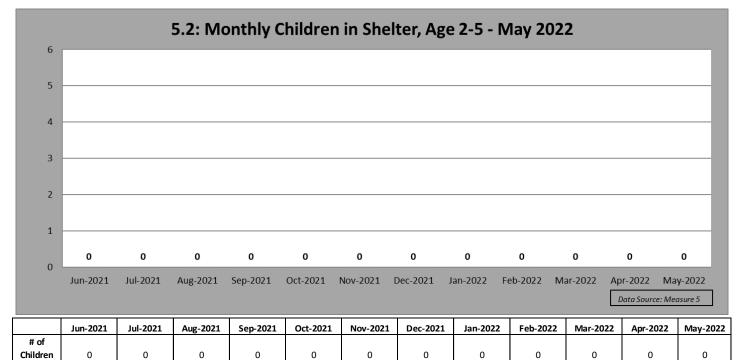




Data: Data shown for the number of children will count some children more than once if their shelter stay extended from one month into the next. This Pinnacle Plan Measure was implemented 12/31/12. Automatic exceptions will be made for children in the following circumstances: If the child is part of a sibling set of 4 or more or a child placed with a minor parent who is also in DHS custody.

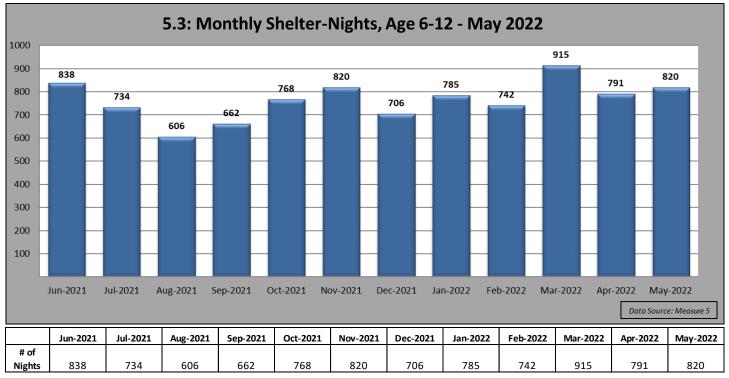
Comments – July 2022: In May 2022, 0 children age 0-1 year spent a total of 0 nights in the shelter. There were 1,436 children age 0-1 year in care in May 2022 and none of those children spent a night in the shelter (100% of children age 0-1 year). There were 81 children age 0-1 year removed during the month of May and none of the children had a shelter stay (100% of children in care age 0-1 year).

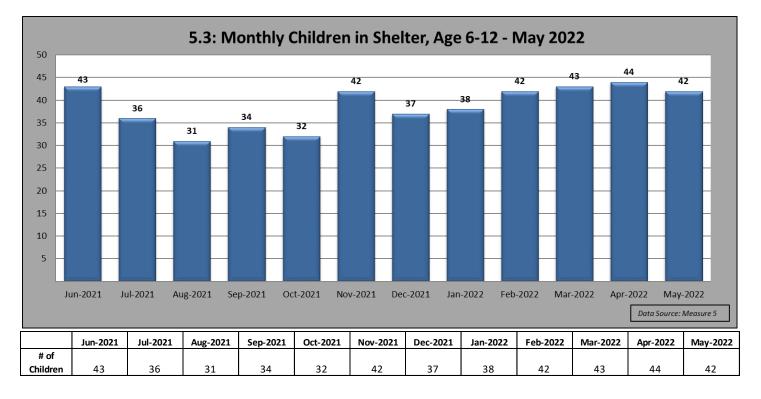




Data: Data shown for the number of children will count some children more than once if their shelter stay extended from one month into the next. The Pinnacle Plan commitment to stop the use of shelters for children age 2-5 years was implemented on 7/1/13.

Comments – July 2022: In May 2022, 0 children age 2-5 years spent a total of 0 nights in the shelter. There were 2,183 children age 2-5 years in care in May 2022 and none of those children spent a night in the shelter (100% of children age 2-5 years). There were 61 children age 2-5 years removed during the month of May and none of those children had a shelter stay (100% of children in care age 2-5 years).

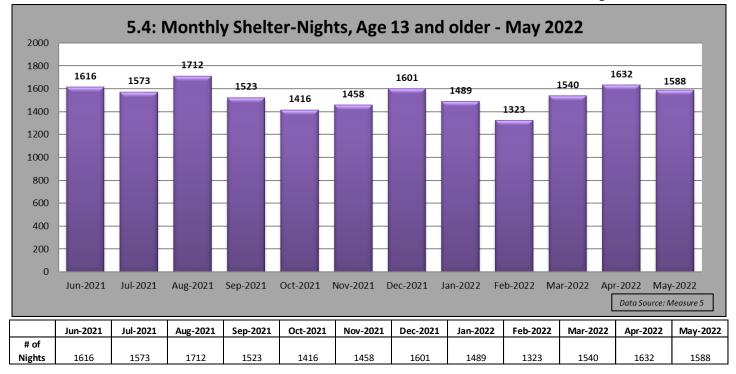


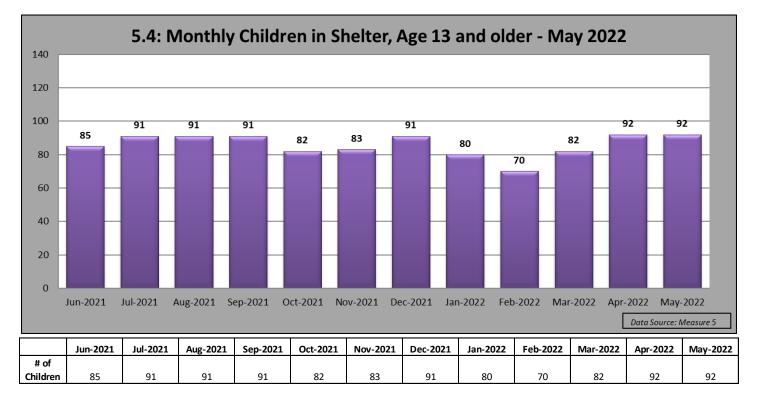


Data: Data shown for the number of children will count some children more than once if their shelter stay extended from one month into the next. The Pinnacle Plan commitment to stop the use of shelters for children age 6-12 years was fully implemented by 1/1/15.

Comments – July 2022: In May 2022, 42 children age 6-12 years spent a total of 820 nights in the shelter. There were 2,194 children age 6-12 years in care in May 2022 and 2,152 of those did not spend a night in the shelter (98.1% of children age 6-12 years). There were 93 children age 6-12 years removed in May and 88 of those children did not have a shelter stay (94.6% of children in care age 6-12 years).


Data Source: KIDS Data





Data: Data shown for the number of children will count some children more than once if their shelter stay extended from one month into the next.

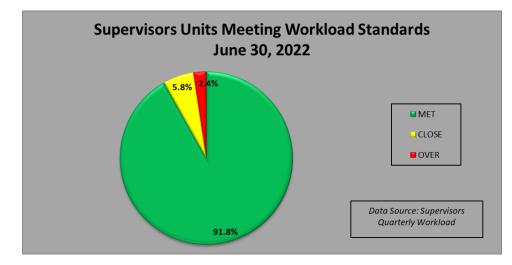
Comments – July 2022: In May 2022, 92 children age 13 and older spent a total of 1,588 nights in the shelter. There were 1,249 children age 13-18 years in care in May 2022. Of those, 1,157 children did not spend a night in the shelter (91.9% of children in care age 13-18 years). There were 38 children age 13-18 years removed during the month of May and 24 of these children did not have a shelter stay (63.2%) of children in care age 13-18 years).



Quarter	ly Workload	l Standards	Report	-					
	April 1, 2022 - June 30, 2022								
Worker Type	Worker Days	% Met	% Close	% Over					
ADOPTION SPECIALIST	4182	96.9%	2.7%	.4%					
RESOURCE FAMILY SPECIALIST	16685	93.8%	5.9%	.3%					
COMPREHENSIVE	3725	92.2%	6.8%	1.0%					
PERMANENCY PLANNING	49253	94.0%	4.7%	1.3%					
PREVENTIVE/VOLUNTARY	5114	97.1%	2.6%	.3%					
INVESTIGATION	33576	81.0%	10.6%	8.3%					
RECRUITMENT	2984	100.0%	.0%	.0%					
YTS	3430	93.9%	6.1%	.0%					
TOTAL	118949	90.6%	6.4%	3.0%					
	Data Source: Quarterly Workload Summary, Run Date 7/1/22								

Data: Utilizing the standards set forth in the Pinnacle Plan, each individual type of case is assigned a weight and then the weights are added up in order to determine a worker's caseload. The consolidated workload tracking process allows Oklahoma to factor in the worker's "Workload Capacity." A snapshot is taken every morning at 12:00 am of the workload of all Child Welfare workers. The entire workload of workers with a qualifying assignment to a case (CPS, PP, FCS, Adoption, and Resource) are calculated and compared against the caseload standards. The workload is classified as meeting standards if it is 100% or below a caseload. If the workload is over 100% but less than 120% of a caseload, it is considered to be "over but close"; otherwise the workload is considered to be over the standard. The measure tracks each worker - each day to determine if they meet the standard, and this is called a "worker day". Work performed by Child Welfare Specialists, is broken into multiple categories. This measure will look specifically at Permanency Planning, Preventive/Voluntary, Investigation, Adoption, Resource Family Specialist, Recruitment, and Adoption Transition Unit Workers. For reporting purposes, the Quarterly totals will be included, as well as a point in time percentage of the number of workers "meeting," "close," and "over" workload standards on the last day of the reporting period.

Comments – Jul 2022: As of 6/30/22, using the point in time YI768C Workload data report, the percentage of Child Welfare Workers meeting the standard is 97.8%, with 1.7% being "Close", and 0.5% "Over Standard". Of the 1280 workers, 1252 workers were meeting workload standards, 22 workers were close, and 6 workers were over the standard. For the period of Apr 1, 2022 – Jun 30, 2022, the quarterly data shows that the percentage of Child Welfare Workers "meeting" the standard is 90.6%, with 6.4% being "Close", and 3.0% "Over Standard."



Data: This measure looks at Supervisor Units in regards to the worker standard per unit. There are two parts to determine if a supervisor unit meets the standard. First, the measure looks at the number of Child Welfare Workers each supervisor is currently supervising in their unit. The target is for each unit to have a ratio of 5 Child Welfare Workers to 1 Supervisor. If a Unit has a ratio of 5:1 or less, they are considered to meet the standard. Units are "Close" if they are 1-20% over with a ratio of 6:1. All Units with a ratio of 7:1 or over are considered "Over". Each worker accounts for 0.2% of a supervisor's workload capacity. Secondly, the measure looks at any of those supervisors who are currently supervising caseload carrying workers and also have primary assignments on their own workload. Because these workload assignments deduct from a supervisor's capacity to supervise their workers, this additional caseload must be factored into the measurement. Initially a supervisor was allowed to carry up to two case assignments, and those case assignments would not be calculated into the total workload. Any additional assignments on a supervisor's caseload would then be calculated at the same case type weight as on the worker's caseload and then combined with the supervisor capacity, which includes the number of workers supervised. Beginning with the reporting period ending December 2019, supervisors were no longer allotted the one or two assignments that did not add to the overall workload total. All assigned, countable work is now calculated into the supervisor's workload. With this combined calculation of the supervisor's workload capacity, it is then determined how many of these supervisor units are meeting the workload standard. This information is based on KIDS ORG data and HRMD Data and is point in time as of the last date of the reporting period.

Comments – Jul 2022: The total number of Child Welfare Supervisor Units "Meeting the Standard" is 91.8%, with 5.8% being "Close", and 2.4% "Over Standard". There are 380 supervisor units with 349 units meeting the standard, 22 units close and 9 units over the standard.

Co	ontext Data								
Children in Out of Home Care Population Served May 2022 - 7,062 Children									
Age	# of Children	% of Total							
0-1 Years	1436	20.3%							
2-5 Years	2183	30.9%							
6-12 Years	2194	31.1%							
Over 13 Years	1249	17.7%							
TOTAL	7062	100.0%							
Race	# of Children	% of Total							
White	3266	46.2%							
African American	686	9.7%							
Multi Race	2418	34.2%							
Native American	665	9.4%							
Pacific Islander / Asian	27	0.4%							
TOTAL	7062	100.00%							
Hispanic	1230	17.4%							
*Note: Hispanic or Latino origin is not counted as a primary race									

