

PINNACLE PLAN MEASURES

MONTHLY SUMMARY REPORT

January 2022

PINNACLE PLAN MEASURES - MONTHLY SUMMARY REPORT - January 2022

The Department of Human Services (DHS) is committed to improving the safety, permanency, and well-being of children served by the child welfare system. Public reporting is critical to ensuring transparency and accountability of the current performance on the measures included in the Pinnacle Plan. The OKDHS Metrics, Baselines, and Targets Agreement - 3/7/13 outlines how the outcomes and other indicators are to be measured and reported. Monthly, Quarterly, and Semi-Annual Reports will be made published on the OKDHS Infonet and made available to the public.

Oklahoma is committed to good faith efforts and positive trending toward the goals outlined in the plan. Each monthly report will include four performance areas, comprised of ten specific metric elements. These are: Foster Care Safety, Counts for New Foster Homes and TFC homes, Worker Contacts, and Shelter Usage. The demographics of children served during the reporting period are included in monthly and semi-annual reports as context data. This information is provided to assist in understanding the population being served by the child welfare system.

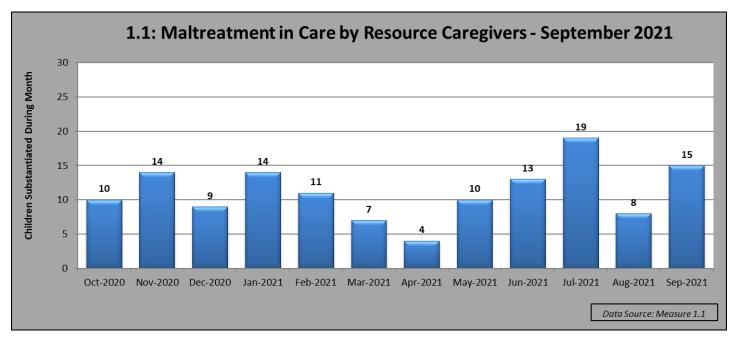
Beginning with the August 2014 Monthly Report, there has been a decrease in the lag time to 30 days from the end of the reporting period to the time that the data is reported on Measure 2 – Resource Homes, Measure 3 – Frequency of Worker Contacts, and Measure 5 – Shelter Use. There will continue to be a 90-day lag time on Measure 1 – Foster Care Safety to allow time for the Program Review Process to be completed.

OKDHS was the first state agency to have a federally approved Statewide Automated Child Welfare Information System (KIDS System) and continually strives for high quality data. The data in this report is subject to change due to ongoing data entry, changes in policy, changes in practice, and changes in definitions, and/or data quality issues that may be discovered through the process.

If you have questions or feedback regarding the Pinnacle Plan, please email us at dhs.childwelfareplan@okdhs.org

Data Source: KIDS Data Page **2** of **16**

Pinna	icle		Pinnacle Plan Measures - Monthly Summa		lanuary 2022	teport su	y 202.	
Meas	ure	Name	Description	Period Ending	Mo	onthly Count		
					# of Vi	ctims - Septemb	er	
Foster Care Safety	1.1	Maltreatment in Care by Resource Caregivers	Of all children in foster care during the reporting period, the number of victims of substantiated or indicated maltreatment (abuse and/or neglect) by foster parent or facility staff member.	9/30/2021	15 Children			
Foster Ca Safety	1.2	Maltreatment in Care by Parents	Of all children in foster care during the reporting period, the number of victims of substantiated or indicated maltreatment (abuse and/or neglect) by a parent.	9/30/2021		3 Children		
	•				November Total	SFY22 Tot	al to Date	
Resource Homes	2.1	New Family Foster Care Homes	Newly approved Foster Homes	11/30/2021	39	215 Foste	er Homes	
Resc	2.3	New Therapeutic Foster Homes	Newly approved Therapeutic Foster Homes (TFC and ITFC)	11/30/2021	3	12 TFC/ IT	FC Homes	
					Contacts Made	Contacts Required	% Contacts Made	
Worker Contacts	3.1	Frequency of Worker Contacts	The percentage of the total minimum number of required monthly face-to-face contacts that took place during the reporting period between case workers and children in foster care for at least 1 calendar month during the reporting period.	11/30/2021	6,679	6,784	98.5%	
Worker	3.2	Frequency of Primary Worker Contacts	The percentage of the total minimum number of required monthly face-to-face contacts that took place during the reporting period between primary caseworkers and children in foster care for at least 1 calendar month during the reporting period.	11/30/2021	6,263	6,588	95.1%	
					November Total	6 Month To	tal - NIGHTS	
	5.1	Shelter Use Age 0-1 Years	The number of child-nights during the past six months involving children under age 2 years.	11/30/2021	0 Nights 0 Children	0 Ni	ghts	
Shelter Use	5.2	Shelter Use Age 2-5 Years	The number of child-nights during the past six months involving children age 2 years to 5 years.	11/30/2021	0 Nights 0 Children	0 Ni	ghts	
Shelte	5.3	Shelter Use Age 6-12 Years	The number of child-nights during the past six months involving children age 6 years to 12 years.	11/30/2021	820 Nights 42 Children	4,428	Nights	
	5.4	Shelter Use Age 13 and Over	The number of child-nights during the past six months involving children age 13 years or older.	11/30/2021	1,457 Nights 82 Children	9,297	Nights	
			The percentage of all Child Welfare Workers that meet caseload standards, are close to meeting workload standards, and are over		% of Workers that Meet Standard	1-20% Above Standard	>20% Above Standard	
spe			workload standards. (Point in Time as last day of Quarter and Quarterly Total)	Quarterly	88.4%	6.8%	4.9%	
Caseloads	7.1	Worker Caseloads	(Elicin initial action) of quarter and quartery (out)	Report: 10 /1/2021-	86.3%	8.9%	4.8%	
S		Caseloaus	Supervisor Ratios - Statewide the number of Child Welfare Workers in respect to the number of supervisors.	12/31/2021	% of Supervisors that Meet Standard	1-20% Above Standard	>20% Above Standard	
					93.4%	5.6%	1.1%	
		Context Data	Demographical Information on Children In Care,		_	is is not a Pinr		
			including age and race		Measure. De	mographical I	Data Only	

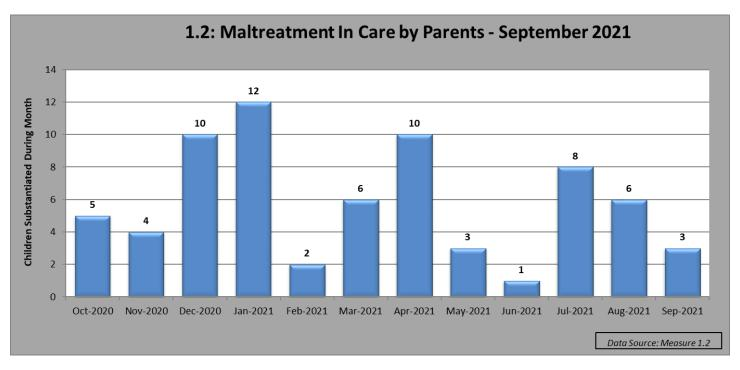


	Oct-2020	Nov-2020	Dec-2020	Jan-2021	Feb-2021	Mar-2021	Apr-2021	May-2021	Jun-2021	Jul-2021	Aug-2021	Sep-2021
# of												
Substantiations	10	14	9	14	11	7	4	10	13	19	8	15

Data: The Maltreatment in Care Measure by Resource Caregiver incorporates a 90-day delay from the time the investigation is complete to the report date. This delay allows for further review which may result in changes in the findings. All substantiations on children in Out of Home Care will go through an automatic Program Review. The data reported reflects substantiations in the month that the investigation was completed and not necessarily in the month that the abuse or neglect occurred. This measure includes all children placed in traditional foster care homes, kinship homes (relative or non-relative), therapeutic foster care homes, group homes, shelters, and residential facilities. This measure also includes children substantiated of maltreatment by the Office of Client Advocacy while placed in institutional settings. Every time a child is a substantiated as a victim, that child will be counted in the monthly reporting. Children who are victimized more than once will be counted in each month their victimization is substantiated. Note: This is different from the federal metric, which counts each child only once, even if a child is victimized more than once in the course of a year.

Comments – January 2022: For the month of September 2021 there were a total of 15 substantiations of Maltreatment while in Out of Home Care. These victims were reported in 7 separate referrals for children in foster care and 1 referral for children in OCA placements. Of the 14 children placed in foster care, 8 children were placed in a Kinship/Relative Home, 2 children were placed in a Kinship/Non-Relative Home, 2 children were placed in a CW Foster Family Care Supported Home, and 2 children were placed in a CW Foster Family Home. There was 1 child involved in the 1 referral for OCA placements. The child was placed in an OCA Level E Residential Facility. Of the 15 substantiated victims in September 2021, 2 victims had a substantiated finding of threat of harm only.

Data Source: KIDS Data Page 4 of 16



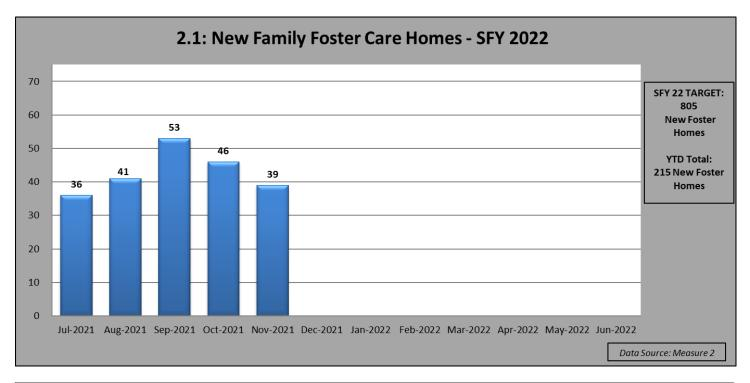
	Oct-2020	Nov-2020	Dec-2020	Jan-2021	Feb-2021	Mar-2021	Apr-2021	May-2021	Jun-2021	Jul-2021	Aug-2021	Sep-2021
# of												
Substantiations	5	4	10	12	2	6	10	3	1	8	6	3

Data: The Maltreatment in Care by Parents measure incorporates a 90-day delay from the time the investigation is complete to the report date. This delay allows for further review which may result in changes in the findings. The data reflects substantiations in the month that the investigation was completed and not necessarily in the month that the abuse or neglect occurred.

Beginning with the November 2013 report, every time a child is a victim, that child will be counted. Children who are victimized more than once will be counted in each month their victimization is substantiated. Note: This is different from the federal metric, which counts each child only once, even if a child is victimized more than once in the course of a year. Also, children who are disclosing abuse that occurred prior to coming into DHS custody will not be included in the count of monthly victims.

Comments – January 2022: For the month of September 2021, there were 3 substantiation of abuse by parents of children in out of home care. These 3 victims were reported in 3 referrals. Two victims were in trial reunification and 1 victim was AWOL. Of the 3 substantiated victims in September 2021, 2 had a substantiated finding of threat of harm only.

Data Source: KIDS Data Page **5** of **16**

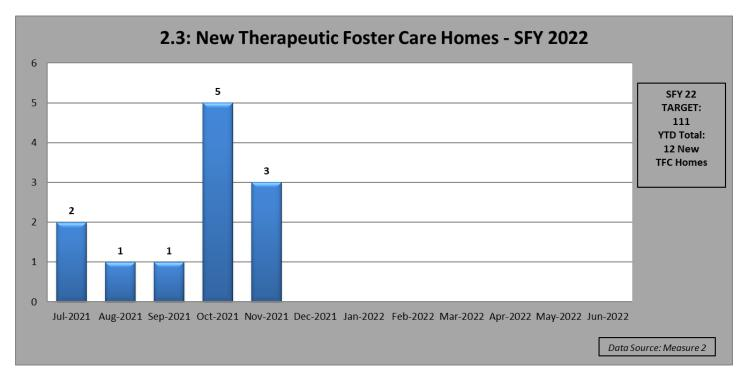


	Jul-2021	Aug-2021	Sep-2021	Oct-2021	Nov-2021	Dec-2021	Jan-2022	Feb-2022	Mar-2022	Apr-2022	May-2022	Jun-2022	Total
# of New													
FFC Homes	36	41	53	46	39								215

Data: Total Count of New Foster Homes includes all Foster Family Homes and Supported Foster Homes by month that they were opened using the agreed upon criteria. (This does not include Kinship or Tribal Homes.) The target for SFY22 is 805 new foster homes.

Comments – January 2021: In November 2021, there were 39 foster homes opened that met the Pinnacle Plan criteria to be counted as new at the time of reporting. As of 11/30/21, there were a total of 215 new homes for SFY22. The Foster Family Care net gain as of 11/30/21 was -174 homes. The net gain target for SFY21 is 73 homes.

Data Source: KIDS Data Page **6** of **16**

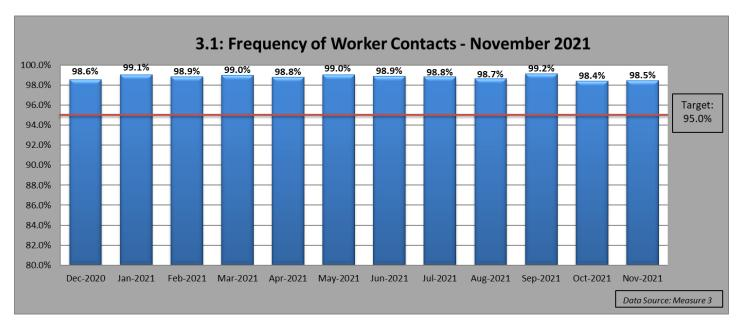


	Jul-2021	Aug-2021	Sep-2021	Oct-2021	Nov-2021	Dec-2021	Jan-2022	Feb-2022	Mar-2022	Apr-2022	May-2022	Jun-2022	Total
# of New													
TFC Homes	2	1	1	5	3								12

Data: Total Count of New Therapeutic Foster Homes includes all new TFC Homes, by month that they were opened using the agreed upon criteria. The target for new TFC Homes in SFY22 is 111 new TFC homes.

Comments – January 2021: In November 2021, 3 new TFC homes and 0 new ITFC homes opened for a total of 3 new therapeutic homes during the month. There are a total of 12 new TFC and ITFC homes for SFY22. The TFC net gain as of 11/30/21 was 0 homes for SFY22. The Net Gain target for SFY22 is 69 homes.

Data Source: KIDS Data Page **7** of **16**

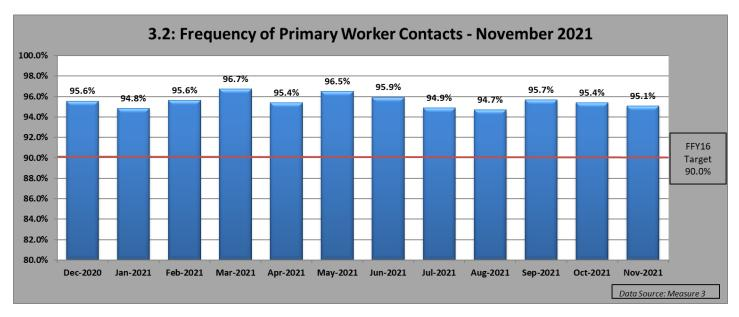


	Dec-2020	Jan-2021	Feb-2021	Mar-2021	Apr-2021	May-2021	Jun-2021	Jul-2021	Aug-2021	Sep-2021	Oct-2021	Nov-2021
Contacts												
Made by Any												
Worker	7261	7246	7211	7107	7110	7113	6993	6870	6739	6760	6694	6679
Minimum												
Contacts												
Required	7366	7314	7294	7178	7195	7182	7071	6950	6829	6817	6802	6784
% Made	98.6%	99.1%	98.9%	99.0%	98.8%	99.0%	98.9%	98.8%	98.7%	99.2%	98.4%	98.5%

Data: The Data reflects the total number of required visits due to children in Out of Home Care and the number of total required visits made for a given month. Only one visit per month is counted even though multiple visits may have been made during the month.

Comments - January 2022: The visitation rate for all worker visits in November 2021 was 98.5%.

Data Source: KIDS Data Page 8 of 16

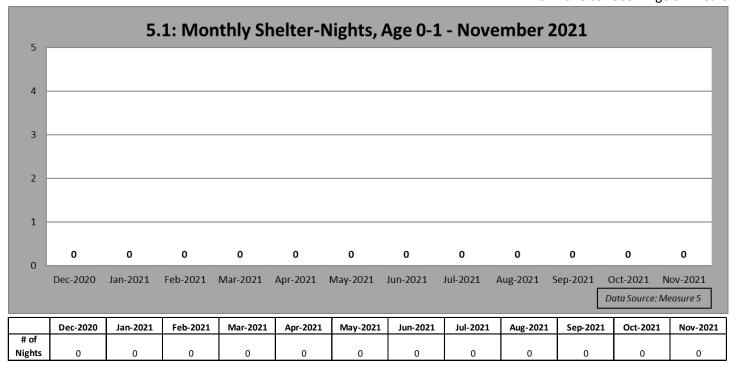


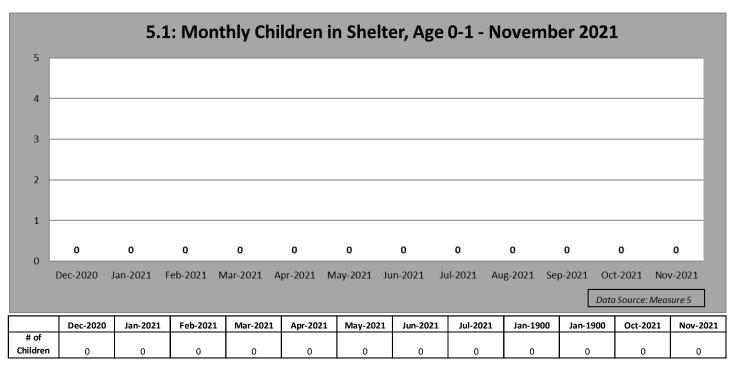
	Dec-2020	Jan-2021	Feb-2021	Mar-2021	Apr-2021	May-2021	Jun-2021	Jul-2021	Aug-2021	Sep-2021	Oct-2021	Nov-2021
Contacts Made by Primary Worker	6803	6712	6756	6723	6645	6716	6577	6387	6262	6328	6299	6263
Contacts Required	7119	7078	7064	6949	6966	6960	6856	6731	6613	6614	6602	6588
% Made	95.6%	94.8%	95.6%	96.7%	95.4%	96.5%	95.9%	94.9%	94.7%	95.7%	95.4%	95.1%

Data: The Data reflects the total number of required visits due to children in Out of Home Care and the number of total required visits made by the primary assigned worker for a given month. Only one visit per month by the primary worker is counted even though multiple visits may have been made by multiple workers during the month. Beginning in October 2015, the target for FFY16 is 90.0%.

Comments – January 2022: The worker visitation rate for primary workers in November 2022 was 95.1%.

Data Source: KIDS Data Page **9** of **16**

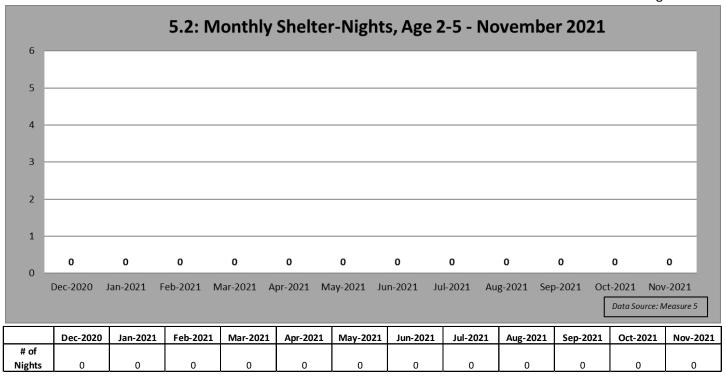


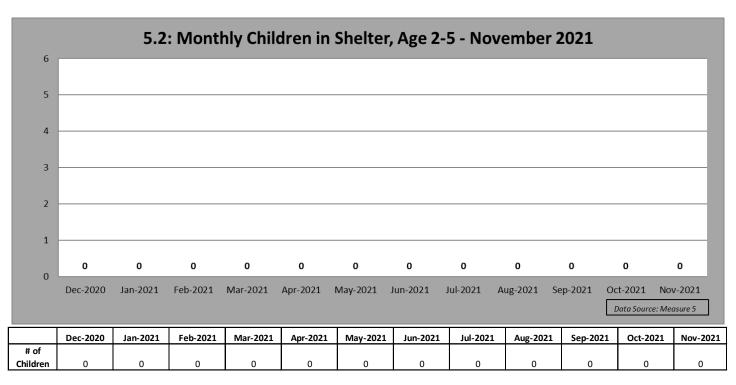


Data: Data shown for the number of children will count some children more than once if their shelter stay extended from one month into the next. This Pinnacle Plan Measure was implemented 12/31/12. Automatic exceptions will be made for children in the following circumstances: If the child is part of a sibling set of 4 or more or a child placed with a minor parent who is also in DHS custody.

Comments – January 2022: In November 2021, 0 children age 0-1 year spent a total of 0 nights in the shelter. There were 1,519 children age 0-1 year in care in November 2021 and none of those children spent a night in the shelter (100% of children age 0-1 year). There were 87 children age 0-1 year removed during the month of November and none of the children had a shelter stay (100% of children in care age 0-1 year).

Data Source: KIDS Data Page **10** of **16**

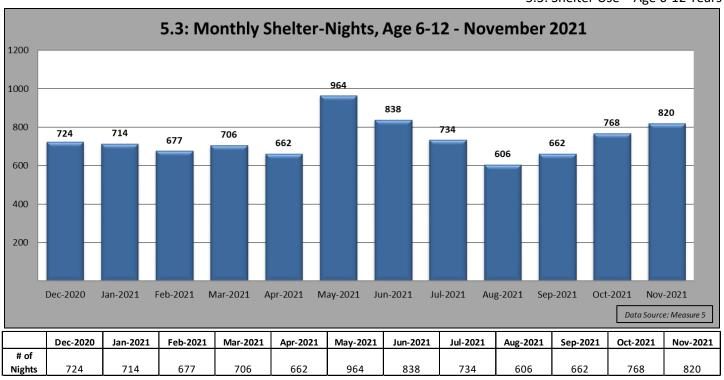


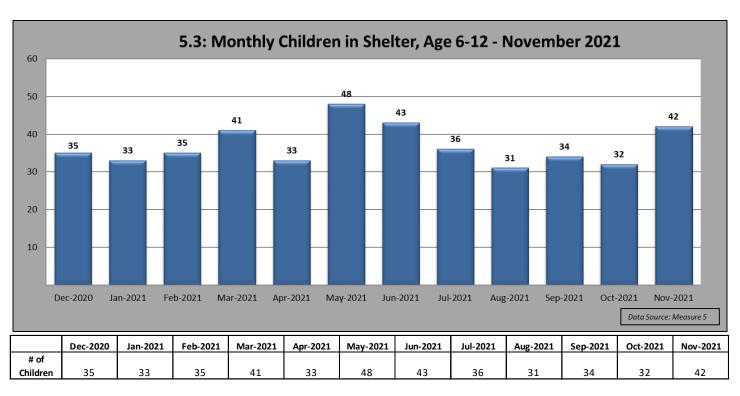


Data: Data shown for the number of children will count some children more than once if their shelter stay extended from one month into the next. The Pinnacle Plan commitment to stop the use of shelters for children age 2-5 years was implemented on 7/1/13.

Comments – January 2022: In November 2021, 0 children age 2-5 years spent a total of 0 nights in the shelter. There were 2,291 children age 2-5 years in care in November 2021 and none of those children spent a night in the shelter (100% of children age 2-5 years). There were 54 children age 2-5 years removed during the month of November and none of those children had a shelter stay (100% of children in care age 2-5 years).

Data Source: KIDS Data Page **11** of **16**

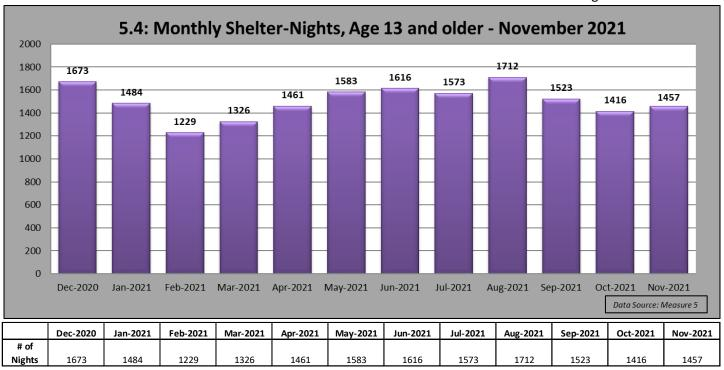


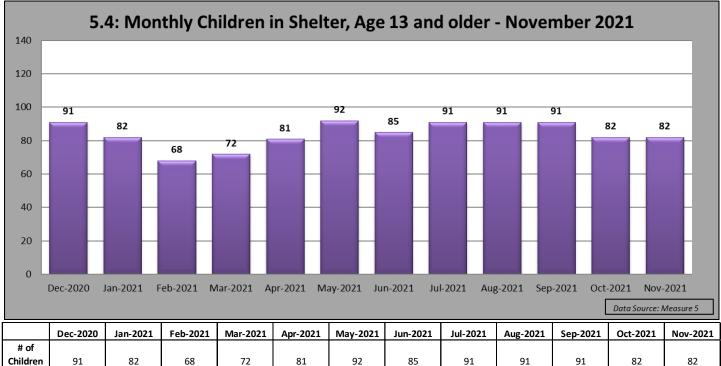


Data: Data shown for the number of children will count some children more than once if their shelter stay extended from one month into the next. The Pinnacle Plan commitment to stop the use of shelters for children age 6-12 years was fully implemented by 1/1/15.

Comments – January 2022: In November 2021, 42 children age 6-12 years spent a total of 820 nights in the shelter. There were 2,256 children age 6-12 years in care in November 2021 and 2,214 of those did not spend a night in the shelter (98.1% of children age 6-12 years). There were 57 children age 6-12 years removed in November and 53 of those children had a shelter stay (93.0% of children in care age 6-12 years).

Data Source: KIDS Data Page **12** of **16**

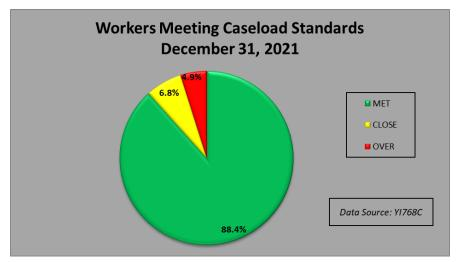




Data: Data shown for the number of children will count some children more than once if their shelter stay extended from one month into the next.

Comments – January 2022: In November 2021, 82 children age 13 and older spent a total of 1,457 nights in the shelter. There were 1,238 children age 13-18 years in care in November 2021. Of those, 1,156 children did not spend a night in the shelter (93.4% of children in care age 13-18 years). There were 40 children age 13-18 years removed during the month of November and 29 of these children did not have a shelter stay (72.5%) of children in care age 13-18 years).

Data Source: KIDS Data Page **13** of **16**

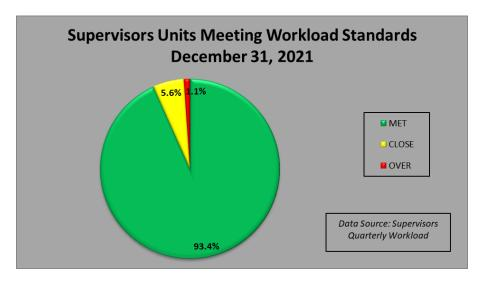


Quarterly Workload Standards Report									
October 1, 2021 - December 31, 2021									
Worker Days	% Met	% Close	% Over						
4440	98.9%	1.1%	.0%						
17259	90.8%	8.4%	.8%						
5155	93.8%	5.0%	1.2%						
49002	88.5%	7.1%	4.4%						
5199	90.7%	8.0%	1.4%						
34594	76.7%	13.3%	10.0%						
3287	100.0%	.0%	.0%						
3576	82.7%	17.3%	.0%						
122512	86.3%	8.9%	4.8%						
	bber 1, 2021 - Do Worker Days 4440 17259 5155 49002 5199 34594 3287 3576	bber 1, 2021 - December 31, 2 Worker Days	Worker Days % Met % Close 4440 98.9% 1.1% 17259 90.8% 8.4% 5155 93.8% 5.0% 49002 88.5% 7.1% 5199 90.7% 8.0% 34594 76.7% 13.3% 3287 100.0% .0% 3576 82.7% 17.3%						

Data: Utilizing the standards set forth in the Pinnacle Plan, each individual type of case is assigned a weight and then the weights are added up in order to determine a worker's caseload. The consolidated workload tracking process allows Oklahoma to factor in the worker's "Workload Capacity." A snapshot is taken every morning at 12:00 am of the workload of all Child Welfare workers. The entire workload of workers with a qualifying assignment to a case (CPS, PP, FCS, Adoption, and Resource) are calculated and compared against the caseload standards. The workload is classified as meeting standards if it is 100% or below a caseload. If the workload is over 100% but less than 120% of a caseload, it is considered to be "over but close"; otherwise the workload is considered to be over the standard. The measure tracks each worker - each day to determine if they meet the standard, and this is called a "worker day". Work performed by Child Welfare Specialists, is broken into multiple categories. This measure will look specifically at Permanency Planning, Preventive/Voluntary, Investigation, Adoption, Resource Family Specialist, Recruitment, and Adoption Transition Unit Workers. For reporting purposes, the Quarterly totals will be included, as well as a point in time percentage of the number of workers "meeting," "close," and "over" workload standards on the last day of the reporting period.

Comments – Jan 2022: As of 12/31/21, using the point in time YI768C Workload data report, the percentage of Child Welfare Workers meeting the standard is 88.4%, with 6.8% being "Close", and 4.9% "Over Standard". Of the 1317 workers, 1164 workers were meeting workload standards, 89 workers were close, and 64 workers were over the standard. For the period of Oct 1, 2021 – Dec 31, 2021, the quarterly data shows that the percentage of Child Welfare Workers "meeting" the standard is 86.3%, with 8.9% being "Close", and 4.8% "Over Standard."

Data Source: KIDS Data Page **14** of **16**

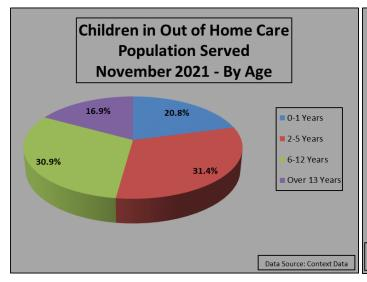


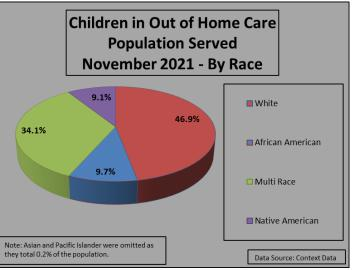
Data: This measure looks at Supervisor Units in regards to the worker standard per unit. There are two parts to determine if a supervisor unit meets the standard. First, the measure looks at the number of Child Welfare Workers each supervisor is currently supervising in their unit. The target is for each unit to have a ratio of 5 Child Welfare Workers to 1 Supervisor. If a Unit has a ratio of 5:1 or less, they are considered to meet the standard. Units are "Close" if they are 1-20% over with a ratio of 6:1. All Units with a ratio of 7:1 or over are considered "Over". Each worker accounts for 0.2% of a supervisor's workload capacity. Secondly, the measure looks at any of those supervisors who are currently supervising caseload carrying workers and also have primary assignments on their own workload. Because these workload assignments deduct from a supervisor's capacity to supervise their workers, this additional caseload must be factored into the measurement. Initially a supervisor was allowed to carry up to two case assignments, and those case assignments would not be calculated into the total workload. Any additional assignments on a supervisor's caseload would then be calculated at the same case type weight as on the worker's caseload and then combined with the supervisor capacity, which includes the number of workers supervised. Beginning with the reporting period ending December 2019, supervisors were no longer allotted the one or two assignments that did not add to the overall workload total. All assigned, countable work is now calculated into the supervisor's workload. With this combined calculation of the supervisor's workload capacity, it is then determined how many of these supervisor units are meeting the workload standard. This information is based on KIDS ORG data and HRMD Data and is point in time as of the last date of the reporting period.

Comments – Jan 2022: The total number of Child Welfare Supervisor Units "Meeting the Standard" is 93.4%, with 5.6% being "Close", and 1.1% "Over Standard". There are 377 supervisor units with 352 units meeting the standard, 21 units close and 4 units over the standard.

Data Source: KIDS Data Page **15** of **16**

Co	Context Data										
Children in Out of Home Care Population Served											
November 2021 - 7,304 Children											
Age	# of Children	% of Total									
0-1 Years	1519	20.8%									
2-5 Years	2291	31.4%									
6-12 Years	2256	30.9%									
Over 13 Years	1238	16.9%									
TOTAL 7304 100.0%											
Race	# of Children	% of Total									
White	3424	46.9%									
African American	708	9.7%									
Multi Race	2493	34.1%									
Native American	663	9.1%									
Pacific Islander / Asian	16	0.2%									
TOTAL	7304	100.00%									
Hispanic	1339	18.3%									
*Note: Hispanic or Latino origin is not counted as a primary race											





Data Source: KIDS Data Page **16** of **16**