

PINNACLE PLAN MEASURES

MONTHLY SUMMARY REPORT

January 2023

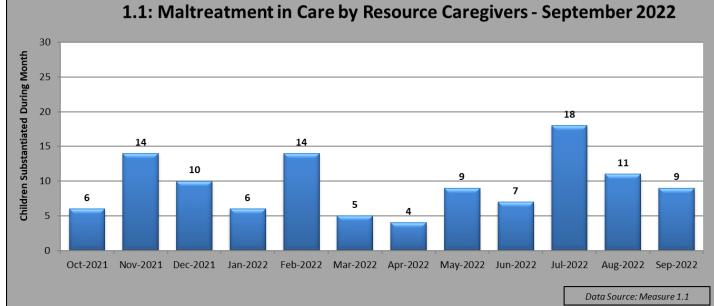
PINNACLE PLAN MEASURES – MONTHLY SUMMARY REPORT – January 2023

The Department of Human Services (DHS) is committed to improving the safety, permanency, and well-being of children served by the child welfare system. Public reporting is critical to ensuring transparency and accountability of the current performance on the measures included in the Pinnacle Plan. The OKDHS Metrics, Baselines, and Targets Agreement -3/7/13 outlines how the outcomes and other indicators are to be measured and reported. Monthly, Quarterly, and Semi-Annual Reports will be made published on the OKDHS Infonet and made available to the public. Oklahoma is committed to good faith efforts and positive trending toward the goals outlined in the plan. Each monthly report will include four performance areas, comprised of ten specific metric elements. These are: Foster Care Safety, Counts for New Foster Homes and TFC homes, Worker Contacts, and Shelter Usage. The demographics of children served during the reporting period are included in monthly and semi-annual reports as context data. This information is provided to assist in understanding the population being served by the child welfare system. Beginning with the August 2014 Monthly Report, there has been a decrease in the lag time to 30 days from the end of the reporting period to the time that the data is reported on Measure 2 – Resource Homes, Measure 3 – Frequency of Worker Contacts, and Measure 5 – Shelter Use. There will continue to be a 90-day lag time on Measure 1 - Foster Care Safety to allow time for the Program Review Process to be completed. OKDHS was the first state agency to have a federally approved Statewide Automated Child Welfare Information System (KIDS System) and continually strives for high quality data. The data in this report is subject to change due to ongoing data entry, changes in policy, changes in practice, and changes in definitions, and/or data quality issues that may be discovered through the process.

If you have questions or feedback regarding the Pinnacle Plan, please email us at dhs.childwelfareplan@okdhs.org

Pinnacle Measure		Pinnacle Plan Measures - Monthly Summary Report - January 2023										
		Name	Description	Period Ending	Monthly Count							
					# of Vi	ctims - Septemb	er					
Foster Care Safety	1.1	Maltreatment in Care by Resource Caregivers	Of all children in foster care during the reporting period, the number of victims of substantiated or indicated maltreatment (abuse and/or neglect) by foster parent or facility staff member.	9/30/2022	9 Children							
Foster Safe	1.2	Maltreatment in Care by Parents	Of all children in foster care during the reporting period, the number of victims of substantiated or indicated maltreatment (abuse and/or neglect) by a parent.	9/30/2022	11 Children							
					November Total SFY23 Total to							
Resource Homes	2.1	New Family Foster Care Homes	Newly approved Foster Homes	11/30/2022	31	181 Foste	er Homes					
Reso	2.3	New Therapeutic Foster Homes	Newly approved Therapeutic Foster Homes (TFC and ITFC)	11/30/2022	1	11 TFC/ ITFC Homes						
					Contacts Made	Contacts Required	% Contacts Made					
Worker Contacts	3.1	Frequency of Worker Contacts	The percentage of the total minimum number of required monthly face- to-face contacts that took place during the reporting period between case workers and children in foster care for at least 1 calendar month during the reporting period.	11/30/2022	6,252	6,384	97.9%					
Worker	3.2	Frequency of Primary Worker Contacts	The percentage of the total minimum number of required monthly face- to-face contacts that took place during the reporting period between primary caseworkers and children in foster care for at least 1 calendar month during the reporting period.	11/30/2022	5,834	6,217	93.8%					
					November Total	6 Month To	tal - NIGHTS					
	5.1	Shelter Use Age 0-1 Years	The number of child-nights during the past six months involving children under age 2 years.	11/30/2022	0 Nights 0 Children	0 Nights						
Shelter Use	5.2	Shelter Use Age 2-5 Years	The number of child-nights during the past six months involving children age 2 years to 5 years.	11/30/2022	4 Nights 1 Children	4 Nights						
Shelto	5.3	Shelter Use Age 6-12 Years	The number of child-nights during the past six months involving children age 6 years to 12 years.	11/30/2022	850 Nights 40 Children	4,572 Nights						
	5.4	Shelter Use Age 13 and Over	The number of child-nights during the past six months involving children age 13 years or older.	11/30/2022	1,850 Nights 90 Children	11,212 Nights						
	7.1	Worker Caseloads	The percentage of all Child Welfare Workers that meet caseload standards, are close to meeting workload standards, and are over		% of Workers that Meet Standard	1-20% Above Standard	>20% Above Standard					
Caseloads			workload standards. (Point in Time as last day of Quarter and Quarterly Total)	Quarterly Report: 10/1/2022- 12/31/2022	92.6%	4.3%	3.1%					
					89.7%	5.8%	4.4%					
			Supervisor Ratios - Statewide the number of Child Welfare Workers in respect to the number of supervisors.		% of Supervisors that Meet Standard	1-20% Above Standard	>20% Above Standard					
					90.9%	5.2%	3.9%					
		Context Data	Demographical Information on Children In Care, including age and race		-	s is not a Pinr mographical [

1.1: Maltreatment in Care by Resource Caregivers



	Oct-2021	Nov-2021	Dec-2021	Jan-2022	Feb-2022	Mar-2022	Apr-2022	May-2022	Jun-2022	Jul-2022	Aug-2022	Sep-2022
# of												
Substantiations	6	14	10	6	14	5	4	9	7	18	11	9

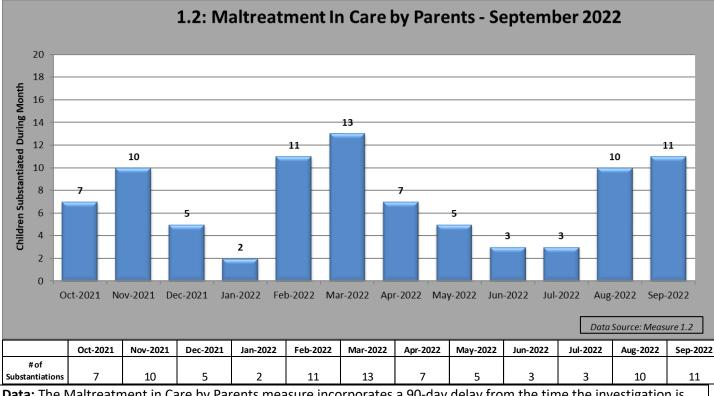
Data: The Maltreatment in Care Measure by Resource Caregiver incorporates a 90-day delay from the time the investigation is complete to the report date. This delay allows for further review which may result in changes in the findings. All substantiations on children in Out of Home Care will go through an automatic Program Review. The data reported reflects substantiations in the month that the investigation was completed and not necessarily in the month that the abuse or neglect occurred. This measure includes all children placed in traditional foster care homes, kinship homes (relative or non-relative), therapeutic foster care homes, group homes, shelters, and residential facilities. This measure also includes children substantiated of maltreatment by the Office of Client Advocacy while placed in institutional settings. Every time a child is a substantiated as a victim, that child will be counted in the monthly reporting. Children who are victimized more than once will be counted in each month their victimization is substantiated. Note: This is different from the federal metric, which counts each child only once, even if a child is victimized more than once in the course of a year.

Comments – January 2023:

For the month of September 2022 there were a total of 9 substantiations of Maltreatment while in Out of Home Care. These victims were reported in 4 referrals for children in foster care and 1 referral for children in OCA placements. Of the 9 children, 1 was placed in CW Foster Family Care homes, 2 were placed in CW Foster Family Care-Supported homes, 2 were placed in Kinship/Relative Foster Care homes, 3 were placed in Therapeutic Foster Care homes, and 1 was in an OCA-Level E-Residential Resource Facility. Of the 9 substantiated victims in September 2022, 5 had a substantiated finding of threat of harm only.

Data Source: KIDS Data

1.2: Maltreatment in Care by Parents

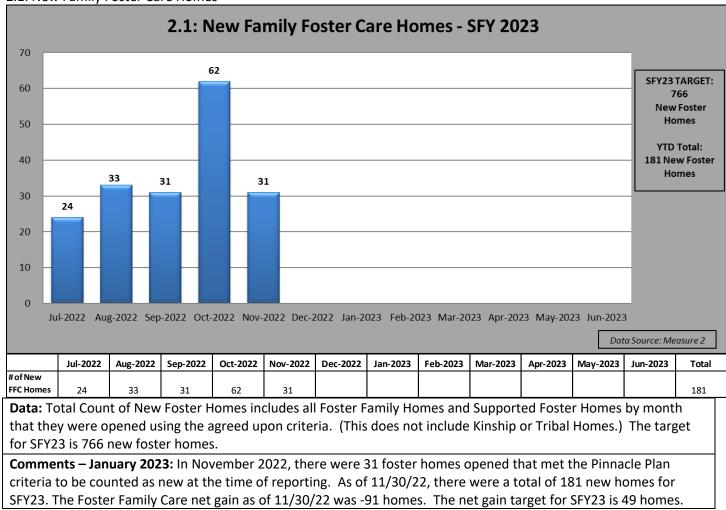


Data: The Maltreatment in Care by Parents measure incorporates a 90-day delay from the time the investigation is complete to the report date. This delay allows for further review which may result in changes in the findings. The data reflects substantiations in the month that the investigation was completed and not necessarily in the month that the abuse or neglect occurred.

Beginning with the November 2013 report, every time a child is a victim, that child will be counted. Children who are victimized more than once will be counted in each month their victimization is substantiated. Note: This is different from the federal metric, which counts each child only once, even if a child is victimized more than once in the course of a year. Also, children who are disclosing abuse that occurred prior to coming into DHS custody will not be included in the count of monthly victims.

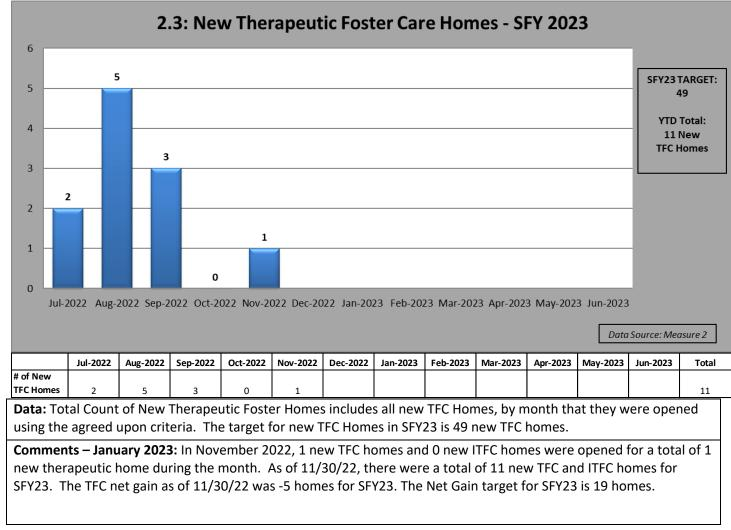
Comments – January 2022:

For the month of September 2022, there were 11 substantiations of abuse by parents of children in out of home care. These 11 victims were reported in 6 referrals. Nine of the children were in trial reunification and 2 children were in a CW Foster Family Care-Supported home. Of the 11 substantiated victims in September 2022, four had a substantiated finding of threat of harm only.

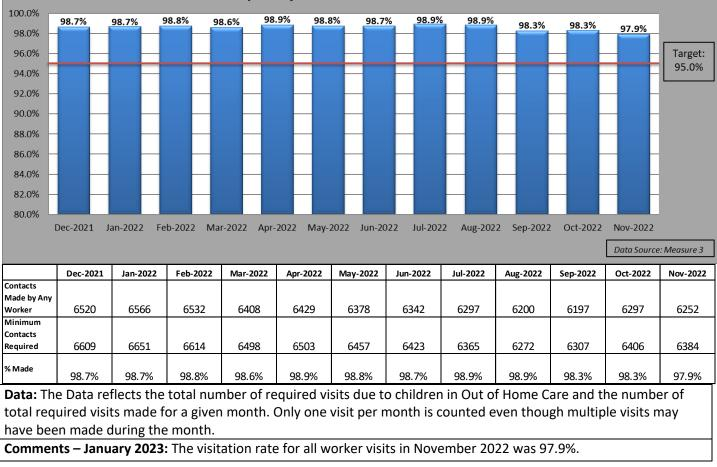


2.1: New Family Foster Care Homes

2.3: New Therapeutic Foster Care Homes

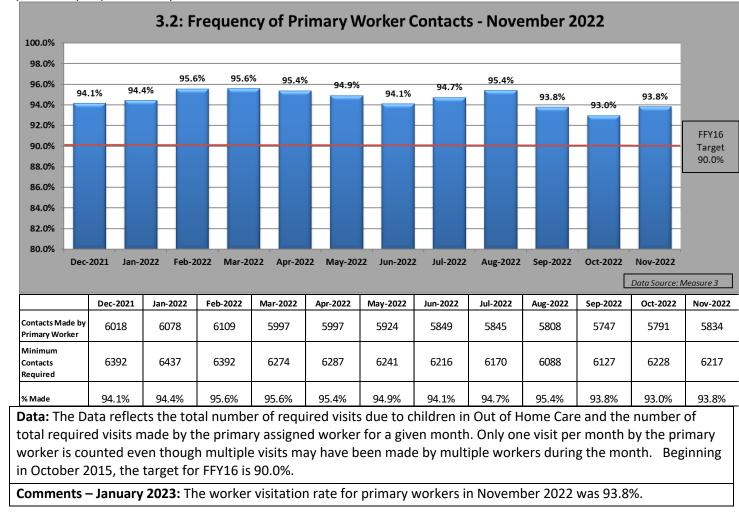


3.1: Frequency of Worker Contacts

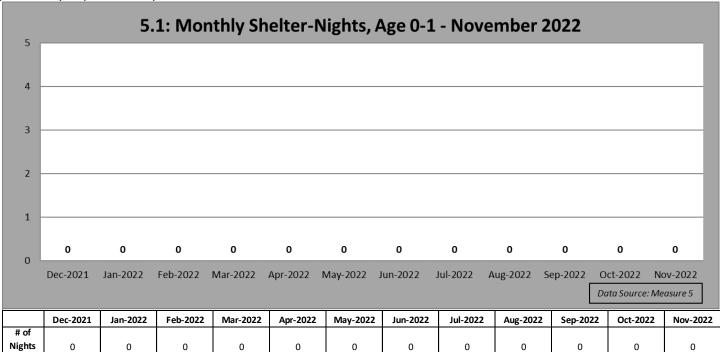


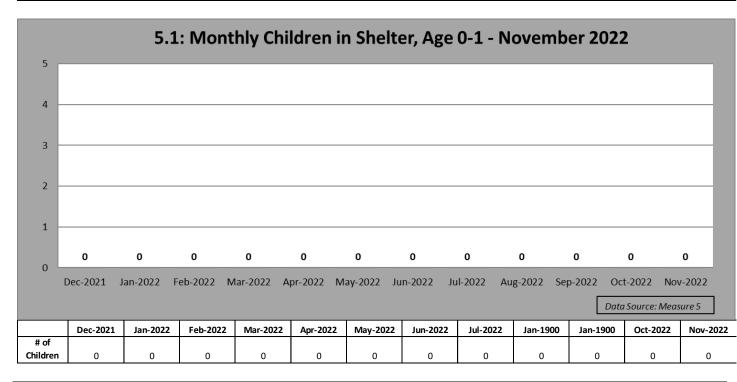
3.1: Frequency of Worker Contacts - November 2022

3.2: Frequency of Primary Worker Contacts



5.1: Shelter Use – Age 0-1 Years

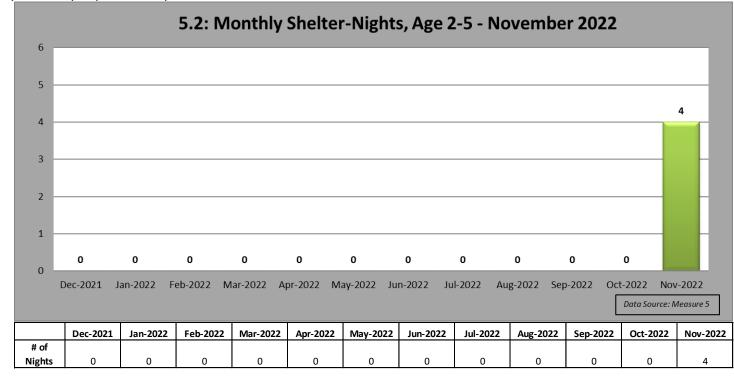


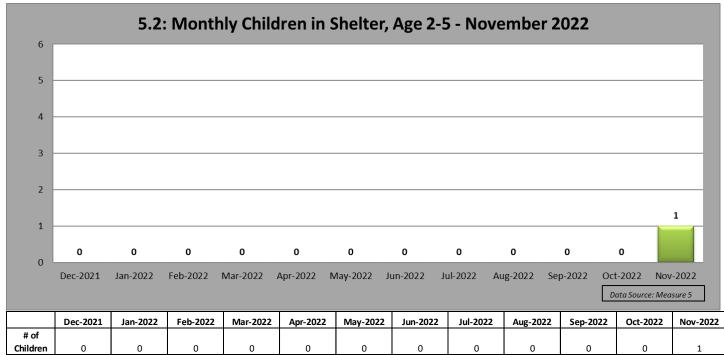


Data: Data shown for the number of children will count some children more than once if their shelter stay extended from one month into the next. This Pinnacle Plan Measure was implemented 12/31/12. Automatic exceptions will be made for children in the following circumstances: If the child is part of a sibling set of 4 or more or a child placed with a minor parent who is also in DHS custody.

Comments – January 2023: In November 2022, 0 children age 0-1 year spent a total of 0 nights in the shelter. There were 1,434 children age 0-1 year in care in November 2022 and none of those children spent a night in the shelter (100% of children age 0-1 year). There were 98 children age 0-1 year removed during the month of November and none of the children had a shelter stay (100% of children in care age 0-1 year).

5.2: Shelter Use – Age 2-5 Year

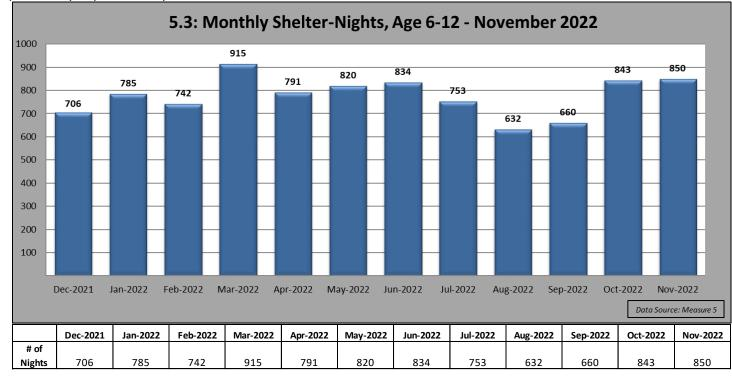


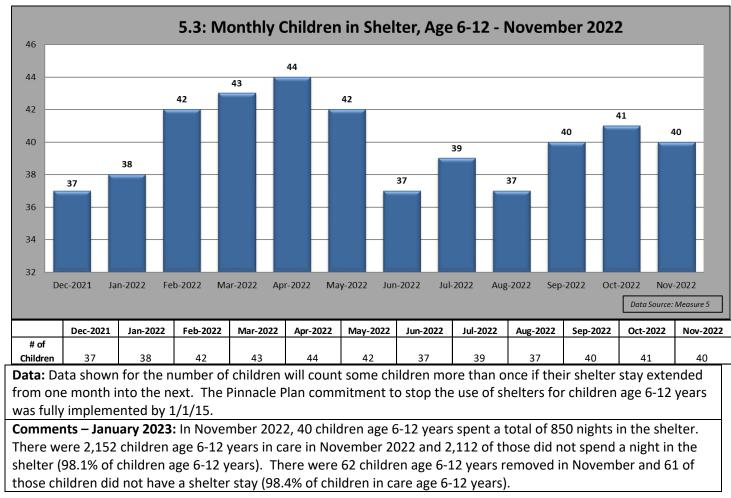


Data: Data shown for the number of children will count some children more than once if their shelter stay extended from one month into the next. The Pinnacle Plan commitment to stop the use of shelters for children age 2-5 years was implemented on 7/1/13.

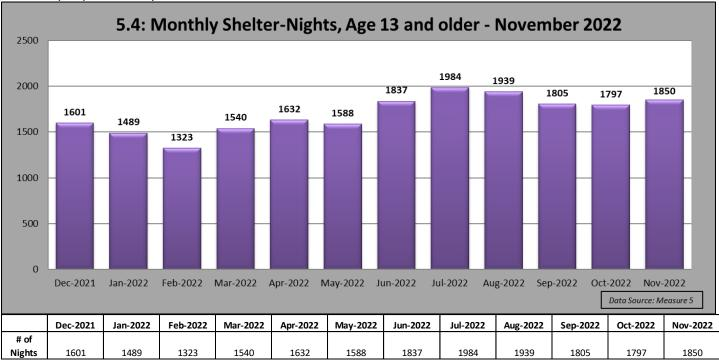
Comments – January 2023: In November 2022, 1 child age 2-5 years spent a total of 4 nights in the shelter. There were 2,105 children age 2-5 years in care in November 2022 and 2,104 of those children did not spend a night in the shelter (99.95% of children age 2-5 years). There were 68 children age 2-5 years removed during the month of November and none of those children had a shelter stay (100% of children in care age 2-5 years).

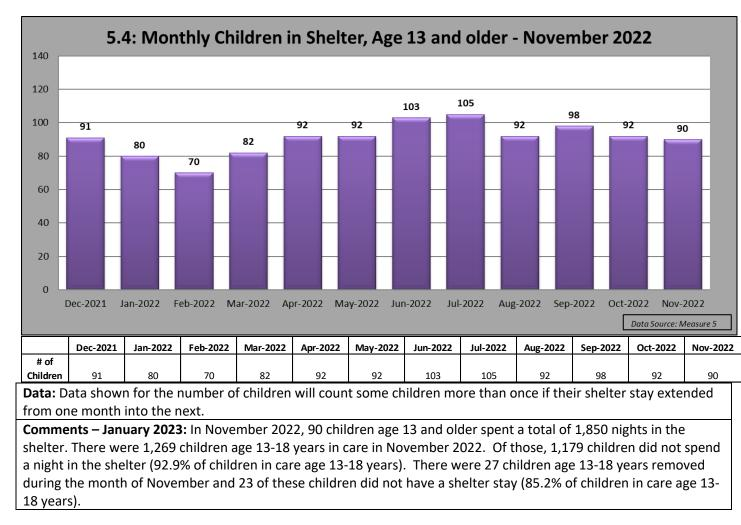
5.3: Shelter Use – Age 6-12 Years



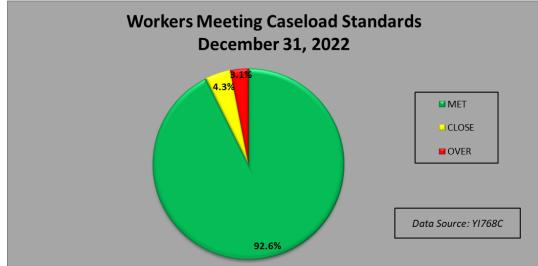


5.4: Shelter Use – Age 13 Years and Older





7.1 Worker Caseloads

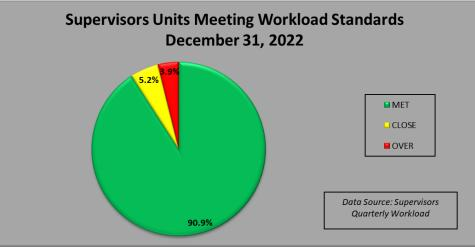


Quarterly Workload Standards Report October 1, 2022 - December 31, 2022								
4228	99.1%	.8%	.1%					
15954	97.6%	2.4%	.0%					
3834	90.5%	4.9%	4.6%					
47018	92.8%	5.2%	2.0%					
4779	94.2%	5.3%	.5%					
30662	77.0%	10.6%	12.4%					
2751	100.0%	.0%	.0%					
3103	99.9%	.1%	.0%					
112329	89.7%	5.8%	4.4%					
	Worker Days 4228 15954 3834 47018 4779 30662 2751 3103	Worker Days % Met 4228 99.1% 15954 97.6% 3834 90.5% 47018 92.8% 4779 94.2% 30662 77.0% 2751 100.0% 3103 99.9%	Worker Days % Met % Close 4228 99.1% .8% 15954 97.6% 2.4% 3834 90.5% 4.9% 47018 92.8% 5.2% 4779 94.2% 5.3% 30662 77.0% 10.6% 2751 100.0% .0% 3103 99.9% .1%					

Data: Utilizing the standards set forth in the Pinnacle Plan, each individual type of case is assigned a weight and then the weights are added up in order to determine a worker's caseload. The consolidated workload tracking process allows Oklahoma to factor in the worker's "Workload Capacity." A snapshot is taken every morning at 12:00 am of the workload of all Child Welfare workers. The entire workload of workers with a qualifying assignment to a case (CPS, PP, FCS, Adoption, and Resource) are calculated and compared against the caseload standards. The workload is classified as meeting standards if it is 100% or below a caseload. If the workload is over 100% but less than 120% of a caseload, it is considered to be "over but close"; otherwise the workload is considered to be over the standard. The measure tracks each worker - each day to determine if they meet the standard, and this is called a "worker day". Work performed by Child Welfare Specialists, is broken into multiple categories. This measure will look specifically at Permanency Planning, Preventive/Voluntary, Investigation, Adoption, Resource Family Specialist, Recruitment, and Adoption Transition Unit Workers. For reporting purposes, the Quarterly totals will be included, as well as a point in time percentage of the number of workers "meeting," "close," and "over" workload standards on the last day of the reporting period.

Comments – January 2023: As of 12/31/22, using the point in time YI768C Workload data report, the percentage of Child Welfare Workers meeting the standard is 92.6%, with 4.3% being "Close", and 3.1% being "Over Standard". Of the 1210 workers, 1121 workers were meeting workload standards, 52 workers were close, and 37 workers were over the standard. For the period of Oct 1, 2022 – Dec 31, 2022, the quarterly data shows that the percentage of Child Welfare Workers "meeting" the standard is 89.7%, with 5.8% being "Close", and 4.4% "Over Standard."

7.1 Supervisor Caseloads



Data: This measure looks at Supervisor Units in regards to the worker standard per unit. There are two parts to determine if a supervisor unit meets the standard. First, the measure looks at the number of Child Welfare Workers each supervisor is currently supervising in their unit. The target is for each unit to have a ratio of 5 Child Welfare Workers to 1 Supervisor. If a Unit has a ratio of 5:1 or less, they are considered to meet the standard. Units are "Close" if they are 1-20% over with a ratio of 6:1. All Units with a ratio of 7:1 or over are considered "Over". Each worker accounts for 0.2% of a supervisor's workload capacity. Secondly, the measure looks at any of those supervisors who are currently supervising caseload carrying workers and also have primary assignments on their own workload. Because these workload assignments deduct from a supervisor's capacity to supervise their workers, this additional caseload must be factored into the measurement. Initially a supervisor was allowed to carry up to two case assignments, and those case assignments would not be calculated into the total workload. Any additional assignments on a supervisor's caseload would then be calculated at the same case type weight as on the worker's caseload and then combined with the supervisor capacity, which includes the number of workers supervised. Beginning with the reporting period ending December 2019, supervisors were no longer allotted the one or two assignments that did not add to the overall workload total. All assigned, countable work is now calculated into the supervisor's workload. With this combined calculation of the supervisor's workload capacity, it is then determined how many of these supervisor units are meeting the workload standard. This information is based on KIDS ORG data and HRMD Data and is point in time as of the last date of the reporting period.

Comments – January 2023: The total number of Child Welfare Supervisor Units "Meeting the Standard" is 90.9%, with 5.2% being "Close", and 3.9% "Over Standard". There are 363 supervisor units with 330 units meeting the standard, 19 units close and 14 units over the standard.

Context Data Children in Out of Home Care Population Served							
# of Children	% of Total						
1434	20.6%						
2105	30.2%						
2152	30.9%						
1269	18.2%						
6960	100.0%						
# of Children	% of Total						
3089	44.4%						
685	9.8%						
2536	36.4%						
633	9.1%						
17	0.2%						
6960	100.00%						
1176	16.9%						
	ome Care Populat 2022 - 6,960 Childr # of Children 1434 2105 2152 1269 6960 # of Children 3089 685 2536 633 17 6960						

