

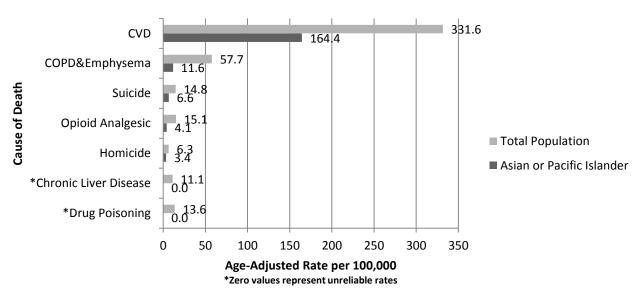
Oklahoma Department of Mental Health and Substance Abuse Services

Creating Healthier Oblahoma Families and Communities

Prevention Services

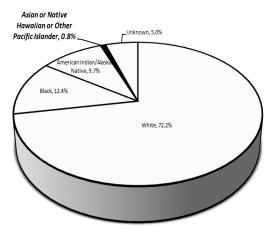
Fact Sheet on Asian Substance Use for the State of Oklahoma (2011)

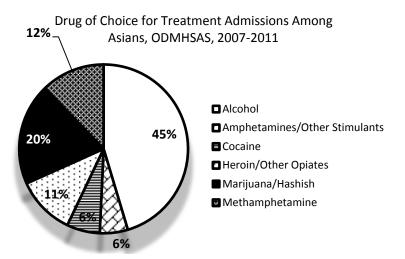
NVSS 2000-2009 Fatalities by Cause



- > 2010 Oklahoma Asian population was 1.7% of the total population⁹
- 2010 Oklahoma Pacific Islander/Native Hawaiian was 0.1%⁹
- Among the Oklahoma Asian population, suicide, homicide, CVD, and opiate overdose death rates were all higher than the National rates for the Asian population.²
- ➤ From 2002-2006⁵ the Infant Mortality Rate among Oklahoma Asian or Pacific Islander women was 5.0 per 1,000 population
- From 2002 to 2007⁴, 6.2 % of Asian infants had a low birth weight¹²
- ➤ In 2007, there were 34,589 suicides in the United States, 2.5% were among Asian/Pacific Islanders⁶

Substance Abuse Treatment Admissions by Race, TEDS, 2010





- According to the National Survey on Drug Use and Health (NSDUH), in 2008 current illicit drug use among persons aged 12 or older was lowest among Asians (3.6%)⁷
- In 2008, binge drinking was lowest among Asians (11.9%) than any other racial/ethnic group⁷
- ➤ Immigrants from Japan (62.1 percent) and Korea (53.2 percent) had a higher prevalence of past month alcohol use than immigrants from the Philippines (24.1 percent), China (28.4 percent), Vietnam (26.4 percent), and India (26.6 percent). Korean and Japanese prevalence rates were similar to the rates of U.S.-born individuals⁸
- Among Asian adults, those who were born in the United States generally had higher rates of past month substance use than those who were not born in the United States, regardless of age⁸
- ➤ In 2011, 46.4% of 9th-12th Asian, Native Hawaiian or Pacific Islander students reported having 1+ drinks in the past 30 days¹¹
- ➤ In 2011, 29.9% of 9th-12th Asian, Native Hawaiian or Pacific Islander students reported drinking alcohol before the age of 13¹¹
- In 2011, 50.1% of 9th-12th Asian, Native Hawaiian or Pacific Islander students reported ever trying cigarettes¹¹

References

- 1. Center for Disease Control and Prevention (2011). Fact sheet CDC health disparities and inequalities report U.S., 2011. Retrieved from: http://www.cdc.gov/minorityhealth/reports/CHDIR11/FactSheet.pdf
- 2. Centers for Disease Control and Prevention (2012). Death record. Retrieved from: http://wonder.cdc.gov/
- King, R., Green, A., Tan-McGrory, A., Donahue, E., Kimgrough-Sugick, J.,Betancourt, J. (2008). A plan for action: Key perspectives from the racial/ethnic disparities strategy forum. *Milbank Quarterly* 86(2): 241-272
- 4. OSDH, OK2SHARE, Vital Statistics (Birth Data), Years: 2002 to 2007
- 5. OSDH, OK2SHARE, Vital Statistics (Death Data), Years: 2002 to 2006.
- 6. Substance Abuse and Mental Health Services Administration (2010). *The NUSDUH Report, Substance use among Asian adults*. Retrieved from: http://www.oas.samhsa.gov/2k10/179/SUAsianAdults.pdf
- Substance Abuse and Mental Health Services Administration, Office of Applied Studies. *National Survey on Drug Use and Health*, [2003-2007]. Rockville, MD: SAMHSA/OAS. Retrieved from: http://oas.samhsa.gov/NSDUH/2k8NSDUH/2k8results.cfm#Ch5
- 8. Substance Abuse and Mental Health Services Administration (2005). Immigrants and substance use: Findings from 1999-2001 National Surveys on Drug Use and Health. Retrieved from: http://www.samhsa.gov/data/immigrants/immigrants.htm#4.2
- 9. U.S. Census Bureau, (2010). *State and county quickfacts: State of Oklahoma*. Retrieved from: http://quickfacts.census.gov/qfd/states/40000.html
- 10. Substance Abuse and Mental Health Services Administration (2012). *Treatment episode data set (TEDS)*. Retrieved from: http://wwwdasis.samhsa.gov/webt/tedsweb/tab_year.choose_year_web_table?t_state=OK
- 11. Centers for Disease Control and Prevention. 2011 Youth Risk Behavior Survey. Access: www.cdc.gov/yrbss
- 12. Very low birth weight is a live birth weighing less than 1,500 grams (3 lb. 5 oz.). Low birth weight is a live birth weighing between 1,500 and 2,500 grams (3 lb. 5 oz 5 lb. 8 oz.)