



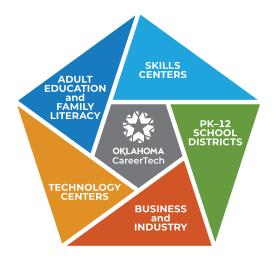


» Agency Operations and Field Support

VALUES

We believe in...

- » High-quality educational experiences
- » Data-informed decisions
- » Service to our customers and stakeholders
- » Innovation, flexibility and accountability
- » Equal access for Oklahomans

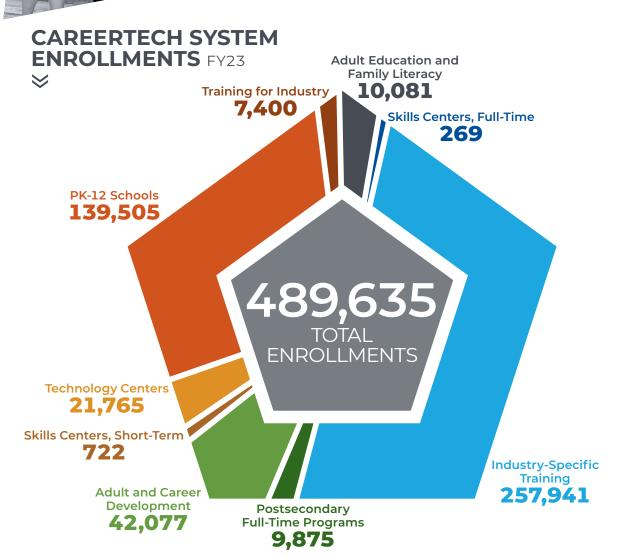


The Oklahoma Department of Career and Technology
Education is charged with developing a world-class workforce through educational experiences offered through a network of 397 PK–12 school districts, 29 technology center districts, 16 skills center sites and 32 adult education and family literacy providers.

CareerTech's goal is to improve Oklahoma's economy by providing individuals with the necessary training and skills to succeed in the workplace and provide companies the workforce they need to compete in a global market.

To meet Oklahoma's workforce demands, CareerTech leverages business/educational partnerships to enhance career awareness and increase educational attainment for all Oklahomans.





More than **489,000** total enrollments in Oklahoma
CareerTech offerings

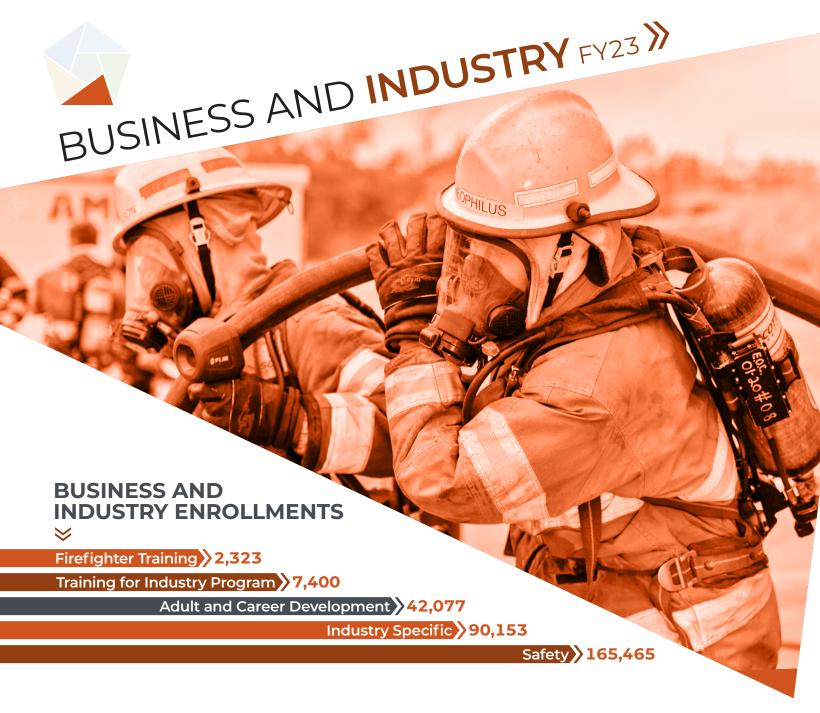
CareerTech offerings in **397** PK-12 school districts and **1,474** teachers

29 technology center districts with 60 campuses and 1,305 teachers


Business and industry training attracts new industry and helps existing businesses expand and prosper with **7,183** companies served

16 skills center sites for inmates and juvenile offenders with **40** teachers

32 adult education and family literacy providers at **118** sites

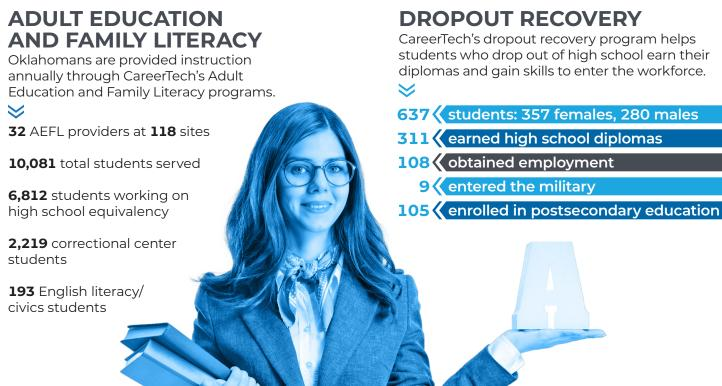


BUSINESSES SERVED









« ANNUAL REPORT 2023









29,192 Enrollments



Business and Information Technology Ed



24,581 Enrollments



Family and Consumer Sciences Ed



39,122 Enrollments



Health Careers Education



822 Enrollments



reers Marketing on Education



2,605 Enrollments



Science, Tech, Engineering and Math



41,405 Enrollments

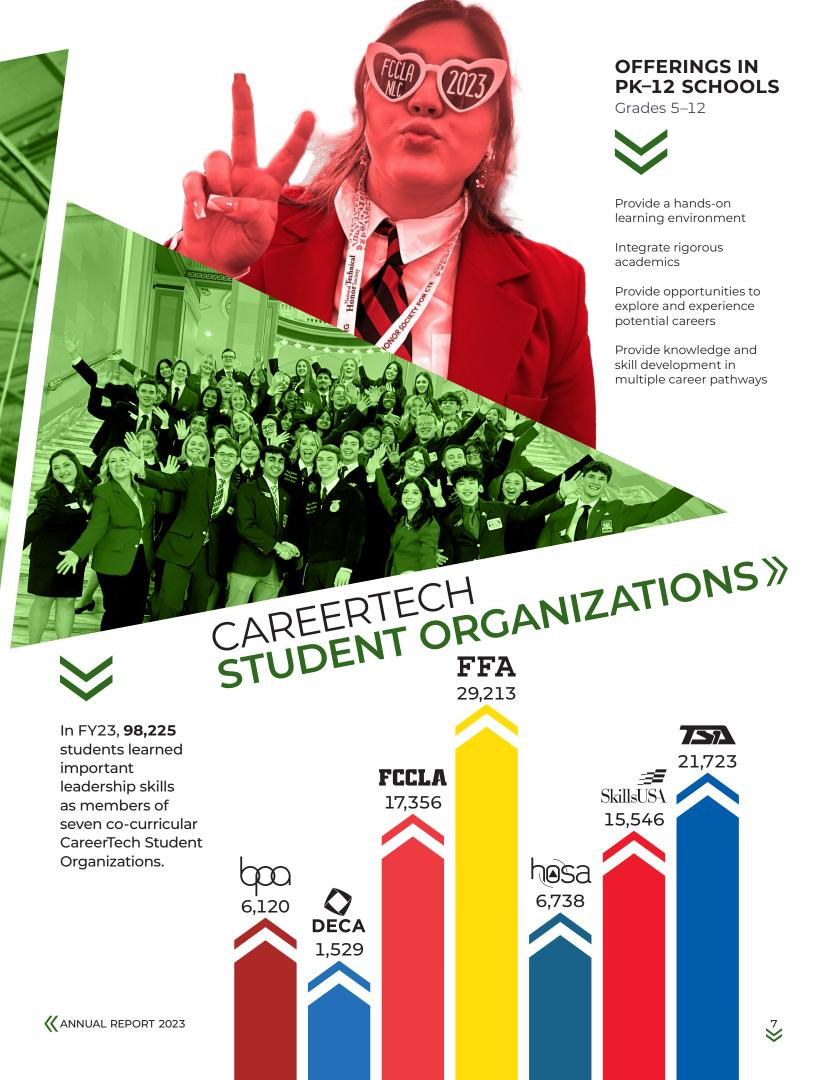


Trade and Industrial Education



1,778 Enrollments









TECHNOLOGY CENTERS ENROLLMENT BY CAREER CLUSTER FY23

V

Oklahoma CareerTech annual enrollments totaled **489,635** in FY23.

Thirty-two percent (131,792) of Oklahoma fifth–12th grade students were enrolled in CareerTech classes.

Forty-two percent (86,414) of Oklahoma ninth–12th grade students were enrolled in CareerTech classes.

More than **98,000** students learned important leadership skills as members of co-curricular CareerTech student organizations.

Oklahoma CareerTech helped more than **7,100** businesses increase sales, improve productivity, reduce costs and expand operations.

Through **991** program completions, Oklahoma CareerTech skills centers offered specialized training to adult and juvenile offenders.

Oklahoma CareerTech students earned **22,520** industry-endorsed certificates in FY22.

Agriculture, Food and Natural Resources 101
Architecture and Construction 3,240
Arts, Audio/Video Technology and Communications 1,077
Business Management and Administration 1,295
Education and Training 128
Finance 228
Health Science 6,661
Hospitality and Tourism 852
Human Services 2,409

Information Technology 2,949
Law, Public Safety, Corrections and Security 778

Manufacturing 3,308

Marketing 289

Science, Technology, Engineering and Mathematics 3,934

Transportation, Distribution and Logistics 4,307

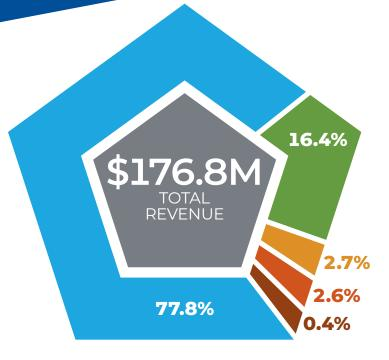
Energy and Power

GRAND 31,640

)) 94 wh

Oklahoma CareerTech programs had a **94**% positive placement rate in FY21, which means nearly all CareerTech graduates found employment, entered the military or continued their education.

ODCTE FISCAL OVERVIEW FY23 >>>



AGENCY REVENUE

Sources of Revenue from All Funding Sources (FY23 Actual)



Total	\$176,764,051
Federal – ARPA	671,494
State – Lottery	4,662,543
Revolving *	4,842,552
Federal	28,984,530
State – General	\$137,602,932

^{*} Includes Agency Special Account

1.6% 1.4% 1.2% 2.3% 3.0% 3.7% 7.3% \$176.8M TOTAL **EXPENDITURES** 79.5%

AGENCY EXPENDITURES

Expenditures by Activity from All Funding Sources (FY23 Actual)



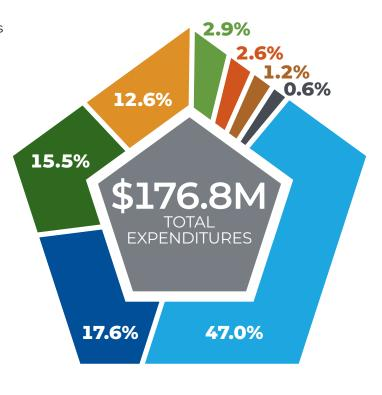
Educational Attainment	\$140,470,687
Student and Stakeholder Support	12,815,776
Customized Training and Consulting	6,585,947
Dropout Recovery/Youth Offender/Skills Centers	5,327,609
Information Technology	4,091,213
Administration	2,766,604
Curriculum, Assessment and Digital Delivery	2,530,153
Payments in Process as of June 30, 2023	2,176,062
Total	\$176,764,051

AGENCY EXPENDITURES

Expenditures by Service Delivery from All Funding Sources (FY23 Actual)



Technology Centers (Operations)	\$83,054,595
PK-12 Schools	31,164,084
Technology Centers (Health Benefit Allowance)	27,327,462
Agency	22,250,302
Skills Centers	5,115,110
Colleges	4,628,422
Payments in Process as of June 30, 2023	2,176,062
Other	1,048,014
Total	\$176,764,051

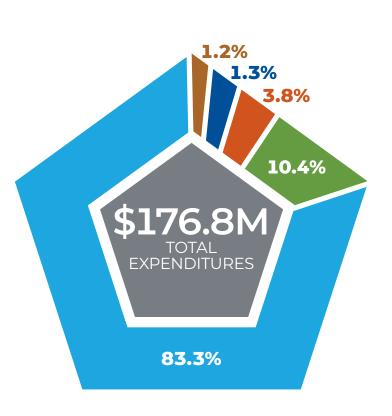



AGENCY EXPENDITURES

Expenditures by Category from All Funding Sources (FY23 Actual)



June 30, 2023 Total	\$176,764,051
Payments in Process as of	2,176,062
Professional Services	2,321,123
Operating Expenses	6,706,554
Personnel Services	18,337,735
Pass Through to Schools	\$147,222,577





» Oklahoma Department of Career and Technology Education 1500 West Seventh Avenue Stillwater, OK 74074-4398

- » okcareertech.org
- » 405-377-2000
- » 800-522-5810

The Oklahoma Department of Career and Technology Education does not discriminate on the basis of race, color, religion, national origin, sex/gender, age, disability, or veteran status. Inquiries concerning application of this policy may be referred to ODCTE, Compliance Coordinator, 1500 West Seventh Avenue, Stillwater, OK 74074-4398, 1-800-522-5810 or 405-377-2000. This publication is printed and issued by the Oklahoma Department of Career and Technology Education as authorized by 74 O.S. 2001, Sec. 3105, as amended. Three hundred (300) copies have been prepared and distributed at a cost of \$574.00. Copies have been deposited with the Publications Clearinghouse of the Oklahoma Department of Libraries. 23-52280