### OKLAHOMA COVID-19 WEEKLY REPORT

Weekly Epidemiology and Surveillance Report December 25 - 31, 2022



PURPOSE To provide up-to-date weekly epidemiological data on COVID-19 in Oklahoma.

## WEEKLY SUMMARY FOR DECEMBER 25- 31, 2022

Cases <sup>1</sup>	
Previously Reported Cases	1,250,013
New Cases week of December 25-31, 2022	4,502
Total Cumulative Cases	1,255,673
Deaths	
Previously Reported Deaths	15,394
Newly Reported Deaths	3
Total Deaths	15,397

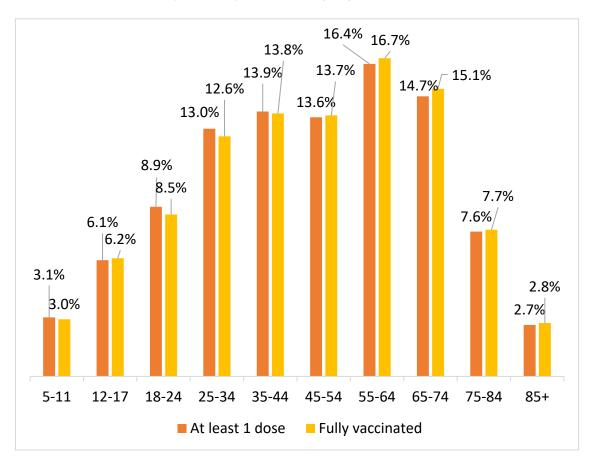
<sup>1.</sup> Weekly case total is based on the number of cases with a symptom onset/specimen collection date in the given time frame. The cumulative total includes new cases as well as older cases identified as a result of delayed reported.

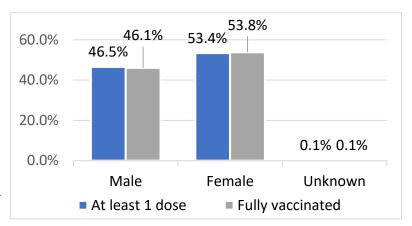
## COVID- 19 VACCINE DATA BY TOTAL AND KEY METRICS<sup>1</sup>

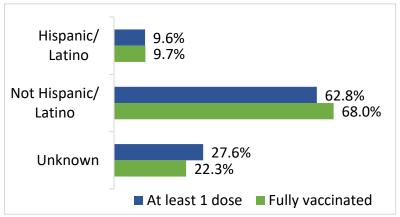
	Dec 25 – Dec 31	Total Number
Doses Administered	7,990	5,438,843
At least 1 dose <sup>2</sup>	493	2,279,896
Fully vaccinated <sup>3</sup>	444	1,936,201

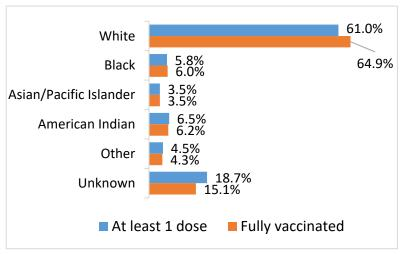
#### 1. Doses administered amount does not include doses administered by federal entities in Oklahoma.

- 2. At least one does refers to individuals (ages 5 years+) receiving Pfizer and Moderna COVID-19 vaccines and/or receiving single shot of J&J/Janssen Vaccine.
- 3. Fully vaccinated refers to individuals (ages 5 years+) fully vaccinated after receiving either Pfizer and/or Moderna COVID-19 vaccines (both doses) and/or receiving single shot of J&J/Janssen Vaccine.





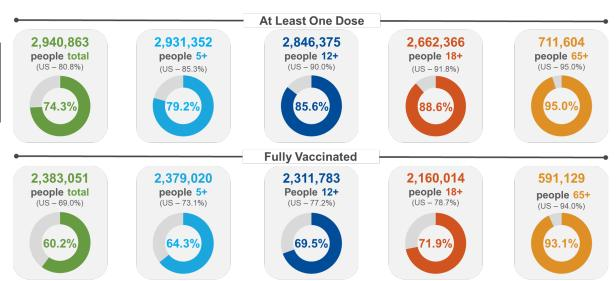




## COVID-19 VACCINATIONS IN OKLAHOMA - FEDERAL AND STATE, AS OF DECEMBER 29, 2022

	Count*	Adult Rate per 100K
Total Doses Administered	6,660,547	203,319

<sup>\*</sup>Includes state and federal administered doses.



Percent of 5+ Population with At Least 1 Dose-Oklahoma Counties

County	At Least 1 Dose (%)	County	At Least 1 Dose (%)	County	At Least 1 Dose (%)	County	At Least 1 Dose (%)	County	At Least 1 Dose (%)
Adair	60.7%	Cotton	64.3%	Jackson	70.1%	McIntosh	67.3%	Roger Mills	45.4%
Alfalfa	55.4%	Craig	72.9%	Jefferson	54.3%	Murray	57.2%	Rogers	60.8%
Atoka	45.5%	Creek	56.3%	Johnston	56.2%	Muskogee	73.3%	Seminole	69.5%
Beaver	42.5%	Custer	63.0%	Kay	56.9%	Noble	80.4%	Sequoyah	59.3%
Beckham	52.5%	Delaware	59.3%	Kingfisher	60.3%	Nowata	63.5%	Stephens	62.9%
Blaine	59.7%	Dewey	31.4%	Kiowa	65.1%	Okfuskee	57.9%	Texas	63.0%
Bryan	57.8%	Ellis	43.5%	Latimer	43.2%	Oklahoma	93.1%	Tillman	64.6%
Caddo	84.4%	Garfield	66.3%	LeFlore	51.4%	Okmulgee	54.0%	Tulsa	85.7%
Canadian	80.8%	Garvin	60.2%	Lincoln	53.1%	Osage	46.0%	Wagoner	62.5%
Carter	60.7%	Grady	51.5%	Logan	46.6%	Ottawa	53.2%	Washington	63.1%
Cherokee	73.1%	Grant	53.7%	Love	57.8%	Pawnee	64.1%	Washita	50.8%
Choctaw	46.5%	Greer	45.6%	Major	61.3%	Payne	65.6%	Woods	53.6%
Cimarron	45.0%	Harmon	63.5%	Marshall	61.5%	Pittsburg	59.3%	Woodward	48.1%
Cleveland	79.1%	Harper	55.1%	Mayes	59.2%	Pontotoc	69.6%		
Coal	52.1%	Haskell	52.9%	McClain	63.8%	Pottawatomie	68.4%		
Comanche	84.5%	Hughes	59.4%	McCurtain	48.5%	Pushmataha	44.7%		

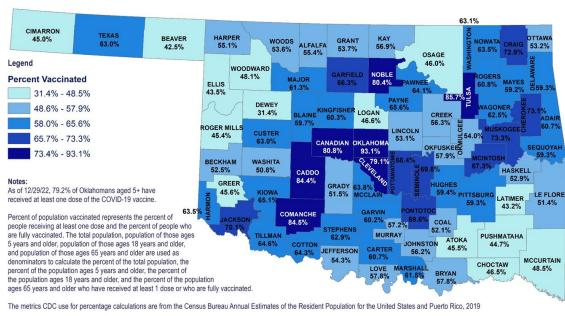
Source: CDC COVID Data Tracker - COVID-19 Vaccinations in the United States and COVID-19 Integrated County View. Posted: 12/29/2022.


### STATE ADMINISTERED COVID- 19 VACCINATION DEMOGRAPHICS\*

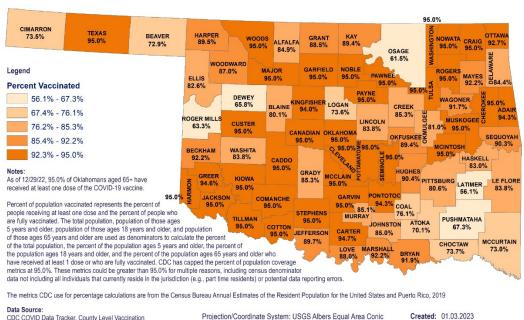
		Total Population ≥5 years of age	People who received at least 1 dose	People who are fully vaccinated
Oklahoma		3,727,267	2,279,896 (61.2%)	1,936,201 (51.9%)
Gender				
	Male	1,841,326 (49.4%)	1,060,426 (57.6%)	892,806 (48.5%)
	Female	1,885,941 (50.6%)	1,216,391 (64.5%)	1,041,442 (55.2%)
	Unknown	,	3,079	1,953
Age group				
	5-11	376,571 (10.1%)	70,861 (18.8%)	57,640 (15.3%)
	12-17	323,433 (8.7%)	138,600 (42.9%)	119,630 (37.0%)
	18-24	381,974 (10.2%)	201,641 (52.8%)	164,839 (43.2%)
	25-34	545,036 (14.6%)	294,872 (54.1%)	243,176 (44.6%)
	35-44	505,948 (13.6%)	315,832 (62.4%)	266,350 (52.6%)
	45-54	451,176 (12.1%)	308,949 (68.5%)	263,556 (58.4%)
	55-64	489,970 (13.1%)	372,062 (75.9%)	321,432 (65.6%)
	65-74	380,547 (10.2%)	333,616 (87.7%)	291,021 (76.5%)
	75-84	197,625 (5.3%)	171,828 (86.9%)	149,258 (75.5%)
	85+	74,987 (2.0%)	62,301 (83.1%)	53,119 (70.8%)
Race				
	White	2,889,695 (77.5%)	1,391,492 (48.2%)	1,256,647 (43.5%)
	Black	330,151 (8.9%)	132,662 (40.2%)	115,849 (35.1%)
	Asian/PI	107,435 (2.9%)	78,717 (73.3%)	68,663 (63.9%)
	American Indian	399,986 (10.7%)	147,595 (36.9%)	120,559 (30.1%)
	Other	-	102,153	82,833
	Unknown	-	427,277	291,650
Ethnicity				
	Hispanic or Latino	403,212 (10.8%)	218,848 (54.3%)	187,570 (46.5%)
	Not Hispanic or Latino	3,324,055 (89.2%)	1,431,476 (43.1%)	1,317,455 (39.6%)
	Unknown	-	629,572	431,176

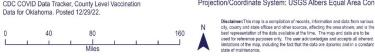
Note: Fully vaccinated refers to individuals (ages 5 years+) completing series after receiving either Pfizer and/or Moderna COVID-19 vaccines (both doses) and/or receiving single shot of J&J/Janssen Vaccine. Data Source: 1. Vintage 2020 bridged-race postcensal population estimates files contain estimates of the resident population of the United States as of April 1, 2010 - July 1, 2020 (based on the 2010 census). Released by the National Center for Health Statistics (NCHS) 2. Vaccination Reporting Specification (CVRS) Dataset - Oklahoma State Immunization Information System (OSIIS); Data reflect information entered as of 11:59PM 12/31/2022. \*Data does not include doses administered by federal entities in Oklahoma.

#### OKLAHOMA COVID-19 AT LEAST 1 DOSE COUNTY LEVEL VACCINE ADMINISTRATION FOR AGES 5+ AND 65+

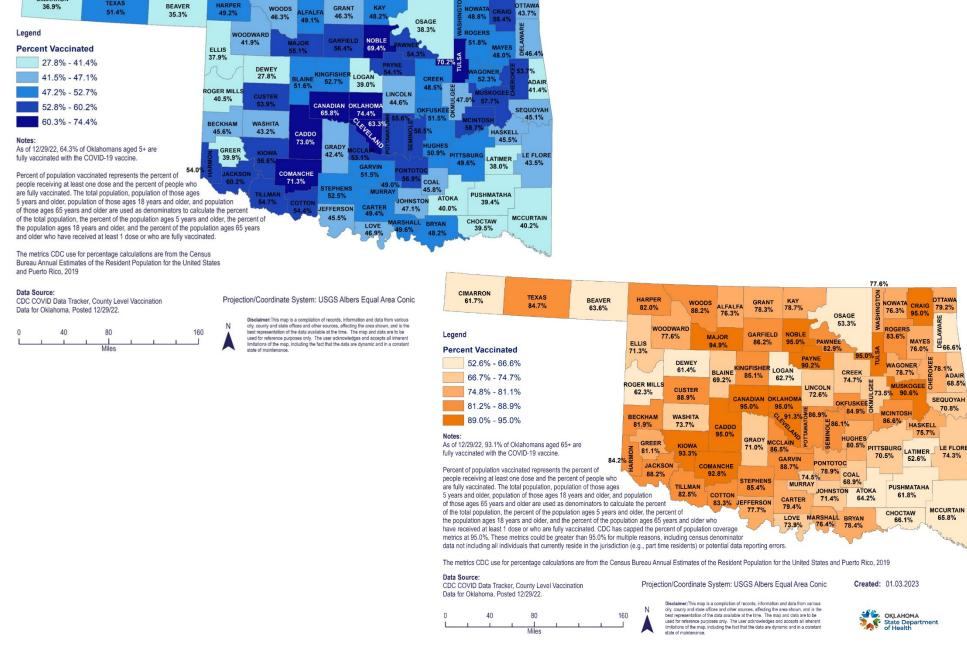








### OKLAHOMA COVID-19 FULLY VACCINATED COUNTY LEVEL VACCINE ADMINISTRATION FOR AGES 5+ AND 65+

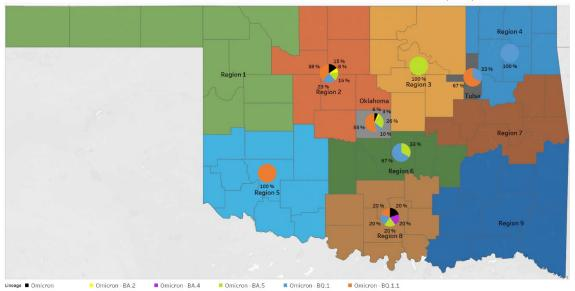


CIMARRON

TEXAS

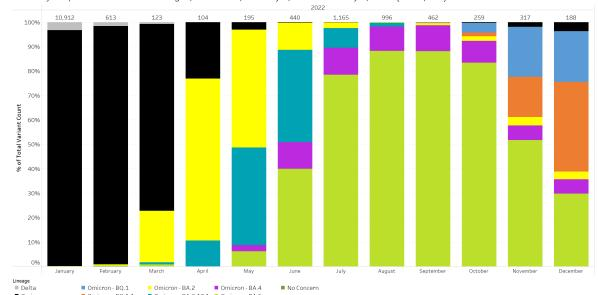
## **COVID-19 VARIANT STRAINS SEQUENCED\***

Variant Proportions by Region, Dates of Specimen Collection: December 7, 2022 - December 16, 2022, (N=62):



\*No results for sequenced specimens collected between 12/7-12/16 were available at the time of this report for Region 1, 7 and 9.



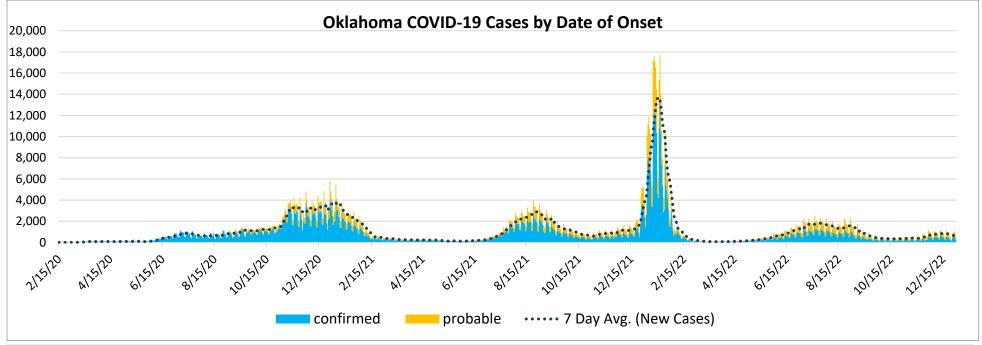


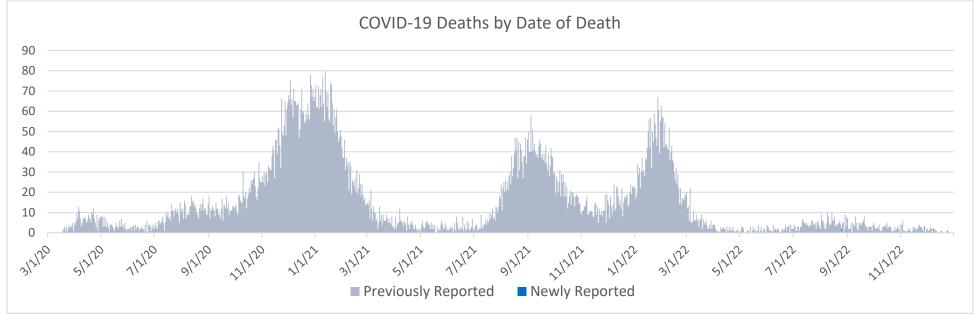
Note: Data presented represent samples sequenced by the Oklahoma Public Health Lab (PHL) or other Reference Labs that reported the results to the OSDH. The PHL sequences all samples which are received and that meet necessary sample collection and specimen quality requirements. As additional samples are sequenced, these percentages may change.

Note: The OSDH PHL has identified a handful of XBB, including XBB.1.5, a subvariant of Omicron. Since these sequences are considered subvariants being monitored rather than subvariants of concern, these sequences are included in the epidemiology report numbers under the broad Omicron variant category.

### **CASES AND DEATHS**

New cases (by date of onset) and new deaths (by date of death) of COVID-19 in Oklahoma, February 2020 – December 2022





Please note the different axes for new cases (top—from 0 to 20,000 for new cases) and new deaths (bottom—from 0 to 90 for new deaths). COVID-19 Weekly Epidemiology Report / December 25 - 31, 2022 / Updated January 4, 2023

## **DEMOGRAPHIC INFORMATION FOR 2022 CASES AS OF JANUARY 4, 2023**

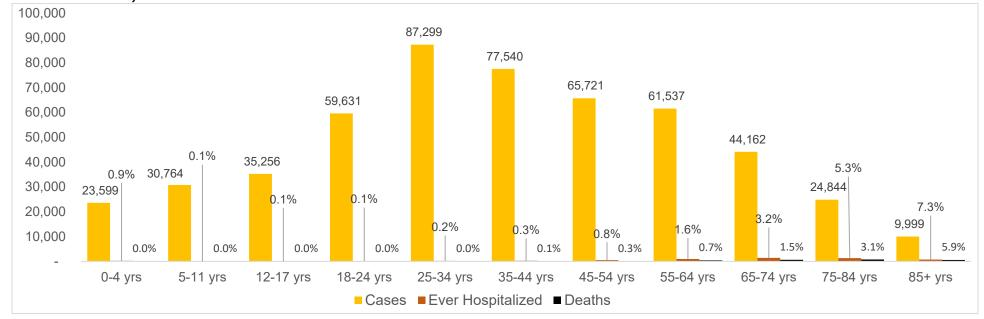
	Case			aths	2022 Incidence Rate <sup>2</sup>	2022 Mortality Rate <sup>2</sup>
		count (%) <sup>1</sup>		70 (70)		Mortality Rate
Oklahoma	520,4	520,442		669	13,073.9	67.0
Gender						
Male	225,355	(43.3)	1,477	(55.3)	11,432.5	74.9
Female	294,848	(56.7)	1,184	(44.4)	14,672.0	58.9
Unknown	239	(0.0)	8	(0.3)		
Age group						
Under 1- 4	23,599	(4.5)	4	(0.1)	9,308.7	1.6
5-11	30,764	(5.9)	1	(0.0)	8,169.5	0.3
12-17	35,256	(6.8)	1	(0.0)	10,900.6	0.3
18-24	59,631	(11.5)	5	(0.2)	15,611.3	1.3
25-34	87,299	(16.8)	24	(0.9)	16,017.1	4.4
35-44	77,540	(14.9)	68	(2.5)	15,325.7	13.4
45-54	65,721	(12.6)	167	(6.3)	14,566.6	37.0
55-64	61,537	(11.8)	404	(15.1)	12,559.3	82.5
65-74	44,162	(8.5)	647	(24.2)	11,604.9	170.0
75-84	24,844	(4.8)	762	(28.6)	12,571.3	385.6
85+	9,999	(1.9)	586	(22.0)	13,334.3	781.5
Unknown	90	(0.0)	0	(0.0)		
Race						
American Indian or Alaska Native	64,920	(12.5)	133	(5.0)	16,987.9	34.8
Asian or Pacific Islander	8,459	(1.6)	19	(0.7)	8,039.5	18.1
Black or African American	30,939	(5.9)	133	(5.0)	9,973.6	42.9
At Least 2 or More Races	23,451	(4.5)	91	(3.4)	9,110.4	35.4
White	261,544	(50.3)	1,682	(63.0)	8,939.2	57.5
Unknown/Other	131,129	(25.2)	611	(22.9)	•	
Ethnicity	,					
Hispanic or Latino	30,964	(5.9)	71	(2.7)	6,843.1	15.7
Not Hispanic or Latino	285,448	(54.8)	1,494	(56.0)	8,090.3	42.3
Unknown/Other/Missing	204,030	(39.2)	1,104	(41.4)	•	

<sup>1.</sup> Percentages may not add up to 100 due to rounding. 2. Rate per 100,000 population based on 2020 Census Population data.

# NEW CASES FOR WEEK OF DECEMBER 25-31, AND HOSPITALIZATIONS AND DEATHS OCCURRING IN THE PAST 90 DAYS

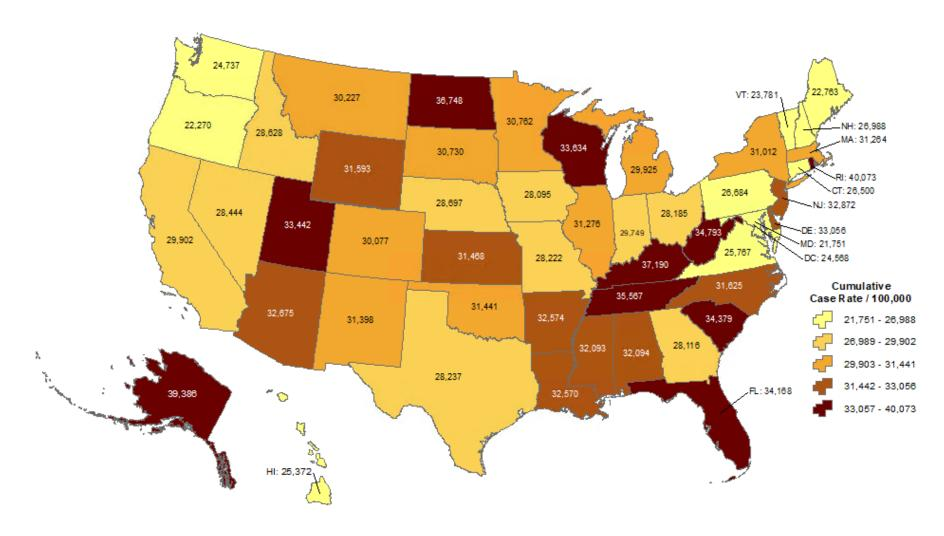
Age group	Percentage of Population Fully Vaccinated	New Cases (%)	Hospitalizations Admitted in the Past 90 Days (%)	Deaths Occurring in the Past 90 Days (%)
Under 1- 4	-	198 (4.4%)	26 (3.4%)	0 (0.0%)
5-11	15.3%	80 (1.8%)	3 (0.4%)	0 (0.0%)
12-17	37.0%	91 (2.0%)	3 (0.4%)	1 (0.7%)
18-24	43.2%	437 (9.7%)	7 (0.9%)	0 (0.0%)
25-34	44.6%	623 (13.8%)	13 (1.7%)	3 (2.0%)
35-44	52.6%	559 (12.4%)	30 (4.0%)	3 (2.0%)
45-54	58.4%	632 (14.0%)	45 (6.0%)	6 (4.1%)
55-64	65.6%	659 (14.6%)	100 (13.2%)	20 (13.5%)
65-74	76.5%	653 (14.5%)	193 (25.5%)	30 (20.3%)
75-84	75.5%	393 (8.7%)	210 (27.8%)	38 (25.7%)
85+	70.8%	177 (3.9%)	126 (16.7%)	47 (31.8%)
Unknown	-	0 (0.0%)	0 (0.0%)	0 (0.0%)

## 2022 CASES, PERCENT HOSPITALIZED AND DEATHS BY AGE GROUP



# OKLAHOMA IN COMPARISON Cumulative incidence of reported COVID-19 cases

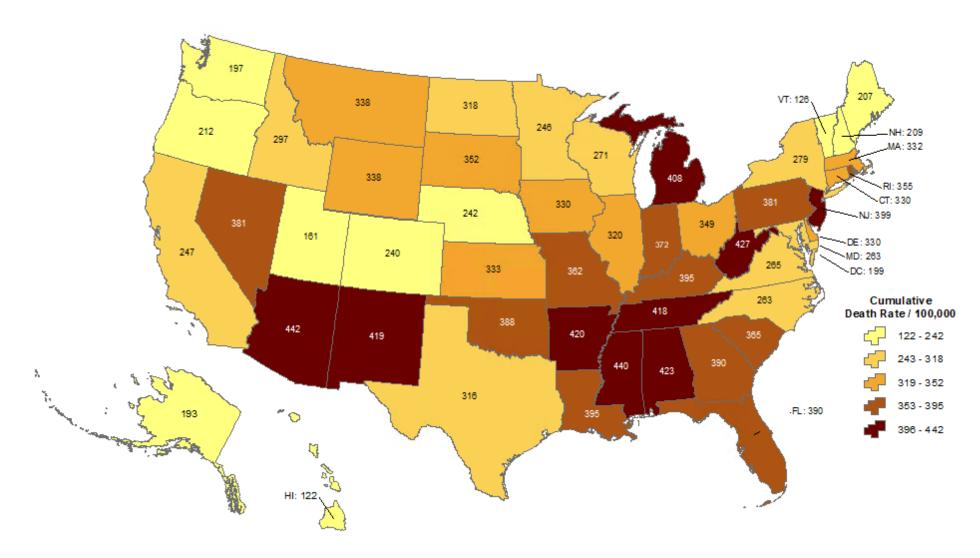
Oklahoma ranks **21** (out of all States and DC) in the cumulative incidence (per 100,000 persons) of reported COVID-19 cases in the US.



Data from CDC. Available at <a href="https://www.cdc.gov/covid-data-tracker/index.html">https://www.cdc.gov/covid-data-tracker/index.html</a> Data as of January 3, 2023.

## **Cumulative death rate of reported COVID-19 cases**

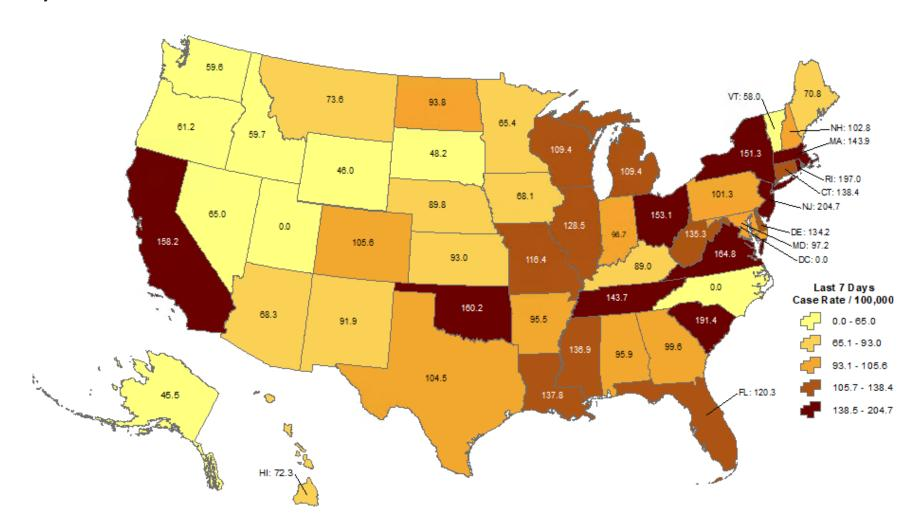
Oklahoma ranks 14 (out of all States and DC) in the cumulative death rate (per 100,000 persons) of reported COVID-19 cases in the US.



Data from CDC. Available at <a href="https://www.cdc.gov/covid-data-tracker/index.html">https://www.cdc.gov/covid-data-tracker/index.html</a> Data as of January 3, 2023.

## Cumulative incidence of reported COVID-19 cases in last 7 days

Oklahoma ranks **5** (out of all States and DC) in the cumulative incidence (per 100,000 persons) of reported COVID-19 cases in the last 7 days.

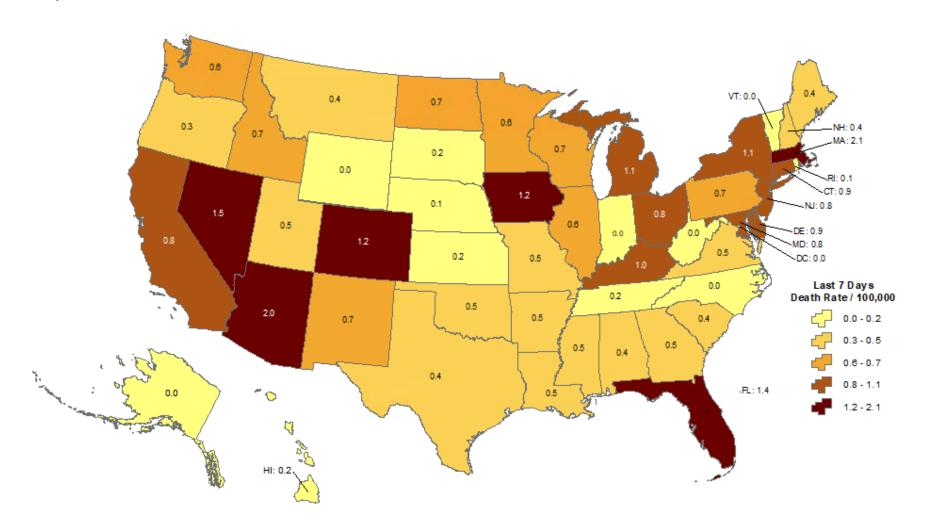


Data from CDC. Available at <a href="https://www.cdc.gov/covid-data-tracker/index.html">https://www.cdc.gov/covid-data-tracker/index.html</a> Data as of January 3, 2023.

NOTE: Totals per 100,000 people in the last 7 days are calculated as the 7-day moving average of new cases or deaths (January 3, 2023 + 6 preceding days divided by 7) per 100,000 people using the U.S. Census Bureau, 2019.

## Cumulative death rate of reported COVID-19 cases in last 7 days

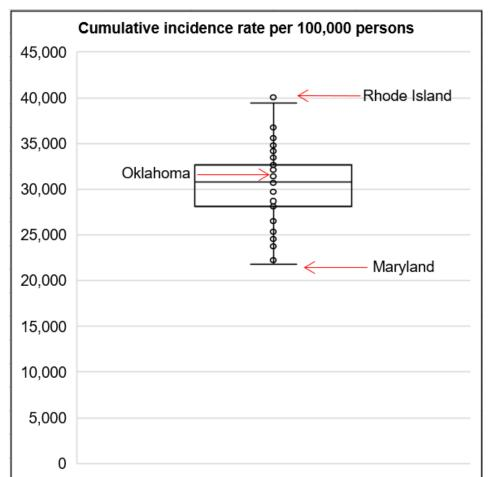
Oklahoma ranks **25** (out of all States and DC) in the cumulative death rate (per 100,000 persons) of reported COVID-19 cases in the last 7 days.

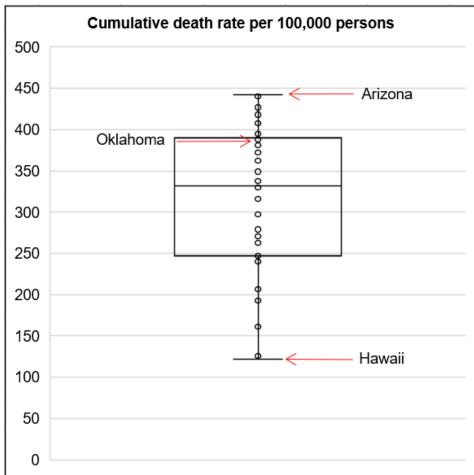


Data from CDC. Available at <a href="https://www.cdc.gov/covid-data-tracker/index.html">https://www.cdc.gov/covid-data-tracker/index.html</a>: Data as of January 3, 2023.

NOTE: Totals per 100,000 people in the last 7 days are calculated as the 7-day moving average of new cases or deaths (January 3, 2023 + 6 preceding days divided by 7) per 100,000 people using the U.S. Census Bureau, 2019.

## Cumulative incidence and cumulative death rate of reported COVID-19 cases





Interpretation: Oklahoma's cumulative incidence rate that is between the 50<sup>th</sup> and 75<sup>th</sup> percentile and a death rate that is just below the 75<sup>th</sup> percentile of the US.

Data from CDC. Available at <a href="https://www.cdc.gov/covid-data-tracker/index.html">https://www.cdc.gov/covid-data-tracker/index.html</a> Data as of January 3, 2023

## **OKLAHOMA EXCESS DEATH ANALYSIS**

- + indicates observed count above threshold
- Predicted number of deaths from all causes
- average expected number of deaths
- upper bound threshold for excess deaths

### Weekly number of deaths (from all causes)

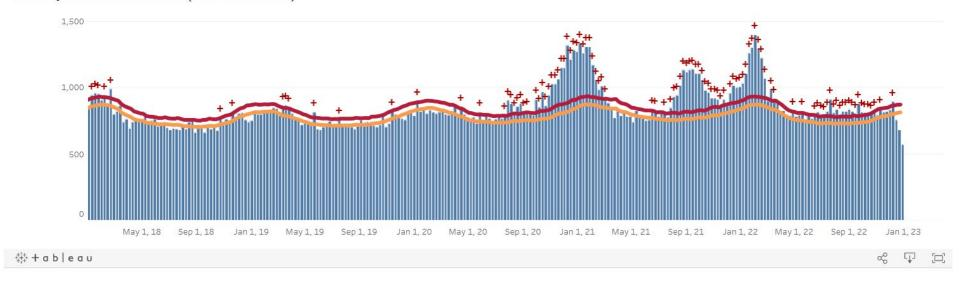


Figure notes: Contains data up to the week-ending date of December 24, 2022. Data in recent weeks are incomplete. Only 60% of the death records are submitted to NCHS within 10 days of the date of death, and completeness varies by jurisdiction.

Source: CDC, National Center for Health Statistics, <a href="https://www.cdc.gov/nchs/nvss/vsrr/covid19/excess\_deaths.htm#dashboard">https://www.cdc.gov/nchs/nvss/vsrr/covid19/excess\_deaths.htm#dashboard</a>, accessed January 4, 2023.

## COVID-19 LONG TERM CARE FACILITY CASES, Week Ending 12/18/22

Provider Name	County	Current Census	Resident Cases	Staff Cases
ACCEL AT CRYSTAL PARK	Oklahoma	49	0	0
ADA CARE CENTER	Pontotoc	47	0	0
AMBASSADOR MANOR NURSING CENTER	Tulsa	111	2	2
ANADARKO NURSING & REHAB	Caddo	63	0	0
ANTLERS MANOR	Pushmataha	30	0	0
ARBOR VILLAGE	Creek	70	0	0
ARTESIAN HOME	Murray	37	0	0
ASCENSION LIVING VIA CHRISTI VILLAGE PONCA CITY	Kay	43	0	0
ASPEN HEALTH AND REHAB	Tulsa	85	0	1
ATOKA MANOR	Atoka	39	6	2
AYERS NURSING HOME	Kiowa	71	2	1
BALLARD NURSING CENTER	Pontotoc	48	0	0
BAPTIST VILLAGE OF OKLAHOMA CITY	Oklahoma	93	3	2
BAPTIST VILLAGE OF OWASSO	Tulsa	61	0	0
BARNSDALL NURSING HOME	Osage	26*	0*	0*
BARTLESVILLE HEALTH AND REHABILITATION COMMUNITY	Washington	70	0	0
BEACON RIDGE	Creek	52	0	0
BEADLES NURSING HOME	Woods	48**	0**	4**
BEARE MANOR	Pittsburg	38	0	0
BEAVER COUNTY NURSING HOME	Beaver	36	0	1
BELL AVENUE NURSING CENTER	Beckham	39	0	0
BELLEVUE HEALTH & REHABILITATION CENTER	Oklahoma	152	8	6
BETTY ANN NURSING CENTER	Delaware	48	0	0
BINGER NURSING AND REHABILITATION	Caddo	33	0	0
BLUE RIVER HEALTHCARE, INC	Johnston	44	0	2
BOYCE MANOR NURSING HOME	Hughes	42	0	0
BRADFORD VILLAGE HEALTHCARE CENTER	Oklahoma	79	0	0
BRENTWOOD EXTENDED CARE & REHAB	Muskogee	47	0	0
BROADWAY LIVING CENTER	Cleveland	82	0	1
BROADWAY MANOR NURSING HOME	Muskogee	63	0	1
BROKEN ARROW NURSING HOME, INC	Tulsa	63	0	0
BROKEN BOW NURSING HOME	McCurtain	56	0	0
BROOKSIDE NURSING CENTER	Marshall	41	1	1
BROOKWOOD SKILLED NURSING AND THERAPY	Oklahoma	114	3	1
BURFORD MANOR	Murray	42	0	0
CALERA MANOR	Bryan	60	0	0
CALLAWAY NURSING HOME	Murray	44	0	0

Provider Name	County	Current Census	Resident Cases	Staff Cases
CAPITOL HILL SKILLED NURSING AND THERAPY	Oklahoma	49	0	0
CARNEGIE NURSING HOME, INC.	Caddo	30	0	0
CEARU MEDICAL RESORT	Tulsa	78	0	3
CEDAR CREST MANOR	Comanche	63	0	0
CEDARCREST CARE CENTER	Tulsa	60	0	0
CHANDLER THERAPY & LIVING CENTER LLC	Lincoln	38	0	1
CHECOTAH NURSING CENTER	McIntosh	37	0	0
CHEROKEE COUNTY NURSING CENTER	Cherokee	96	0	0
CHICKASHA NURSING CENTER, INC	Grady	29	0	0
CHOCTAW NATION NURSING HOME	Pushmataha	20	1	0
CIMARRON NURSING CENTER	Kingfisher	61	0	0
CIMARRON POINTE CARE CENTER	Creek	36	4	3
CLAREMORE SKILLED NURSING AND THERAPY	Rogers	77	1	3
CLEVELAND MANOR NURSING HOME	Pawnee	52	0	0
CLINTON THERAPY & LIVING CENTER	Custer	41	1	5
COLONIAL MANOR II	Harmon	37	2	1
COLONIAL MANOR NURSING HOME	Tulsa	55	0	0
COLONIAL PARK MANOR	Okfuskee	60	12	7
COLONIAL TERRACE CARE CENTER	Mayes	48	0	0
COMMUNITY HEALTH CARE OF GORE	Sequoyah	49	0	0
COMMUNITY HEALTH CENTER	Grant	30	0	0
CORDELL CHRISTIAN HOME	Washita	49	2	7
CORN HERITAGE VILLAGE AND REHAB	Washita	80*	0*	0*
CORN HERITAGE VILLAGE AND REHAB OF WEATHERFORD	Custer	64	1	1
COTTONWOOD CREEK SKILLED NURSING & THERAPY	Grady	70	10	6
COUNTRY CLUB CARE NURSING AND REHABILITATION	Stephens	51	0	0
COUNTRYSIDE ESTATES	Muskogee	68	0	0
COVENANT LIVING AT INVERNESS	Creek	26	0	0
COWETA MANOR NURSING HOME	Wagoner	72	0	0
CROSS TIMBERS NURSING AND REHABILITATION	Oklahoma	89	0	0
DR W F & MADA DUNAWAY MANOR	Texas	62	0	1
DRUMRIGHT NURSING HOME	Creek	44	0	0
EASTGATE VILLAGE RETIREMENT CENTER	Muskogee	78	0	0
EASTWOOD MANOR	Ottawa	35	10	0
EDMOND HEALTH CARE CENTER	Oklahoma	74	0	3
EL RENO POST-ACUTE REHABILITATION CENTER	Canadian	35	0	0
ELK CITY NURSING AND REHABILITATION CENTER	Beckham	54	3	1
ELK CROSSING	Stephens	76	0	0
ELMBROOK HOME	Carter	64	5	3

Provider Name	County	Current Census	Resident Cases	Staff Cases
ELMBROOK OF HUGO	Choctaw	52	0	0
ELMWOOD MANOR NURSING HOME	Seminole	37	1	1
EMERALD CARE CENTER CLAREMORE	Rogers	103	0	1
EMERALD CARE CENTER MIDWEST	Oklahoma	70	0	1
EMERALD CARE CENTER SOUTHWEST LLC	Oklahoma	70	0	0
EMERALD CARE CENTER TULSA	Tulsa	74	0	0
ENGLISH VILLAGE SKILLED NURSING AND THERAPY	Jackson	59	0	0
ENID SENIOR CARE	Garfield	56	0	0
EPWORTH VILLA HEALTH SERVICES	Oklahoma	63	2	3
EUFAULA MANOR NURSING AND REHABILITATION CENTER	McIntosh	58	0	0
FAIRFAX MANOR	Osage	24	0	0
FAIRMONT SKILLED NURSING AND THERAPY	Oklahoma	90	5	0
FAIRVIEW FELLOWSHIP HOME FOR SENIOR CITIZENS, INC	Major	57	8	5
FAMILY CARE CENTER OF KINGSTON	Marshall	35	0	0
FIRST SHAMROCK CARE CENTER	Kingfisher	40	0	0
FOREST HILLS CARE AND REHABILITATION CENTER	Tulsa	122	3	1
FORREST MANOR NURSING CENTER	Washington	65	0	0
FORT GIBSON NURSING HOME	Muskogee	39	1	1
FOUNTAIN VIEW MANOR, INC	Okmulgee	76	0	0
FOUR SEASONS REHABILITATION & CARE	Bryan	47	0	0
FRANCISCAN VILLA	Tulsa	94*	0*	0*
GARLAND ROAD NURSING & REHAB CENTER	Garfield	96	0	0
GLENHAVEN RETIREMENT VILLAGE	Grady	42	0	1
GLENWOOD SKILLED NURSING AND THERAPY	Tulsa	74	0	1
GOLDEN AGE NURSING HOME OF GUTHRIE, LLC	Logan	104	0	2
GOLDEN OAKS VILLAGE	Garfield	67	0	0
GRACE SKILLED AND NURSING THERAPY NORMAN	Cleveland	108	3	1
GRACE SKILLED NURSING AND THERAPY JENKS	Tulsa	105	24	11
GRACEWOOD HEALTH & REHAB	Tulsa	65	1	0
GRAN GRANS PLACE	Canadian	30	0	0
GRAND LAKE VILLA	Delaware	62	2	0
GREEN COUNTRY CARE CENTER	Tulsa	74	0	0
GREENBRIER NURSING HOME	Garfield	98	0	0
GREGSTON NURSING HOME, INC.	Stephens	56	0	1
GROVE NURSING CENTER	Delaware	47	0	0
HARRAH NURSING CENTER	Oklahoma	69	0	0
HASKELL CARE CENTER	Muskogee	33	0	0
HASKELL COUNTY NURSING CENTER, INC	Haskell	53	0	0
HEARTSWORTH CENTER FOR NURSING & REHABILITATION	Craig	69	1	0

Provider Name	County	Current Census	Resident Cases	Staff Cases
HEAVENER NURSING & REHAB	Le Flore	66	2	0
HENNESSEY NURSING & REHAB	Kingfisher	36	0	0
HENRYETTA COMMUNITY SKILLED HEALTHCARE & REHAB	Okmulgee	20	0	0
HENSLEY NURSING & REHAB	Beckham	37	0	0
HERITAGE AT BRANDON PLACE HEALTH & REHABILITATION	Oklahoma	75	0	0
HERITAGE HILLS LIVING & REHABILITATION CENTER	Pittsburg	59	0	0
HERITAGE MANOR	Oklahoma	54	0	0
HERITAGE PARK	Oklahoma	51	0	0
HERITAGE SKILLED NURSING AND THERAPY	Pottawatomie	54	2	1
HERITAGE VILLA NURSING CENTER	Washington	61	0	0
HERITAGE VILLAGE NURSING HOME	Hughes	60	0	0
HIGHER CALL NURSING CENTER	Ottawa	*	*	*
HIGHLAND PARK HEALTH CARE	Okmulgee	69	1	1
HILL NURSING HOME, INC.	McCurtain	41	0	0
HILLCREST MANOR NURSING CENTER	Kay	52	0	0
HOBART NURSING & REHABILITATION	Kiowa	37	24	3
HOLIDAY HEIGHTS HEALTHCARE	Cleveland	42	0	0
HOMESTEAD OF HUGO	Choctaw	49	1	1
IGNITE MEDICAL RESORT ADAMS PARC	Washington	53	0	0
IGNITE MEDICAL RESORT NORMAN, LLC	Cleveland	43	0	0
IGNITE MEDICAL RESORT OKC, LLC	Oklahoma	71	0	0
JAN FRANCES CARE CENTER	Pontotoc	44	0	0
KINGWOOD SKILLED NURSING AND THERAPY	Oklahoma	62	0	0
LAKE COUNTRY NURSING CENTER	Love	55	0	0
LAKELAND MANOR, INC	Carter	47*	0*	0*
LAKEVIEW NURSING & REHAB	McIntosh	49	0	0
LANDMARK OF MIDWEST CITY REHABILITATION AND NURSIN	Oklahoma	60	0	0
LANE NURSING & VENTILATOR CARE	Rogers	47	7	3
LATIMER NURSING HOME	Latimer	23	0	0
LEISURE VILLAGE HEALTH CARE CENTER	Tulsa	83	0	0
LEXINGTON NURSING HOME, INC.	Cleveland	37	1	0
LINDSAY NURSING & REHAB	Garvin	44	0	0
LINWOOD VILLAGE NURSING & RETIREMENT APTS	Payne	41	0	0
MAGNOLIA CREEK SKILLED NURSING AND THERAPY	Jackson	81	0	0
MANGUM SKILLED NURSING AND THERAPY	Greer	40	0	0
MAPLE HEALTHCARE AND REHAB	Ottawa	25	0	0
MAPLE LAWN NURSING AND REHABILITATION	Blaine	34	0	0
MAPLEWOOD CARE CENTER	Tulsa	73	0	0
MARLOW NURSING & REHAB	Stephens	26	0	0

Provider Name	County	Current Census	Resident Cases	Staff Cases
MCALESTER NURSING & REHAB	Pittsburg	46	2	0
MCLOUD NURSING CENTER	Pottawatomie	34	0	0
MCMAHON-TOMLINSON NURSING CENTER	Comanche	79	1	4
MEADOWBROOK NURSING CENTER	Mayes	29	0	0
MEADOWLAKE ESTATES	Cleveland	108	20	8
MEDICAL PARK WEST REHABILITATION & SKILLED CARE	Cleveland	97	0	0
MEDICALODGES DEWEY	Washington	37	0	0
MEEKER NURSING CENTER	Lincoln	35	1	0
MEMORIAL HEIGHTS NURSING CENTER	McCurtain	52	0	2
MEMORIAL NURSING CENTER	Tillman	16	0	0
MEMORY CARE CENTER AT EMERALD	Rogers	59*	0*	0*
MERIDIAN NURSING HOME	Stephens	31	0	0
MIAMI NURSING CENTER, LLC	Ottawa	61	0	0
MID-DEL SKILLED NURSING AND THERAPY	Oklahoma	46	3	5
MITCHELL MANOR	Pittsburg	63	1	2
MONROE MANOR	Delaware	41	0	0
MONTEREAU, INC	Tulsa	60	4	3
MONTEVISTA REHABILITATION AND SKILLED CARE	Comanche	78	0	1
MOORELAND HERITAGE MANOR	Woodward	27	0	0
MUSKOGEE NURSING CENTER	Muskogee	33	0	0
NEW HOPE RETIREMENT & CARE CENTER	Pittsburg	36	0	0
NOBLE HEALTH CARE CENTER	Cleveland	84	0	0
NORTH COUNTY CENTER FOR NURSING AND REHABILITATION	Tulsa	40	0	1
NORTH WINDS LIVING CENTER	Oklahoma	26	0	0
NORTHWEST NURSING CENTER	Oklahoma	55	7	1
NOWATA NURSING CENTER	Nowata	30	0	1
OAK HILLS LIVING CENTER	Oklahoma	105	0	0
OAKRIDGE NURSING CENTER	Bryan	53	5	0
OK VETERANS CENTER, TALIHINA	Latimer	44	4	5
OKEMAH CARE CENTER	Okfuskee	39	0	2
OKLAHOMA MEMORY CARE INSTITUTE	Tulsa	35	0	0
OSAGE NURSING HOME, LLC	Nowata	27	0	0
PARC PLACE MEDICAL RESORT	Oklahoma	46	0	1
PARK PLACE HEALTHCARE AND REHAB	Oklahoma	51	0	0
PARKHILL NORTH NURSING HOME	Mayes	31	0	0
PARKLAND MANOR LIVING CENTER	Lincoln	26	0	1
PAULS VALLEY CARE CENTER	Garvin	26	0	0
PERRY GREEN VALLEY NURSING CENTER, LLC	Noble	51	0	0
PLEASANT VALLEY HEALTH CARE CENTER	Muskogee	80	0	0

Provider Name	County	Current Census	Resident Cases	Staff Cases
POCOLA HEALTH AND REHAB	Le Flore	49*	0*	0*
PONCA CITY NURSING & REHABILITATION CENTER	Kay	81	0	1
PURCELL CARE CENTER	McClain	37	0	0
QUAIL RIDGE LIVING CENTER, INC	Delaware	70	0	0
RAINBOW HEALTH CARE COMMUNITY AND RAINBOW ASSISTED	Creek	69	0	0
RAINBOW TERRACE CARE CENTER	Okfuskee	*	0*	0*
RANCHWOOD NURSING CENTER	Canadian	113	0	1
RIVER OAKS SKILLED NURSING AND THERAPY	Canadian	74	0	0
RIVER VALLEY SKILLED NURSING AND THERAPY	Custer	63	0	1
RIVERSIDE HEALTH SERVICES	Le Flore	38	0	0
ROLLING HILLS CARE CENTER	Rogers	45	0	0
RUTH WILSON HURLEY MANOR	Coal	35	0	0
SAINT SIMEONS EPISCOPAL HOME	Tulsa	154*	0*	0*
SAND SPRINGS NURSING AND REHABILITATION	Tulsa	60	0	0
SEILING NURSING CENTER	Dewey	23	0	0
SEMINOLE CARE AND REHABILITATION CENTER	Seminole	83	0	0
SEMINOLE PIONEER NURSING HOME	Seminole	*	0*	0*
SENIOR SUITES HEALTHCARE	Tulsa	80*	0*	0*
SENIOR VILLAGE HEALTHCARE	McClain	38	0	0
SEQUOYAH EAST NURSING CENTER, LLC	Sequoyah	58*	0*	0*
SEQUOYAH MANOR, LLC	Sequoyah	58	0	0
SEQUOYAH POINTE LIVING CENTER	Tulsa	50	0	0
SEQUOYAH POINTE SKILLED NURSING AND THERAPY	Cherokee	51	0	1
SHADY REST CARE CENTER	Mayes	33	0	0
SHANOAN SPRINGS NURSING AND REHABILITATION	Grady	51	13	8
SHARE MEDICAL CENTER	Woods	32	0	1
SHATTUCK NURSING CENTER	Ellis	35	0	5
SHAWN MANOR NURSING HOME	Kay	29	0	0
SHAWNEE CARE CENTER	Pottawatomie	57	14	5
SHAWNEE COLONIAL ESTATES NURSING HOME	Pottawatomie	75	0	1
SHERWOOD MANOR NURSING HOME	Tulsa	60	2	2
SIENNA EXTENDED CARE & REHAB	Oklahoma	74	0	0
SKIATOOK NURSING HOME, LLC	Osage	35	2	5
SOUTH PARK EAST	Oklahoma	26	0	0
SOUTH POINTE REHABILITATION AND CARE CENTER	Oklahoma	170	0	0
SOUTHBROOK HEALTHCARE, INC	Carter	49	0	0
SOUTHERN HILLS REHABILITATION CENTER	Tulsa	67	0	0
SOUTHERN OAKS CARE CENTER	Pawnee	35	0	0
SOUTHERN POINTE LIVING CENTER	Bryan	34	0	0

Provider Name	County	Current Census	Resident Cases	Staff Cases
SPANISH COVE HOUSING AUTHORITY	Canadian	55	0	3
SPIRO NURSING HOME, INC.	Le Flore	53	0	0
ST. ANN'S SKILLED NURSING AND THERAPY	Oklahoma	98	0	1
STILLWATER CREEK SKILLED NURSING AND THERAPY	Payne	78	4	3
STILWELL NURSING AND REHAB	Adair	67	0	0
STROUD HEALTH CARE CENTER SOUTH	Lincoln	50	0	1
SUMMERS HEALTHCARE, LLC	Blaine	23	0	0
SUNSET ESTATES OF PURCELL	McClain	44	0	0
TALIHINA MANOR	Le Flore	29	0	0
TEMPLE MANOR NURSING HOME	Cotton	41	0	0
THE COMMONS	Garfield	85	4	4
THE COTTAGE EXTENDED CARE	Tulsa	83	0	0
THE GARDENS	Creek	47	0	0
THE GOLDEN RULE HOME	Pottawatomie	39	1	0
THE GRAND AT BETHANY SKILLED NURSING AND THERAPY	Oklahoma	91	0	0
THE HEALTH CENTER AT CONCORDIA	Oklahoma	25	1	0
THE HIGHLANDS AT OWASSO	Tulsa	85	0	0
THE KING'S DAUGHTERS & SONS NURSING HOME	Bryan	45	0	0
THE LAKES	Oklahoma	53	0	0
THE LIVING CENTER	Garfield	19	0	0
THE LODGE AT BROOKLINE	Oklahoma	58	0	0
THE OAKS HEALTHCARE CENTER	Le Flore	91	0	0
THE REGENCY SKILLED NURSING AND THERAPY	Pottawatomie	83	4	0
THE SPRINGS SKILLED NURSING AND THERAPY	Muskogee	95	0	0
THE TIMBERS SKILLED NURSING AND THERAPY	Oklahoma	94	1	0
THE VILLAGES AT SOUTHERN HILLS	Tulsa	106	1	1
THE WILSHIRE SKILLED NURSING AND THERAPY	Oklahoma	27	1	2
THE WOLFE LIVING CENTER AT SUMMIT RIDGE	Oklahoma	40*	0*	0*
THUNDER CARE AND REHABILITATION	Cleveland	71	0	0
TIDWELL LIVING CENTER	Latimer	33	0	0
TOWN OF VICI NURSING HOME	Dewey	35	0	0
TRINITY WOODS, INC.	Tulsa	61	0	0
TULSA NURSING CENTER	Tulsa	77	0	0
TUSCANY VILLAGE NURSING CENTER	Oklahoma	123	3	0
TUTTLE CARE CENTER	Grady	36	0	0
24TH PLACE	Cleveland	63	30	11
UNIVERSITY PARK SKILLED NURSING AND THERAPY MEMORY	Cherokee	71	12	2
UNIVERSITY VILLAGE RETIREMENT COMMUNITY	Tulsa	63	4	0
VIAN NURSING & REHAB, LLC	Sequoyah	53*	0*	0*

Provider Name	County	<b>Current Census</b>	Resident Cases	Staff Cases
VILLAGE HEALTH CARE CENTER	Tulsa	41	0	0
WAGONER HEALTH & REHAB	Wagoner	46	0	0
WALNUT GROVE LIVING CENTER	Pittsburg	52	0	0
WARR ACRES NURSING CENTER	Oklahoma	41	0	0
WASHITA VALLEY LIVING CENTER	Garvin	38*	0*	0*
WESTBROOK HEALTHCARE, INC	Jefferson	27	0	0
WESTERN SKILLED NURSING AND THERAPY	Harper	29	0	0
WESTHAVEN NURSING HOME	Payne	63	2	3
WEWOKA HEALTHCARE CENTER	Seminole	30	0	1
WILDEWOOD SKILLED NURSING AND THERAPY	Oklahoma	70	0	0
WILKINS HEALTH & REHABILITATION COMMUNITY	Stephens	103	3	1
WILLOW CREEK HEALTH CARE	Logan	50	0	1
WILLOW HAVEN NURSING HOME	Kay	35	0	0
WILLOW PARK HEALTH CARE CENTER	Comanche	78	6	2
WILSON NURSING CENTER	Carter	24	0	0
WINDRIDGE NURSING AND REHABILITATION CENTER	Ottawa	34	0	0
WINDSOR HILLS NURSING CENTER	Oklahoma	59	7	8
WOODLANDS SKILLED NURSING AND THERAPY	Okmulgee	48	0	0
WOODVIEW HOME, INC.	Carter	40	1	0
WOODWARD SKILLED NURSING AND THERAPY	Woodward	59	0	0
YORK MANOR NURSING HOME	Muskogee	41	1	3
ZARROW POINTE	Tulsa	58	0	0

Source: Data from COVID-19 Nursing Home Data Week ending 12/18/2022 Notes: \*Facility did not report data/had missing data for 1 or more weeks.

\*\*Facility did not pass quality assurance check.

Additional data can be found at <a href="https://data.cms.gov/covid-19/covid-19-nursing-home-data">https://data.cms.gov/covid-19/covid-19-nursing-home-data</a>

### **ACKNOWLEDGEMENT**

The weekly report is made by possible through the efforts of county and city public health and healthcare professionals.

.....

### **NOTES**

Every effort is made to ensure accuracy and the data is up-to-date for the time period reported.

## **DISCLAIMER**

The purpose of publishing aggregated statistical COVID-19 data through the OSDH Dashboard, the Executive Order Report, and the Weekly Epidemiology and Surveillance Report is to support the needs of the general public in receiving important and necessary information regarding the state of the health and safety of the citizens of Oklahoma. These resources may be used only for statistical purposes and may not be used in any way that would determine the identity of any reported cases.