OKLAHOMA COVID-19 WEEKLY REPORT

Weekly Epidemiology and Surveillance Report December 18 - 24, 2022



PURPOSE To provide up-to-date weekly epidemiological data on COVID-19 in Oklahoma.

WEEKLY SUMMARY FOR DECEMBER 18-24, 2022

Cases ¹	
Previously Reported Cases	1,244,121
New Cases week of December 18 - 24, 2022	4,259
Total Cumulative Cases	1,250,013
Deaths	
Previously Reported Deaths	15,374
Newly Reported Deaths	20
Total Deaths	15,394

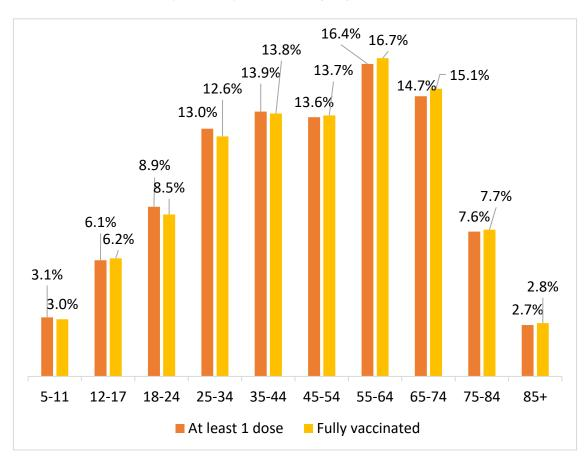
^{1.} Weekly case total is based on the number of cases with a symptom onset/specimen collection date in the given time frame. The cumulative total includes new cases as well as older cases identified as a result of delayed reported.

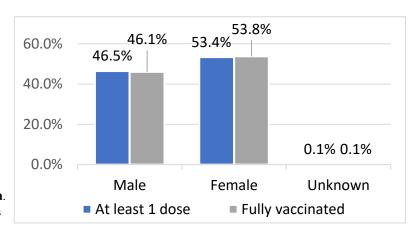
COVID- 19 VACCINE DATA BY TOTAL AND KEY METRICS¹

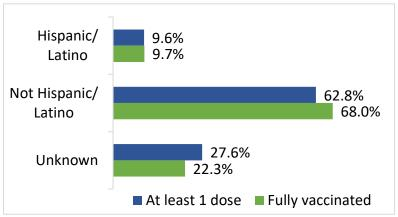
	Dec 18 – Dec 24	Total Number
Doses Administered	12,533	5,430,853
At least 1 dose ²	531	2,279,403
Fully vaccinated ³	478	1,935,757

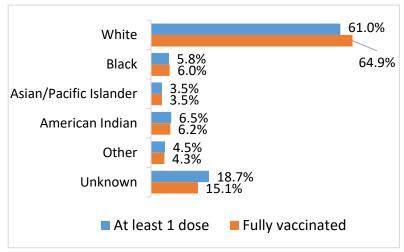
1. Doses administered amount does not include doses administered by federal entities in Oklahoma.

- 2. At least one does refers to individuals (ages 5 years+) receiving Pfizer and Moderna COVID-19 vaccines and/or receiving single shot of J&J/Janssen Vaccine.
- 3. Fully vaccinated refers to individuals (ages 5 years+) fully vaccinated after receiving either Pfizer and/or Moderna COVID-19 vaccines (both doses) and/or receiving single shot of J&J/Janssen Vaccine.





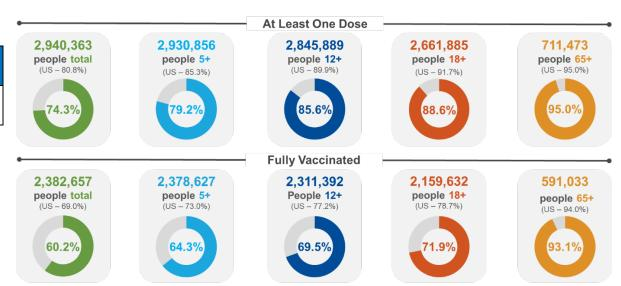




COVID-19 VACCINATIONS IN OKLAHOMA - FEDERAL AND STATE, AS OF DECEMBER 22, 2022

	Count*	Adult Rate per 100K
Total Doses Administered	6,659,204	203,277

^{*}Includes state and federal administered doses.



Percent of 5+ Population with At Least 1 Dose-Oklahoma Counties

County	At Least 1 Dose (%)	County	At Least 1 Dose (%)	County	At Least 1 Dose (%)	County	At Least 1 Dose (%)	County	At Least 1 Dose (%)
Adair	60.7%	Cotton	64.3%	Jackson	70.1%	McIntosh	67.3%	Roger Mills	45.4%
Alfalfa	55.4%	Craig	72.9%	Jefferson	54.3%	Murray	57.2%	Rogers	60.8%
Atoka	45.5%	Creek	56.3%	Johnston	56.2%	Muskogee	73.2%	Seminole	69.5%
Beaver	42.5%	Custer	62.9%	Kay	56.9%	Noble	80.4%	Sequoyah	59.3%
Beckham	52.5%	Delaware	59.3%	Kingfisher	60.3%	Nowata	63.5%	Stephens	62.9%
Blaine	59.7%	Dewey	31.4%	Kiowa	65.1%	Okfuskee	57.9%	Texas	63.0%
Bryan	57.8%	Ellis	43.5%	Latimer	43.2%	Oklahoma	93.0%	Tillman	64.6%
Caddo	84.4%	Garfield	66.3%	LeFlore	51.4%	Okmulgee	54.0%	Tulsa	85.7%
Canadian	80.8%	Garvin	60.2%	Lincoln	53.1%	Osage	46.0%	Wagoner	62.5%
Carter	60.7%	Grady	51.5%	Logan	46.6%	Ottawa	53.2%	Washington	63.1%
Cherokee	73.1%	Grant	53.7%	Love	57.8%	Pawnee	64.1%	Washita	50.8%
Choctaw	46.5%	Greer	45.6%	Major	61.3%	Payne	65.6%	Woods	53.6%
Cimarron	45.0%	Harmon	63.5%	Marshall	61.5%	Pittsburg	59.3%	Woodward	48.1%
Cleveland	79.1%	Harper	55.1%	Mayes	59.2%	Pontotoc	69.6%		
Coal	52.1%	Haskell	52.9%	McClain	63.7%	Pottawatomie	68.4%		
Comanche	84.4%	Hughes	59.4%	McCurtain	48.5%	Pushmataha	44.7%		

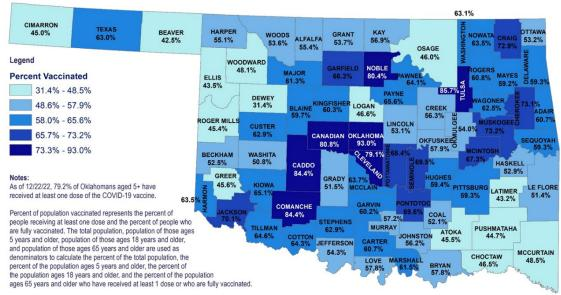
Source: CDC COVID Data Tracker - COVID-19 Vaccinations in the United States and COVID-19 Integrated County View. Posted: 12/22/2022.

STATE ADMINISTERED COVID- 19 VACCINATION DEMOGRAPHICS*

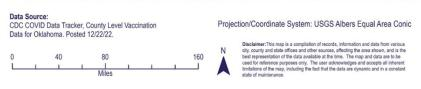
		Total Population ≥5 years of age	People who received at least 1 dose	People who are fully vaccinated
Oklahoma		3,727,267	2,279,403 (61.2%)	1,935,757 (51.9%)
Gender				
	Male	1,841,326 (49.4%)	1,060,226 (57.6%)	892,617 (48.5%)
	Female	1,885,941 (50.6%)	1,216,099 (64.5%)	1,041,187 (55.2%)
	Unknown		3,078	1,953
Age group				
	5-11	376,571 (10.1%)	70,806 (18.8%)	57,584 (15.3%)
	12-17	323,433 (8.7%)	138,560 (42.8%)	119,594 (37.0%)
	18-24	381,974 (10.2%)	201,549 (52.8%)	164,776 (43.1%)
	25-34	545,036 (14.6%)	294,808 (54.1%)	243,115 (44.6%)
	35-44	505,948 (13.6%)	315,782 (62.4%)	266,300 (52.6%)
	45-54	451,176 (12.1%)	308,923 (68.5%)	263,526 (58.4%)
	55-64	489,970 (13.1%)	372,020 (75.9%)	321,385 (65.6%)
	65-74	380,547 (10.2%)	333,593 (87.7%)	291,002 (76.5%)
	75-84	197,625 (5.3%)	171,818 (86.9%)	149,247 (75.5%)
	85+	74,987 (2.0%)	62,296 (83.1%)	53,112 (70.8%)
Race				
	White	2,889,695 (77.5%)	1,391,262 (48.1%)	1,256,443 (43.5%)
	Black	330,151 (8.9%)	132,619 (40.2%)	115,806 (35.1%)
	Asian/PI	107,435 (2.9%)	78,694 (73.2%)	68,638 (63.9%)
	American Indian	399,986 (10.7%)	147,531 (36.9%)	120,489 (30.1%)
	Other	-	102,133	82,813
	Unknown	-	427,164	291,568
Ethnicity				
	Hispanic or Latino	403,212 (10.8%)	218,780 (54.3%)	187,510 (46.5%)
	Not Hispanic or Latino	3,324,055 (89.2%)	1,431,191 (43.1%)	1,317,183 (39.6%)
	Unknown	-	629,432	431,064

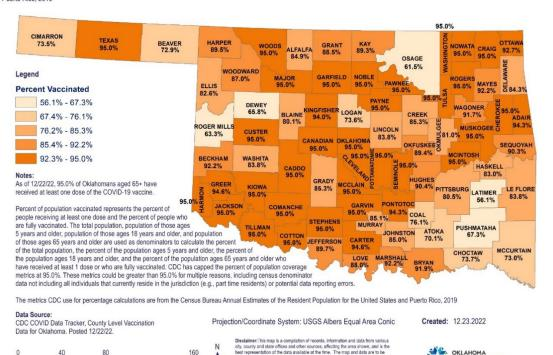
Note: Fully vaccinated refers to individuals (ages 5 years+) completing series after receiving either Pfizer and/or Moderna COVID-19 vaccines (both doses) and/or receiving single shot of J&J/Janssen Vaccine. Data Source: 1. Vintage 2020 bridged-race postcensal population estimates files contain estimates of the resident population of the United States as of April 1, 2010 - July 1, 2020 (based on the 2010 census). Released by the National Center for Health Statistics (NCHS) 2. Vaccination Reporting Specification (CVRS) Dataset - Oklahoma State Immunization Information System (OSIIS); Data reflect information entered as of 11:59PM 12/24/2022. *Data does not include doses administered by federal entities in Oklahoma.

OKLAHOMA COVID-19 AT LEAST 1 DOSE COUNTY LEVEL VACCINE ADMINISTRATION FOR AGES 5+ AND 65+



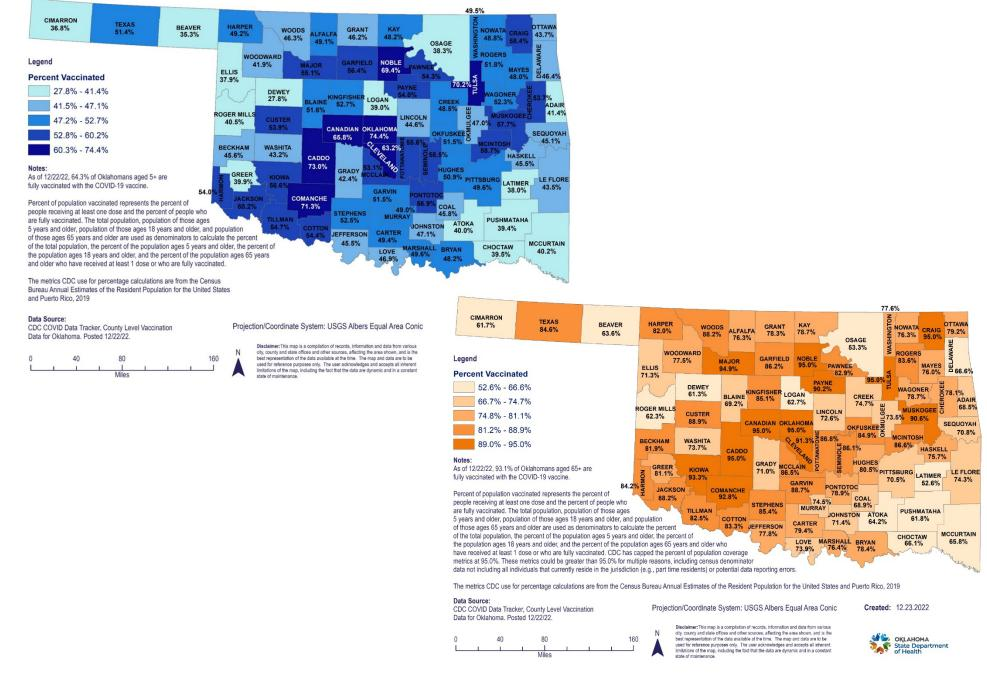
The metrics CDC use for percentage calculations are from the Census Bureau Annual Estimates of the Resident Population for the United States and Puerto Rico, 2019





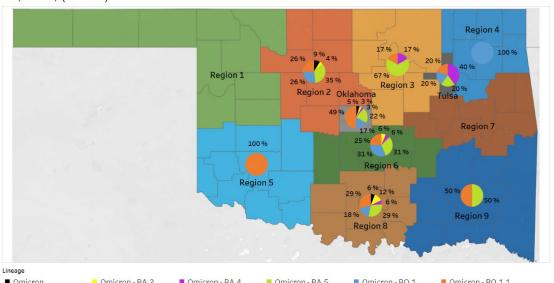
used for reference purposes only. The user acknowledges and accepts all inherent limitations of the map, including the fact that the data are dynamic and in a constant state of maintenance.

OKLAHOMA COVID-19 FULLY VACCINATED COUNTY LEVEL VACCINE ADMINISTRATION FOR AGES 5+ AND 65+



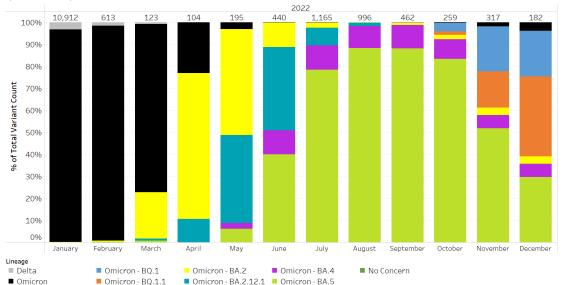
COVID-19 VARIANT STRAINS SEQUENCED*

Variant Proportions by Region, Dates of Specimen Collection: December 2, 2022 - December 11, 2022, (N=141):



*No results for sequenced specimens collected between 12/2-12/11 were available at the time of this report for Region 1 and 7.

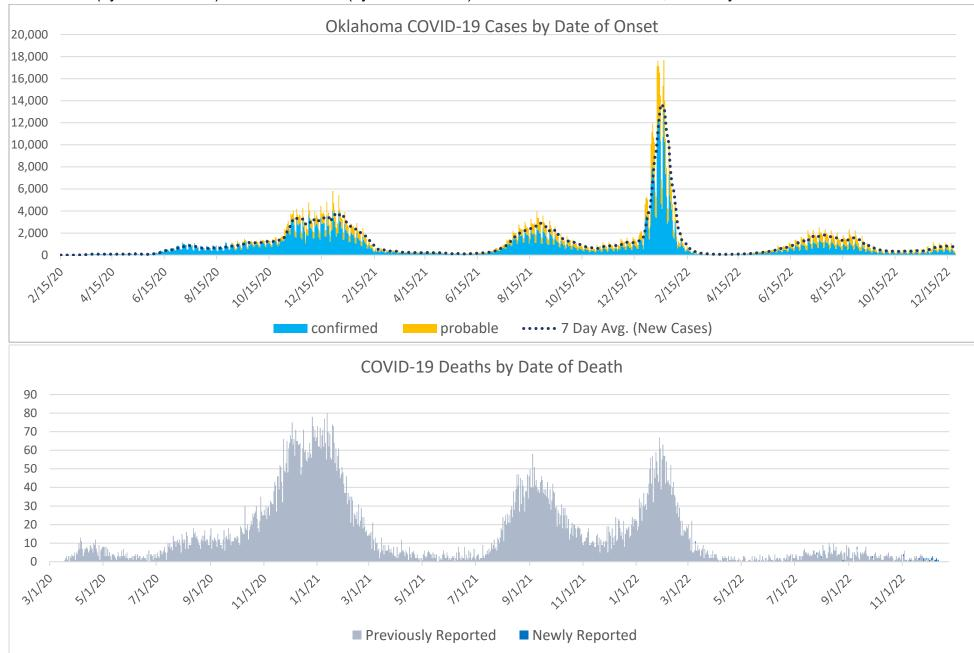
Monthly Proportion of Variant Lineages, Oklahoma, January 1, 2022 - December 28, 2022 (N=15,768)



Note: Data presented represent samples sequenced by the Oklahoma Public Health Lab (PHL) or other Reference Labs that reported the results to the OSDH. The PHL sequences all samples which are received and that meet necessary sample collection and specimen quality requirements. As additional samples are sequenced, these percentages may change.

CASES AND DEATHS

New cases (by date of onset) and new deaths (by date of death) of COVID-19 in Oklahoma, February 2020 – December 2022



Please note the different axes for new cases (top—from 0 to 20,000 for new cases) and new deaths (bottom—from 0 to 90 for new deaths).

DEMOGRAPHIC INFORMATION FOR 2022 CASES AS OF DECEMBER 28, 2022

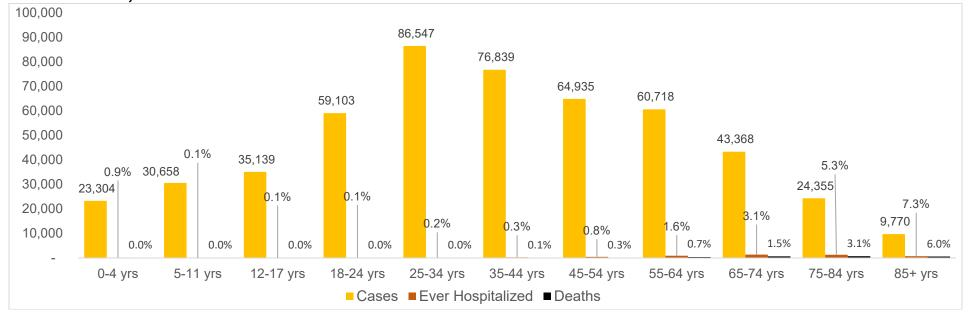
	Case			aths	2022 Incidence Rate ²	2022 Mortality Pate	
	count (%) ¹		count (%) ¹			Mortality Rate	
Oklahoma	514,8	26	2,664		12,932.8	66.9	
Gender							
Male	223,077	(43.3)	1,475	(55.4)	11,316.9	74.8	
Female	291,524	(56.6)	1,181	(44.3)	14,506.6	58.8	
Unknown	225	(0.0)	8	(0.3)			
Age group							
Under 1- 4	23,304	(4.5)	4	(0.2)	9,192.3	1.6	
5-11	30,658	(6.0)	1	(0.0)	8,141.4	0.3	
12-17	35,139	(6.8)	1	(0.0)	10,864.4	0.3	
18-24	59,103	(11.5)	5	(0.2)	15,473.0	1.3	
25-34	86,547	(16.8)	24	(0.9)	15,879.1	4.4	
35-44	76,839	(14.9)	68	(2.6)	15,187.1	13.4	
45-54	64,935	(12.6)	167	(6.3)	14,392.4	37.0	
55-64	60,718	(11.8)	403	(15.1)	12,392.2	82.2	
65-74	43,368	(8.4)	647	(24.3)	11,396.2	170.0	
75-84	24,355	(4.7)	761	(28.6)	12,323.8	385.1	
85+	9,770	(1.9)	583	(21.9)	13,028.9	777.5	
Unknown	90	(0.0)	0	(0.0)			
Race							
American Indian or Alaska Native	64,032	(12.4)	133	(5.0)	16,755.5	34.8	
Asian or Pacific Islander	8,389	(1.6)	19	(0.7)	7,973.0	18.1	
Black or African American	30,597	(5.9)	133	(5.0)	9,863.4	42.9	
At Least 2 or More Races	23,203	(4.5)	90	(3.4)	9,014.1	35.0	
White	258,169	(50.1)	1,679	(63.0)	8,823.9	57.4	
Unknown/Other	130,436	(25.3)	610	(22.9)			
Ethnicity		-					
Hispanic or Latino	30,668	(6.0)	71	(2.7)	6,777.7	15.7	
Not Hispanic or Latino	281,837	(54.7)	1,490	(55.9)	7,987.9	42.2	
Unknown/Other/Missing	202,321	(39.3)	1,103	(41.4)			

^{1.} Percentages may not add up to 100 due to rounding. 2. Rate per 100,000 population based on 2020 Census Population data.

NEW CASES FOR WEEK OF DECEMBER 18-24, AND HOSPITALIZATIONS AND DEATHS OCCURRING IN THE PAST 90 DAYS

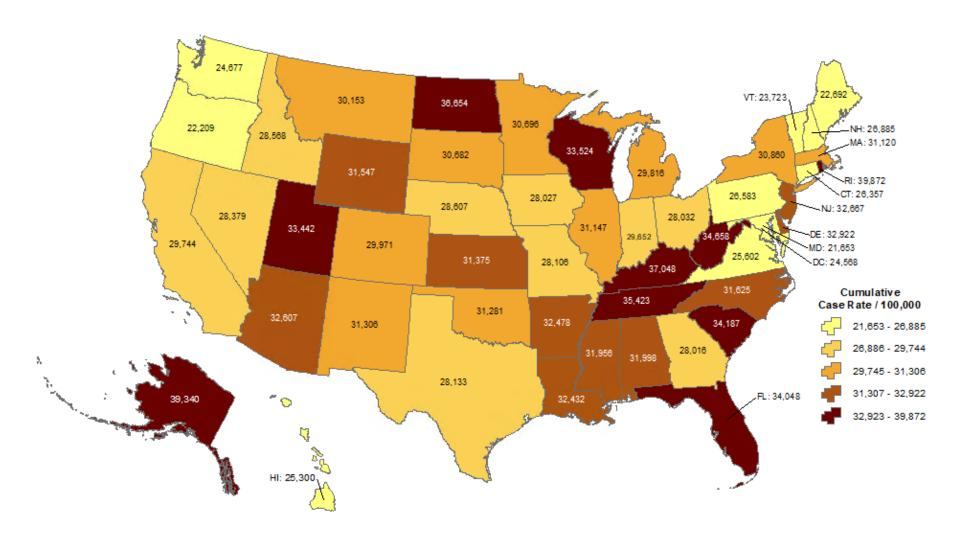
Age group	Percentage of Population Fully Vaccinated	New Cases (%)	Hospitalizations Admitted in the Past 90 Days (%)	Deaths Occurring in the Past 90 Days (%)
Under 1- 4	-	202 (4.7%)	21 (3.1%)	0 (0.0%)
5-11	15.3%	107 (2.5%)	3 (0.4%)	0 (0.0%)
12-17	37.0%	110 (2.6%)	3 (0.4%)	1 (0.6%)
18-24	43.1%	359 (8.4%)	7 (1.0%)	0 (0.0%)
25-34	44.6%	620 (14.6%)	11 (1.6%)	3 (1.8%)
35-44	52.6%	558 (13.1%)	28 (4.1%)	3 (1.8%)
45-54	58.4%	567 (13.3%)	41 (6.0%)	6 (3.6%)
55-64	65.6%	593 (13.9%)	85 (12.4%)	24 (14.5%)
65-74	76.5%	595 (14.0%)	172 (25.0%)	35 (21.1%)
75-84	75.5%	389 (9.1%)	197 (28.6%)	44 (26.5%)
85+	70.8%	159 (3.7%)	120 (17.4%)	50 (30.1%)
Unknown	-	0 (0.0%)	0 (0.0%)	0 (0.0%)

2022 CASES, PERCENT HOSPITALIZED AND DEATHS BY AGE GROUP



OKLAHOMA IN COMPARISON Cumulative incidence of reported COVID-19 cases

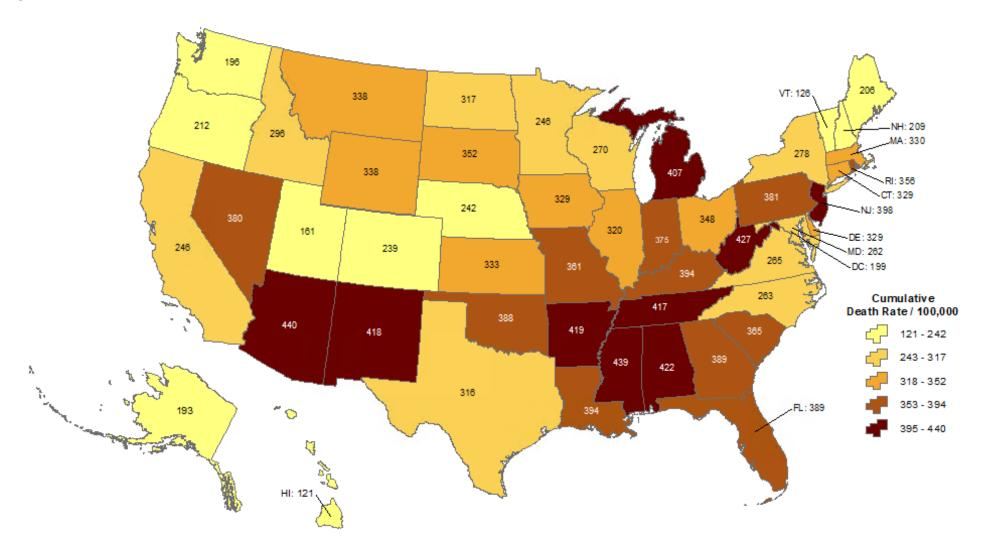
Oklahoma ranks **22** (out of all States and DC) in the cumulative incidence (per 100,000 persons) of reported COVID-19 cases in the US.



Data from CDC. Available at https://www.cdc.gov/covid-data-tracker/index.html Data as of December 27, 2022.

Cumulative death rate of reported COVID-19 cases

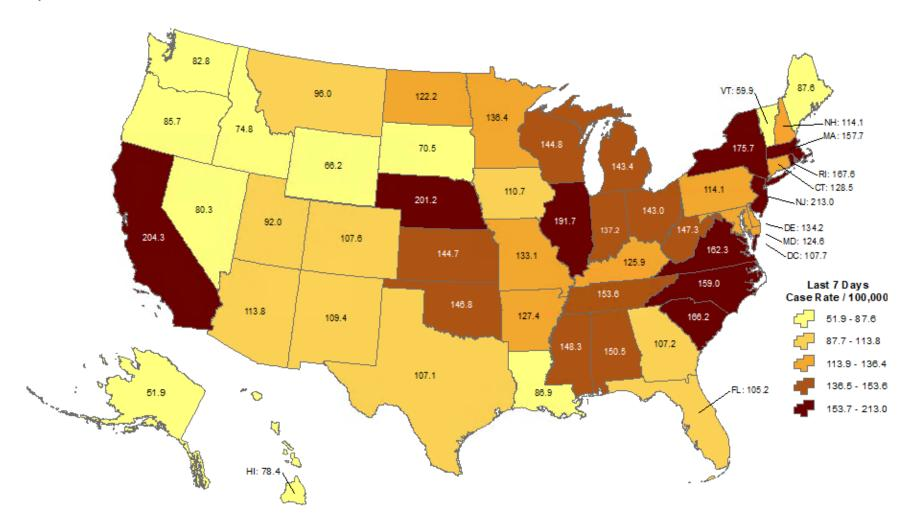
Oklahoma ranks 14 (out of all States and DC) in the cumulative death rate (per 100,000 persons) of reported COVID-19 cases in the US.



Data from CDC. Available at https://www.cdc.gov/covid-data-tracker/index.html Data as of December 27, 2022.

Cumulative incidence of reported COVID-19 cases in last 7 days

Oklahoma ranks 15 (out of all States and DC) in the cumulative incidence (per 100,000 persons) of reported COVID-19 cases in the last 7 days.

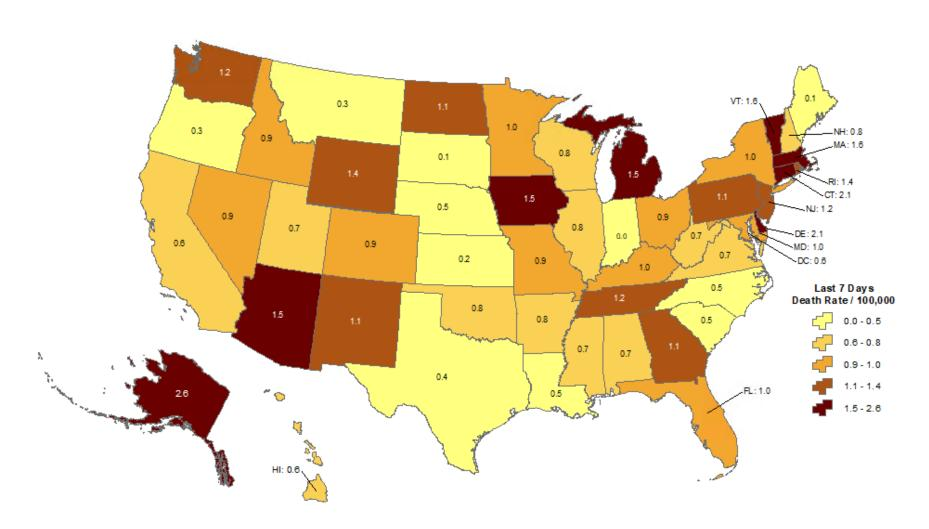


Data from CDC. Available at https://www.cdc.gov/covid-data-tracker/index.html Data as of December 27, 2022.

NOTE: Totals per 100,000 people in the last 7 days are calculated as the 7-day moving average of new cases or deaths (December 27, 2022 + 6 preceding days divided by 7) per 100,000 people using the U.S. Census Bureau, 2019.

Cumulative death rate of reported COVID-19 cases in last 7 days

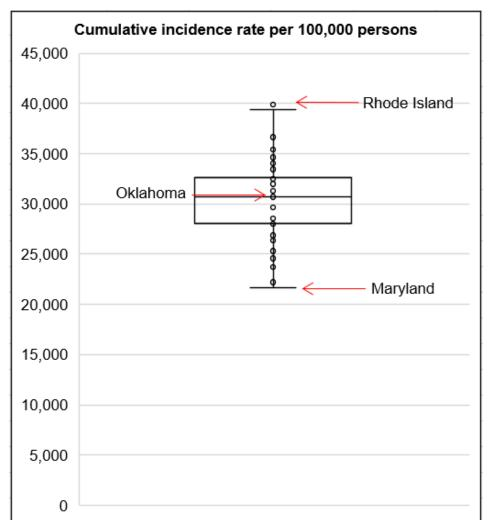
Oklahoma ranks **29** (out of all States and DC) in the cumulative death rate (per 100,000 persons) of reported COVID-19 cases in the last 7 days.

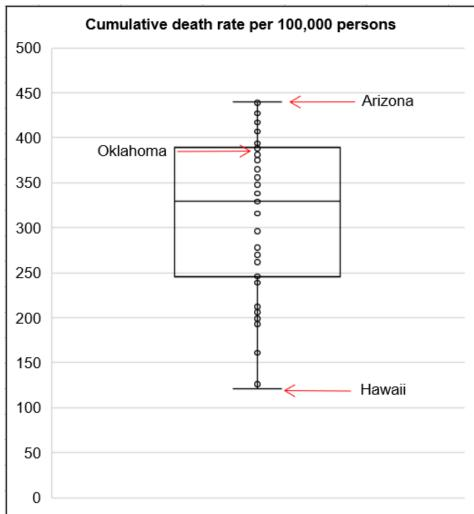


Data from CDC. Available at https://www.cdc.gov/covid-data-tracker/index.html: Data as of December 27, 2022.

NOTE: Totals per 100,000 people in the last 7 days are calculated as the 7-day moving average of new cases or deaths (December 27, 2022 + 6 preceding days divided by 7) per 100,000 people using the U.S. Census Bureau, 2019.

Cumulative incidence and cumulative death rate of reported COVID-19 cases





Interpretation: Oklahoma's cumulative incidence rate that is **near the 50**th **percentile** and a death rate that is just below the **75**th **percentile** of the US.

Data from CDC. Available at https://www.cdc.gov/covid-data-tracker/index.html Data as of December 27, 2022

......

OKLAHOMA EXCESS DEATH ANALYSIS

- + indicates observed count above threshold
- Predicted number of deaths from all causes
- average expected number of deaths
- upper bound threshold for excess deaths

Weekly number of deaths (from all causes)

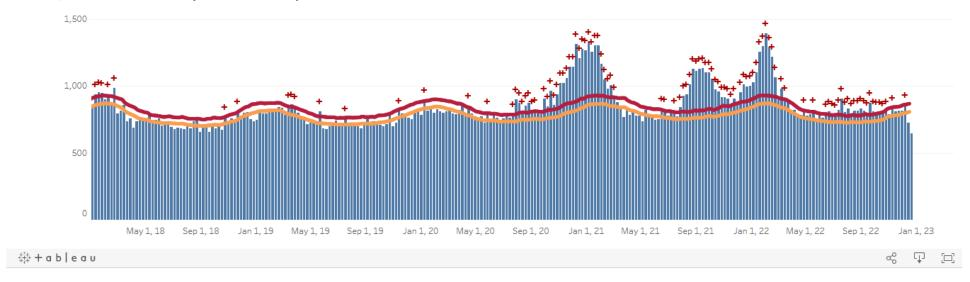


Figure notes: Contains data up to the week-ending date of December 17, 2022. Data in recent weeks are incomplete. Only 60% of the death records are submitted to NCHS within 10 days of the date of death, and completeness varies by jurisdiction.

Source: CDC, National Center for Health Statistics, https://www.cdc.gov/nchs/nvss/vsrr/covid19/excess_deaths.htm#dashboard, accessed December 28, 2022.

COVID-19 LONG TERM CARE FACILITY CASES, Week Ending 12/11/22

Provider Name	County	Current Census	Resident Cases	Staff Cases
ACCEL AT CRYSTAL PARK	Oklahoma	42	0	0
ADA CARE CENTER	Pontotoc	46	0	0
AMBASSADOR MANOR NURSING CENTER	Tulsa	111	0	0
ANADARKO NURSING & REHAB	Caddo	65	0	0
ANTLERS MANOR	Pushmataha	29	0	0
ARBOR VILLAGE	Creek	68	2	0
ARTESIAN HOME	Murray	38	0	0
ASCENSION LIVING VIA CHRISTI VILLAGE PONCA CITY	Kay	39	0	0
ASPEN HEALTH AND REHAB	Tulsa	87	2	1
ATOKA MANOR	Atoka	38	0	0
AYERS NURSING HOME	Kiowa	70	1	5
BALLARD NURSING CENTER	Pontotoc	43	0	0
BAPTIST VILLAGE OF OKLAHOMA CITY	Oklahoma	92	1	1
BAPTIST VILLAGE OF OWASSO	Tulsa	62	0	0
BARNSDALL NURSING HOME	Osage	26*	0*	0*
BARTLESVILLE HEALTH AND REHABILITATION COMMUNITY	Washington	69	0	1
BEACON RIDGE	Creek	52	0	0
BEADLES NURSING HOME	Woods	49	0	6
BEARE MANOR	Pittsburg	36	1	0
BEAVER COUNTY NURSING HOME	Beaver	34	0	3
BELL AVENUE NURSING CENTER	Beckham	39	0	0
BELLEVUE HEALTH & REHABILITATION CENTER	Oklahoma	148	8	3
BETTY ANN NURSING CENTER	Delaware	49	0	0
BINGER NURSING AND REHABILITATION	Caddo	33	0	0
BLUE RIVER HEALTHCARE, INC	Johnston	44	0	0
BOYCE MANOR NURSING HOME	Hughes	43	0	0
BRADFORD VILLAGE HEALTHCARE CENTER	Oklahoma	80	0	0
BRENTWOOD EXTENDED CARE & REHAB	Muskogee	47	0	0
BROADWAY LIVING CENTER	Cleveland	82	0	0
BROADWAY MANOR NURSING HOME	Muskogee	62	7	5
BROKEN ARROW NURSING HOME, INC	Tulsa	60	0	0
BROKEN BOW NURSING HOME	McCurtain	54	0	0
BROOKSIDE NURSING CENTER	Marshall	40	0	0
BROOKWOOD SKILLED NURSING AND THERAPY	Oklahoma	120	0	0
BURFORD MANOR	Murray	22*	0*	0*
CALERA MANOR	Bryan	60	0	0
CALLAWAY NURSING HOME	Murray	44	0	3

Provider Name	County	Current Census	Resident Cases	Staff Cases
CAPITOL HILL SKILLED NURSING AND THERAPY	Oklahoma	45	0	0
CARNEGIE NURSING HOME, INC.	Caddo	30	0	0
CEARU MEDICAL RESORT	Tulsa	79	2	0
CEDAR CREST MANOR	Comanche	62	1	0
CEDARCREST CARE CENTER	Tulsa	60	0	1
CHANDLER THERAPY & LIVING CENTER LLC	Lincoln	38	0	1
CHECOTAH NURSING CENTER	McIntosh	39*	0*	0*
CHEROKEE COUNTY NURSING CENTER	Cherokee	96	0	0
CHICKASHA NURSING CENTER, INC	Grady	27	0	0
CHOCTAW NATION NURSING HOME	Pushmataha	20	5	2
CIMARRON NURSING CENTER	Kingfisher	63	0	0
CIMARRON POINTE CARE CENTER	Creek	34	0	1
CLAREMORE SKILLED NURSING AND THERAPY	Rogers	72	0	0
CLEVELAND MANOR NURSING HOME	Pawnee	51	0	0
CLINTON THERAPY & LIVING CENTER	Custer	41	10	1
COLONIAL MANOR II	Harmon	36	1	2
COLONIAL MANOR NURSING HOME	Tulsa	54	0	0
COLONIAL PARK MANOR	Okfuskee	61	4	3
COLONIAL TERRACE CARE CENTER	Mayes	53*	0*	0*
COMMUNITY HEALTH CARE OF GORE	Sequoyah	49	0	0
COMMUNITY HEALTH CENTER	Grant	30	0	0
CORDELL CHRISTIAN HOME	Washita	51	1	1
CORN HERITAGE VILLAGE AND REHAB	Washita	80	0	0
CORN HERITAGE VILLAGE AND REHAB OF WEATHERFORD	Custer	66	0	1
COTTONWOOD CREEK SKILLED NURSING & THERAPY	Grady	62	2	2
COUNTRY CLUB CARE NURSING AND REHABILITATION	Stephens	58	0	0
COUNTRYSIDE ESTATES	Muskogee	74	4	0
COVENANT LIVING AT INVERNESS	Creek	27	0	0
COWETA MANOR NURSING HOME	Wagoner	73	0	0
CROSS TIMBERS NURSING AND REHABILITATION	Oklahoma	85	0	0
DR W F & MADA DUNAWAY MANOR	Texas	59	0	0
DRUMRIGHT NURSING HOME	Creek	46	0	1
EASTGATE VILLAGE RETIREMENT CENTER	Muskogee	80	0	2
EASTWOOD MANOR	Ottawa	35*	0*	0*
EDMOND HEALTH CARE CENTER	Oklahoma	74	0	1
EL RENO POST-ACUTE REHABILITATION CENTER	Canadian	34	0	1
ELK CITY NURSING AND REHABILITATION CENTER	Beckham	53	3	3
ELK CROSSING	Stephens	75	0	0
ELMBROOK HOME	Carter	66	1	2

Provider Name	County	Current Census	Resident Cases	Staff Cases
ELMBROOK OF HUGO	Choctaw	51	0	0
ELMWOOD MANOR NURSING HOME	Seminole	37	0	0
EMERALD CARE CENTER CLAREMORE	Rogers	98	1	0
EMERALD CARE CENTER MIDWEST	Oklahoma	63	0	0
EMERALD CARE CENTER SOUTHWEST LLC	Oklahoma	68*	0*	0*
EMERALD CARE CENTER TULSA	Tulsa	74	4	1
ENGLISH VILLAGE SKILLED NURSING AND THERAPY	Jackson	59	0	0
ENID SENIOR CARE	Garfield	56	0	0
EPWORTH VILLA HEALTH SERVICES	Oklahoma	68	1	1
EUFAULA MANOR NURSING AND REHABILITATION CENTER	McIntosh	57	2	0
FAIRFAX MANOR	Osage	24	1	4
FAIRMONT SKILLED NURSING AND THERAPY	Oklahoma	89	6	4
FAIRVIEW FELLOWSHIP HOME FOR SENIOR CITIZENS, INC	Major	58	4	7
FAMILY CARE CENTER OF KINGSTON	Marshall	33	0	0
FIRST SHAMROCK CARE CENTER	Kingfisher	42*	0*	0*
FOREST HILLS CARE AND REHABILITATION CENTER	Tulsa	117	2	0
FORREST MANOR NURSING CENTER	Washington	65*	0*	0*
FORT GIBSON NURSING HOME	Muskogee	39	1	3
FOUNTAIN VIEW MANOR, INC	Okmulgee	77	0	0
FOUR SEASONS REHABILITATION & CARE	Bryan	49	0	0
FRANCISCAN VILLA	Tulsa	94	1	0
GARLAND ROAD NURSING & REHAB CENTER	Garfield	99	0	0
GLENHAVEN RETIREMENT VILLAGE	Grady	43	0	3
GLENWOOD SKILLED NURSING AND THERAPY	Tulsa	75	0	0
GOLDEN AGE NURSING HOME OF GUTHRIE, LLC	Logan	102	0	0
GOLDEN OAKS VILLAGE	Garfield	68	0	0
GRACE SKILLED AND NURSING THERAPY NORMAN	Cleveland	106	8	5
GRACE SKILLED NURSING AND THERAPY JENKS	Tulsa	112	1	4
GRACEWOOD HEALTH & REHAB	Tulsa	66	26	2
GRAN GRANS PLACE	Canadian	29	8	2
GRAND LAKE VILLA	Delaware	67	2	1
GREEN COUNTRY CARE CENTER	Tulsa	75	1	0
GREENBRIER NURSING HOME	Garfield	98	0	0
GREGSTON NURSING HOME, INC.	Stephens	55	0	1
GROVE NURSING CENTER	Delaware	47	0	0
HARRAH NURSING CENTER	Oklahoma	69	0	0
HASKELL CARE CENTER	Muskogee	33	0	0
HASKELL COUNTY NURSING CENTER, INC	Haskell	58	0	0
HEARTSWORTH CENTER FOR NURSING & REHABILITATION	Craig	67	1	3

Provider Name	County	Current Census	Resident Cases	Staff Cases
HEAVENER NURSING & REHAB	Le Flore	67	0	0
HENNESSEY NURSING & REHAB	Kingfisher	37	0	0
HENRYETTA COMMUNITY SKILLED HEALTHCARE & REHAB	Okmulgee	21	0	0
HENSLEY NURSING & REHAB	Beckham	37	0	1
HERITAGE AT BRANDON PLACE HEALTH & REHABILITATION	Oklahoma	79	0	2
HERITAGE HILLS LIVING & REHABILITATION CENTER	Pittsburg	61	0	0
HERITAGE MANOR	Oklahoma	54	0	0
HERITAGE PARK	Oklahoma	50	0	0
HERITAGE SKILLED NURSING AND THERAPY	Pottawatomie	58	0	1
HERITAGE VILLA NURSING CENTER	Washington	62	0	1
HERITAGE VILLAGE NURSING HOME	Hughes	59	0	0
HIGHER CALL NURSING CENTER	Ottawa	*	*	*
HIGHLAND PARK HEALTH CARE	Okmulgee	72	0	0
HILL NURSING HOME, INC.	McCurtain	42	0	3
HILLCREST MANOR NURSING CENTER	Kay	51	1	0
HOBART NURSING & REHABILITATION	Kiowa	38	0	0
HOLIDAY HEIGHTS HEALTHCARE	Cleveland	45	1	0
HOMESTEAD OF HUGO	Choctaw	47	2	2
IGNITE MEDICAL RESORT ADAMS PARC	Washington	51	0	0
IGNITE MEDICAL RESORT NORMAN, LLC	Cleveland	39	0	2
IGNITE MEDICAL RESORT OKC, LLC	Oklahoma	69	0	0
JAN FRANCES CARE CENTER	Pontotoc	42	0	0
KINGWOOD SKILLED NURSING AND THERAPY	Oklahoma	61	0	1
LAKE COUNTRY NURSING CENTER	Love	57	0	0
LAKELAND MANOR, INC	Carter	47	0	0
LAKEVIEW NURSING & REHAB	McIntosh	47	0	0
LANDMARK OF MIDWEST CITY REHABILITATION AND NURSIN	Oklahoma	60	0	0
LANE NURSING & VENTILATOR CARE	Rogers	45	0	0
LATIMER NURSING HOME	Latimer	22	0	0
LEISURE VILLAGE HEALTH CARE CENTER	Tulsa	82	0	0
LEXINGTON NURSING HOME, INC.	Cleveland	39	0	0
LINDSAY NURSING & REHAB	Garvin	43	0	0
LINWOOD VILLAGE NURSING & RETIREMENT APTS	Payne	41	0	0
MAGNOLIA CREEK SKILLED NURSING AND THERAPY	Jackson	81	0	0
MANGUM SKILLED NURSING AND THERAPY	Greer	39	0	1
MAPLE HEALTHCARE AND REHAB	Ottawa	24	0	0
MAPLE LAWN NURSING AND REHABILITATION	Blaine	35	0	0
MAPLEWOOD CARE CENTER	Tulsa	74	0	0
MARLOW NURSING & REHAB	Stephens	27	0	0

Provider Name	County	Current Census	Resident Cases	Staff Cases
MCALESTER NURSING & REHAB	Pittsburg	46	5	0
MCLOUD NURSING CENTER	Pottawatomie	34	0	0
MCMAHON-TOMLINSON NURSING CENTER	Comanche	85	8	5
MEADOWBROOK NURSING CENTER	Mayes	30*	0*	0*
MEADOWLAKE ESTATES	Cleveland	111	0	0
MEDICAL PARK WEST REHABILITATION & SKILLED CARE	Cleveland	93	0	0
MEDICALODGES DEWEY	Washington	37	0	0
MEEKER NURSING CENTER	Lincoln	35*	0*	0*
MEMORIAL HEIGHTS NURSING CENTER	McCurtain	54	7	0
MEMORIAL NURSING CENTER	Tillman	16	0	0
MEMORY CARE CENTER AT EMERALD	Rogers	59	0	0
MERIDIAN NURSING HOME	Stephens	31	0	0
MIAMI NURSING CENTER, LLC	Ottawa	61	1	0
MID-DEL SKILLED NURSING AND THERAPY	Oklahoma	46	2	3
MITCHELL MANOR	Pittsburg	64	0	0
MONROE MANOR	Delaware	39	0	2
MONTEREAU, INC	Tulsa	58	0	0
MONTEVISTA REHABILITATION AND SKILLED CARE	Comanche	87	3	1
MOORELAND HERITAGE MANOR	Woodward	28	0	0
MUSKOGEE NURSING CENTER	Muskogee	32	0	0
NEW HOPE RETIREMENT & CARE CENTER	Pittsburg	44	0	0
NOBLE HEALTH CARE CENTER	Cleveland	82	0	0
NORTH COUNTY CENTER FOR NURSING AND REHABILITATION	Tulsa	42	0	0
NORTH WINDS LIVING CENTER	Oklahoma	25	0	0
NORTHWEST NURSING CENTER	Oklahoma	58	20	3
NOWATA NURSING CENTER	Nowata	30	3	2
OAK HILLS LIVING CENTER	Oklahoma	106	0	0
OAKRIDGE NURSING CENTER	Bryan	52	0	0
OK VETERANS CENTER, TALIHINA	Latimer	44	5	2
OKEMAH CARE CENTER	Okfuskee	39	0	0
OKLAHOMA MEMORY CARE INSTITUTE	Tulsa	35	0	0
OSAGE NURSING HOME, LLC	Nowata	26	0	0
PARC PLACE MEDICAL RESORT	Oklahoma	43	0	2
PARK PLACE HEALTHCARE AND REHAB	Oklahoma	51	0	0
PARKHILL NORTH NURSING HOME	Mayes	34*	0*	0*
PARKLAND MANOR LIVING CENTER	Lincoln	27	0	1
PAULS VALLEY CARE CENTER	Garvin	26	0	0
PERRY GREEN VALLEY NURSING CENTER, LLC	Noble	49	0	0
PLEASANT VALLEY HEALTH CARE CENTER	Muskogee	81	0	0

Provider Name	County	Current Census	Resident Cases	Staff Cases
POCOLA HEALTH AND REHAB	Le Flore	49	0	0
PONCA CITY NURSING & REHABILITATION CENTER	Kay	80	0	0
PURCELL CARE CENTER	McClain	35	0	0
QUAIL RIDGE LIVING CENTER, INC	Delaware	*	0*	0*
RAINBOW HEALTH CARE COMMUNITY AND RAINBOW ASSISTED	Creek	70	0	0
RAINBOW TERRACE CARE CENTER	Okfuskee	*	0*	0*
RANCHWOOD NURSING CENTER	Canadian	113	0	0
RIVER OAKS SKILLED NURSING AND THERAPY	Canadian	75	0	0
RIVER VALLEY SKILLED NURSING AND THERAPY	Custer	64	0	0
RIVERSIDE HEALTH SERVICES	Le Flore	37	0	0
ROLLING HILLS CARE CENTER	Rogers	45	0	0
RUTH WILSON HURLEY MANOR	Coal	35	0	0
SAINT SIMEONS EPISCOPAL HOME	Tulsa	154	0	0
SAND SPRINGS NURSING AND REHABILITATION	Tulsa	60	0	0
SEILING NURSING CENTER	Dewey	23	0	0
SEMINOLE CARE AND REHABILITATION CENTER	Seminole	83	0	0
SEMINOLE PIONEER NURSING HOME	Seminole	40*	0*	0*
SENIOR SUITES HEALTHCARE	Tulsa	80*	0*	0*
SENIOR VILLAGE HEALTHCARE	McClain	38	0	0
SEQUOYAH EAST NURSING CENTER, LLC	Sequoyah	58	0	2
SEQUOYAH MANOR, LLC	Sequoyah	55	0	0
SEQUOYAH POINTE LIVING CENTER	Tulsa	49	0	0
SEQUOYAH POINTE SKILLED NURSING AND THERAPY	Cherokee	49	0	1
SHADY REST CARE CENTER	Mayes	39	0	0
SHANOAN SPRINGS NURSING AND REHABILITATION	Grady	49	1	3
SHARE MEDICAL CENTER	Woods	30	0	0
SHATTUCK NURSING CENTER	Ellis	35	0	1
SHAWN MANOR NURSING HOME	Kay	32	0	0
SHAWNEE CARE CENTER	Pottawatomie	58	0	0
SHAWNEE COLONIAL ESTATES NURSING HOME	Pottawatomie	79	0	0
SHERWOOD MANOR NURSING HOME	Tulsa	60	0	0
SIENNA EXTENDED CARE & REHAB	Oklahoma	71	0	0
SKIATOOK NURSING HOME, LLC	Osage	34	1	8
SOUTH PARK EAST	Oklahoma	27	10	0
SOUTH POINTE REHABILITATION AND CARE CENTER	Oklahoma	173	0	0
SOUTHBROOK HEALTHCARE, INC	Carter	43	0	0
SOUTHERN HILLS REHABILITATION CENTER	Tulsa	70	0	0
SOUTHERN OAKS CARE CENTER	Pawnee	34	2	0
SOUTHERN POINTE LIVING CENTER	Bryan	35	0	0

Provider Name	County	Current Census	Resident Cases	Staff Cases
SPANISH COVE HOUSING AUTHORITY	Canadian	53	0	4
SPIRO NURSING HOME, INC.	Le Flore	55	0	0
ST. ANN'S SKILLED NURSING AND THERAPY	Oklahoma	94	0	0
STILLWATER CREEK SKILLED NURSING AND THERAPY	Payne	76	4	0
STILWELL NURSING AND REHAB	Adair	64	0	0
STROUD HEALTH CARE CENTER SOUTH	Lincoln	50	0	0
SUMMERS HEALTHCARE, LLC	Blaine	22	0	0
SUNSET ESTATES OF PURCELL	McClain	41	0	3
TALIHINA MANOR	Le Flore	29	0	0
TEMPLE MANOR NURSING HOME	Cotton	42	0	0
THE COMMONS	Garfield	85	0	1
THE COTTAGE EXTENDED CARE	Tulsa	80*	0*	0*
THE GARDENS	Creek	47	0	0
THE GOLDEN RULE HOME	Pottawatomie	40	0	1
THE GRAND AT BETHANY SKILLED NURSING AND THERAPY	Oklahoma	87	0	0
THE HEALTH CENTER AT CONCORDIA	Oklahoma	27	1	0
THE HIGHLANDS AT OWASSO	Tulsa	88	0	0
THE KING'S DAUGHTERS & SONS NURSING HOME	Bryan	43	0	2
THE LAKES	Oklahoma	53	0	0
THE LIVING CENTER	Garfield	19*	0*	0*
THE LODGE AT BROOKLINE	Oklahoma	54	0	0
THE OAKS HEALTHCARE CENTER	Le Flore	84	1	0
THE REGENCY SKILLED NURSING AND THERAPY	Pottawatomie	89	4	1
THE SPRINGS SKILLED NURSING AND THERAPY	Muskogee	93	0	7
THE TIMBERS SKILLED NURSING AND THERAPY	Oklahoma	88	5	0
THE VILLAGES AT SOUTHERN HILLS	Tulsa	107	0	1
THE WILSHIRE SKILLED NURSING AND THERAPY	Oklahoma	25	0	0
THE WOLFE LIVING CENTER AT SUMMIT RIDGE	Oklahoma	41*	0*	0*
THUNDER CARE AND REHABILITATION	Cleveland	71	0	0
TIDWELL LIVING CENTER	Latimer	33*	0*	0*
TOWN OF VICI NURSING HOME	Dewey	38	0	1
TRINITY WOODS, INC.	Tulsa	58	0	2
TULSA NURSING CENTER	Tulsa	78	0	0
TUSCANY VILLAGE NURSING CENTER	Oklahoma	123*	0*	0*
TUTTLE CARE CENTER	Grady	36	0	0
24TH PLACE	Cleveland	61	0	0
UNIVERSITY PARK SKILLED NURSING AND THERAPY MEMORY	Cherokee	65	1	0
UNIVERSITY VILLAGE RETIREMENT COMMUNITY	Tulsa	63	2	0
VIAN NURSING & REHAB, LLC	Sequoyah	53	0	1

Provider Name	County	Current Census	Resident Cases	Staff Cases
VILLAGE HEALTH CARE CENTER	Tulsa	41	0	0
WAGONER HEALTH & REHAB	Wagoner	47	0	0
WALNUT GROVE LIVING CENTER	Pittsburg	58	0	0
WARR ACRES NURSING CENTER	Oklahoma	42	0	0
WASHITA VALLEY LIVING CENTER	Garvin	38	1	0
WESTBROOK HEALTHCARE, INC	Jefferson	26	0	0
WESTERN SKILLED NURSING AND THERAPY	Harper	28	3	2
WESTHAVEN NURSING HOME	Payne	65	4	5
WEWOKA HEALTHCARE CENTER	Seminole	30	0	0
WILDEWOOD SKILLED NURSING AND THERAPY	Oklahoma	69	0	0
WILKINS HEALTH & REHABILITATION COMMUNITY	Stephens	101	0	0
WILLOW CREEK HEALTH CARE	Logan	51	0	0
WILLOW HAVEN NURSING HOME	Kay	33	0	0
WILLOW PARK HEALTH CARE CENTER	Comanche	79	22	4
WILSON NURSING CENTER	Carter	26	0	0
WINDRIDGE NURSING AND REHABILITATION CENTER	Ottawa	35	0	0
WINDSOR HILLS NURSING CENTER	Oklahoma	60	0	0
WOODLANDS SKILLED NURSING AND THERAPY	Okmulgee	46	0	0
WOODVIEW HOME, INC.	Carter	41	0	2
WOODWARD SKILLED NURSING AND THERAPY	Woodward	56	0	1
YORK MANOR NURSING HOME	Muskogee	41	0	2
ZARROW POINTE	Tulsa	56	0	0

Source: Data from COVID-19 Nursing Home Data Week ending 12/11/2022 Notes: *Facility did not report data/had missing data for 1 or more weeks.

Additional data can be found at https://data.cms.gov/covid-19/covid-19-nursing-home-data

ACKNOWLEDGEMENT

The weekly report is made by possible through the efforts of county and city public health and healthcare professionals.

.....

NOTES

Every effort is made to ensure accuracy and the data is up-to-date for the time period reported.

DISCLAIMER

The purpose of publishing aggregated statistical COVID-19 data through the OSDH Dashboard, the Executive Order Report, and the Weekly Epidemiology and Surveillance Report is to support the needs of the general public in receiving important and necessary information regarding the state of the health and safety of the citizens of Oklahoma. These resources may be used only for statistical purposes and may not be used in any way that would determine the identity of any reported cases.