OKLAHOMA COVID-19 WEEKLY REPORT

Weekly Epidemiology and Surveillance Report November 6–12, 2022



PURPOSE To provide up-to-date weekly epidemiological data on COVID-19 in Oklahoma.

WEEKLY SUMMARY FOR NOVEMBER 6-12, 2022

Cases ¹	
Previously Reported Cases	1,214,559
New Cases week of November 6-12, 2022	2,371
Total Cumulative Cases	1,217,825
Deaths	
Previously Reported Deaths	15,012
Newly Reported Deaths	5
Total Deaths	15,017

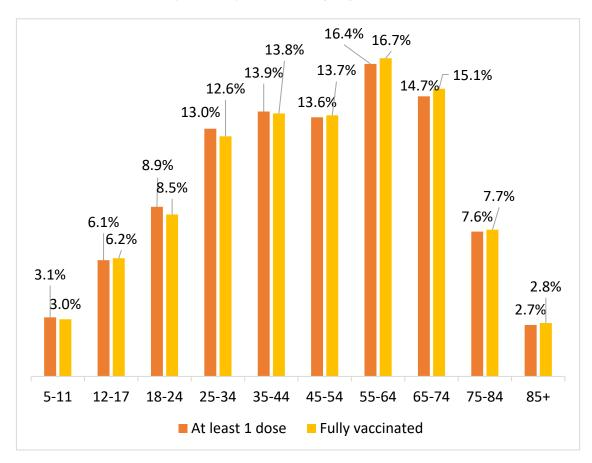
^{1.} Weekly case total is based on the number of cases with a symptom onset/specimen collection date in the given time frame. The cumulative total includes new cases as well as older cases identified as a result of delayed reported.

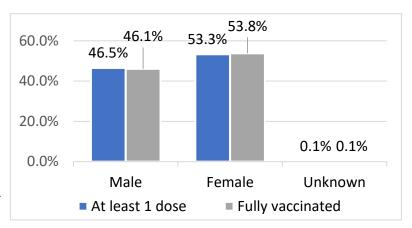
COVID- 19 VACCINE DATA BY TOTAL AND KEY METRICS¹

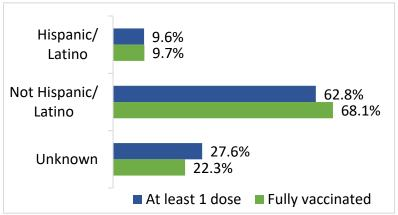
	Nov 6 – Nov 12	Total Number
Doses Administered	23,639	5,358,213
At least 1 dose ²	946	2,274,957
Fully vaccinated ³	792	1,931,691

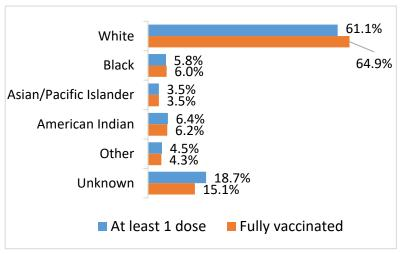
1. Doses administered amount does not include doses administered by federal entities in Oklahoma.

- 2. At least one does refers to individuals (ages 5 years+) receiving Pfizer and Moderna COVID-19 vaccines and/or receiving single shot of J&J/Janssen Vaccine.
- 3. Fully vaccinated refers to individuals (ages 5 years+) fully vaccinated after receiving either Pfizer and/or Moderna COVID-19 vaccines (both doses) and/or receiving single shot of J&J/Janssen Vaccine.







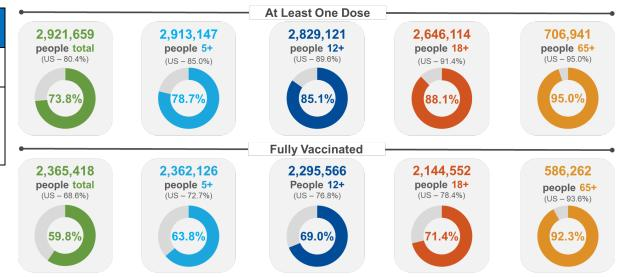


COVID-19 VACCINATIONS IN OKLAHOMA - FEDERAL AND STATE, AS OF NOVEMBER 10, 2022

	Count*	Adult Rate per 100K
Total Doses	6,526,929	199,247
Administered	0,520,525	199,247
Additional		
doses		N/A
(booster/3 rd)		IN/A
Administered**		

^{*}Includes state and federal administered doses.

^{**} Data as of October 20, 2022. CDC COVID Data Tracker is no longer updating this information.



Percent of 5+ Population with At Least 1 Dose-Oklahoma Counties

County	At Least 1 Dose (%)	County	At Least 1 Dose (%)	County	At Least 1 Dose (%)	County	At Least 1 Dose (%)	County	At Least 1 Dose (%)
Adair	60.5%	Cotton	64.1%	Jackson	69.7%	McIntosh	67.0%	Roger Mills	45.2%
Alfalfa	55.1%	Craig	72.7%	Jefferson	54.0%	Murray	56.9%	Rogers	60.5%
Atoka	45.3%	Creek	56.0%	Johnston	55.8%	Muskogee	73.0%	Seminole	69.1%
Beaver	42.1%	Custer	62.7%	Kay	56.5%	Noble	80.0%	Sequoyah	58.9%
Beckham	52.2%	Delaware	59.0%	Kingfisher	60.1%	Nowata	63.3%	Stephens	62.7%
Blaine	59.3%	Dewey	31.3%	Kiowa	64.8%	Okfuskee	57.7%	Texas	62.6%
Bryan	57.5%	Ellis	43.3%	Latimer	43.0%	Oklahoma	92.4%	Tillman	64.3%
Caddo	84.0%	Garfield	66.0%	LeFlore	51.0%	Okmulgee	53.8%	Tulsa	85.1%
Canadian	80.3%	Garvin	59.9%	Lincoln	52.9%	Osage	45.8%	Wagoner	62.2%
Carter	60.3%	Grady	51.1%	Logan	46.4%	Ottawa	52.8%	Washington	62.8%
Cherokee	72.8%	Grant	53.6%	Love	57.3%	Pawnee	63.8%	Washita	50.6%
Choctaw	46.3%	Greer	45.5%	Major	61.2%	Payne	65.1%	Woods	53.5%
Cimarron	44.8%	Harmon	63.3%	Marshall	61.0%	Pittsburg	59.1%	Woodward	48.0%
Cleveland	78.5%	Harper	54.8%	Mayes	58.9%	Pontotoc	68.9%		
Coal	51.9%	Haskell	52.7%	McClain	63.4%	Pottawatomie	68.0%		
Comanche	83.9%	Hughes	59.0%	McCurtain	48.3%	Pushmataha	44.5%		

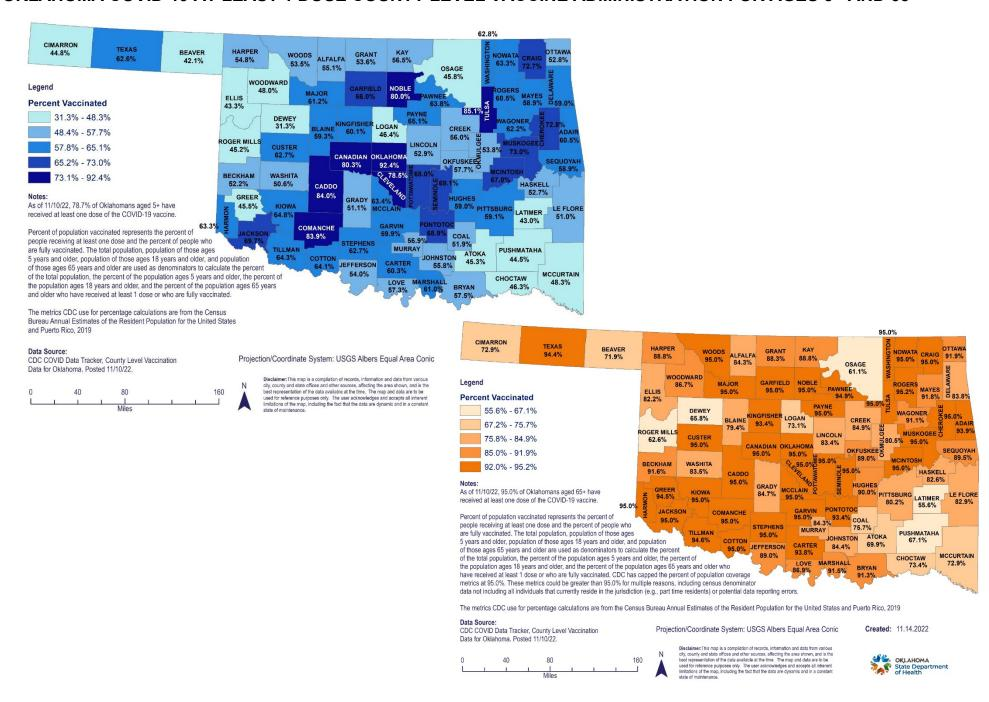
Source: CDC COVID Data Tracker - COVID-19 Vaccinations in the United States and COVID-19 Integrated County View. Posted: 11/10/2022.

STATE ADMINISTERED COVID- 19 VACCINATION DEMOGRAPHICS*


		Total Population ≥5 years of age	People who received at least 1 dose	People who are fully vaccinated
Oklahoma		3,727,267	2,274,957 (61.0%)	1,931,691 (51.8%)
Gender				
	Male	1,841,326 (49.4%)	1,058,341 (57.5%)	890,907 (48.4%)
	Female	1,885,941 (50.6%)	1,213,540 (64.3%)	1,038,832 (55.1%)
	Unknown		3,076	1,952
Age group				
	5-11	376,571 (10.1%)	70,298 (18.7%)	57,127 (15.2%)
	12-17	323,433 (8.7%)	138,197 (42.7%)	119,262 (36.9%)
	18-24	381,974 (10.2%)	200,896 (52.6%)	164,246 (43.0%)
	25-34	545,036 (14.6%)	294,216 (54.0%)	242,626 (44.5%)
	35-44	505,948 (13.6%)	315,335 (62.3%)	265,905 (52.6%)
	45-54	451,176 (12.1%)	308,610 (68.4%)	263,205 (58.3%)
	55-64	489,970 (13.1%)	371,673 (75.9%)	321,047 (65.5%)
	65-74	380,547 (10.2%)	333,370 (87.6%)	290,750 (76.4%)
	75-84	197,625 (5.3%)	171,678 (86.9%)	149,106 (75.4%)
	85+	74,987 (2.0%)	62,248 (83.0%)	53,056 (70.8%)
Race				
	White	2,889,695 (77.5%)	1,389,252 (48.1%)	1,254,505 (43.4%)
	Black	330,151 (8.9%)	132,225 (40.0%)	115,457 (35.0%)
	Asian/PI	107,435 (2.9%)	78,530 (73.1%)	68,503 (63.8%)
	American Indian	399,986 (10.7%)	146,923 (36.7%)	119,848 (30.0%)
	Other	-	101,894	82,579
	Unknown	-	426,133	290,799
Ethnicity				
	Hispanic or Latino	403,212 (10.8%)	218,108 (54.1%)	186,915 (46.4%)
	Not Hispanic or Latino	3,324,055 (89.2%)	1,428,716 (43.0%)	1,314,703 (39.6%)
	Unknown	-	628,133	430,073

Note: Fully vaccinated refers to individuals (ages 5 years+) completing series after receiving either Pfizer and/or Moderna COVID-19 vaccines (both doses) and/or receiving single shot of J&J/Janssen Vaccine. Data Source: 1. Vintage 2020 bridged-race postcensal population estimates files contain estimates of the resident population of the United States as of April 1, 2010 - July 1, 2020 (based on the 2010 census). Released by the National Center for Health Statistics (NCHS) 2. Vaccination Reporting Specification (CVRS) Dataset - Oklahoma State Immunization Information System (OSIIS); Data reflect information entered as of 11:59PM 11/12/2022. *Data does not include doses administered by federal entities in Oklahoma.

OKLAHOMA COVID-19 AT LEAST 1 DOSE COUNTY LEVEL VACCINE ADMINISTRATION FOR AGES 5+ AND 65+

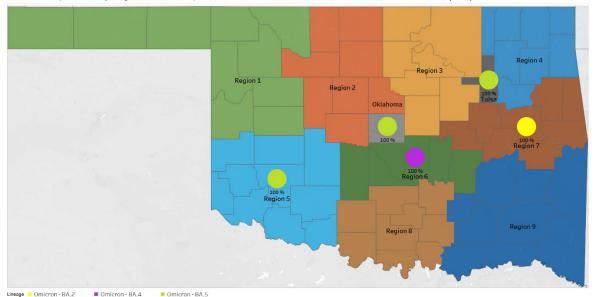


OKLAHOMA COVID-19 FULLY VACCINATED COUNTY LEVEL VACCINE ADMINISTRATION FOR AGES 5+ AND 65+



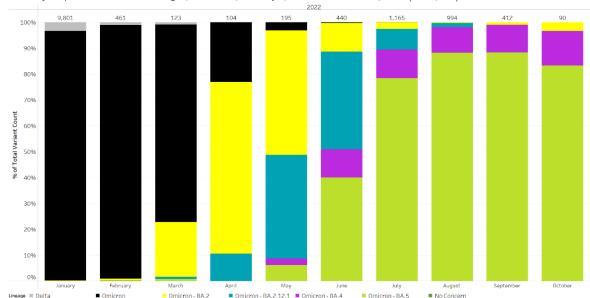
COVID-19 VARIANT STRAINS SEQUENCED*

Variant Proportions by Region, Dates of Specimen Collection: October 22, 2022 - October 31, 2022, (N=9):



*No results for sequenced specimens collected between 10/22-10/31 were available at the time of this report for Region 1, 2, 3, 4, 8, and 9.

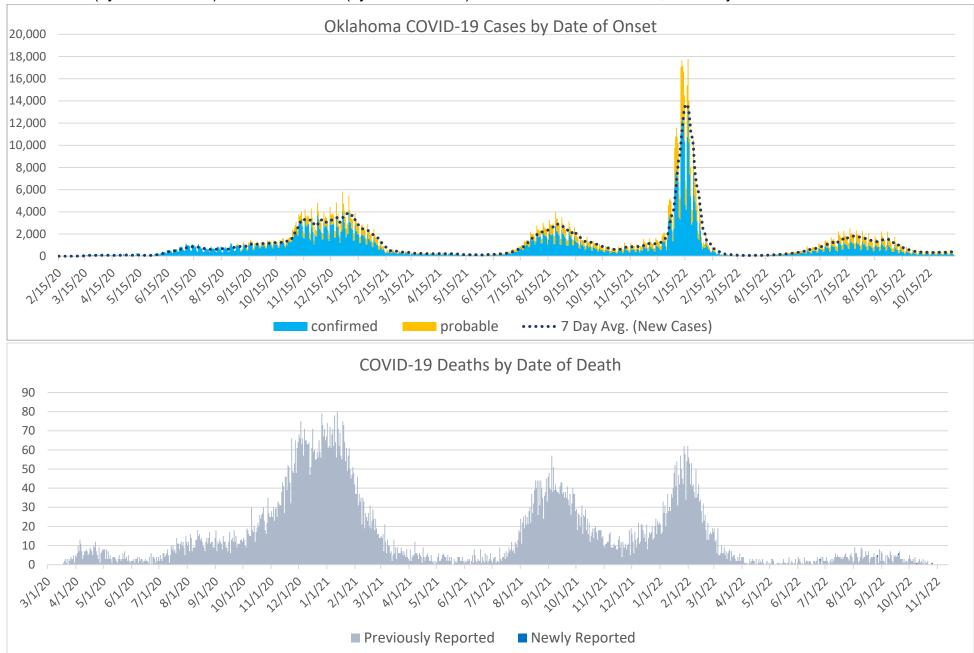
Monthly Proportion of Variant Lineages, Oklahoma, January 1, 2022 - November 15, 2022 (N=13,785)



Note: Data presented represent samples sequenced by the Oklahoma Public Health Lab (PHL) or other Reference Labs that reported the results to the OSDH. The PHL sequences all samples which are received and that meet necessary sample collection and specimen quality requirements. As additional samples are sequenced, these percentages may change.

CASES AND DEATHS

New cases (by date of onset) and new deaths (by date of death) of COVID-19 in Oklahoma, February 2020 – November 2022



Please note the different axes for new cases (top—from 0 to 20,000 for new cases) and new deaths (bottom—from 0 to 90 for new deaths).

DEMOGRAPHIC INFORMATION FOR 2022 CASES AS OF NOVEMBER 16, 2022

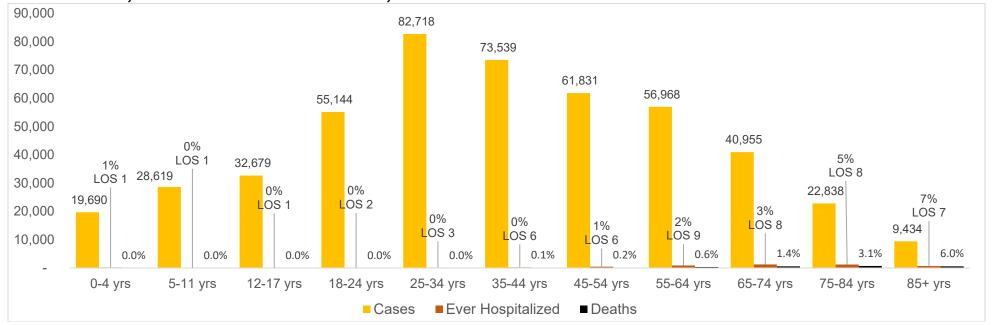
	Case			aths	2022	2022	
	count (%) ¹		count (%) ¹		Incidence Rate ²	Mortality Rate ²	
Oklahoma	484,4	484,465		418	12,170.1	60.7	
Gender							
Male	211,009	(43.6)	1,340	(55.4)	10,704.7	68.0	
Female	273,456	(56.4)	1,078	(44.6)	13,607.5	53.6	
Unknown	0	(0.0)	0	(0.0)			
Age group							
Under 1- 4	19,690	(4.1)	3	(0.1)	7,766.8	1.2	
5-11	28,619	(5.9)	1	(0.0)	7,599.9	0.3	
12-17	32,679	(6.7)	0	(0.0)	10,103.8	0.0	
18-24	55,144	(11.4)	4	(0.2)	14,436.6	1.0	
25-34	82,718	(17.1)	18	(0.7)	15,176.6	3.3	
35-44	73,539	(15.2)	58	(2.4)	14,534.9	11.5	
45-54	61,831	(12.8)	142	(5.9)	13,704.4	31.5	
55-64	56,968	(11.8)	342	(14.1)	11,626.8	69.8	
65-74	40,955	(8.5)	571	(23.6)	10,762.1	150.0	
75-84	22,838	(4.7)	715	(29.6)	11,556.2	361.8	
85+	9,434	(1.9)	564	(23.3)	12,580.8	752.1	
Unknown	50	(0.0)	0	(0.0)			
Race							
American Indian or Alaska Native	59,584	(12.3)	119	(4.9)	15,591.6	31.1	
Asian or Pacific Islander	6,945	(1.4)	14	(0.6)	6,600.6	13.3	
Black or African American	28,862	(6.0)	119	(4.9)	9,304.1	38.4	
At Least 2 or More Races	971	(0.2)	4	(0.2)	377.2	1.6	
White	239,089	(49.4)	1,491	(61.7)	8,171.8	51.0	
Unknown/Other	149,014	(30.8)	671	(27.8)			
Ethnicity		-					
Hispanic or Latino	28,953	(6.0)	58	(2.4)	6,398.6	12.8	
Not Hispanic or Latino	262,577	(54.2)	1,319	(54.5)	7,442.0	37.4	
Unknown/Other	192,935	(39.8)	1,041	(43.1)			

^{1.} Percentages may not add up to 100 due to rounding. 2. Rate per 100,000 population based on 2020 Census Population data.

NEW CASES FOR WEEK OF NOVEMBER 6–12, AND HOSPITALIZATIONS AND DEATHS OCCURRING IN THE PAST 90 DAYS

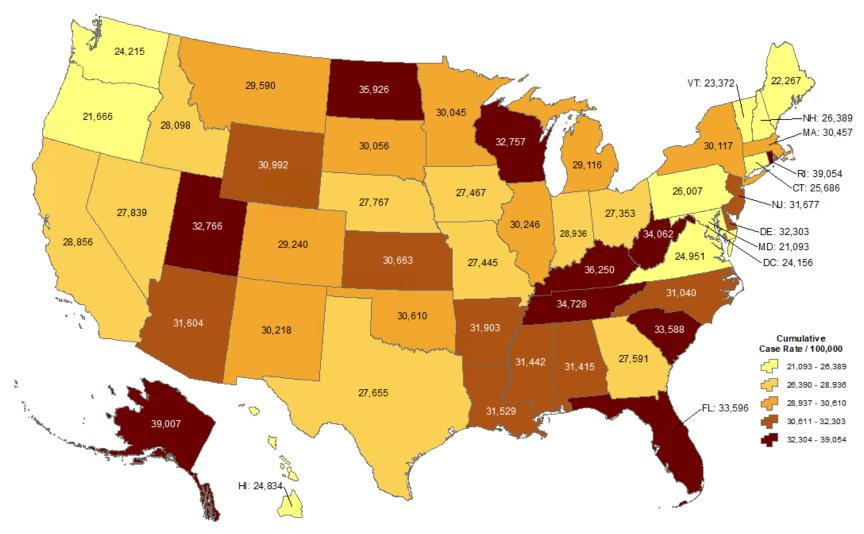
Age group	Percentage of Population Fully Vaccinated	New Cases (%)	Hospitalizations Admitted in the Past 90 Days (%)	Deaths Occurring in the Past 90 Days (%)
Under 1- 4	-	135 (5.7%)	29 (3.9%)	0 (0.0%)
5-11	15.2%	104 (4.4%)	7 (0.9%)	0 (0.0%)
12-17	36.9%	113 (4.8%)	6 (0.8%)	0 (0.0%)
18-24	43.0%	207 (8.7%)	6 (0.8%)	0 (0.0%)
25-34	44.5%	309 (13.0%)	17 (2.3%)	0 (0.0%)
35-44	52.6%	334 (14.1%)	29 (3.9%)	6 (2.7%)
45-54	58.3%	267 (11.3%)	54 (7.3%)	12 (5.4%)
55-64	65.5%	325 (13.7%)	94 (12.7%)	23 (10.4%)
65-74	76.4%	279 (11.8%)	180 (24.4%)	44 (19.8%)
75-84	75.4%	202 (8.5%)	192 (26.0%)	69 (31.1%)
85+	70.8%	96 (4.0%)	124 (16.8%)	68 (30.6%)
Unknown	-	0 (0.0%)	0 (0.0%)	0 (0.0%)

2022 CASES, PERCENT HOSPITALIZED, AVERAGE LENGTH OF STAY AND DEATHS BY AGE GROUP



OKLAHOMA IN COMPARISON Cumulative incidence of reported COVID-19 cases

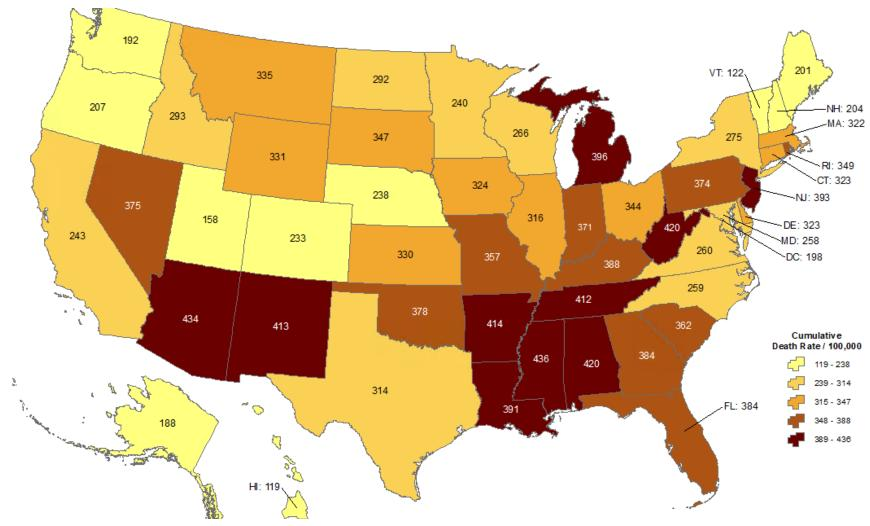
Oklahoma ranks **21** (out of all States and DC) in the cumulative incidence (per 100,000 persons) of reported COVID-19 cases in the US.



Data from CDC. Available at https://www.cdc.gov/covid-data-tracker/index.html Data as of November 15, 2022.

Cumulative death rate of reported COVID-19 cases

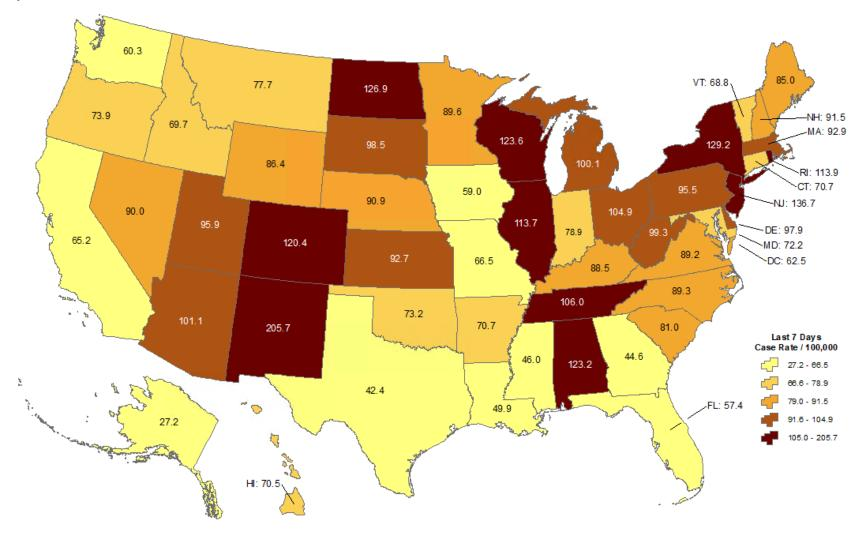
Oklahoma ranks 14 (out of all States and DC) in the cumulative death rate (per 100,000 persons) of reported COVID-19 cases in the US.



Data from CDC. Available at https://www.cdc.gov/covid-data-tracker/index.html Data as of November 15, 2022.

Cumulative incidence of reported COVID-19 cases in last 7 days

Oklahoma ranks 34 (out of all States and DC) in the cumulative incidence (per 100,000 persons) of reported COVID-19 cases in the last 7 days.

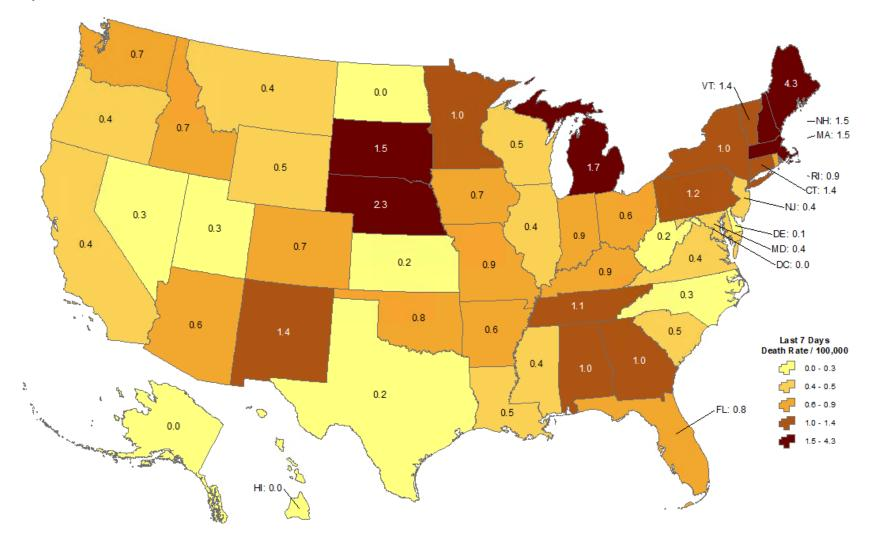


Data from CDC. Available at https://www.cdc.gov/covid-data-tracker/index.html Data as of November 15, 2022.

NOTE: Totals per 100,000 people in the last 7 days are calculated as the 7-day moving average of new cases or deaths (October 4, 2022 + 6 preceding days divided by 7) per 100,000 people using the U.S. Census Bureau, 2019.

Cumulative death rate of reported COVID-19 cases in last 7 days

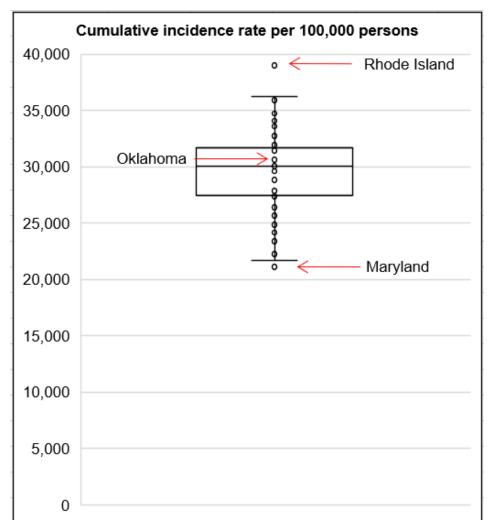
Oklahoma ranks **20** (out of all States and DC) in the cumulative death rate (per 100,000 persons) of reported COVID-19 cases in the last 7 days.

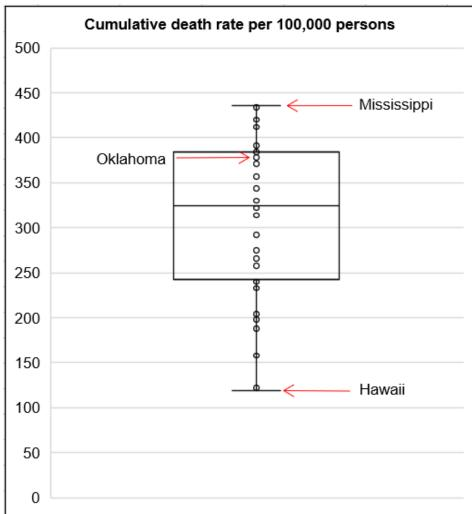


Data from CDC. Available at https://www.cdc.gov/covid-data-tracker/index.html: Data as of November 15, 2022.

NOTE: Totals per 100,000 people in the last 7 days are calculated as the 7-day moving average of new cases or deaths (October 4, 2022 + 6 preceding days divided by 7) per 100,000 people using the U.S. Census Bureau, 2019.

Cumulative incidence and cumulative death rate of reported COVID-19 cases





Interpretation: Oklahoma's cumulative incidence rate and death rate is between the 50th and 75th percentile of the US.

Data from CDC. Available at https://www.cdc.gov/covid-data-tracker/index.html Data as of November 15, 2022

.....

OKLAHOMA EXCESS DEATH ANALYSIS

- + indicates observed count above threshold
- Predicted number of deaths from all causes
- average expected number of deaths
- upper bound threshold for excess deaths

Weekly number of deaths (from all causes)

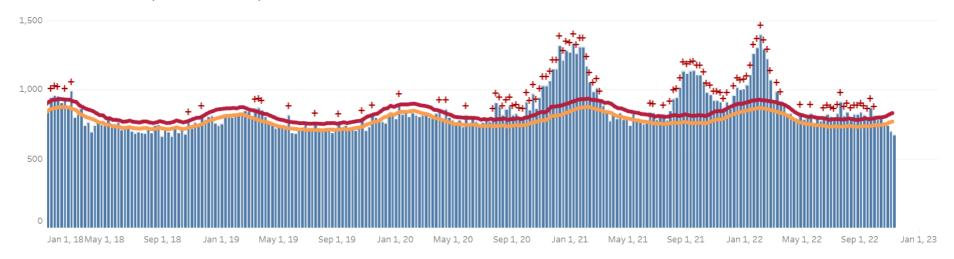


Figure notes: Contains data up to the week-ending date of November 5, 2022. Data in recent weeks are incomplete. Only 60% of the death records are submitted to NCHS within 10 days of the date of death, and completeness varies by jurisdiction.

Source: CDC, National Center for Health Statistics, https://www.cdc.gov/nchs/nvss/vsrr/covid19/excess deaths.htm#dashboard, accessed November 16, 2022

COVID-19 LONG TERM CARE FACILITY CASES, Week Ending 10/30/22

Provider Name	County	Current Census	Resident Cases	Staff Cases
ACCEL AT CRYSTAL PARK	Oklahoma	45	3	4
ADA CARE CENTER	Pontotoc	41	1	0
AMBASSADOR MANOR NURSING CENTER	Tulsa	114	0	0
ANADARKO NURSING & REHAB	Caddo	67	0	0
ANTLERS MANOR	Pushmataha	33	0	0
ARBOR VILLAGE	Creek	70	0	0
ARTESIAN HOME	Murray	39	0	0
ASCENSION LIVING VIA CHRISTI VILLAGE PONCA CITY	Kay	38	0	0
ASPEN HEALTH AND REHAB	Tulsa	97	8	0
ATOKA MANOR	Atoka	34*	0*	0*
AYERS NURSING HOME	Kiowa	68	0	0
BALLARD NURSING CENTER	Pontotoc	52	0	0
BAPTIST VILLAGE OF OKLAHOMA CITY	Oklahoma	86	1	1
BAPTIST VILLAGE OF OWASSO	Tulsa	60	2	2
BARNSDALL NURSING HOME	Osage	26*	0*	0*
BARTLESVILLE HEALTH AND REHABILITATION COMMUNITY	Washington	66	0	0
BEACON RIDGE	Creek	49	0	1
BEADLES NURSING HOME	Woods	52	0	0
BEARE MANOR	Pittsburg	35	0	0
BEAVER COUNTY NURSING HOME	Beaver	41	0	0
BELL AVENUE NURSING CENTER	Beckham	39	2	4
BELLEVUE HEALTH & REHABILITATION CENTER	Oklahoma	150	0	0
BETTY ANN NURSING CENTER	Delaware	48	0	0
BINGER NURSING AND REHABILITATION	Caddo	34	0	0
BLUE RIVER HEALTHCARE, INC	Johnston	41	0	0
BOYCE MANOR NURSING HOME	Hughes	43	0	0
BRADFORD VILLAGE HEALTHCARE CENTER	Oklahoma	85	0	0
BRENTWOOD EXTENDED CARE & REHAB	Muskogee	49	0	0
BROADWAY LIVING CENTER	Cleveland	81	0	0
BROADWAY MANOR NURSING HOME	Muskogee	69	0	0
BROKEN ARROW NURSING HOME, INC	Tulsa	63	0	0
BROKEN BOW NURSING HOME	McCurtain	56	0	0
BROOKSIDE NURSING CENTER	Marshall	41	0	0
BROOKWOOD SKILLED NURSING AND THERAPY	Oklahoma	112	0	0
BURFORD MANOR	Murray	40	0	0
CALERA MANOR	Bryan	68	0	0

Provider Name	County	Current Census	Resident Cases	Staff Cases
CALLAWAY NURSING HOME	Murray	42	0	0
CAPITOL HILL SKILLED NURSING AND THERAPY	Oklahoma	45	0	0
CARNEGIE NURSING HOME, INC.	Caddo	30	0	0
CEARU MEDICAL RESORT	Tulsa	76	0	1
CEDAR CREST MANOR	Comanche	60	0	0
CEDARCREST CARE CENTER	Tulsa	58	0	1
CHANDLER THERAPY & LIVING CENTER LLC	Lincoln	35	0	0
CHECOTAH NURSING CENTER	McIntosh	41*	0*	0*
CHEROKEE COUNTY NURSING CENTER	Cherokee	91	0	0
CHICKASHA NURSING CENTER, INC	Grady	31*	0*	0*
CHOCTAW NATION NURSING HOME	Pushmataha	20	0	0
CIMARRON NURSING CENTER	Kingfisher	62	0	0
CIMARRON POINTE CARE CENTER	Creek	36	0	0
CLAREMORE SKILLED NURSING AND THERAPY	Rogers	65	0	0
CLEVELAND MANOR NURSING HOME	Pawnee	50	0	0
CLINTON THERAPY & LIVING CENTER	Custer	39	0	0
COLONIAL MANOR II	Harmon	34	0	0
COLONIAL MANOR NURSING HOME	Tulsa	50	0	0
COLONIAL PARK MANOR	Okfuskee	66	0	0
COLONIAL TERRACE CARE CENTER	Mayes	49	0	0
COMMUNITY HEALTH CARE OF GORE	Sequoyah	49	0	0
COMMUNITY HEALTH CENTER	Grant	29	0	0
CORDELL CHRISTIAN HOME	Washita	50	0	0
CORN HERITAGE VILLAGE AND REHAB	Washita	75	0	0
CORN HERITAGE VILLAGE AND REHAB OF WEATHERFORD	Custer	65	0	0
COTTONWOOD CREEK SKILLED NURSING & THERAPY	Grady	74	0	0
COUNTRY CLUB CARE NURSING AND REHABILITATION	Stephens	56	0	0
COUNTRYSIDE ESTATES	Muskogee	74	0	0
COVENANT LIVING AT INVERNESS	Creek	25	1	0
COWETA MANOR NURSING HOME	Wagoner	70	0	0
CROSS TIMBERS NURSING AND REHABILITATION	Oklahoma	81*	0*	0*
DR W F & MADA DUNAWAY MANOR	Texas	61	0	0
DRUMRIGHT NURSING HOME	Creek	41*	0*	0*
EASTGATE VILLAGE RETIREMENT CENTER	Muskogee	80	0	0
EASTWOOD MANOR	Ottawa	36	0	0
EDMOND HEALTH CARE CENTER	Oklahoma	75	4	1
EL RENO POST-ACUTE REHABILITATION CENTER	Canadian	40	0	0
ELK CITY NURSING AND REHABILITATION CENTER	Beckham	47	0	0

Provider Name	County	Current Census	Resident Cases	Staff Cases
ELK CROSSING	Stephens	72	0	0
ELMBROOK HOME	Carter	66	0	0
ELMBROOK OF HUGO	Choctaw	48	0	0
ELMWOOD MANOR NURSING HOME	Seminole	38	0	0
EMERALD CARE CENTER CLAREMORE	Rogers	105	7	0
EMERALD CARE CENTER MIDWEST	Oklahoma	64	0	0
EMERALD CARE CENTER SOUTHWEST LLC	Oklahoma	60*	0*	0*
EMERALD CARE CENTER TULSA	Tulsa	53	0	0
ENGLISH VILLAGE SKILLED NURSING AND THERAPY	Jackson	63	0	0
ENID SENIOR CARE	Garfield	59	0	0
EPWORTH VILLA HEALTH SERVICES	Oklahoma	66	6	0
EUFAULA MANOR NURSING AND REHABILITATION CENTER	McIntosh	55	0	0
FAIRFAX MANOR	Osage	24	0	3
FAIRMONT SKILLED NURSING AND THERAPY	Oklahoma	90	0	0
FAIRVIEW FELLOWSHIP HOME FOR SENIOR CITIZENS, INC	Major	62	0	1
FAMILY CARE CENTER OF KINGSTON	Marshall	28	0	0
FIRST SHAMROCK CARE CENTER	Kingfisher	37	0	0
FOREST HILLS CARE AND REHABILITATION CENTER	Tulsa	126	0	0
FORREST MANOR NURSING CENTER	Washington	65	4	0
FORT GIBSON NURSING HOME	Muskogee	41	0	0
FOUNTAIN VIEW MANOR, INC	Okmulgee	77	0	0
FOUR SEASONS REHABILITATION & CARE	Bryan	50	4	1
FRANCISCAN VILLA	Tulsa	90	0	0
GARLAND ROAD NURSING & REHAB CENTER	Garfield	96	0	0
GLENHAVEN RETIREMENT VILLAGE	Grady	44	0	0
GLENWOOD SKILLED NURSING AND THERAPY	Tulsa	77	2	2
GOLDEN AGE NURSING HOME OF GUTHRIE, LLC	Logan	109	0	0
GOLDEN OAKS VILLAGE	Garfield	71	0	0
GRACE SKILLED AND NURSING THERAPY NORMAN	Cleveland	110	1	0
GRACE SKILLED NURSING AND THERAPY JENKS	Tulsa	115	0	0
GRACEWOOD HEALTH & REHAB	Tulsa	58	0	0
GRAN GRANS PLACE	Canadian	28	0	0
GRAND LAKE VILLA	Delaware	56	0	0
GREEN COUNTRY CARE CENTER	Tulsa	76	0	0
GREENBRIER NURSING HOME	Garfield	90	0	0
GREGSTON NURSING HOME, INC.	Stephens	58	0	0
GROVE NURSING CENTER	Delaware	45	0	1
HARRAH NURSING CENTER	Oklahoma	67	0	0

Provider Name	County	Current Census	Resident Cases	Staff Cases
HASKELL CARE CENTER	Muskogee	33	0	0
HASKELL COUNTY NURSING CENTER, INC	Haskell	53	0	0
HEARTSWORTH CENTER FOR NURSING & REHABILITATION	Craig	76	0	0
HEAVENER NURSING & REHAB	Le Flore	66	0	0
HENNESSEY NURSING & REHAB	Kingfisher	35	0	0
HENRYETTA COMMUNITY SKILLED HEALTHCARE & REHAB	Okmulgee	26	0	0
HENSLEY NURSING & REHAB	Beckham	35	0	0
HERITAGE AT BRANDON PLACE HEALTH & REHABILITATION	Oklahoma	83	7	1
HERITAGE HILLS LIVING & REHABILITATION CENTER	Pittsburg	NA	0	0
HERITAGE MANOR	Oklahoma	55	0	0
HERITAGE PARK	Oklahoma	51	0	0
HERITAGE SKILLED NURSING AND THERAPY	Pottawatomie	58	0	0
HERITAGE VILLA NURSING CENTER	Washington	57	0	0
HERITAGE VILLAGE NURSING HOME	Hughes	65	0	0
HIGHER CALL NURSING CENTER	Ottawa	*	*	*
HIGHLAND PARK HEALTH CARE	Okmulgee	69	0	0
HILL NURSING HOME, INC.	McCurtain	42*	0*	0*
HILLCREST MANOR NURSING CENTER	Kay	49	0	0
HOBART NURSING & REHABILITATION	Kiowa	36	0	0
HOLIDAY HEIGHTS HEALTHCARE	Cleveland	47	2	2
HOMESTEAD OF HUGO	Choctaw	54	0	0
IGNITE MEDICAL RESORT ADAMS PARC	Washington	50	0	0
IGNITE MEDICAL RESORT NORMAN, LLC	Cleveland	32	0	0
IGNITE MEDICAL RESORT OKC, LLC	Oklahoma	67	0	0
JAN FRANCES CARE CENTER	Pontotoc	44	0	0
KINGWOOD SKILLED NURSING AND THERAPY	Oklahoma	61	0	0
LAKE COUNTRY NURSING CENTER	Love	51	0	0
LAKELAND MANOR, INC	Carter	36*	0*	0*
LAKEVIEW NURSING & REHAB	McIntosh	50	0	0
LANDMARK OF MIDWEST CITY REHABILITATION AND NURSIN	Oklahoma	58	0	0
LANE NURSING & VENTILATOR CARE	Rogers	49	0	0
LATIMER NURSING HOME	Latimer	22	0	0
LEISURE VILLAGE HEALTH CARE CENTER	Tulsa	85	0	0
LEXINGTON NURSING HOME, INC.	Cleveland	39	0	0
LINDSAY NURSING & REHAB	Garvin	40	0	0
LINWOOD VILLAGE NURSING & RETIREMENT APTS	Payne	41	0	0
MAGNOLIA CREEK SKILLED NURSING AND THERAPY	Jackson	91	0	0
MANGUM SKILLED NURSING AND THERAPY	Greer	42	0	1

Provider Name	County	Current Census	Resident Cases	Staff Cases
MAPLE HEALTHCARE AND REHAB	Ottawa	27	0	0
MAPLE LAWN NURSING AND REHABILITATION	Blaine	37	0	0
MAPLEWOOD CARE CENTER	Tulsa	82	49	9
MARLOW NURSING & REHAB	Stephens	30	0	0
MCALESTER NURSING & REHAB	Pittsburg	42	0	0
MCLOUD NURSING CENTER	Pottawatomie	34	0	0
MCMAHON-TOMLINSON NURSING CENTER	Comanche	84	0	0
MEADOWBROOK NURSING CENTER	Mayes	29	0	0
MEADOWLAKE ESTATES	Cleveland	119	0	0
MEDICAL PARK WEST REHABILITATION & SKILLED CARE	Cleveland	96	0	0
MEDICALODGES DEWEY	Washington	36	1	0
MEEKER NURSING CENTER	Lincoln	36	0	0
MEMORIAL HEIGHTS NURSING CENTER	McCurtain	54	0	0
MEMORIAL NURSING CENTER	Tillman	17	0	1
MEMORY CARE CENTER AT EMERALD	Rogers	59	0	0
MERIDIAN NURSING HOME	Stephens	33	0	0
MIAMI NURSING CENTER, LLC	Ottawa	62	0	1
MID-DEL SKILLED NURSING AND THERAPY	Oklahoma	47	0	0
MITCHELL MANOR	Pittsburg	64	0	0
MONROE MANOR	Delaware	38	0	0
MONTEREAU, INC	Tulsa	63	0	0
MONTEVISTA REHABILITATION AND SKILLED CARE	Comanche	86	0	0
MOORELAND HERITAGE MANOR	Woodward	288	0	0
MUSCOGEE (CREEK) NATION SKILLED NURSING FACILITY	Okmulgee	*	0*	0*
MUSKOGEE NURSING CENTER	Muskogee	33	0	1
NEW HOPE RETIREMENT & CARE CENTER	Pittsburg	50	0	0
NOBLE HEALTH CARE CENTER	Cleveland	89	0	0
NORTH COUNTY CENTER FOR NURSING AND REHABILITATION	Tulsa	38	0	0
NORTH WINDS LIVING CENTER	Oklahoma	26	0	0
NORTHWEST NURSING CENTER	Oklahoma	55	1	0
NOWATA NURSING CENTER	Nowata	28	0	0
OAK HILLS LIVING CENTER	Oklahoma	96	0	0
OAKRIDGE NURSING CENTER	Bryan	55	0	0
OK VETERANS CENTER, TALIHINA	Latimer	45	0	0
OKEMAH CARE CENTER	Okfuskee	40	1	0
OKLAHOMA MEMORY CARE INSTITUTE	Tulsa	28	0	0
OSAGE NURSING HOME, LLC	Nowata	26	0	0
PARC PLACE MEDICAL RESORT	Oklahoma	26	0	1

Provider Name	County	Current Census	Resident Cases	Staff Cases
PARK PLACE HEALTHCARE AND REHAB	Oklahoma	48	0	0
PARKHILL NORTH NURSING HOME	Mayes	37*	0*	0*
PARKLAND MANOR LIVING CENTER	Lincoln	24	0	0
PAULS VALLEY CARE CENTER	Garvin	22	0	0
PERRY GREEN VALLEY NURSING CENTER, LLC	Noble	41	0	0
PLEASANT VALLEY HEALTH CARE CENTER	Muskogee	77	0	0
POCOLA HEALTH AND REHAB	Le Flore	45	0	0
PONCA CITY NURSING & REHABILITATION CENTER	Kay	77	0	0
PURCELL CARE CENTER	McClain	37	0	0
QUAIL RIDGE LIVING CENTER, INC	Delaware	70	0	0
RAINBOW HEALTH CARE COMMUNITY AND RAINBOW ASSISTED	Creek	71	0	0
RAINBOW TERRACE CARE CENTER	Okfuskee	29	0	0
RANCH TERRACE NURSING HOME	Creek	*	0*	0*
RANCHWOOD NURSING CENTER	Canadian	114	0	0
RIVER OAKS SKILLED NURSING AND THERAPY	Canadian	77	0	0
RIVER VALLEY SKILLED NURSING AND THERAPY	Custer	65	0	0
RIVERSIDE HEALTH SERVICES	Le Flore	39*	0*	0*
ROLLING HILLS CARE CENTER	Rogers	44	0	0
RUTH WILSON HURLEY MANOR	Coal	36	0	0
SAINT SIMEONS EPISCOPAL HOME	Tulsa	145	0	1
SAND SPRINGS NURSING AND REHABILITATION	Tulsa	59	0	0
SEILING NURSING CENTER	Dewey	23	0	0
SEMINOLE CARE AND REHABILITATION CENTER	Seminole	83	0	0
SEMINOLE PIONEER NURSING HOME	Seminole	*	0*	0*
SENIOR SUITES HEALTHCARE	Tulsa	80	0	0
SENIOR VILLAGE HEALTHCARE	McClain	39	6	5
SEQUOYAH EAST NURSING CENTER, LLC	Sequoyah	57	0	0
SEQUOYAH MANOR, LLC	Sequoyah	54	6	3
SEQUOYAH POINTE LIVING CENTER	Tulsa	46	0	0
SEQUOYAH POINTE SKILLED NURSING AND THERAPY	Cherokee	55	0	0
SHADY REST CARE CENTER	Mayes	44	0	0
SHANOAN SPRINGS NURSING AND REHABILITATION	Grady	50	0	0
SHARE MEDICAL CENTER	Woods	30	0	0
SHATTUCK NURSING CENTER	Ellis	39*	0*	0*
SHAWN MANOR NURSING HOME	Kay	28	0	0
SHAWNEE CARE CENTER	Pottawatomie	61	0	0
SHAWNEE COLONIAL ESTATES NURSING HOME	Pottawatomie	69	0	0
SHERWOOD MANOR NURSING HOME	Tulsa	62	0	0

Provider Name	County	Current Census	Resident Cases	Staff Cases
SIENNA EXTENDED CARE & REHAB	Oklahoma	75	0	0
SKIATOOK NURSING HOME LLC	Osage	36	0	0
SOUTH PARK EAST	Oklahoma	26	0	0
SOUTH POINTE REHABILITATION AND CARE CENTER	Oklahoma	167	0	0
SOUTHBROOK HEALTHCARE, INC	Carter	44	0	0
SOUTHERN HILLS REHABILITATION CENTER	Tulsa	72	2	0
SOUTHERN OAKS CARE CENTER	Pawnee	35	0	0
SOUTHERN POINTE LIVING CENTER	Bryan	36	0	0
SPANISH COVE HOUSING AUTHORITY	Canadian	48	0	0
SPIRO NURSING HOME, INC.	Le Flore	55	0	0
ST. ANN'S SKILLED NURSING AND THERAPY	Oklahoma	104	0	0
STILLWATER CREEK SKILLED NURSING AND THERAPY	Payne	76	0	0
STILWELL NURSING AND REHAB	Adair	66	0	0
STROUD HEALTH CARE CENTER SOUTH	Lincoln	50	0	0
SUMMERS HEALTHCARE, LLC	Blaine	21	0	0
SUNSET ESTATES OF PURCELL	McClain	42	0	0
TALIHINA MANOR	Le Flore	29	0	0
TEMPLE MANOR NURSING HOME	Cotton	44	0	0
THE COMMONS	Garfield	86	0	0
THE COTTAGE EXTENDED CARE	Tulsa	80	0	0
THE FOUNTAINS AT CANTERBURY	Oklahoma	*	0*	0*
THE GARDENS	Creek	51	0	0
THE GOLDEN RULE HOME	Pottawatomie	43	0	0
THE GRAND AT BETHANY SKILLED NURSING AND THERAPY	Oklahoma	95	0	0
THE HEALTH CENTER AT CONCORDIA	Oklahoma	28	0	0
THE HIGHLANDS AT OWASSO	Tulsa	86	1	5
THE KING'S DAUGHTERS & SONS NURSING HOME	Bryan	45	0	0
THE LAKES	Oklahoma	55	0	0
THE LIVING CENTER	Garfield	18	0	0
THE LODGE AT BROOKLINE	Oklahoma	49*	0*	0*
THE OAKS HEALTHCARE CENTER	Le Flore	85	0	0
THE REGENCY SKILLED NURSING AND THERAPY	Pottawatomie	89	0	0
THE SPRINGS SKILLED NURSING AND THERAPY	Muskogee	84	0	2
THE TIMBERS SKILLED NURSING AND THERAPY	Oklahoma	90	11	8
THE VILLAGES AT SOUTHERN HILLS	Tulsa	87	3	2
THE WILSHIRE SKILLED NURSING AND THERAPY	Oklahoma	24	0	0
THE WOLFE LIVING CENTER AT SUMMIT RIDGE	Oklahoma	40*	0*	0*
THUNDER CARE AND REHABILITATION	Cleveland	73	0	0

Provider Name	County	Current Census	Resident Cases	Staff Cases
TIDWELL LIVING CENTER	Latimer	33*	0*	0*
TOWN OF VICI NURSING HOME	Dewey	40	2	0
TRINITY WOODS, INC.	Tulsa	61	0	0
TULSA NURSING CENTER	Tulsa	84	0	0
TUSCANY VILLAGE NURSING CENTER	Oklahoma	113	0	0
TUTTLE CARE CENTER	Grady	38	12	0
24TH PLACE	Cleveland	62	0	0
UNIVERSITY PARK SKILLED NURSING AND THERAPY MEMORY	Cherokee	65	0	0
UNIVERSITY VILLAGE RETIREMENT COMMUNITY	Tulsa	68	0	0
VIAN NURSING & REHAB, LLC	Sequoyah	52	0	0
VILLAGE HEALTH CARE CENTER	Tulsa	45	0	0
WAGONER HEALTH & REHAB	Wagoner	49	3	2
WALNUT GROVE LIVING CENTER	Pittsburg	65	0	1
WARR ACRES NURSING CENTER	Oklahoma	38	0	0
WASHITA VALLEY LIVING CENTER	Garvin	40	0	0
WESTBROOK HEALTHCARE, INC	Jefferson	26	0	0
WESTERN SKILLED NURSING AND THERAPY	Harper	27	0	0
WESTHAVEN NURSING HOME	Payne	63	0	0
WEWOKA HEALTHCARE CENTER	Seminole	35	0	0
WHISPERING OAKS	Carter	*	0*	0*
WILDEWOOD SKILLED NURSING AND THERAPY	Oklahoma	64	0	0
WILKINS HEALTH & REHABILITATION COMMUNITY	Stephens	103	0	0
WILLOW CREEK HEALTH CARE	Logan	48	0	0
WILLOW HAVEN NURSING HOME	Kay	33	0	0
WILLOW PARK HEALTH CARE CENTER	Comanche	76	0	0
WILSON NURSING CENTER	Carter	25	0	0
WINDRIDGE NURSING AND REHABILITATION CENTER	Ottawa	35	0	0
WINDSOR HILLS NURSING CENTER	Oklahoma	60	0	0
WOODLANDS SKILLED NURSING AND THERAPY	Okmulgee	61	0	0
WOODVIEW HOME, INC.	Carter	40	0	0
WOODWARD SKILLED NURSING AND THERAPY	Woodward	55	15	11
YORK MANOR NURSING HOME	Muskogee	42	0	0
ZARROW POINTE	Tulsa	56	0	0

Source: Data from COVID-19 Nursing Home Data Week ending 10/30/2022 Notes: *Facility did not report data/had missing data for 1 or more weeks.

Additional data can be found at https://data.cms.gov/covid-19/covid-19-nursing-home-data

ACKNOWLEDGEMENT

The weekly report is made by possible through the efforts of county and city public health and healthcare professionals.

.....

NOTES

Every effort is made to ensure accuracy and the data is up-to-date for the time period reported.

DISCLAIMER

The purpose of publishing aggregated statistical COVID-19 data through the OSDH Dashboard, the Executive Order Report, and the Weekly Epidemiology and Surveillance Report is to support the needs of the general public in receiving important and necessary information regarding the state of the health and safety of the citizens of Oklahoma. These resources may be used only for statistical purposes and may not be used in any way that would determine the identity of any reported cases.