OKLAHOMA COVID-19 WEEKLY REPORT

Weekly Epidemiology and Surveillance Report October 23-29, 2022



PURPOSE To provide up-to-date weekly epidemiological data on COVID-19 in Oklahoma.

WEEKLY SUMMARY FOR OCTOBER 23-29, 2022

Cases ¹	
Previously Reported Cases	1,208,316
New Cases week of October 23-29, 2022	2,088
Total Cumulative Cases	1,211,210
Deaths	
Previously Reported Deaths	14,961
Newly Reported Deaths	31
Total Deaths	14,992

.....

1. Weekly case total is based on the number of cases with a symptom onset/specimen collection date in the given time frame. The cumulative total includes new cases as well as older cases identified as a result of delayed reported.

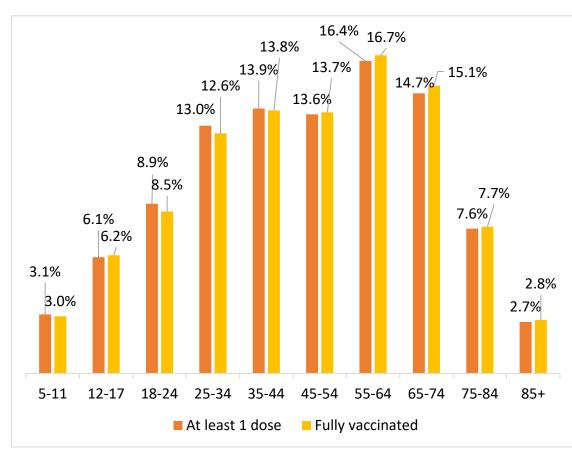
COVID- 19 VACCINE DATA BY TOTAL AND KEY METRICS¹

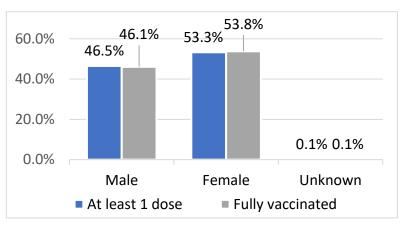
	Oct 23 – Oct 29	Total Number
Doses Administered	34,900	5,305,365
At least 1 dose ²	1,136	2,272,886
Fully vaccinated ³	970	1,929,021

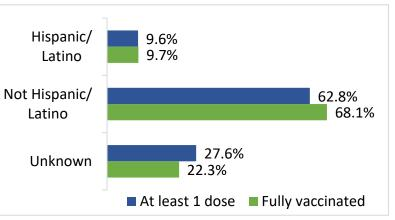
1. Doses administered amount does not include doses administered by federal entities in Oklahoma.

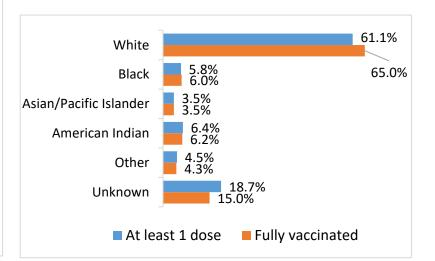
2. At least one does refers to individuals (ages 5 years+) receiving Pfizer and Moderna COVID-19 vaccines and/or receiving single shot of J&J/Janssen Vaccine.

3. Fully vaccinated refers to individuals (ages 5 years+) fully vaccinated after receiving either Pfizer and/or Moderna COVID-19 vaccines (both doses) and/or receiving single shot of J&J/Janssen Vaccine.









COVID-19 VACCINATIONS IN OKLAHOMA - FEDERAL AND STATE, AS OF OCTOBER 27, 2022

		Adult Rate	•		At Least One Dose		
	Count*	per 100K	2,911,120	2,903,056	2,819,495	2,636,912	703,978
Total Doses Administered	6,448,042	196,786	people total (US – 80.1%)	people 5+ (US – 84.7%)	people 12+ (US – 89.3%)	people 18+ (US – 91.1%)	people 65+ (US – 95.0%)
Additional doses (booster/3 rd) Administered**	945,977	N/A	73.6%	78.4%	84.8% Fully Vaccinated	87.8%	95.0%
*Includes state an doses.	d federal adn	ninistered	2,355,919 people total (US - 68.4%)	2,352,977 people 5+ (US - 72.5%)	2,286,711 People 12+ (US - 76.6%)	2,136,053 people 18+ (US - 78.1%)	583,021 people 65+ (US – 93.2%)

63.6%

** Data as of October 20, 2022. CDC COVID Data Tracker is no longer updating this information.

Percent of 5+ Population with At Least 1 Dose- Oklahoma Counties

68.8%

County	At Least 1 Dose (%)	County	At Least 1 Dose (%)	County	At Least 1 Dose (%)	County	At Least 1 Dose (%)	County	At Least 1 Dose (%)
Adair	60.3%	Cotton	63.8%	Jackson	69.3%	McIntosh	66.9%	Roger Mills	45.2%
Alfalfa	54.9%	Craig	72.6%	Jefferson	53.8%	Murray	56.6%	Rogers	60.3%
Atoka	45.2%	Creek	55.9%	Johnston	55.5%	Muskogee	72.8%	Seminole	68.9%
Beaver	41.9%	Custer	62.5%	Kay	56.3%	Noble	79.8%	Sequoyah	58.7%
Beckham	52.0%	Delaware	58.8%	Kingfisher	59.9%	Nowata	63.1%	Stephens	62.5%
Blaine	59.1%	Dewey	31.2%	Kiowa	64.5%	Okfuskee	57.5%	Texas	62.3%
Bryan	57.3%	Ellis	43.2%	Latimer	42.9%	Oklahoma	92.1%	Tillman	64.2%
Caddo	83.6%	Garfield	65.8%	LeFlore	50.9%	Okmulgee	53.7%	Tulsa	84.9%
Canadian	80.1%	Garvin	59.7%	Lincoln	52.7%	Osage	45.7%	Wagoner	62.1%
Carter	60.1%	Grady	51.0%	Logan	46.2%	Ottawa	52.6%	Washington	62.5%
Cherokee	72.7%	Grant	53.5%	Love	57.1%	Pawnee	63.6%	Washita	50.5%
Choctaw	46.1%	Greer	45.4%	Major	61.1%	Payne	64.9%	Woods	53.4%
Cimarron	44.5%	Harmon	63.2%	Marshall	60.8%	Pittsburg	58.9%	Woodward	47.9%
Cleveland	78.2%	Harper	54.7%	Mayes	58.8%	Pontotoc	68.4%		
Coal	51.7%	Haskell	52.5%	McClain	63.2%	Pottawatomie	67.8%		
Comanche	83.6%	Hughes	58.8%	McCurtain	48.1%	Pushmataha	44.4%		

Source: CDC COVID Data Tracker – COVID-19 Vaccinations in the United States and COVID-19 Integrated County View. Posted: 10/27/2022.

59.5%

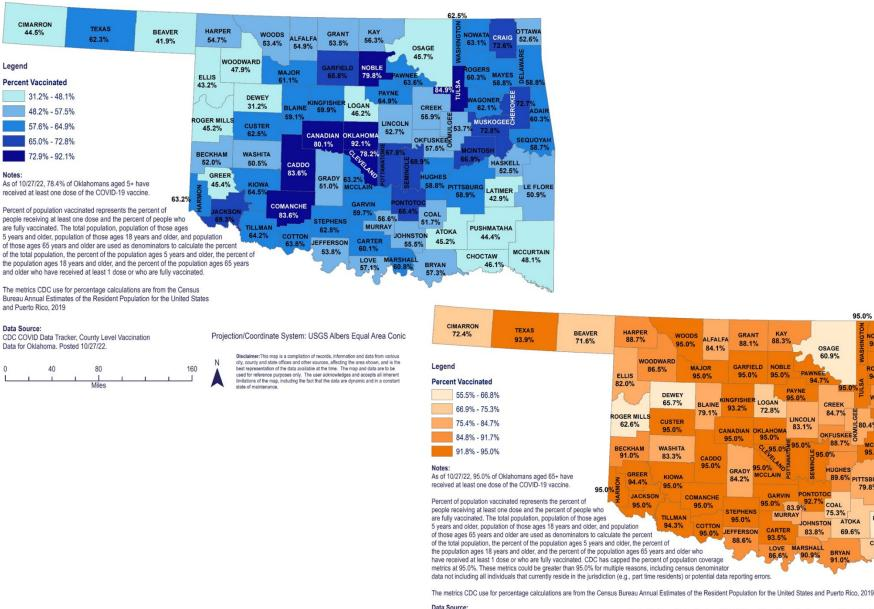
COVID-19 Weekly Epidemiology Report / October 23 - 29, 2022 / Updated November 2, 2022

		Total Population ≥5 years of age	People who received at least 1 dose	People who are fully vaccinated
Oklahoma		3,727,267	2,272,886 (61.0%)	1,929,991 (51.8%)
Gender				
	Male	1,841,326 (49.4%)	1,057,449 (57.4%)	890,195 (48.3%)
	Female	1,885,941 (50.6%)	1,212,361 (64.3%)	1,037,844 (55.0%)
	Unknown		3,076	1,952
Age group				
	5-11	376,571 (10.1%)	70,015 (18.6%)	56,933 (15.1%)
	12-17	323,433 (8.7%)	138,026 (42.7%)	119,100 (36.8%)
	18-24	381,974 (10.2%)	200,643 (52.5%)	164,051 (42.9%)
	25-34	545,036 (14.6%)	293,956 (53.9%)	242,410 (44.5%)
	35-44	505,948 (13.6%)	315,136 (62.3%)	265,752 (52.5%)
	45-54	451,176 (12.1%)	308,467 (68.4%)	263,096 (58.3%)
	55-64	489,970 (13.1%)	371,516 (75.8%)	320,893 (65.5%)
	65-74	380,547 (10.2%)	333,241 (87.6%)	290,612 (76.4%)
	75-84	197,625 (5.3%)	171,607 (86.8%)	149,037 (75.4%)
	85+	74,987 (2.0%)	62,218 (83.0%)	53,016 (70.7%)
Race				
	White	2,889,695 (77.5%)	1,388,345 (48.0%)	1,253,749 (43.4%)
	Black	330,151 (8.9%)	132,061 (40.0%)	115,321 (34.9%)
	Asian/PI	107,435 (2.9%)	78,445 (73.0%)	68,433 (63.7%)
	American Indian	399,986 (10.7%)	146,598 (36.7%)	119,520 (29.9%)
	Other	-	101,772	82,500
	Unknown	-	425,665	290,468
Ethnicity				
	Hispanic or Latino	403,212 (10.8%)	217,821 (54.0%)	186,721 (46.3%)
	Not Hispanic or Latino	3,324,055 (89.2%)	1,427,510 (42.9%)	1,313,611 (39.5%)
	Unknown	-	627,555	429,659

STATE ADMINISTERED COVID- 19 VACCINATION DEMOGRAPHICS*

Note: Fully vaccinated refers to individuals (ages 5 years+) completing series after receiving either Pfizer and/or Moderna COVID-19 vaccines (both doses) and/or receiving single shot of J&J/Janssen Vaccine. Data Source: 1. Vintage 2020 bridged-race postcensal population estimates files contain estimates of the resident population of the United States as of April 1, 2010 - July 1, 2020 (based on the 2010 census). Released by the National Center for Health Statistics (NCHS) 2. Vaccination Reporting Specification (CVRS) Dataset - Oklahoma State Immunization Information System (OSIIS); Data reflect information entered as of 11:59PM 10/29/2022. *Data does not include doses administered by federal entities in Oklahoma.

OKLAHOMA COVID-19 AT LEAST 1 DOSE COUNTY LEVEL VACCINE ADMINISTRATION FOR AGES 5+ AND 65+





Legend

Notes

95.0%

OSAGE

60.9%

CREEK

84.7%

OKFUSKEE

HUGHES

COAL

75.3%

ATOKA

69.6%

BRYAN

91.0%

95.0%

PONTOTO

JOHNSTON

83.8%

90.9%

92.7%

LOVE MARSHALL

88.7%

PAWNEE

94.7%

GRANT

88.1%

95.0%

CANADIAN OKLAHOMA

95.0%

INGEISHER

93.2%

GRADY

84 2%

STEPHENS

95.0%

JEFFERSON

88.6%

GARFIELD NOBLE

LOGAN

72.8%

88.3%

95.0%

€ 95.0% 95.0%

GARVIN

CARTER

86.6%

93 5%

MURRAY

95.0%

PAYNE

LINCOLN

83.1%

ALFALFA

84.1%

MA IOR

95.0%

BLAINE

79.1%

CADDO

95 0%

COMANCHE

95.0%

COTTON

OTTAM

出 83.5%

ADA

93.7

89.2%

LE FLORE

82.5%

MCCURTAIN

72.6%

SEQUOYAH

¥95.0%

NOWATA CRAIG 91.6%

91.7%

HASKELL

55.5%

PUSHMATAHA

66.8%

CHOCTAW

73.1%

82.4%

95.0% 95.0%

ROGERS 94.9% MAYES

WAGONER

80.4% 95.0%

MCINTOSH

95.0%

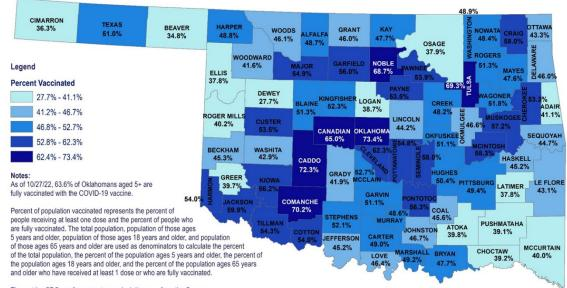
89.6% PITTSBURG LATIMER

79.8%

90.8%

MUSKOGEE 5

OKLAHOMA COVID-19 FULLY VACCINATED COUNTY LEVEL VACCINE ADMINISTRATION FOR AGES 5+ AND 65+



The metrics CDC use for percentage calculations are from the Census Bureau Annual Estimates of the Resident Population for the United States and Puerto Rico, 2019

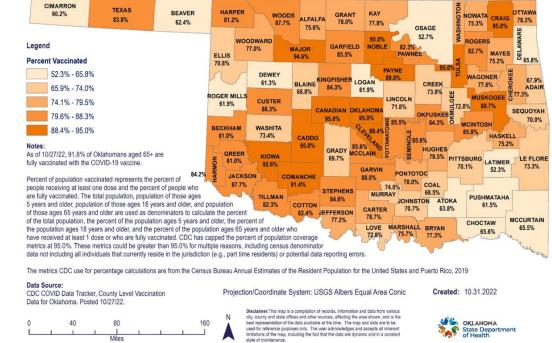
Data Source:

CDC COVID Data Tracker, County Level Vaccination Data for Oklahoma. Posted 10/27/22.



Projection/Coordinate System: USGS Albers Equal Area Conic Disclaimer: This map is a compilation of records, information and data from various oity, county and state offices and other sources, affecting the area shown, and is the

best representation of the data available at the time. The map and data are to be used for reference purposes only. The user acknowledges and accepts all inherent limitations of the map, including the fact that the data are dynamic and in a constant

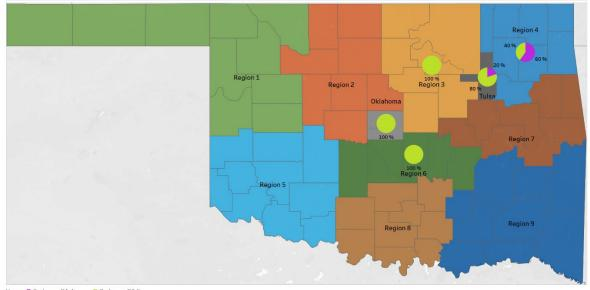


Miles

76.3%

COVID-19 VARIANT STRAINS SEQUENCED*

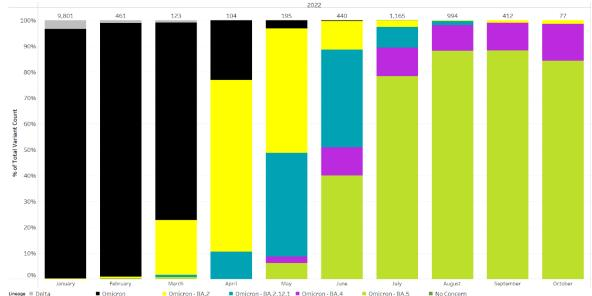
Variant Proportions by Region, Dates of Specimen Collection: October 8, 2022 - October 17, 2022, (N=18):



Lineage Omicron - BA.4 Omicron - BA.5

*No results for sequenced specimens collected between 10/8-10/17 were available at the time of this report for Region 1, 2, 5, 7, 8, and 9..

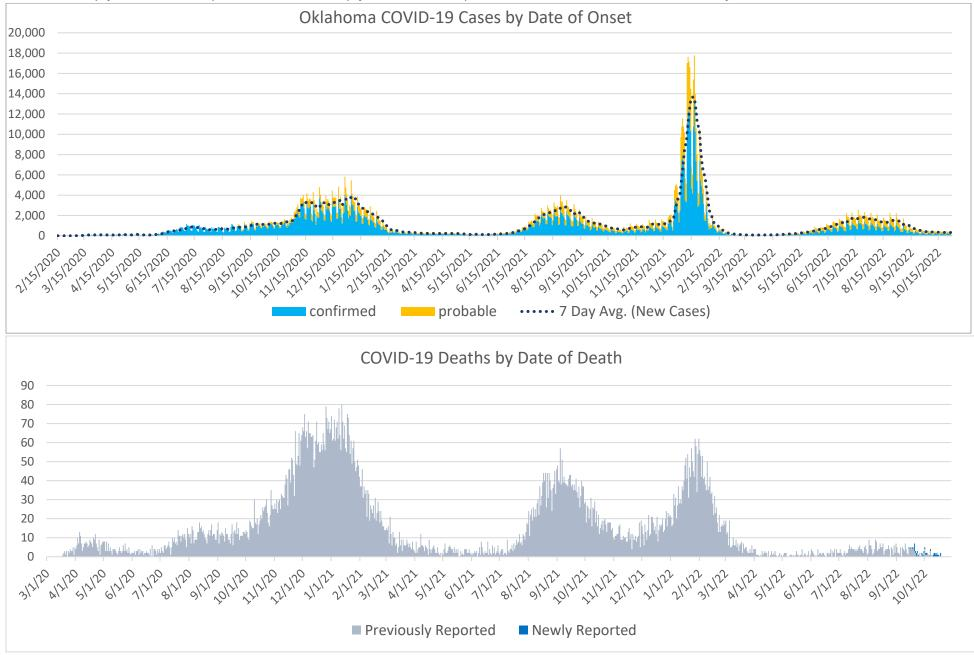
Monthly Proportion of Variant Lineages, Oklahoma, January 1, 2022 - October 31, 2022 (N=13,772)



<u>Note</u>: Data presented represent samples sequenced by the Oklahoma Public Health Lab (PHL) or other Reference Labs that reported the results to the OSDH. The PHL sequences all samples which are received and that meet necessary sample collection and specimen quality requirements. As additional samples are sequenced, these percentages may change.

CASES AND DEATHS

New cases (by date of onset) and new deaths (by date of death) of COVID-19 in Oklahoma, February 2020 - October 2022



Please note the different axes for new cases (top-from 0 to 20,000 for new cases) and new deaths (bottom-from 0 to 90 for new deaths).

	Case			aths	2022	2022
	count (%) ¹		coun	nt (%) ¹	Incidence Rate ²	Mortality Rate
Oklahoma	478,8	31	2,3	393	12,028.6	60.1
Gender						
Male	208,727	(43.6)	1,340	(56.0)	10,588.9	68.0
Female	270,104	(56.4)	1,053	(44.0)	13,440.7	52.4
Unknown	0	(0.0)	0	(0.0)		
Age group						
Under 1- 4	19,512	(4.1)	3	(0.1)	7,696.6	1.2
5-11	28,421	(5.9)	1	(0.0)	7,547.3	0.3
12-17	32,488	(6.8)	0	(0.0)	10,044.7	0.0
18-24	54,698	(11.4)	4	(0.2)	14,319.8	1.0
25-34	81,943	(17.1)	18	(0.8)	15,034.4	3.3
35-44	72,741	(15.2)	56	(2.3)	14,377.2	11.1
45-54	61,134	(12.8)	138	(5.8)	13,549.9	30.6
55-64	56,215	(11.7)	341	(14.2)	11,473.2	69.6
65-74	40,179	(8.4)	566	(23.7)	10,558.2	148.7
75-84	22,279	(4.7)	708	(29.6)	11,273.4	358.3
85+	9,172	(1.9)	558	(23.3)	12,231.5	744.1
Unknown	49	(0.0)	0	(0.0)		
Race						
American Indian or Alaska Native	58,775	(12.3)	117	(4.9)	15,379.9	30.6
Asian or Pacific Islander	6,864	(1.4)	14	(0.6)	6,523.6	13.3
Black or African American	28,498	(6.0)	116	(4.8)	9,186.7	37.4
At Least 2 or More Races	982	(0.2)	3	(0.1)	381.5	1.2
White	235,601	(49.2)	1,470	(61.4)	8,052.5	50.2
Unknown/Other	148,111	(30.9)	673	(28.1)		
Ethnicity						
Hispanic or Latino	28,618	(6.0)	56	(2.3)	6,324.6	12.4
Not Hispanic or Latino	258,997	(54.1)	1,303	(54.5)	7,340.6	36.9
Unknown/Other	191,216	(39.9)	1,034	(43.2)		

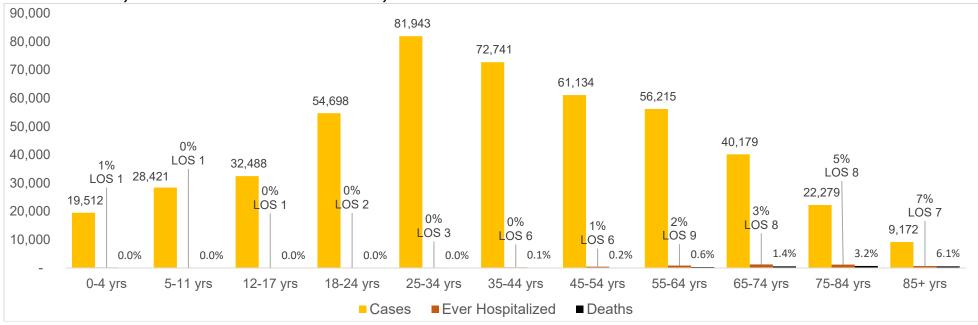
DEMOGRAPHIC INFORMATION FOR 2022 CASES AS OF NOVEMBER 2, 2022

1. Percentages may not add up to 100 due to rounding. 2. Rate per 100,000 population based on 2020 Census Population data.

NEW CASES FOR WEEK OF OCTOBER 23-29, AND HOSPITALIZATIONS AND DEATHS OCCURRING IN THE PAST 90 DAYS

Age group	Percentage of Population Fully Vaccinated	New Cases (%)	Hospitalizations Admitted in the Past 90 Days (%)	Deaths Occurring in the Past 90 Days (%)
Under 1- 4	-	125 (6.0%)	38 (4.4%)	0 (0.0%)
5-11	15.1%	79 (3.8%)	11 (1.3%)	0 (0.0%)
12-17	36.8%	59 (2.8%)	5 (0.6%)	0 (0.0%)
18-24	42.9%	169 (8.1%)	8 (0.9%)	0 (0.0%)
25-34	44.5%	276 (13.2%)	23 (2.7%)	0 (0.0%)
35-44	52.5%	274 (13.1%)	33 (3.8%)	5 (1.9%)
45-54	58.3%	242 (11.6%)	64 (7.4%)	12 (4.6%)
55-64	65.5%	282 (13.5%)	121 (14.0%)	28 (10.6%)
65-74	76.4%	288 (13.8%)	205 (23.6%)	45 (17.1%)
75-84	75.4%	200 (9.6%)	215 (24.8%)	91 (34.6%)
85+	70.7%	94 (4.5%)	144 (16.6%)	82 (31.2%)
Unknown	-	0 (0.0%)	0 (0.0%)	0 (0.0%)

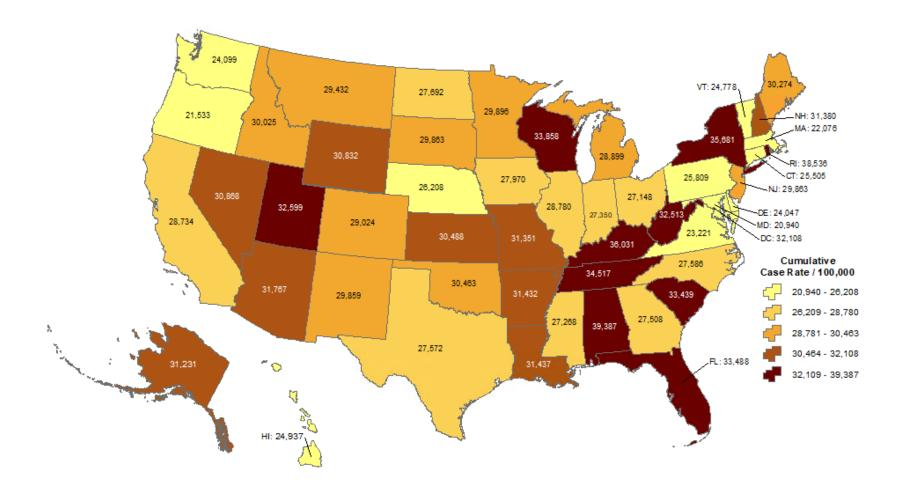
2022 CASES, PERCENT HOSPITALIZED, AVERAGE LENGTH OF STAY AND DEATHS BY AGE GROUP



COVID-19 Weekly Epidemiology Report / October 23 - 29, 2022 / Updated November 2, 2022

OKLAHOMA IN COMPARISON Cumulative incidence of reported COVID-19 cases

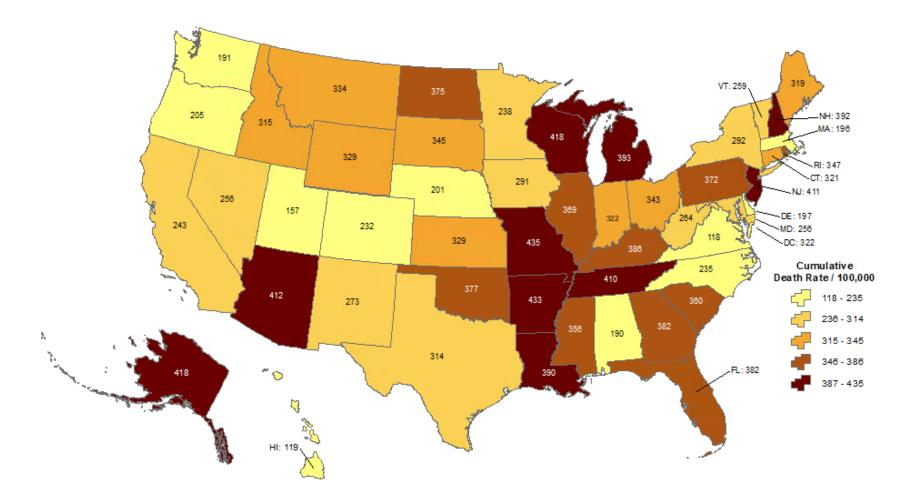
Oklahoma ranks **21** (out of all States and DC) in the cumulative incidence (per 100,000 persons) of reported COVID-19 cases in the US.



Data from CDC. Available at <u>https://www.cdc.gov/covid-data-tracker/index.html</u> Data as of November 1, 2022

Cumulative death rate of reported COVID-19 cases

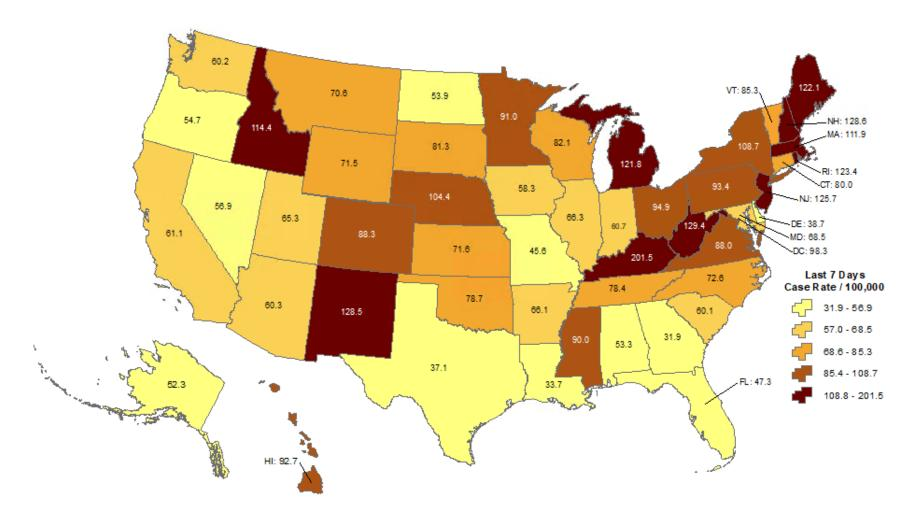
Oklahoma ranks **14** (out of all States and DC) in the cumulative death rate (per 100,000 persons) of reported COVID-19 cases in the US.



Data from CDC. Available at <u>https://www.cdc.gov/covid-data-tracker/index.html</u> Data as of November 1, 2022

Cumulative incidence of reported COVID-19 cases in last 7 days

Oklahoma ranks **25** (out of all States and DC) in the cumulative incidence (per 100,000 persons) of reported COVID-19 cases in the last 7 days.



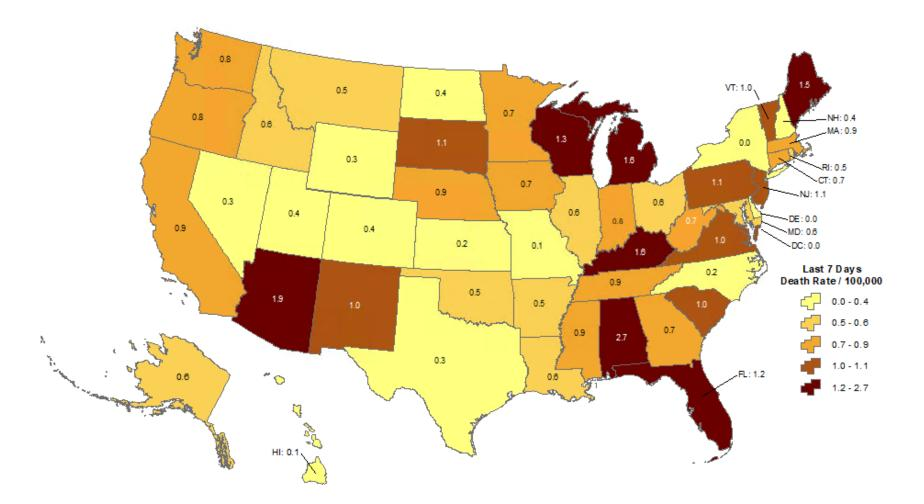
Data from CDC. Available at https://www.cdc.gov/covid-data-tracker/index.html

Data as of November 1, 2022

NOTE: Totals per 100,000 people in the last 7 days are calculated as the 7-day moving average of new cases or deaths (October 4, 2022 + 6 preceding days divided by 7) per 100,000 people using the U.S. Census Bureau, 2019.

Cumulative death rate of reported COVID-19 cases in last 7 days

Oklahoma ranks **35** (out of all States and DC) in the cumulative death rate (per 100,000 persons) of reported COVID-19 cases in the last 7 days.

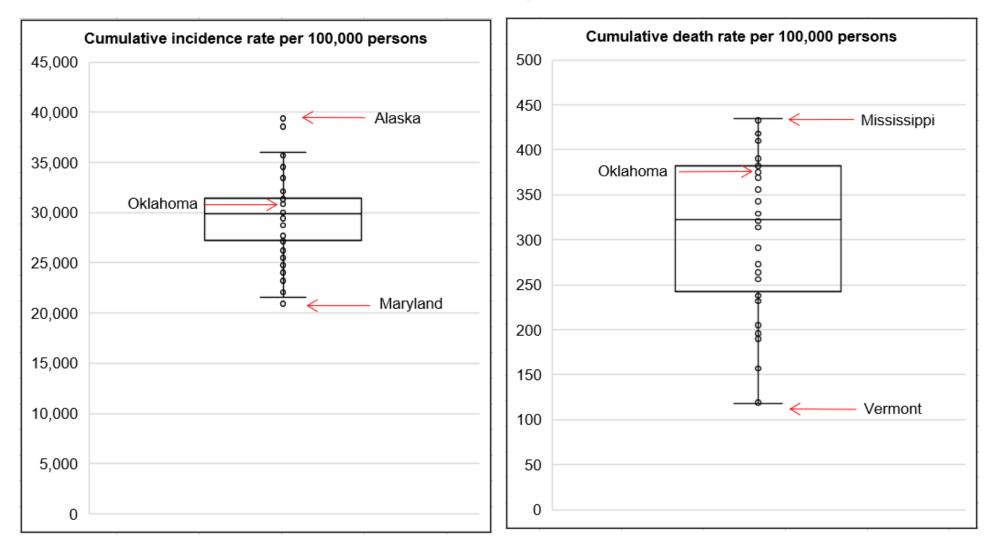


Data from CDC. Available at <u>https://www.cdc.gov/covid-data-tracker/index.html:</u>

Data as of November 1, 2022

NOTE: Totals per 100,000 people in the last 7 days are calculated as the 7-day moving average of new cases or deaths (October 4, 2022 + 6 preceding days divided by 7) per 100,000 people using the U.S. Census Bureau, 2019.

Cumulative incidence and cumulative death rate of reported COVID-19 cases



Interpretation: Oklahoma has cumulative incidence rate that is between the 50th and 75th percentile of the US and cumulative death rate that is just below the 75th percentile for the US.

Data from CDC. Available at <u>https://www.cdc.gov/covid-data-tracker/index.html</u> Data as of November 1, 2022

OKLAHOMA EXCESS DEATH ANALYSIS

- + indicates observed count above threshold
- Predicted number of deaths from all causes
- average expected number of deaths
- upper bound threshold for excess deaths

Weekly number of deaths (from all causes)

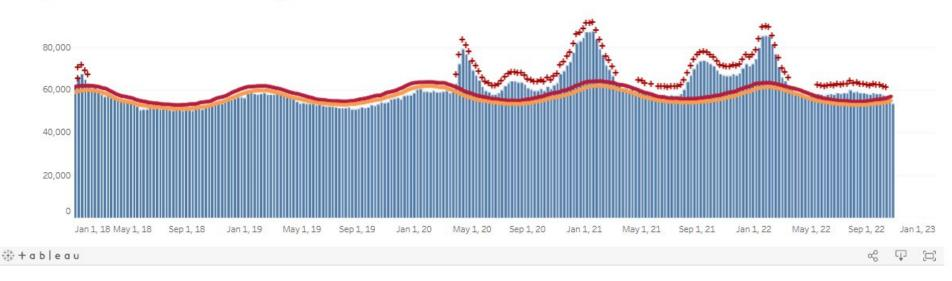


Figure notes: Contains data up to the week-ending date of October 22, 2022. Data in recent weeks are incomplete. Only 60% of the death records are submitted to NCHS within 10 days of the date of death, and completeness varies by jurisdiction.

Source: CDC, National Center for Health Statistics, https://www.cdc.gov/nchs/nvss/vsrr/covid19/excess_deaths.htm#dashboard, accessed November 2, 2022

COVID-19 LONG TERM CARE FACILITY CASES, Week Ending 10/16/22

Provider Name	County	Current Census	Resident Cases	Staff Cases
ACCEL AT CRYSTAL PARK	Oklahoma	55	0	0
ADA CARE CENTER	Pontotoc	40	0	0
AMBASSADOR MANOR NURSING CENTER	Tulsa	114	0	0
ANADARKO NURSING & REHAB	Caddo	69	0	0
ANTLERS MANOR	Pushmataha	34	0	0
ARBOR VILLAGE	Creek	69	0	2
ARTESIAN HOME	Murray	38	0	0
ASCENSION LIVING VIA CHRISTI VILLAGE PONCA CITY	Kay	41	0	0
ASPEN HEALTH AND REHAB	Tulsa	101	0	0
ATOKA MANOR	Atoka	37	0	0
AYERS NURSING HOME	Kiowa	67	0	0
BALLARD NURSING CENTER	Pontotoc	50	0	0
BAPTIST VILLAGE OF OKLAHOMA CITY	Oklahoma	83	0	0
BAPTIST VILLAGE OF OWASSO	Tulsa	58	10	5
BARNSDALL NURSING HOME	Osage	26*	0*	0*
BARTLESVILLE HEALTH AND REHABILITATION COMMUNITY	Washington	60	0	0
BEACON RIDGE	Creek	51	0	0
BEADLES NURSING HOME	Woods	51	0	0
BEARE MANOR	Pittsburg	35	0	0
BEAVER COUNTY NURSING HOME	Beaver	40	1	1
BELL AVENUE NURSING CENTER	Beckham	38	0	0
BELLEVUE HEALTH & REHABILITATION CENTER	Oklahoma	151	18	1
BETTY ANN NURSING CENTER	Delaware	48	0	0
BINGER NURSING AND REHABILITATION	Caddo	32	0	0
BLUE RIVER HEALTHCARE, INC	Johnston	43	0	0
BOYCE MANOR NURSING HOME	Hughes	42	0	0
BRADFORD VILLAGE HEALTHCARE CENTER	Oklahoma	82	0	0
BRENTWOOD EXTENDED CARE & REHAB	Muskogee	48	0	0
BROADWAY LIVING CENTER	Cleveland	81	0	0
BROADWAY MANOR NURSING HOME	Muskogee	71	0	1
BROKEN ARROW NURSING HOME, INC	Tulsa	64	0	0
BROKEN BOW NURSING HOME	McCurtain	59	0	0
BROOKSIDE NURSING CENTER	Marshall	42	0	0
BROOKWOOD SKILLED NURSING AND THERAPY	Oklahoma	108	0	0
BURFORD MANOR	Murray	44	0	0
CALERA MANOR	Bryan	70	0	0
CALLAWAY NURSING HOME	Murray	44	0	0

Provider Name	County	Current Census	Resident Cases	Staff Cases
CAPITOL HILL SKILLED NURSING AND THERAPY	Oklahoma	49	0	0
CARNEGIE NURSING HOME, INC.	Caddo	28	0	0
CEARU MEDICAL RESORT	Tulsa	76	1	1
CEDAR CREST MANOR	Comanche	61	1	1
CEDARCREST CARE CENTER	Tulsa	58	0	1
CHANDLER THERAPY & LIVING CENTER LLC	Lincoln	33	0	2
CHECOTAH NURSING CENTER	McIntosh	38	0	0
CHEROKEE COUNTY NURSING CENTER	Cherokee	93	0	0
CHICKASHA NURSING CENTER, INC	Grady	31	0	0
CHOCTAW NATION NURSING HOME	Pushmataha	23	0	0
CIMARRON NURSING CENTER	Kingfisher	62	0	0
CIMARRON POINTE CARE CENTER	Creek	35	0	0
CLAREMORE SKILLED NURSING AND THERAPY	Rogers	74	0	1
CLEVELAND MANOR NURSING HOME	Pawnee	52	8	2
CLINTON THERAPY & LIVING CENTER	Custer	38	0	0
COLONIAL MANOR II	Harmon	34	0	0
COLONIAL MANOR NURSING HOME	Tulsa	53	0	0
COLONIAL PARK MANOR	Okfuskee	67	0	0
COLONIAL TERRACE CARE CENTER	Mayes	47	0	0
COMMUNITY HEALTH CARE OF GORE	Sequoyah	47	0	0
COMMUNITY HEALTH CENTER	Grant	*	0*	0*
CORDELL CHRISTIAN HOME	Washita	50	0	0
CORN HERITAGE VILLAGE AND REHAB	Washita	76	0	0
CORN HERITAGE VILLAGE AND REHAB OF WEATHERFORD	Custer	65	0	0
COTTONWOOD CREEK SKILLED NURSING & THERAPY	Grady	73	0	0
COUNTRY CLUB CARE NURSING AND REHABILITATION	Stephens	58	0	0
COUNTRYSIDE ESTATES	Muskogee	74	0	0
COVENANT LIVING AT INVERNESS	Creek	25	0	1
COWETA MANOR NURSING HOME	Wagoner	68	0	0
CROSS TIMBERS NURSING AND REHABILITATION	Oklahoma	80	0	0
DR W F & MADA DUNAWAY MANOR	Texas	60	0	0
DRUMRIGHT NURSING HOME	Creek	40	0	0
EASTGATE VILLAGE RETIREMENT CENTER	Muskogee	80	0	0
EASTWOOD MANOR	Ottawa	36	0	0
EDMOND HEALTH CARE CENTER	Oklahoma	77	0	0
EL RENO POST-ACUTE REHABILITATION CENTER	Canadian	41	0	0
ELK CITY NURSING AND REHABILITATION CENTER	Beckham	51	0	0
ELK CROSSING	Stephens	72	0	0
ELMBROOK HOME	Carter	67	0	0

Provider Name	County	Current Census	Resident Cases	Staff Cases
ELMBROOK OF HUGO	Choctaw	48	0	2
ELMWOOD MANOR NURSING HOME	Seminole	38	1	0
EMERALD CARE CENTER CLAREMORE	Rogers	102	5	1
EMERALD CARE CENTER MIDWEST	Oklahoma	64	0	0
EMERALD CARE CENTER SOUTHWEST LLC	Oklahoma	58	0	0
EMERALD CARE CENTER TULSA	Tulsa	60	0	0
ENGLISH VILLAGE SKILLED NURSING AND THERAPY	Jackson	61	0	0
ENID SENIOR CARE	Garfield	56	0	0
EPWORTH VILLA HEALTH SERVICES	Oklahoma	71	0	0
EUFAULA MANOR NURSING AND REHABILITATION CENTER	McIntosh	52	0	0
FAIRFAX MANOR	Osage	25	0	0
FAIRMONT SKILLED NURSING AND THERAPY	Oklahoma	92	0	1
FAIRVIEW FELLOWSHIP HOME FOR SENIOR CITIZENS, INC	Major	63	0	0
FAMILY CARE CENTER OF KINGSTON	Marshall	30	0	0
FIRST SHAMROCK CARE CENTER	Kingfisher	42	0	0
FOREST HILLS CARE AND REHABILITATION CENTER	Tulsa	123	0	0
FORREST MANOR NURSING CENTER	Washington	65	0	0
FORT GIBSON NURSING HOME	Muskogee	44	0	0
FOUNTAIN VIEW MANOR, INC	Okmulgee	79	0	0
FOUR SEASONS REHABILITATION & CARE	Bryan	47	0	2
FRANCISCAN VILLA	Tulsa	89	0	0
GARLAND ROAD NURSING & REHAB CENTER	Garfield	96	0	0
GLENHAVEN RETIREMENT VILLAGE	Grady	44	0	0
GLENWOOD SKILLED NURSING AND THERAPY	Tulsa	78	0	0
GOLDEN AGE NURSING HOME OF GUTHRIE, LLC	Logan	110	0	0
GOLDEN OAKS VILLAGE	Garfield	68	0	0
GRACE SKILLED AND NURSING THERAPY NORMAN	Cleveland	114	3	0
GRACE SKILLED NURSING AND THERAPY JENKS	Tulsa	116	0	0
GRACEWOOD HEALTH & REHAB	Tulsa	55	2	0
GRAN GRANS PLACE	Canadian	30	0	0
GRAND LAKE VILLA	Delaware	59	0	0
GREEN COUNTRY CARE CENTER	Tulsa	75	11	5
GREENBRIER NURSING HOME	Garfield	90	0	0
GREGSTON NURSING HOME, INC.	Stephens	56	0	0
GROVE NURSING CENTER	Delaware	45	0	1
HARRAH NURSING CENTER	Oklahoma	62	0	0
HASKELL CARE CENTER	Muskogee	33	0	0
HASKELL COUNTY NURSING CENTER, INC	Haskell	51	0	0
HEARTSWORTH CENTER FOR NURSING & REHABILITATION	Craig	75	0	0

Provider Name	County	Current Census	Resident Cases	Staff Cases
HEAVENER NURSING & REHAB	Le Flore	71	0	0
HENNESSEY NURSING & REHAB	Kingfisher	35	0	0
HENRYETTA COMMUNITY SKILLED HEALTHCARE & REHAB	Okmulgee	25	0	0
HENSLEY NURSING & REHAB	Beckham	33	0	0
HERITAGE AT BRANDON PLACE HEALTH & REHABILITATION	Oklahoma	83	0	0
HERITAGE HILLS LIVING & REHABILITATION CENTER	Pittsburg	NA	0	0
HERITAGE MANOR	Oklahoma	55	0	0
HERITAGE PARK	Oklahoma	50	0	0
HERITAGE SKILLED NURSING AND THERAPY	Pottawatomie	56	0	0
HERITAGE VILLA NURSING CENTER	Washington	60	0	0
HERITAGE VILLAGE NURSING HOME	Hughes	62	0	0
HIGHER CALL NURSING CENTER	Ottawa	*	*	*
HIGHLAND PARK HEALTH CARE	Okmulgee	66	0	1
HILL NURSING HOME, INC.	McCurtain	41	0	0
HILLCREST MANOR NURSING CENTER	Kay	50	0	2
HOBART NURSING & REHABILITATION	Kiowa	36	0	0
HOLIDAY HEIGHTS HEALTHCARE	Cleveland	43	0	1
HOMESTEAD OF HUGO	Choctaw	51	0	0
IGNITE MEDICAL RESORT ADAMS PARC	Washington	52	0	2
IGNITE MEDICAL RESORT NORMAN, LLC	Cleveland	43	0	0
IGNITE MEDICAL RESORT OKC, LLC	Oklahoma	73	0	0
JAN FRANCES CARE CENTER	Pontotoc	48	0	0
KINGWOOD SKILLED NURSING AND THERAPY	Oklahoma	62	0	0
LAKE COUNTRY NURSING CENTER	Love	51	0	0
LAKELAND MANOR, INC	Carter	36	0	0
LAKEVIEW NURSING & REHAB	McIntosh	52	0	0
LANDMARK OF MIDWEST CITY REHABILITATION AND NURSIN	Oklahoma	60	0	0
LANE NURSING & VENTILATOR CARE	Rogers	44	0	0
LATIMER NURSING HOME	Latimer	21*	0*	0*
LEISURE VILLAGE HEALTH CARE CENTER	Tulsa	81	0	0
LEXINGTON NURSING HOME, INC.	Cleveland	38	0	0
LINDSAY NURSING & REHAB	Garvin	40	0	0
LINWOOD VILLAGE NURSING & RETIREMENT APTS	Payne	40	0	0
MAGNOLIA CREEK SKILLED NURSING AND THERAPY	Jackson	83	0	0
MANGUM SKILLED NURSING AND THERAPY	Greer	41	0	0
MAPLE HEALTHCARE AND REHAB	Ottawa	24	0	0
MAPLE LAWN NURSING AND REHABILITATION	Blaine	37	0	0
MAPLEWOOD CARE CENTER	Tulsa	89	2	0
MARLOW NURSING & REHAB	Stephens	30	0	0

Provider Name	County	Current Census	Resident Cases	Staff Cases
MCALESTER NURSING & REHAB	Pittsburg	43	0	1
MCLOUD NURSING CENTER	Pottawatomie	35	0	0
MCMAHON-TOMLINSON NURSING CENTER	Comanche	78	0	0
MEADOWBROOK NURSING CENTER	Mayes	30	0	0
MEADOWLAKE ESTATES	Cleveland	109	0	0
MEDICAL PARK WEST REHABILITATION & SKILLED CARE	Cleveland	87**	0**	1**
MEDICALODGES DEWEY	Washington	36	0	0
MEEKER NURSING CENTER	Lincoln	38	0	0
MEMORIAL HEIGHTS NURSING CENTER	McCurtain	54	0	0
MEMORIAL NURSING CENTER	Tillman	16	0	0
MEMORY CARE CENTER AT EMERALD	Rogers	59	0	0
MERIDIAN NURSING HOME	Stephens	36	0	0
MIAMI NURSING CENTER, LLC	Ottawa	61	0	0
MID-DEL SKILLED NURSING AND THERAPY	Oklahoma	50	0	0
MITCHELL MANOR	Pittsburg	65	0	0
MONROE MANOR	Delaware	40**	0**	0**
MONTEREAU, INC	Tulsa	68	6	0
MONTEVISTA REHABILITATION AND SKILLED CARE	Comanche	92	0	0
MOORELAND HERITAGE MANOR	Woodward	26	0	0
MUSCOGEE (CREEK) NATION SKILLED NURSING FACILITY	Okmulgee	*	0*	0*
MUSKOGEE NURSING CENTER	Muskogee	34	0	0
NEW HOPE RETIREMENT & CARE CENTER	Pittsburg	48	0	0
NOBLE HEALTH CARE CENTER	Cleveland	86	0	0
NORTH COUNTY CENTER FOR NURSING AND REHABILITATION	Tulsa	41	0	0
NORTH WINDS LIVING CENTER	Oklahoma	25	0	0
NORTHWEST NURSING CENTER	Oklahoma	56	0	0
NOWATA NURSING CENTER	Nowata	27	0	0
OAK HILLS LIVING CENTER	Oklahoma	96	0	0
OAKRIDGE NURSING CENTER	Bryan	57	0	0
OK VETERANS CENTER, TALIHINA	Latimer	*	*	*
OKEMAH CARE CENTER	Okfuskee	40	0	2
OKLAHOMA MEMORY CARE INSTITUTE	Tulsa	26	1	0
OSAGE NURSING HOME, LLC	Nowata	26	0	0
PARC PLACE MEDICAL RESORT	Oklahoma	31	7	3
PARK PLACE HEALTHCARE AND REHAB	Oklahoma	42	9	4
PARKHILL NORTH NURSING HOME	Mayes	38	3	1
PARKLAND MANOR LIVING CENTER	Lincoln	25*	0*	0*
PAULS VALLEY CARE CENTER	Garvin	21	0	0
PERRY GREEN VALLEY NURSING CENTER, LLC	Noble	40	0	0

Provider Name	County	Current Census	Resident Cases	Staff Cases
PLEASANT VALLEY HEALTH CARE CENTER	Muskogee	78	0	0
POCOLA HEALTH AND REHAB	Le Flore	41	0	0
PONCA CITY NURSING & REHABILITATION CENTER	Kay	80	0	0
PURCELL CARE CENTER	McClain	36	0	0
QUAIL RIDGE LIVING CENTER, INC	Delaware	71*	0*	0*
RAINBOW HEALTH CARE COMMUNITY AND RAINBOW ASSISTED	Creek	70	0	1
RAINBOW TERRACE CARE CENTER	Okfuskee	28	0	0
RANCH TERRACE NURSING HOME	Creek	*	0*	0*
RANCHWOOD NURSING CENTER	Canadian	110	0	0
RIVER OAKS SKILLED NURSING AND THERAPY	Canadian	74	1	2
RIVER VALLEY SKILLED NURSING AND THERAPY	Custer	64	0	0
RIVERSIDE HEALTH SERVICES	Le Flore	39	0	0
ROLLING HILLS CARE CENTER	Rogers	43	0	0
RUTH WILSON HURLEY MANOR	Coal	36	0	0
SAINT SIMEONS EPISCOPAL HOME	Tulsa	145	0	0
SAND SPRINGS NURSING AND REHABILITATION	Tulsa	57	0	0
SEILING NURSING CENTER	Dewey	23	0	0
SEMINOLE CARE AND REHABILITATION CENTER	Seminole	80	0	1
SEMINOLE PIONEER NURSING HOME	Seminole	39*	0*	0*
SENIOR SUITES HEALTHCARE	Tulsa	80	0	0
SENIOR VILLAGE HEALTHCARE	McClain	43	0	0
SEQUOYAH EAST NURSING CENTER, LLC	Sequoyah	58	0	0
SEQUOYAH MANOR, LLC	Sequoyah	56	0	0
SEQUOYAH POINTE LIVING CENTER	Tulsa	42	0	1
SEQUOYAH POINTE SKILLED NURSING AND THERAPY	Cherokee	50	0	0
SHADY REST CARE CENTER	Mayes	41	0	0
SHANOAN SPRINGS NURSING AND REHABILITATION	Grady	53	0	0
SHARE MEDICAL CENTER	Woods	29	0	0
SHATTUCK NURSING CENTER	Ellis	38	0	0
SHAWN MANOR NURSING HOME	Kay	27	0	0
SHAWNEE CARE CENTER	Pottawatomie	59	0	0
SHAWNEE COLONIAL ESTATES NURSING HOME	Pottawatomie	70	0	0
SHERWOOD MANOR NURSING HOME	Tulsa	61	0	0
SIENNA EXTENDED CARE & REHAB	Oklahoma	68	0	0
SKIATOOK NURSING HOME,LLC	Osage	35	0	0
SOUTH PARK EAST	Oklahoma	*	0*	0*
SOUTH POINTE REHABILITATION AND CARE CENTER	Oklahoma	167	0	0
SOUTHBROOK HEALTHCARE, INC	Carter	47	0	0
SOUTHERN HILLS REHABILITATION CENTER	Tulsa	75	6	6

Provider Name	County	Current Census	Resident Cases	Staff Cases
SOUTHERN OAKS CARE CENTER	Pawnee	35	0	0
SOUTHERN POINTE LIVING CENTER	Bryan	35	0	0
SPANISH COVE HOUSING AUTHORITY	Canadian	47	0	1
SPIRO NURSING HOME, INC.	Le Flore	55	1	1
ST. ANN'S SKILLED NURSING AND THERAPY	Oklahoma	102	1	0
STILLWATER CREEK SKILLED NURSING AND THERAPY	Payne	77	0	0
STILWELL NURSING AND REHAB	Adair	66	0	0
STROUD HEALTH CARE CENTER SOUTH	Lincoln	49	0	0
SUMMERS HEALTHCARE, LLC	Blaine	19	0	0
SUNSET ESTATES OF PURCELL	McClain	44	0	0
TALIHINA MANOR	Le Flore	28	0	0
TEMPLE MANOR NURSING HOME	Cotton	43	0	0
THE COMMONS	Garfield	86	0	0
THE COTTAGE EXTENDED CARE	Tulsa	82	0	1
THE FOUNTAINS AT CANTERBURY	Oklahoma	*	0*	0*
THE GARDENS	Creek	48	0	0
THE GOLDEN RULE HOME	Pottawatomie	42	0	0
THE GRAND AT BETHANY SKILLED NURSING AND THERAPY	Oklahoma	93	0	0
THE HEALTH CENTER AT CONCORDIA	Oklahoma	25	0	0
THE HIGHLANDS AT OWASSO	Tulsa	90	0	0
THE KING'S DAUGHTERS & SONS NURSING HOME	Bryan	44	0	0
THE LAKES	Oklahoma	58	0	0
THE LIVING CENTER	Garfield	17	1	0
THE LODGE AT BROOKLINE	Oklahoma	49	0	0
THE OAKS HEALTHCARE CENTER	Le Flore	82	0	0
THE REGENCY SKILLED NURSING AND THERAPY	Pottawatomie	88	5	1
THE SPRINGS SKILLED NURSING AND THERAPY	Muskogee	88	1	0
THE TIMBERS SKILLED NURSING AND THERAPY	Oklahoma	94	3	1
THE VILLAGES AT SOUTHERN HILLS	Tulsa	106	4	3
THE WILSHIRE SKILLED NURSING AND THERAPY	Oklahoma	26	0	1
THE WOLFE LIVING CENTER AT SUMMIT RIDGE	Oklahoma	40	0	0
THUNDER CARE AND REHABILITATION	Cleveland	73	0	0
TIDWELL LIVING CENTER	Latimer	33*	0*	0*
TOWN OF VICI NURSING HOME	Dewey	40	4	1
TRINITY WOODS, INC.	Tulsa	59	3	0
TULSA NURSING CENTER	Tulsa	92	0	0
TUSCANY VILLAGE NURSING CENTER	Oklahoma	113	0	0
TUTTLE CARE CENTER	Grady	42	0	0
24TH PLACE	Cleveland	60	0	0

Provider Name	County	Current Census	Resident Cases	Staff Cases
UNIVERSITY PARK SKILLED NURSING AND THERAPY MEMORY	Cherokee	63	0	0
UNIVERSITY VILLAGE RETIREMENT COMMUNITY	Tulsa	62	0	0
VIAN NURSING & REHAB, LLC	Sequoyah	48	0	0
VILLAGE HEALTH CARE CENTER	Tulsa	42	0	0
WAGONER HEALTH & REHAB	Wagoner	50	0	0
WALNUT GROVE LIVING CENTER	Pittsburg	63	3	0
WARR ACRES NURSING CENTER	Oklahoma	37	0	1
WASHITA VALLEY LIVING CENTER	Garvin	40	0	0
WESTBROOK HEALTHCARE, INC	Jefferson	26	0	0
WESTERN SKILLED NURSING AND THERAPY	Harper	29	0	0
WESTHAVEN NURSING HOME	Payne	61	0	0
WEWOKA HEALTHCARE CENTER	Seminole	39	5	0
WHISPERING OAKS	Carter	*	0*	0*
WILDEWOOD SKILLED NURSING AND THERAPY	Oklahoma	66	2	1
WILKINS HEALTH & REHABILITATION COMMUNITY	Stephens	105	0	0
WILLOW CREEK HEALTH CARE	Logan	47	0	0
WILLOW HAVEN NURSING HOME	Kay	32*	0*	0*
WILLOW PARK HEALTH CARE CENTER	Comanche	70	0	0
WILSON NURSING CENTER	Carter	25	0	0
WINDRIDGE NURSING AND REHABILITATION CENTER	Ottawa	35	0	0
WINDSOR HILLS NURSING CENTER	Oklahoma	59	0	0
WOODLANDS SKILLED NURSING AND THERAPY	Okmulgee	57	0	0
WOODVIEW HOME, INC.	Carter	43	0	0
WOODWARD SKILLED NURSING AND THERAPY	Woodward	52	0	0
YORK MANOR NURSING HOME	Muskogee	**	**	**
ZARROW POINTE	Tulsa	55	0	0

Source: Data from COVID-19 Nursing Home Data Week ending 10/16/2022

Notes: *Facility did not report data/had missing data for 1 or more weeks.

**Facility did not pass quality assurance check.

Additional data can be found at https://data.cms.gov/covid-19/covid-19-nursing-home-data

ACKNOWLEDGEMENT

The weekly report is made by possible through the efforts of county and city public health and healthcare professionals.

NOTES

Every effort is made to ensure accuracy and the data is up-to-date for the time period reported.

DISCLAIMER

The purpose of publishing aggregated statistical COVID-19 data through the OSDH Dashboard, the Executive Order Report, and the Weekly Epidemiology and Surveillance Report is to support the needs of the general public in receiving important and necessary information regarding the state of the health and safety of the citizens of Oklahoma. These resources may be used only for statistical purposes and may not be used in any way that would determine the identity of any reported cases.