OKLAHOMA COVID-19 WEEKLY REPORT

Weekly Epidemiology and Surveillance Report October 9 - 15, 2022



PURPOSE To provide up-to-date weekly epidemiological data on COVID-19 in Oklahoma.

WEEKLY SUMMARY FOR OCTOBER 9 - 15, 2022

Cases ¹	
Previously Reported Cases	1,202,398
New Cases week of October 9-15, 2022	2,049
Total Cumulative Cases	1,205,511
Deaths	
Previously Reported Deaths	14,924
Newly Reported Deaths	19
Total Deaths	14,943

.....

1. Weekly case total is based on the number of cases with a symptom onset/specimen collection date in the given time frame. The cumulative total includes new cases as well as older cases identified as a result of delayed reported.

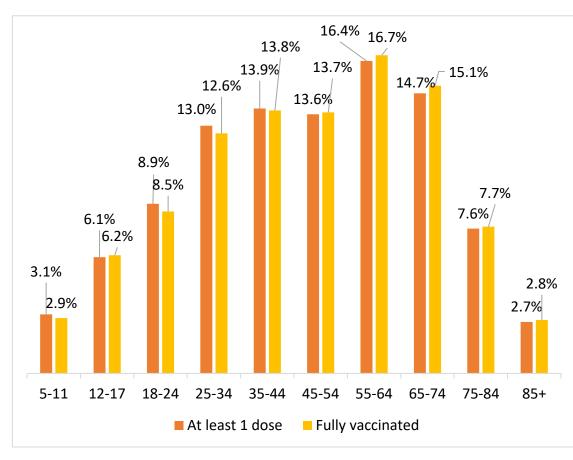
COVID- 19 VACCINE DATA BY TOTAL AND KEY METRICS¹

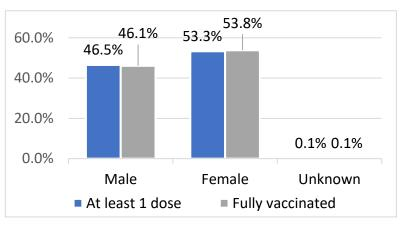
	Oct 9 – Oct 15	Total Number
Doses Administered	31,475	5,233,675
At least 1 dose ²	967	2,270,619
Fully vaccinated ³	940	1,928,027

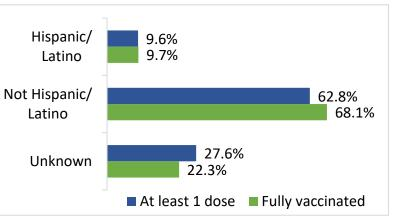
1. Doses administered amount does not include doses administered by federal entities in Oklahoma.

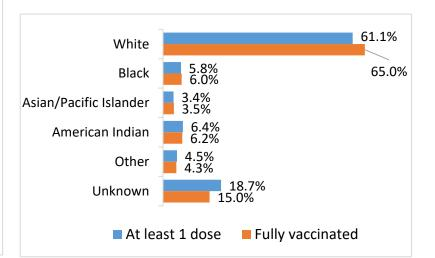
2. At least one does refers to individuals (ages 5 years+) receiving Pfizer and Moderna COVID-19 vaccines and/or receiving single shot of J&J/Janssen Vaccine.

3. Fully vaccinated refers to individuals (ages 5 years+) fully vaccinated after receiving either Pfizer and/or Moderna COVID-19 vaccines (both doses) and/or receiving single shot of J&J/Janssen Vaccine.

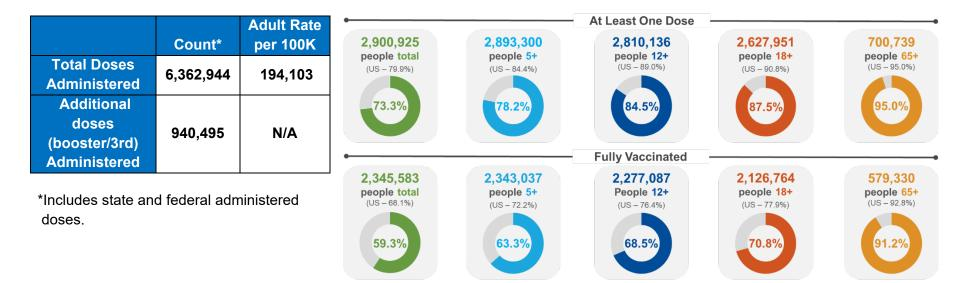








COVID-19 VACCINATIONS IN OKLAHOMA - FEDERAL AND STATE, AS OF OCTOBER 13, 2022



Percent of 5+ Population with At Least 1 Dose- Oklahoma Counties

County	At Least 1 Dose (%)	County	At Least 1 Dose (%)	County	At Least 1 Dose (%)	County	At Least 1 Dose (%)	County	At Least 1 Dose (%)
Adair	60.2%	Cotton	63.8%	Jackson	69.2%	McIntosh	66.8%	Roger Mills	45.1%
Alfalfa	54.9%	Craig	72.5%	Jefferson	53.5%	Murray	56.5%	Rogers	60.1%
Atoka	45.1%	Creek	55.8%	Johnston	55.3%	Muskogee	72.6%	Seminole	68.7%
Beaver	41.8%	Custer	62.4%	Kay	56.1%	Noble	79.6%	Sequoyah	58.6%
Beckham	51.9%	Delaware	58.6%	Kingfisher	59.8%	Nowata	63.0%	Stephens	62.3%
Blaine	59.0%	Dewey	31.1%	Kiowa	64.4%	Okfuskee	57.4%	Texas	61.9%
Bryan	57.2%	Ellis	43.0%	Latimer	42.7%	Oklahoma	91.7%	Tillman	64.1%
Caddo	83.4%	Garfield	65.6%	LeFlore	50.7%	Okmulgee	53.6%	Tulsa	84.6%
Canadian	79.8%	Garvin	59.6%	Lincoln	52.5%	Osage	45.6%	Wagoner	61.9%
Carter	59.9%	Grady	50.8%	Logan	46.1%	Ottawa	52.4%	Washington	62.3%
Cherokee	72.6%	Grant	53.4%	Love	56.8%	Pawnee	63.5%	Washita	50.4%
Choctaw	46.0%	Greer	45.3%	Major	61.0%	Payne	64.7%	Woods	53.3%
Cimarron	44.2%	Harmon	63.0%	Marshall	60.6%	Pittsburg	58.8%	Woodward	47.7%
Cleveland	77.8%	Harper	54.5%	Mayes	58.7%	Pontotoc	68.2%		
Coal	51.6%	Haskell	52.4%	McClain	63.1%	Pottawatomie	67.5%		
Comanche	83.2%	Hughes	58.6%	McCurtain	48.0%	Pushmataha	44.3%		

Source: CDC COVID Data Tracker – COVID-19 Vaccinations in the United States and COVID-19 Integrated County View. Posted: 10/13/2022.

COVID-19 Weekly Epidemiology Report / October 9 - 15, 2022 / Updated October 19, 2022

		Total Population ≥5 years of age	People who received at least 1 dose	People who are fully vaccinated
Oklahoma		3,727,267	2,270,619 (60.9%)	1,928,027 (51.7%)
Gender				
	Male	1,841,326 (49.4%)	1,056,441 (57.4%)	889,345 (48.3%)
	Female	1,885,941 (50.6%)	1,211,102 (64.2%)	1,036,731 (55.0%)
	Unknown		3,076	1,951
Age group				
	5-11	376,571 (10.1%)	69,743 (18.5%)	56,706 (15.1%)
	12-17	323,433 (8.7%)	137,858 (42.6%)	118,927 (36.8%)
	18-24	381,974 (10.2%)	200,339 (52.4%)	163,818 (42.9%)
	25-34	545,036 (14.6%)	293,639 (53.9%)	242,181 (44.4%)
	35-44	505,948 (13.6%)	314,922 (62.2%)	265,546 (52.5%)
	45-54	451,176 (12.1%)	308,304 (68.3%)	262,952 (58.3%)
	55-64	489,970 (13.1%)	371,351 (75.8%)	320,722 (65.5%)
	65-74	380,547 (10.2%)	333,118 (87.5%)	290,477 (76.3%)
	75-84	197,625 (5.3%)	171,521 (86.8%)	148,952 (75.4%)
	85+	74,987 (2.0%)	62,194 (82.9%)	52,993 (70.7%)
Race				
	White	2,889,695 (77.5%)	1,387,240 (48.0%)	1,252,739 (43.4%)
	Black	330,151 (8.9%)	131,842 (39.9%)	115,121 (34.9%)
	Asian/PI	107,435 (2.9%)	78,332 (72.9%)	68,348 (63.6%)
	American Indian	399,986 (10.7%)	146,349 (36.6%)	119,289 (29.8%)
	Other	-	101,670	82,395
	Unknown	-	425,186	290,135
Ethnicity				
	Hispanic or Latino	403,212 (10.8%)	217,548 (54.0%)	186,466 (46.2%)
	Not Hispanic or Latino	3,324,055 (89.2%)	1,426,117 (42.9%)	1,312,354 (39.5%)
	Unknown	-	626,954	429,207

STATE ADMINISTERED COVID- 19 VACCINATION DEMOGRAPHICS*

Note: Fully vaccinated refers to individuals (ages 5 years+) completing series after receiving either Pfizer and/or Moderna COVID-19 vaccines (both doses) and/or receiving single shot of J&J/Janssen Vaccine. Data Source: 1. Vintage 2020 bridged-race postcensal population estimates files contain estimates of the resident population of the United States as of April 1, 2010 - July 1, 2020 (based on the 2010 census). Released by the National Center for Health Statistics (NCHS) 2. Vaccination Reporting Specification (CVRS) Dataset - Oklahoma State Immunization Information System (OSIIS); Data reflect information entered as of 11:59PM 10/15/2022. *Data does not include doses administered by federal entities in Oklahoma.

OKLAHOMA COVID-19 AT LEAST 1 DOSE COUNTY LEVEL VACCINE ADMINISTRATION FOR AGES 5+ AND 65+

Data Source:

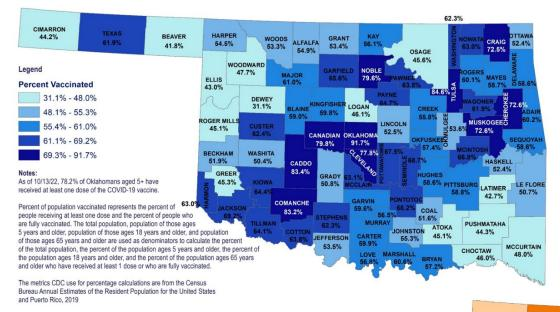
0

CDC COVID Data Tracker, County Level Vaccination Data for Oklahoma, Posted 10/13/22.

80

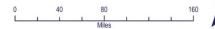
Miles

40



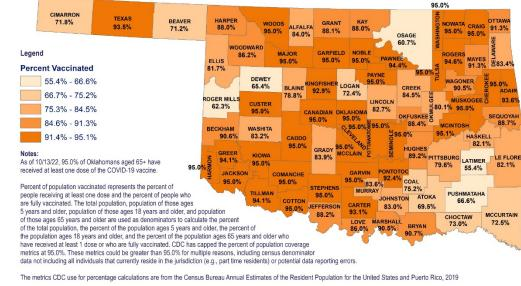
Data Source:

CDC COVID Data Tracker, County Level Vaccination Data for Oklahoma. Posted 10/13/22.



Disclaimer: This may is a complication of records, information and data from various city, county and state offices and other sources, afforting the area shown, and is the best representation of the data available at the time. The map and data are to be used for reference purposes only. The user adnowneddips and accepts all inherent limitations of the map, including the fact that the data are dynamic and in a constant state of maintenance.

Projection/Coordinate System: USGS Albers Equal Area Conic



N

state of maintenance

160

Projection/Coordinate System: USGS Albers Equal Area Conic

Disclaimer: This map is a compliation of records, information and data from various city, county and state offices and other sources, affecting the area shown, and is the best representation of the data available at the time. The map and data are to be

used for reference purposes only. The user acknowledges and accepts all inherent limitations of the map, including the fact that the data are dynamic and in a constant

COVID-19 Weekly Epidemiology Report / October 9 - 15, 2022 / Updated October 19, 2022

Created: 10.17.2022

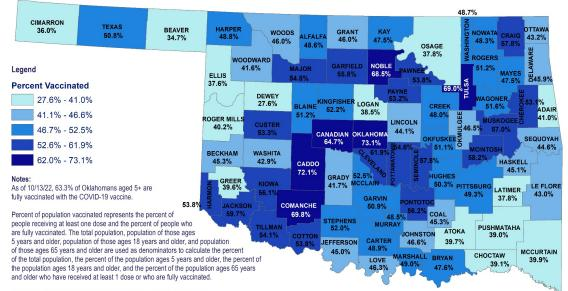
8

OKLAHOMA

State Department of Health

OKLAHOMA COVID-19 FULLY VACCINATED COUNTY LEVEL VACCINE ADMINISTRATION FOR AGES 5+ AND 65+

CIMARRON



The metrics CDC use for percentage calculations are from the Census Bureau Annual Estimates of the Resident Population for the United States and Puerto Rico, 2019

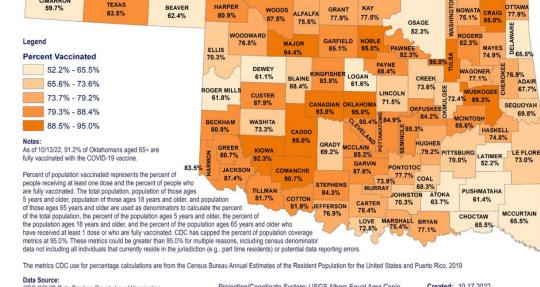
Data Source:

CDC COVID Data Tracker, County Level Vaccination Data for Oklahoma. Posted 10/13/22.



Projection/Coordinate System: USGS Albers Equal Area Conic Disclaimer: This map is a complation of records, information and data from various oity, county and state offices and other sources, affecting the area shown, and is the best representation of the data valable at the time. The map and data are to be used for reference purpose only. The user achrowledges and accept all inherent limitations of the map, including the fact that the data are dynamic and in a constant

etate of maintenance

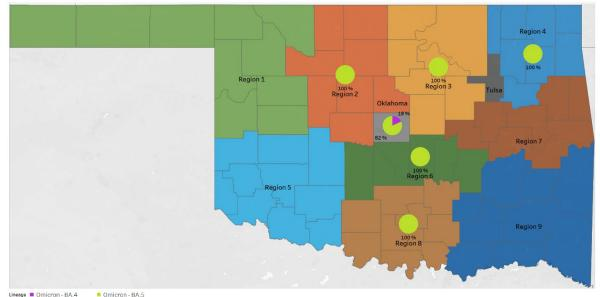




75.8%

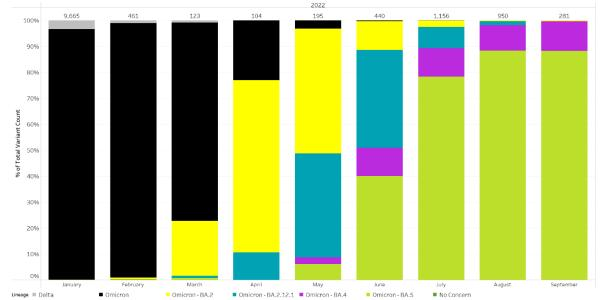
COVID-19 VARIANT STRAINS SEQUENCED*

Variant Proportions by Region, Dates of Specimen Collection: September 19, 2022 - September 28, 2022, (N=28):



*No results for sequenced specimens collected between 9/19-9/28 were available at the time of this report for Region 1, 5, 7, 9 and Tulsa.

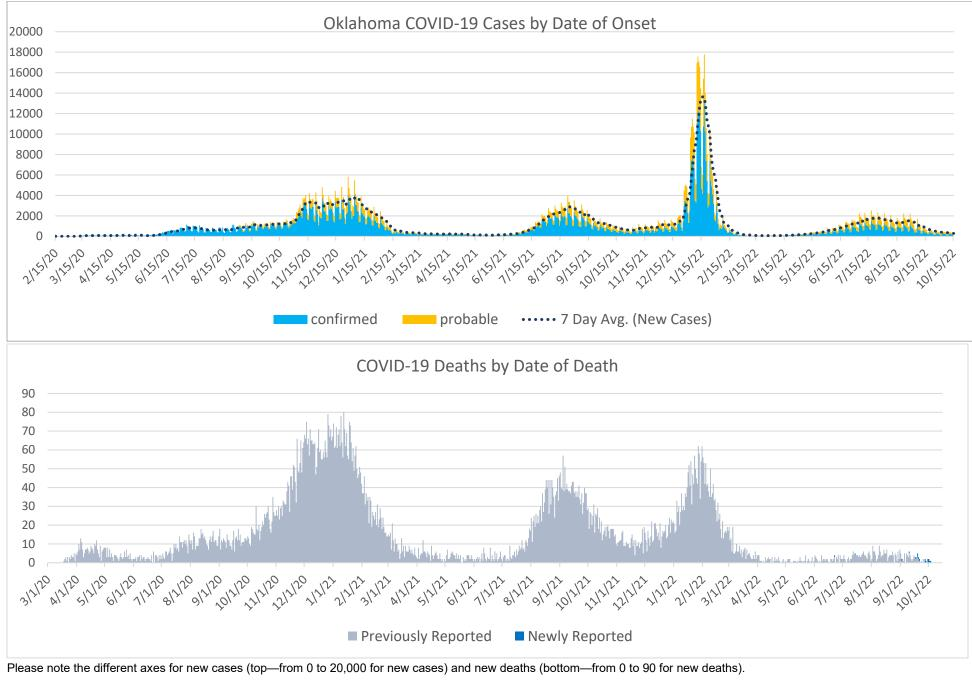
Monthly Proportion of Variant Lineages, Oklahoma, January 1, 2022 - October 18, 2022 (N=13,375)



<u>Note</u>: Data presented represent samples sequenced by the Oklahoma Public Health Lab (PHL) or other Reference Labs that reported the results to the OSDH. The PHL sequences all samples which are received and that meet necessary sample collection and specimen quality requirements. As additional samples are sequenced, these percentages may change.

CASES AND DEATHS

New cases (by date of onset) and new deaths (by date of death) of COVID-19 in Oklahoma, February 2020 - October 2022



COVID-19 Weekly Epidemiology Report / October 9 - 15, 2022 / Updated October 19, 2022

	Case count (aths it (%) ¹	2022 Incidence Rate ²	2022 Mortality Rate ²
Oklahoma	473,2			343	11,889.2	58.9
Gender	470,2	00	_ ,	0-10	11,000.2	00.0
Male	206,379	(43.6)	1,304	(55.7)	10,469.8	66.2
Female	266,906	(56.4)	1,039	(44.3)	13,281.5	51.7
Unknown	0	(0.0)	0	(0.0)	-,	
Age group		× 7				
Under 1- 4	19,361	(4.1)	3	(0.1)	7,637.0	1.2
5-11	28,239	(6.0)	1	(0.0)	7,499.0	0.3
12-17	32,401	(6.8)	0	(0.0)	10,017.8	0.0
18-24	54,257	(11.5)	4	(0.2)	14,204.4	1.0
25-34	81,115	(17.1)	18	(0.8)	14,882.5	3.3
35-44	71,999	(15.2)	56	(2.4)	14,230.5	11.1
45-54	60,423	(12.8)	134	(5.7)	13,392.3	29.7
55-64	55,426	(11.7)	331	(14.1)	11,312.1	67.6
65-74	39,420	(8.3)	551	(23.5)	10,358.8	144.8
75-84	21,704	(4.6)	696	(29.7)	10,982.4	352.2
85+	8,891	(1.9)	549	(23.4)	11,856.7	732.1
Unknown	49	(0.0)	0	(0.0)		
Race						
American Indian or Alaska Native	57,979	(12.3)	114	(4.9)	15,171.6	29.8
Asian or Pacific Islander	6,803	(1.4)	14	(0.6)	6,465.6	13.3
Black or African American	28,158	(5.9)	113	(4.8)	9,077.1	36.4
At Least 2 or More Races	994	(0.2)	3	(0.1)	386.2	1.2
White	232,205	(49.1)	1,433	(61.2)	7,936.5	49.0
Unknown/Other	147,146	(31.1)	666	(28.4)		
Ethnicity						
Hispanic or Latino	28,289	(6.0)	55	(2.3)	6,251.9	12.2
Not Hispanic or Latino	255,436	(54.0)	1,263	(53.9)	7,239.6	35.8
Unknown/Other	189,560	(40.1)	1,025	(43.7)		

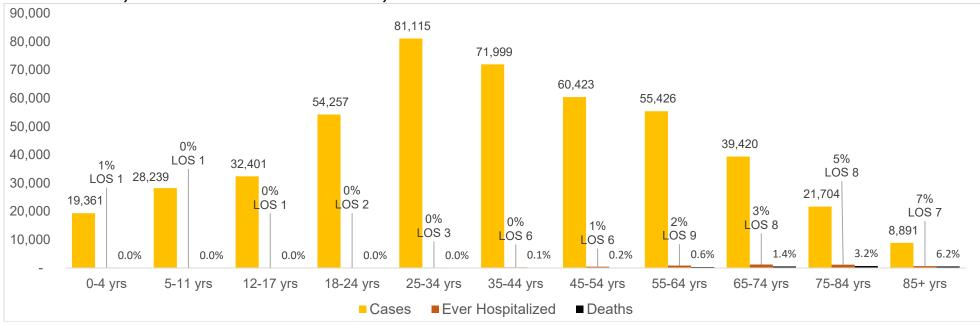
DEMOGRAPHIC INFORMATION FOR 2022 CASES AS OF OCTOBER 19, 2022

1. Percentages may not add up to 100 due to rounding. 2. Rate per 100,000 population based on 2020 Census Population data.

NEW CASES FOR WEEK OF OCTOBER 9-15, AND HOSPITALIZATIONS AND DEATHS OCCURRING IN THE PAST 90 DAYS

Age group	Percentage of Population Fully Vaccinated	New Cases (%)	Hospitalizations Admitted in the Past 90 Days (%)	Deaths Occurring in the Past 90 Days (%)
Under 1- 4	-	92 (4.5%)	45 (4.7%)	0 (0.0%)
5-11	15.1%	74 (3.6%)	13 (1.4%)	0 (0.0%)
12-17	36.8%	90 (4.4%)	6 (0.6%)	0 (0.0%)
18-24	42.9%	164 (8.0%)	11 (1.1%)	0 (0.0%)
25-34	44.4%	288 (14.1%)	28 (2.9%)	0 (0.0%)
35-44	52.5%	261 (12.7%)	37 (3.9%)	4 (1.5%)
45-54	58.3%	242 (11.8%)	76 (7.9%)	13 (4.8%)
55-64	65.5%	292 (14.3%)	137 (14.3%)	25 (9.3%)
65-74	76.3%	283 (13.8%)	231 (24.1%)	40 (14.8%)
75-84	75.4%	176 (8.6%)	222 (23.1%)	97 (35.9%)
85+	70.7%	87 (4.2%)	153 (16.0%)	91 (33.7%)
Unknown	-	0 (0.0%)	0 (0.0%)	0 (0.0%)

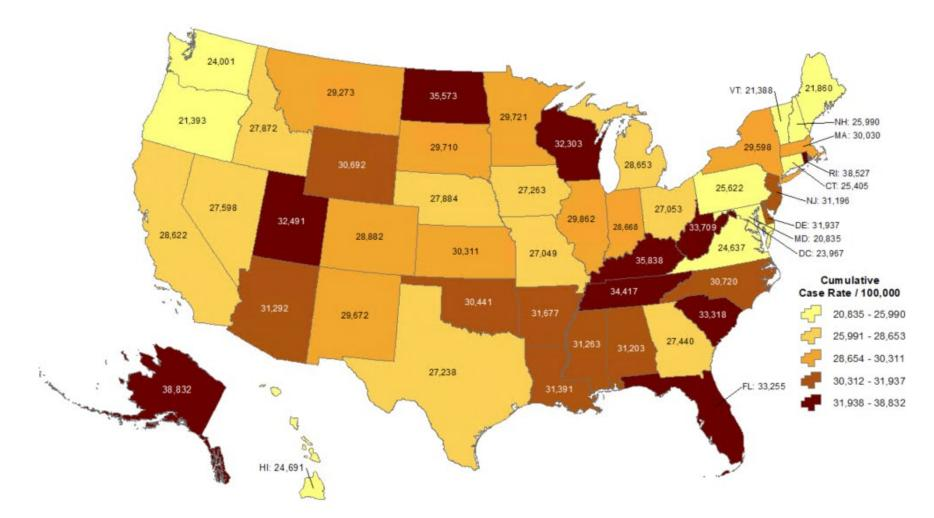
2022 CASES, PERCENT HOSPITALIZED, AVERAGE LENGTH OF STAY AND DEATHS BY AGE GROUP



COVID-19 Weekly Epidemiology Report / October 9 - 15, 2022 / Updated October 19, 2022

OKLAHOMA IN COMPARISON Cumulative incidence of reported COVID-19 cases

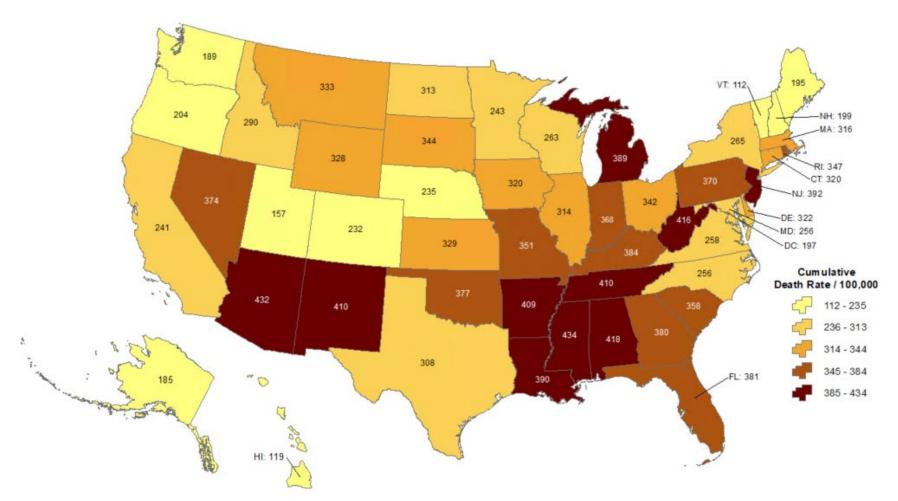
Oklahoma ranks **20** (out of all States and DC) in the cumulative incidence (per 100,000 persons) of reported COVID-19 cases in the US.



Data from CDC. Available at <u>https://www.cdc.gov/covid-data-tracker/index.html</u> Data as of October 18, 2022

Cumulative death rate of reported COVID-19 cases

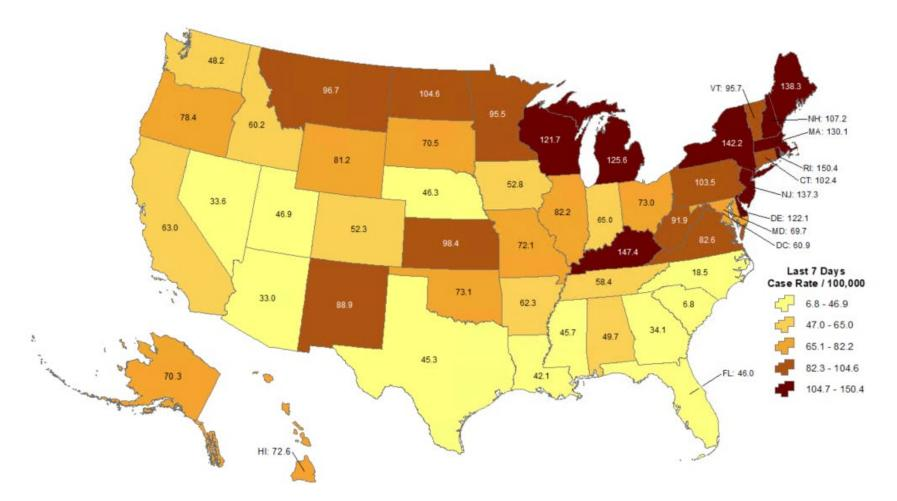
Oklahoma ranks **14** (out of all States and DC) in the cumulative death rate (per 100,000 persons) of reported COVID-19 cases in the US.



Data from CDC. Available at <u>https://www.cdc.gov/covid-data-tracker/index.html</u> Data as of October 18, 2022

Cumulative incidence of reported COVID-19 cases in last 7 days

Oklahoma ranks **24** (out of all States and DC) in the cumulative incidence (per 100,000 persons) of reported COVID-19 cases in the last 7 days.



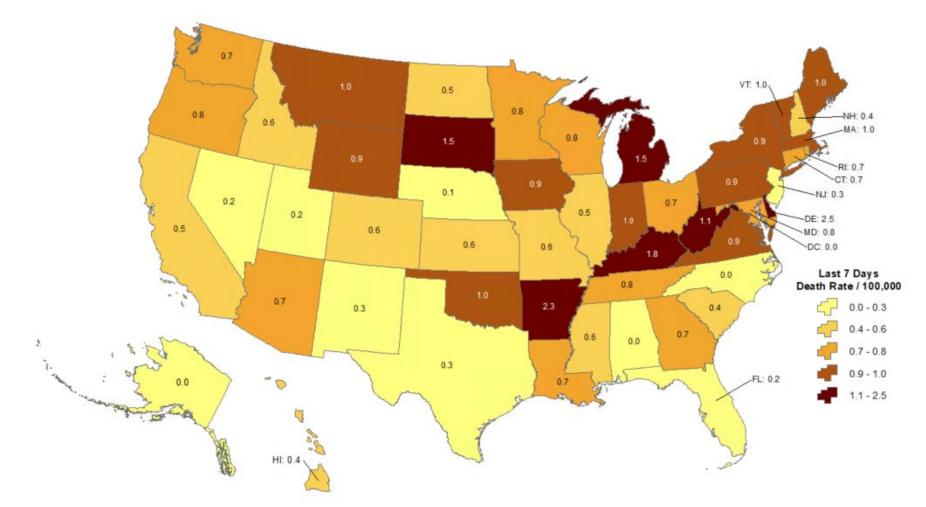
Data from CDC. Available at https://www.cdc.gov/covid-data-tracker/index.html

Data as of October 18, 2022

NOTE: Totals per 100,000 people in the last 7 days are calculated as the 7-day moving average of new cases or deaths (October 4, 2022 + 6 preceding days divided by 7) per 100,000 people using the U.S. Census Bureau, 2019.

Cumulative death rate of reported COVID-19 cases in last 7 days

Oklahoma ranks **11** (out of all States and DC) in the cumulative death rate (per 100,000 persons) of reported COVID-19 cases in the last 7 days.

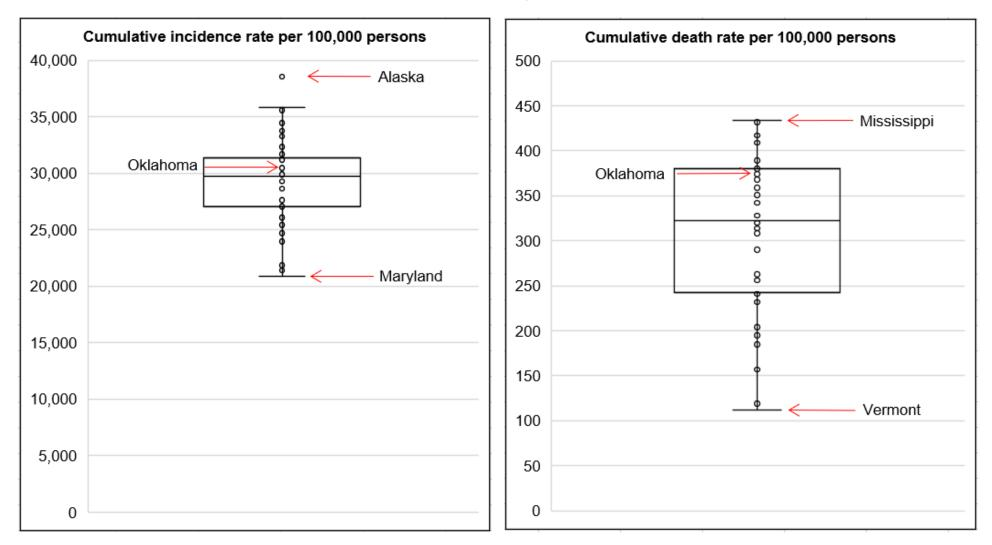


Data from CDC. Available at https://www.cdc.gov/covid-data-tracker/index.html:

Data as of October 18, 2022

NOTE: Totals per 100,000 people in the last 7 days are calculated as the 7-day moving average of new cases or deaths (October 4, 2022 + 6 preceding days divided by 7) per 100,000 people using the U.S. Census Bureau, 2019.

Cumulative incidence and cumulative death rate of reported COVID-19 cases



Interpretation: Oklahoma has cumulative incidence rate that is between the 50th and 75th percentile of the US and cumulative death rate that is just below the 75th percentile for the US.

Data from CDC. Available at <u>https://www.cdc.gov/covid-data-tracker/index.html</u> Data as of October 18, 2022

OKLAHOMA EXCESS DEATH ANALYSIS

+ indicates observed count above threshold

Predicted number of deaths from all causes

- average expected number of deaths
- upper bound threshold for excess deaths

Weekly number of deaths (from all causes)

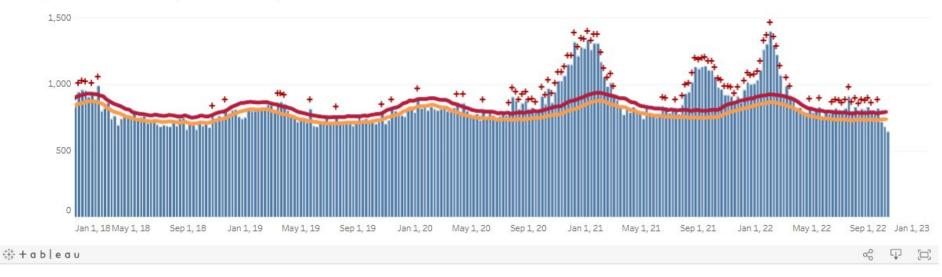


Figure notes: Contains data up to the week-ending date of October 8, 2022. Data in recent weeks are incomplete. Only 60% of the death records are submitted to NCHS within 10 days of the date of death, and completeness varies by jurisdiction.

Source: CDC, National Center for Health Statistics, https://www.cdc.gov/nchs/nvss/vsrr/covid19/excess_deaths.htm#dashboard, accessed October 19, 2022

COVID-19 LONG TERM CARE FACILITY CASES, Week Ending 10/2/22

Provider Name	County	Current Census	Resident Cases	Staff Cases
ACCEL AT CRYSTAL PARK	Oklahoma	50	4	1
ADA CARE CENTER	Pontotoc	41	0	0
AMBASSADOR MANOR NURSING CENTER	Tulsa	112	0	0
ANADARKO NURSING & REHAB	Caddo	64	0	0
ANTLERS MANOR	Pushmataha	35	0	0
ARBOR VILLAGE	Creek	69	0	1
ARTESIAN HOME	Murray	37	0	1
ASCENSION LIVING VIA CHRISTI VILLAGE PONCA CITY	Kay	44	0	0
ASPEN HEALTH AND REHAB	Tulsa	94	0	1
ATOKA MANOR	Atoka	37	0	0
AYERS NURSING HOME	Kiowa	68	0	1
BALLARD NURSING CENTER	Pontotoc	51	0	0
BAPTIST VILLAGE OF OKLAHOMA CITY	Oklahoma	87	0	0
BAPTIST VILLAGE OF OWASSO	Tulsa	62	9	4
BARNSDALL NURSING HOME	Osage	28*	0*	0*
BARTLESVILLE HEALTH AND REHABILITATION COMMUNITY	Washington	61	0	0
BEACON RIDGE	Creek	51	0	1
BEADLES NURSING HOME	Woods	52	0	0
BEARE MANOR	Pittsburg	36	0	0
BEAVER COUNTY NURSING HOME	Beaver	40	0	0
BELL AVENUE NURSING CENTER	Beckham	40	0	0
BELLEVUE HEALTH & REHABILITATION CENTER	Oklahoma	146	1	0
BETTY ANN NURSING CENTER	Delaware	49	0	0
BINGER NURSING AND REHABILITATION	Caddo	37	0	0
BLUE RIVER HEALTHCARE, INC	Johnston	44	0	0
BOYCE MANOR NURSING HOME	Hughes	44	0	0
BRADFORD VILLAGE HEALTHCARE CENTER	Oklahoma	89	0	0
BRENTWOOD EXTENDED CARE & REHAB	Muskogee	48	0	0
BROADWAY LIVING CENTER	Cleveland	80	0	0
BROADWAY MANOR NURSING HOME	Muskogee	66	0	0
BROKEN ARROW NURSING HOME, INC	Tulsa	60	0	0
BROKEN BOW NURSING HOME	McCurtain	58	0	0
BROOKSIDE NURSING CENTER	Marshall	42	0	0
BROOKWOOD SKILLED NURSING AND THERAPY	Oklahoma	106	0	1
BURFORD MANOR	Murray	46	0	0
CALERA MANOR	Bryan	69	0	0
CALLAWAY NURSING HOME	Murray	46*	0*	0*

Provider Name	County	Current Census	Resident Cases	Staff Cases
CAPITOL HILL SKILLED NURSING AND THERAPY	Oklahoma	56	0	0
CARNEGIE NURSING HOME, INC.	Caddo	29	0	0
CEARU MEDICAL RESORT	Tulsa	72	0	0
CEDAR CREST MANOR	Comanche	60	0	0
CEDARCREST CARE CENTER	Tulsa	59	0	0
CHANDLER THERAPY & LIVING CENTER LLC	Lincoln	33	0	0
CHECOTAH NURSING CENTER	McIntosh	38	0	0
CHEROKEE COUNTY NURSING CENTER	Cherokee	98	0	0
CHICKASHA NURSING CENTER, INC	Grady	33	0	1
CHOCTAW NATION NURSING HOME	Pushmataha	23	0	0
CIMARRON NURSING CENTER	Kingfisher	58	0	0
CIMARRON POINTE CARE CENTER	Creek	35	0	0
CLAREMORE SKILLED NURSING AND THERAPY	Rogers	72	1	0
CLEVELAND MANOR NURSING HOME	Pawnee	50	0	0
CLINTON THERAPY & LIVING CENTER	Custer	37	0	0
COLONIAL MANOR II	Harmon	31	0	0
COLONIAL MANOR NURSING HOME	Tulsa	53	0	0
COLONIAL PARK MANOR	Okfuskee	68	0	0
COLONIAL TERRACE CARE CENTER	Mayes	47	0	0
COMMUNITY HEALTH CARE OF GORE	Sequoyah	49	0	1
COMMUNITY HEALTH CENTER	Grant	30	0	0
CORDELL CHRISTIAN HOME	Washita	48	0	0
CORN HERITAGE VILLAGE AND REHAB	Washita	80	13	2
CORN HERITAGE VILLAGE AND REHAB OF WEATHERFORD	Custer	62	0	1
COTTONWOOD CREEK SKILLED NURSING & THERAPY	Grady	67	0	0
COUNTRY CLUB CARE NURSING AND REHABILITATION	Stephens	56	0	0
COUNTRYSIDE ESTATES	Muskogee	69	0	0
COVENANT LIVING AT INVERNESS	Creek	30	0	0
COWETA MANOR NURSING HOME	Wagoner	68	0	0
CROSS TIMBERS NURSING AND REHABILITATION	Oklahoma	79	0	0
DR W F & MADA DUNAWAY MANOR	Texas	65	0	0
DRUMRIGHT NURSING HOME	Creek	40	0	0
EASTGATE VILLAGE RETIREMENT CENTER	Muskogee	80	0	0
EASTWOOD MANOR	Ottawa	30	0	0
EDMOND HEALTH CARE CENTER	Oklahoma	77	0	0
EL RENO POST-ACUTE REHABILITATION CENTER	Canadian	40	0	0
ELK CITY NURSING AND REHABILITATION CENTER	Beckham	53	0	1
ELK CROSSING	Stephens	75	0	0
ELMBROOK HOME	Carter	68	0	0

Provider Name	County	Current Census	Resident Cases	Staff Cases
ELMBROOK OF HUGO	Choctaw	50	3	0
ELMWOOD MANOR NURSING HOME	Seminole	38	0	0
EMERALD CARE CENTER CLAREMORE	Rogers	103	1	0
EMERALD CARE CENTER MIDWEST	Oklahoma	60	9	5
EMERALD CARE CENTER SOUTHWEST LLC	Oklahoma	64*	0*	0*
EMERALD CARE CENTER TULSA	Tulsa	58	2	1
ENGLISH VILLAGE SKILLED NURSING AND THERAPY	Jackson	66	0	0
ENID SENIOR CARE	Garfield	57	0	0
EPWORTH VILLA HEALTH SERVICES	Oklahoma	62	0	1
EUFAULA MANOR NURSING AND REHABILITATION CENTER	McIntosh	53	2	2
FAIRFAX MANOR	Osage	23	0	0
FAIRMONT SKILLED NURSING AND THERAPY	Oklahoma	97	0	0
FAIRVIEW FELLOWSHIP HOME FOR SENIOR CITIZENS, INC	Major	63	0	0
FAMILY CARE CENTER OF KINGSTON	Marshall	33	0	0
FIRST SHAMROCK CARE CENTER	Kingfisher	47	0	0
FOREST HILLS CARE AND REHABILITATION CENTER	Tulsa	118	0	0
FORREST MANOR NURSING CENTER	Washington	65*	0*	0*
FORT GIBSON NURSING HOME	Muskogee	43	0	0
FOUNTAIN VIEW MANOR, INC	Okmulgee	76	0	0
FOUR SEASONS REHABILITATION & CARE	Bryan	46	0	0
FRANCISCAN VILLA	Tulsa	89	0	0
GARLAND ROAD NURSING & REHAB CENTER	Garfield	100	0	0
GLENHAVEN RETIREMENT VILLAGE	Grady	44	0	0
GLENWOOD SKILLED NURSING AND THERAPY	Tulsa	76	0	0
GOLDEN AGE NURSING HOME OF GUTHRIE, LLC	Logan	101	0	1
GOLDEN OAKS VILLAGE	Garfield	66	0	0
GRACE SKILLED AND NURSING THERAPY NORMAN	Cleveland	111	0	0
GRACE SKILLED NURSING AND THERAPY JENKS	Tulsa	116	0	0
GRACEWOOD HEALTH & REHAB	Tulsa	54	1	0
GRAN GRANS PLACE	Canadian	30*	0*	0*
GRAND LAKE VILLA	Delaware	55	0	0
GREEN COUNTRY CARE CENTER	Tulsa	78	0	0
GREENBRIER NURSING HOME	Garfield	90	0	0
GREGSTON NURSING HOME, INC.	Stephens	56	0	0
GROVE NURSING CENTER	Delaware	43	0	0
HARRAH NURSING CENTER	Oklahoma	68	0	0
HASKELL CARE CENTER	Muskogee	36	0	0
HASKELL COUNTY NURSING CENTER, INC	Haskell	55	0	0
HEARTSWORTH CENTER FOR NURSING & REHABILITATION	Craig	71	0	1

Provider Name	County	Current Census	Resident Cases	Staff Cases
HEAVENER NURSING & REHAB	Le Flore	64	0	0
HENNESSEY NURSING & REHAB	Kingfisher	35	0	0
HENRYETTA COMMUNITY SKILLED HEALTHCARE & REHAB	Okmulgee	25	0	0
HENSLEY NURSING & REHAB	Beckham	33	0	0
HERITAGE AT BRANDON PLACE HEALTH & REHABILITATION	Oklahoma	80	0	0
HERITAGE HILLS LIVING & REHABILITATION CENTER	Pittsburg	NA	0	0
HERITAGE MANOR	Oklahoma	54	0	0
HERITAGE PARK	Oklahoma	51	0	0
HERITAGE SKILLED NURSING AND THERAPY	Pottawatomie	61	0	1
HERITAGE VILLA NURSING CENTER	Washington	64	0	0
HERITAGE VILLAGE NURSING HOME	Hughes	61	0	0
HIGHER CALL NURSING CENTER	Ottawa	*	*	*
HIGHLAND PARK HEALTH CARE	Okmulgee	63	0	0
HILL NURSING HOME, INC.	McCurtain	39	0	0
HILLCREST MANOR NURSING CENTER	Kay	49	5	3
HOBART NURSING & REHABILITATION	Kiowa	36	0	0
HOLIDAY HEIGHTS HEALTHCARE	Cleveland	43	0	0
HOMESTEAD OF HUGO	Choctaw	53	0	0
IGNITE MEDICAL RESORT ADAMS PARC	Washington	50	0	0
IGNITE MEDICAL RESORT NORMAN, LLC	Cleveland	39	0	0
IGNITE MEDICAL RESORT OKC, LLC	Oklahoma	70	6	0
JAN FRANCES CARE CENTER	Pontotoc	47	0	0
KINGWOOD SKILLED NURSING AND THERAPY	Oklahoma	60	0	1
LAKE COUNTRY NURSING CENTER	Love	48	0	0
LAKELAND MANOR, INC	Carter	40	0	0
LAKEVIEW NURSING & REHAB	McIntosh	47	0	0
LANDMARK OF MIDWEST CITY REHABILITATION AND NURSIN	Oklahoma	58	0	0
LANE NURSING & VENTILATOR CARE	Rogers	44	0	0
LATIMER NURSING HOME	Latimer	23*	0*	0*
LEISURE VILLAGE HEALTH CARE CENTER	Tulsa	80	0	0
LEXINGTON NURSING HOME, INC.	Cleveland	40	0	0
LINDSAY NURSING & REHAB	Garvin	39	0	0
LINWOOD VILLAGE NURSING & RETIREMENT APTS	Payne	41	0	0
MAGNOLIA CREEK SKILLED NURSING AND THERAPY	Jackson	87	4	1
MANGUM SKILLED NURSING AND THERAPY	Greer	43	0	1
MAPLE HEALTHCARE AND REHAB	Ottawa	24	0	0
MAPLE LAWN NURSING AND REHABILITATION	Blaine	38	0	0
MAPLEWOOD CARE CENTER	Tulsa	92	0	0
MARLOW NURSING & REHAB	Stephens	30	1	2

Provider Name	County	Current Census	Resident Cases	Staff Cases
MCALESTER NURSING & REHAB	Pittsburg	46	0	0
MCLOUD NURSING CENTER	Pottawatomie	37	2	0
MCMAHON-TOMLINSON NURSING CENTER	Comanche	80	0	0
MEADOWBROOK NURSING CENTER	Mayes	29	0	0
MEADOWLAKE ESTATES	Cleveland	96	0	0
MEDICAL PARK WEST REHABILITATION & SKILLED CARE	Cleveland	92	0	0
MEDICALODGES DEWEY	Washington	39	3	0
MEEKER NURSING CENTER	Lincoln	39*	0*	0*
MEMORIAL HEIGHTS NURSING CENTER	McCurtain	55	0	0
MEMORIAL NURSING CENTER	Tillman	17	0	0
MEMORY CARE CENTER AT EMERALD	Rogers	59	0	0
MERIDIAN NURSING HOME	Stephens	37	0	1
MIAMI NURSING CENTER, LLC	Ottawa	61	0	0
MID-DEL SKILLED NURSING AND THERAPY	Oklahoma	50	0	0
MITCHELL MANOR	Pittsburg	64	0	0
MONROE MANOR	Delaware	39	0	0
MONTEREAU, INC	Tulsa	70	0	1
MONTEVISTA REHABILITATION AND SKILLED CARE	Comanche	93	0	0
MOORELAND HERITAGE MANOR	Woodward	26	0	0
MUSCOGEE (CREEK) NATION SKILLED NURSING FACILITY	Okmulgee	*	0*	0*
MUSKOGEE NURSING CENTER	Muskogee	34	0	0
NEW HOPE RETIREMENT & CARE CENTER	Pittsburg	42	0	0
NOBLE HEALTH CARE CENTER	Cleveland	87	0	0
NORTH COUNTY CENTER FOR NURSING AND REHABILITATION	Tulsa	43	0	0
NORTH WINDS LIVING CENTER	Oklahoma	26	0	0
NORTHWEST NURSING CENTER	Oklahoma	54	0	0
NOWATA NURSING CENTER	Nowata	29*	0*	0*
OAK HILLS LIVING CENTER	Oklahoma	99	0	0
OAKRIDGE NURSING CENTER	Bryan	53	0	0
OK VETERANS CENTER, TALIHINA	Latimer	*	*	*
OKEMAH CARE CENTER	Okfuskee	39	0	0
OKLAHOMA MEMORY CARE INSTITUTE	Tulsa	24	0	0
OSAGE NURSING HOME, LLC	Nowata	24	0	0
PARC PLACE MEDICAL RESORT	Oklahoma	18	0	0
PARK PLACE HEALTHCARE AND REHAB	Oklahoma	41	0	1
PARKHILL NORTH NURSING HOME	Mayes	36	0	0
PARKLAND MANOR LIVING CENTER	Lincoln	24	0	0
PAULS VALLEY CARE CENTER	Garvin	20	0	0
PERRY GREEN VALLEY NURSING CENTER, LLC	Noble	47	4	3

Provider Name	County	Current Census	Resident Cases	Staff Cases
PLEASANT VALLEY HEALTH CARE CENTER	Muskogee	79	0	0
POCOLA HEALTH AND REHAB	Le Flore	44	0	0
PONCA CITY NURSING & REHABILITATION CENTER	Kay	71	0	0
PURCELL CARE CENTER	McClain	35	3	2
QUAIL RIDGE LIVING CENTER, INC	Delaware	69	0	0
RAINBOW HEALTH CARE COMMUNITY AND RAINBOW ASSISTED	Creek	72	0	0
RAINBOW TERRACE CARE CENTER	Okfuskee	28	0	0
RANCH TERRACE NURSING HOME	Creek	*	0*	0*
RANCHWOOD NURSING CENTER	Canadian	112	0	0
RIVER OAKS SKILLED NURSING AND THERAPY	Canadian	79	0	0
RIVER VALLEY SKILLED NURSING AND THERAPY	Custer	67	0	1
RIVERSIDE HEALTH SERVICES	Le Flore	39	0	0
ROLLING HILLS CARE CENTER	Rogers	46	0	0
RUTH WILSON HURLEY MANOR	Coal	36	0	0
SAINT SIMEONS EPISCOPAL HOME	Tulsa	145	0	0
SAND SPRINGS NURSING AND REHABILITATION	Tulsa	58	0	0
SEILING NURSING CENTER	Dewey	24	0	0
SEMINOLE CARE AND REHABILITATION CENTER	Seminole	82	0	0
SEMINOLE PIONEER NURSING HOME	Seminole	39	0	0
SENIOR SUITES HEALTHCARE	Tulsa	80*	0*	0*
SENIOR VILLAGE HEALTHCARE	McClain	45	0	0
SEQUOYAH EAST NURSING CENTER, LLC	Sequoyah	55	0	0
SEQUOYAH MANOR, LLC	Sequoyah	58*	0*	0*
SEQUOYAH POINTE LIVING CENTER	Tulsa	46	1	0
SEQUOYAH POINTE SKILLED NURSING AND THERAPY	Cherokee	54	0	0
SHADY REST CARE CENTER	Mayes	42	0	2
SHANOAN SPRINGS NURSING AND REHABILITATION	Grady	49	0	0
SHARE MEDICAL CENTER	Woods	28	0	0
SHATTUCK NURSING CENTER	Ellis	41*	0*	0*
SHAWN MANOR NURSING HOME	Kay	31	0	0
SHAWNEE CARE CENTER	Pottawatomie	61	0	0
SHAWNEE COLONIAL ESTATES NURSING HOME	Pottawatomie	74	0	1
SHERWOOD MANOR NURSING HOME	Tulsa	59	0	0
SIENNA EXTENDED CARE & REHAB	Oklahoma	72	0	0
SKIATOOK NURSING HOME,LLC	Osage	38	0	0
SOUTH PARK EAST	Oklahoma	*	0*	0*
SOUTH POINTE REHABILITATION AND CARE CENTER	Oklahoma	169	0	0
SOUTHBROOK HEALTHCARE, INC	Carter	47	0	0
SOUTHERN HILLS REHABILITATION CENTER	Tulsa	75	0	0

Provider Name	County	Current Census	Resident Cases	Staff Cases
SOUTHERN OAKS CARE CENTER	Pawnee	36	0	0
SOUTHERN POINTE LIVING CENTER	Bryan	39	0	0
SPANISH COVE HOUSING AUTHORITY	Canadian	50	0	0
SPIRO NURSING HOME, INC.	Le Flore	56	0	0
ST. ANN'S SKILLED NURSING AND THERAPY	Oklahoma	99	0	1
STILLWATER CREEK SKILLED NURSING AND THERAPY	Payne	75	1	0
STILWELL NURSING AND REHAB	Adair	68	0	2
STROUD HEALTH CARE CENTER SOUTH	Lincoln	48	0	0
SUMMERS HEALTHCARE, LLC	Blaine	21	0	0
SUNSET ESTATES OF PURCELL	McClain	44	0	0
TALIHINA MANOR	Le Flore	28	0	0
TEMPLE MANOR NURSING HOME	Cotton	42	0	0
THE COMMONS	Garfield	87	0	0
THE COTTAGE EXTENDED CARE	Tulsa	76	0	0
THE FOUNTAINS AT CANTERBURY	Oklahoma	*	0*	0*
THE GARDENS	Creek	50	0	0
THE GOLDEN RULE HOME	Pottawatomie	45	0	0
THE GRAND AT BETHANY SKILLED NURSING AND THERAPY	Oklahoma	98	0	1
THE HEALTH CENTER AT CONCORDIA	Oklahoma	27	0	0
THE HIGHLANDS AT OWASSO	Tulsa	91	0	0
THE KING'S DAUGHTERS & SONS NURSING HOME	Bryan	44	0	0
THE LAKES	Oklahoma	60	0	0
THE LIVING CENTER	Garfield	20*	0*	0*
THE LODGE AT BROOKLINE	Oklahoma	44	0	0
THE OAKS HEALTHCARE CENTER	Le Flore	82	0	0
THE REGENCY SKILLED NURSING AND THERAPY	Pottawatomie	88	1	0
THE SPRINGS SKILLED NURSING AND THERAPY	Muskogee	98	0	0
THE TIMBERS SKILLED NURSING AND THERAPY	Oklahoma	91	0	0
THE VILLAGES AT SOUTHERN HILLS	Tulsa	105	4	1
THE WILSHIRE SKILLED NURSING AND THERAPY	Oklahoma	30	0	1
THE WOLFE LIVING CENTER AT SUMMIT RIDGE	Oklahoma	38	0	0
THUNDER CARE AND REHABILITATION	Cleveland	77	1	2
TIDWELL LIVING CENTER	Latimer	33	0	0
TOWN OF VICI NURSING HOME	Dewey	41	0	0
TRINITY WOODS, INC.	Tulsa	59	0	0
TULSA NURSING CENTER	Tulsa	89	0	0
TUSCANY VILLAGE NURSING CENTER	Oklahoma	116	0	1
TUTTLE CARE CENTER	Grady	42	0	0
24TH PLACE	Cleveland	63	0	0

Provider Name	County	Current Census	Resident Cases	Staff Cases
UNIVERSITY PARK SKILLED NURSING AND THERAPY MEMORY	Cherokee	65	0	0
UNIVERSITY VILLAGE RETIREMENT COMMUNITY	Tulsa	69*	0*	0*
VIAN NURSING & REHAB, LLC	Sequoyah	52*	0*	0*
VILLAGE HEALTH CARE CENTER	Tulsa	43	0	0
WAGONER HEALTH & REHAB	Wagoner	50	0	0
WALNUT GROVE LIVING CENTER	Pittsburg	64	2	0
WARR ACRES NURSING CENTER	Oklahoma	40	0	0
WASHITA VALLEY LIVING CENTER	Garvin	37	0	0
WESTBROOK HEALTHCARE, INC	Jefferson	27	0	1
WESTERN SKILLED NURSING AND THERAPY	Harper	29	0	0
WESTHAVEN NURSING HOME	Payne	60	0	0
WEWOKA HEALTHCARE CENTER	Seminole	40	0	0
WHISPERING OAKS	Carter	*	0*	0*
WILDEWOOD SKILLED NURSING AND THERAPY	Oklahoma	65	0	0
WILKINS HEALTH & REHABILITATION COMMUNITY	Stephens	104	0	0
WILLOW CREEK HEALTH CARE	Logan	47	0	0
WILLOW HAVEN NURSING HOME	Kay	30	0	0
WILLOW PARK HEALTH CARE CENTER	Comanche	66	0	0
WILSON NURSING CENTER	Carter	24	0	0
WINDRIDGE NURSING AND REHABILITATION CENTER	Ottawa	35	0	0
WINDSOR HILLS NURSING CENTER	Oklahoma	59	0	0
WOODLANDS SKILLED NURSING AND THERAPY	Okmulgee	58	0	0
WOODVIEW HOME, INC.	Carter	39	0	0
WOODWARD SKILLED NURSING AND THERAPY	Woodward	53	0	0
YORK MANOR NURSING HOME	Muskogee	42	0	0
ZARROW POINTE	Tulsa	59	0	0

Source: Data from COVID-19 Nursing Home Data Week ending 10/2/2022 Notes: *Facility did not report data/had missing data for 1 or more weeks.

Additional data can be found at https://data.cms.gov/covid-19/covid-19-nursing-home-data

ACKNOWLEDGEMENT

The weekly report is made by possible through the efforts of county and city public health and healthcare professionals.

NOTES

Every effort is made to ensure accuracy and the data is up-to-date for the time period reported.

DISCLAIMER

The purpose of publishing aggregated statistical COVID-19 data through the OSDH Dashboard, the Executive Order Report, and the Weekly Epidemiology and Surveillance Report is to support the needs of the general public in receiving important and necessary information regarding the state of the health and safety of the citizens of Oklahoma. These resources may be used only for statistical purposes and may not be used in any way that would determine the identity of any reported cases.