#### OKLAHOMA COVID-19 WEEKLY REPORT

Weekly Epidemiology and Surveillance Report September 25 - October 1, 2022



**PURPOSE** To provide up-to-date weekly epidemiological data on COVID-19 in Oklahoma.

## WEEKLY SUMMARY FOR SEPTEMBER 25 – October 1, 2022

Cases <sup>1</sup>	
Previously Reported Cases	1,196,529
New Cases week of September 25 – October 1, 2022	2,480
Total Cumulative Cases	1,199,689
Deaths	
Previously Reported Deaths	14,805
Newly Reported Deaths	79
Total Deaths	14,884

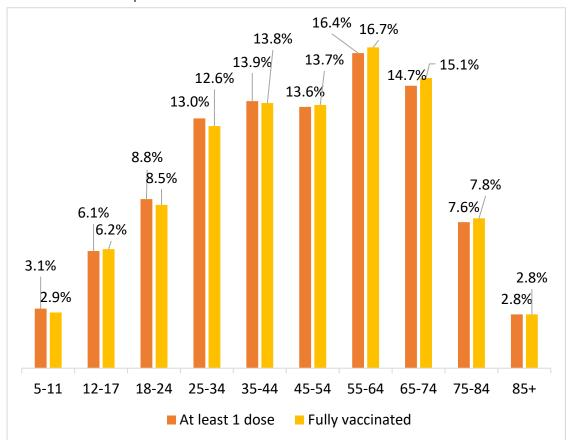
<sup>1.</sup> Weekly case total is based on the number of cases with a symptom onset/specimen collection date in the given time frame. The cumulative total includes new cases as well as older cases identified as a result of delayed reported.

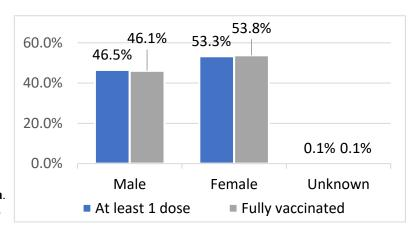
### COVID- 19 VACCINE DATA BY TOTAL AND KEY METRICS<sup>1</sup>

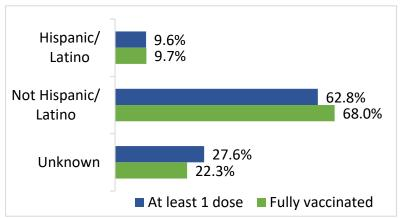
	Sep 14 – Oct 1*	Total Number
Doses Administered	102,038	5,169,045
At least 1 dose <sup>2</sup>	2,411	2,268,417
Fully vaccinated <sup>3</sup>	2,575	1,925,549

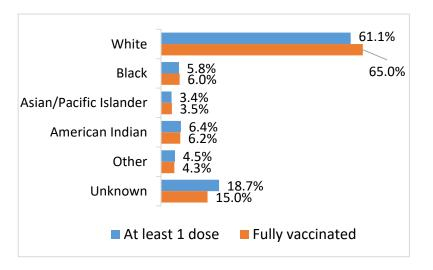
#### 1. Doses administered amount does not include doses administered by federal entities in Oklahoma.

- 2. At least one does refers to individuals (ages 5 years+) receiving Pfizer and Moderna COVID-19 vaccines and/or receiving single shot of J&J/Janssen Vaccine.
- 3. Fully vaccinated refers to individuals (ages 5 years+) fully vaccinated after receiving either Pfizer and/or Moderna COVID-19 vaccines (both doses) and/or receiving single shot of J&J/Janssen Vaccine.
- \*Vaccine data was deduplicated and the table reflect the accurate counts to date.





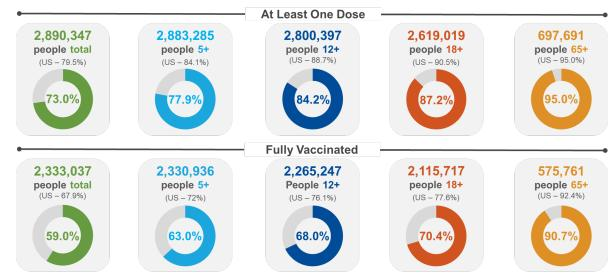




## COVID-19 VACCINATIONS IN OKLAHOMA - FEDERAL AND STATE, AS OF SEPTEMBER 27, 2022

	Count*	Adult Rate per 100K
Total Doses Administered	6,283,816	191,615
Additional doses (booster/3rd) Administered	927,880	N/A

<sup>\*</sup>Includes state and federal administered doses.



### Percent of 5+ Population with At Least 1 Dose-Oklahoma Counties

County	At Least 1 Dose (%)	County	At Least 1 Dose (%)	County	At Least 1 Dose (%)	County	At Least 1 Dose (%)	County	At Least 1 Dose (%)
Adair	60.1%	Cotton	63.7%	Jackson	69.0%	McIntosh	66.6%	Roger Mills	45.0%
Alfalfa	54.7%	Craig	72.4%	Jefferson	53.4%	Murray	56.3%	Rogers	60.0%
Atoka	45.0%	Creek	55.7%	Johnston	55.1%	Muskogee	72.5%	Seminole	68.5%
Beaver	41.6%	Custer	62.3%	Kay	56.0%	Noble	79.5%	Sequoyah	58.4%
Beckham	51.8%	Delaware	58.5%	Kingfisher	59.7%	Nowata	62.9%	Stephens	62.1%
Blaine	58.9%	Dewey	31.0%	Kiowa	64.4%	Okfuskee	57.2%	Texas	61.7%
Bryan	57.1%	Ellis	42.9%	Latimer	42.6%	Oklahoma	91.4%	Tillman	63.9%
Caddo	83.3%	Garfield	65.4%	LeFlore	50.5%	Okmulgee	53.5%	Tulsa	84.3%
Canadian	79.5%	Garvin	59.5%	Lincoln	52.4%	Osage	45.5%	Wagoner	61.7%
Carter	59.7%	Grady	50.6%	Logan	46.0%	Ottawa	52.3%	Washington	62.1%
Cherokee	72.5%	Grant	53.3%	Love	56.7%	Pawnee	63.3%	Washita	50.3%
Choctaw	46.0%	Greer	45.2%	Major	60.9%	Payne	64.4%	Woods	53.0%
Cimarron	44.1%	Harmon	63.0%	Marshall	60.4%	Pittsburg	58.7%	Woodward	47.6%
Cleveland	77.5%	Harper	54.3%	Mayes	58.6%	Pontotoc	67.9%		
Coal	51.5%	Haskell	52.3%	McClain	62.9%	Pottawatomie	67.3%		
Comanche	82.9%	Hughes	58.5%	McCurtain	48.0%	Pushmataha	44.3%		

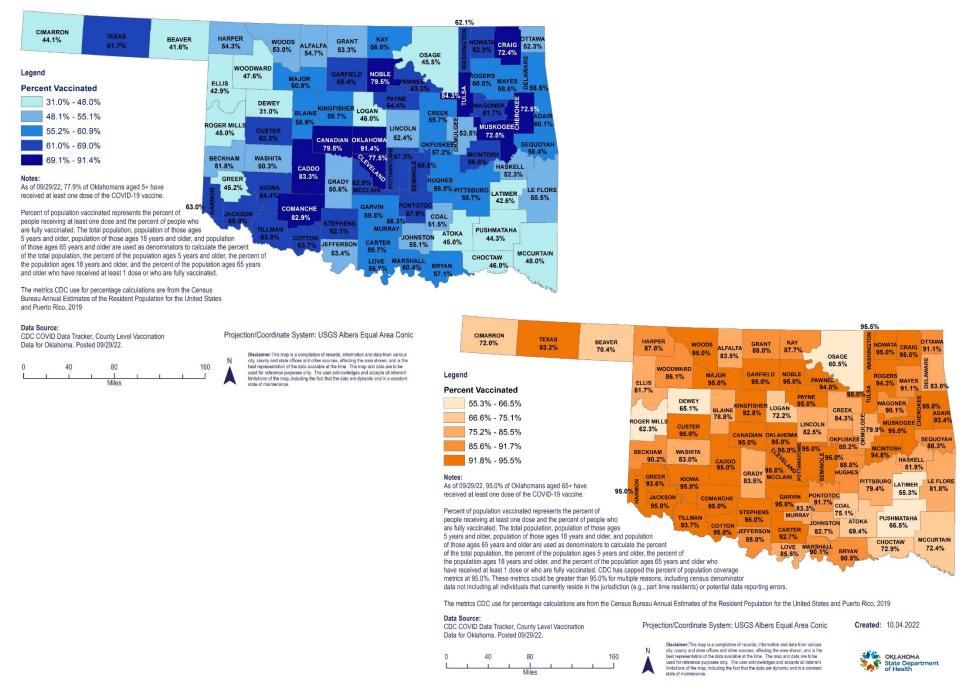
Source: CDC COVID Data Tracker – COVID-19 Vaccinations in the United States and COVID-19 Integrated County View. Posted: 9/27/2022. The CDC has moved to weekly vaccine administration update that is released on Thursdays.

## STATE ADMINISTERED COVID- 19 VACCINATION DEMOGRAPHICS\*

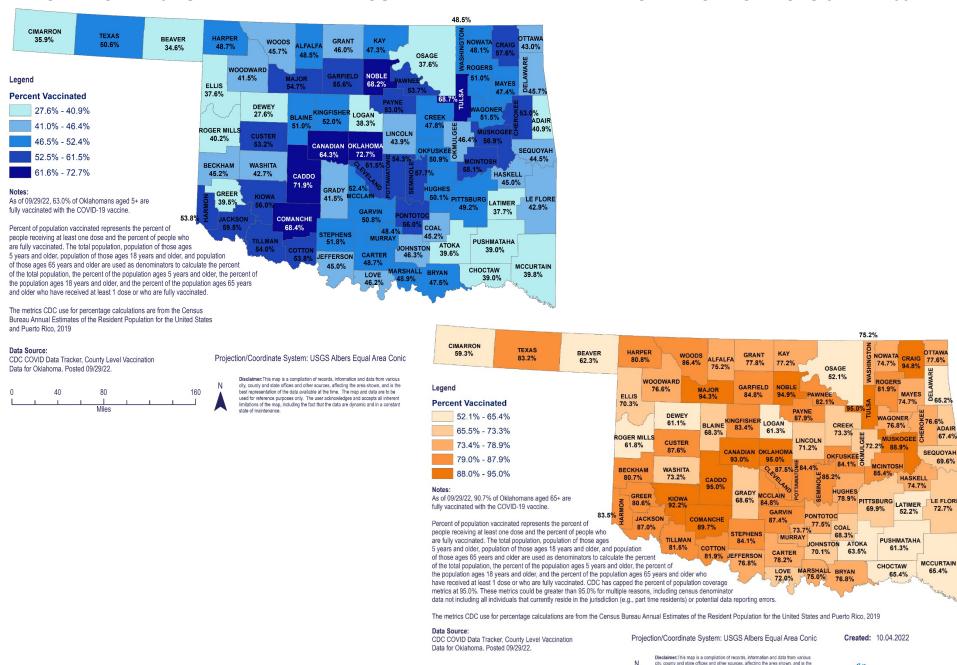
		Total Population ≥5 years of age	People who received at least 1 dose	People who are fully vaccinated
Oklahoma		3,727,267	2,268,417 (60.9%)	1,925,549 (51.7%)
Gender				
	Male	1,841,326 (49.4%)	1,055,480 (57.3%)	888,253 (48.2%)
	Female	1,885,941 (50.6%)	1,209,866 (64.2%)	1,035,346 (54.9%)
	Unknown	,	3,071	1,950
Age group				
	5-11	376,571 (10.1%)	69,520 (18.5%)	56,490 (15.0%)
	12-17	323,433 (8.7%)	137,702 (42.6%)	118,774 (36.7%)
	18-24	381,974 (10.2%)	199,979 (52.4%)	163,427 (42.8%)
	25-34	545,036 (14.6%)	293,291 (53.8%)	241,748 (44.4%)
	35-44	505,948 (13.6%)	314,696 (62.2%)	265,233 (52.4%)
	45-54	451,176 (12.1%)	308,148 (68.3%)	262,740 (58.2%)
	55-64	489,970 (13.1%)	371,197 (75.8%)	320,505 (65.4%)
	65-74	380,547 (10.2%)	333,013 (87.5%)	290,342 (76.3%)
	75-84	197,625 (5.3%)	171,453 (86.8%)	148,878 (75.3%)
	85+	74,987 (2.0%)	62,173 (82.9%)	52,968 (70.6%)
Race				
	White	2,889,695 (77.5%)	1,386,160 (48.0%)	1,251,501 (43.3%)
	Black	330,151 (8.9%)	131,659 (39.9%)	114,899 (34.8%)
	Asian/PI	107,435 (2.9%)	78,216 (72.8%)	68,257 (63.5%)
	American Indian	399,986 (10.7%)	146,130 (36.5%)	119,042 (29.8%)
	Other	-	101,565	82,247
	Unknown	-	424,687	289,603
Ethnicity				
	Hispanic or Latino	403,212 (10.8%)	217,239 (53.9%)	186,173 (46.2%)
	Not Hispanic or Latino	3,324,055 (89.2%)	1,424,841 (42.9%)	1,310,882 (39.4%)
	Unknown	-	626,337	428,494

Note: Fully vaccinated refers to individuals (ages 5 years+) completing series after receiving either Pfizer and/or Moderna COVID-19 vaccines (both doses) and/or receiving single shot of J&J/Janssen Vaccine. Data Source: 1. Vintage 2020 bridged-race postcensal population estimates files contain estimates of the resident population of the United States as of April 1, 2010 - July 1, 2020 (based on the 2010 census). Released by the National Center for Health Statistics (NCHS) 2. Vaccination Reporting Specification (CVRS) Dataset - Oklahoma State Immunization Information System (OSIIS); Data reflect information entered as of 11:59PM 10/01/2022. \*Data does not include doses administered by federal entities in Oklahoma.

#### OKLAHOMA COVID-19 AT LEAST 1 DOSE COUNTY LEVEL VACCINE ADMINISTRATION FOR AGES 5+ AND 65+



#### OKLAHOMA COVID-19 FULLY VACCINATED COUNTY LEVEL VACCINE ADMINISTRATION FOR AGES 5+ AND 65+



State Department of Health

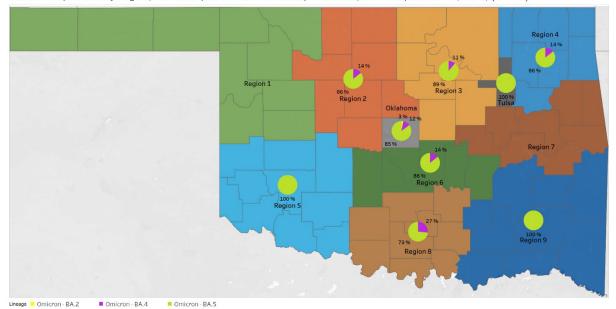
OKLAHOMA

best representation of the data available at the time. The map and data are to be

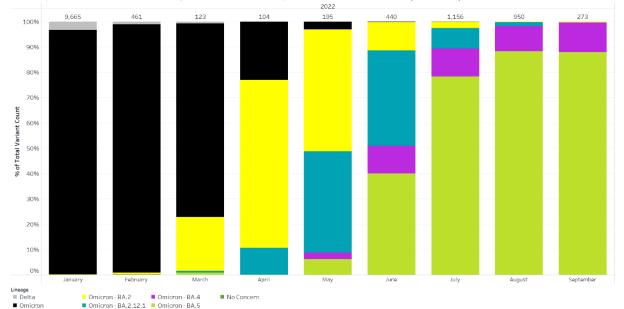
used for reference purposes only. The user acknowledges and accepts all inheren limitations of the map, including the fact that the data are dynamic and in a constar

## **COVID-19 VARIANT STRAINS SEQUENCED\***

Variant Proportions by Region, Dates of Specimen Collection: September 12, 2022 - September 21, 2022, (N=111):



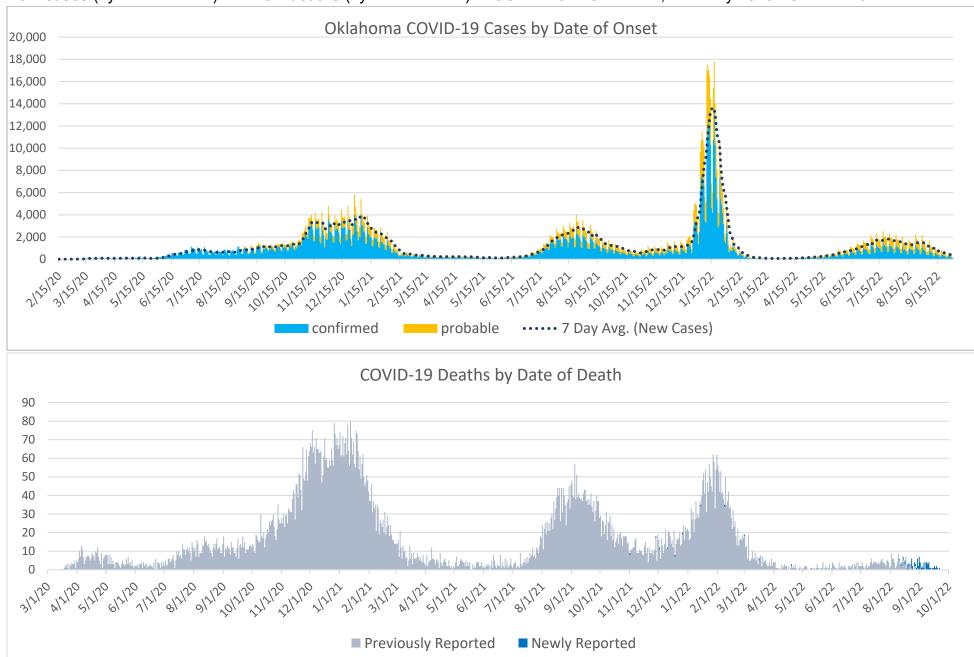
Monthly Proportion of Variant Lineages, Oklahoma, January 1, 2022 - October 3, 2022 (N=13,367)



Note: Data presented represent samples sequenced by the Oklahoma Public Health Lab (PHL) or other Reference Labs that reported the results to the OSDH. The PHL sequences all samples which are received and that meet necessary sample collection and specimen quality requirements. As additional samples are sequenced, these percentages may change.

#### **CASES AND DEATHS**

New cases (by date of onset) and new deaths (by date of death) of COVID-19 in Oklahoma, February 2020 - October 2022



Please note the different axes for new cases (top—from 0 to 20,000 for new cases) and new deaths (bottom—from 0 to 90 for new deaths). COVID-19 Weekly Epidemiology Report / September 25 – October 1, 2022 / Updated September 28, 2022

## **DEMOGRAPHIC INFORMATION FOR 2022 CASES AS OF OCTOBER 5, 2022**

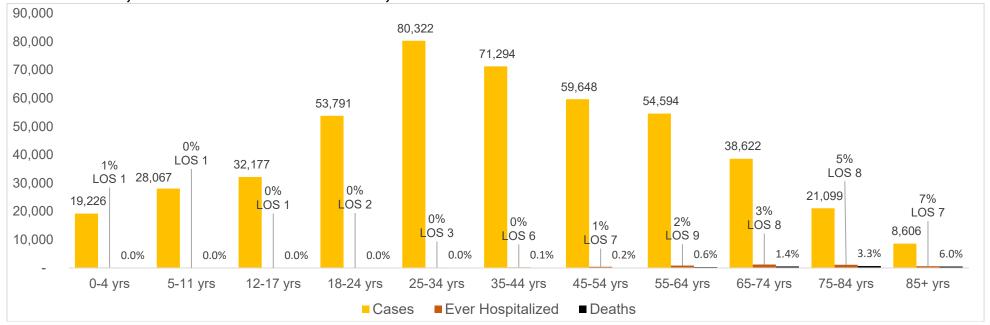
	Case			aths	2022	2022
	count	(%) <sup>1</sup>	cour	nt (%) <sup>1</sup>	Incidence Rate <sup>2</sup>	Mortality Rate
Oklahoma	467,4	95	2,290		11,743.8	57.5
Gender						
Male	203,977	(43.6)	1,290	(56.3)	10,348.0	65.4
Female	263,518	(56.4)	1,000	(43.7)	13,112.9	49.8
Unknown	0	(0.0)	0	(0.0)		
Age group						
Under 1- 4	19,226	(4.1)	3	(0.1)	7,583.7	1.2
5-11	28,067	(6.0)	1	(0.0)	7,453.3	0.3
12-17	32,177	(6.9)	0	(0.0)	9,948.6	0.0
18-24	53,791	(11.5)	4	(0.2)	14,082.4	1.0
25-34	80,322	(17.2)	17	(0.7)	14,737.0	3.1
35-44	71,294	(15.3)	57	(2.5)	14,091.2	11.3
45-54	59,648	(12.8)	131	(5.7)	13,220.6	29.0
55-64	54,594	(11.7)	325	(14.2)	11,142.3	66.3
65-74	38,622	(8.3)	546	(23.8)	10,149.1	143.5
75-84	21,099	(4.5)	686	(30.0)	10,676.3	347.1
85+	8,606	(1.8)	520	(22.7)	11,476.7	693.5
Unknown	49	(0.0)	0	(0.0)		
Race						
American Indian or Alaska Native	57,129	(12.2)	112	(4.9)	14,949.2	29.3
Asian or Pacific Islander	6,727	(1.4)	14	(0.6)	6,393.4	13.3
Black or African American	27,808	(5.9)	110	(4.8)	8,964.3	35.5
At Least 2 or More Races	1,006	(0.2)	3	(0.1)	390.8	1.2
White	228,636	(48.9)	1,392	(60.8)	7,814.5	47.6
Unknown/Other	146,189	(31.3)	659	(28.8)		
Ethnicity	•	•				
Hispanic or Latino	27,987	(6.0)	53	(2.3)	6,185.2	11.7
Not Hispanic or Latino	251,658	(53.8)	1,227	(53.6)	7,132.6	34.8
Unknown/Other	187,850	(40.2)	1,010	(44.1)	•	

<sup>1.</sup> Percentages may not add up to 100 due to rounding. 2. Rate per 100,000 population based on 2020 Census Population data.

# NEW CASES FOR WEEK OF SEPTEMBER 25 - OCTOBER 1, AND HOSPITALIZATIONS AND DEATHS OCCURRING IN THE PAST 90 DAYS

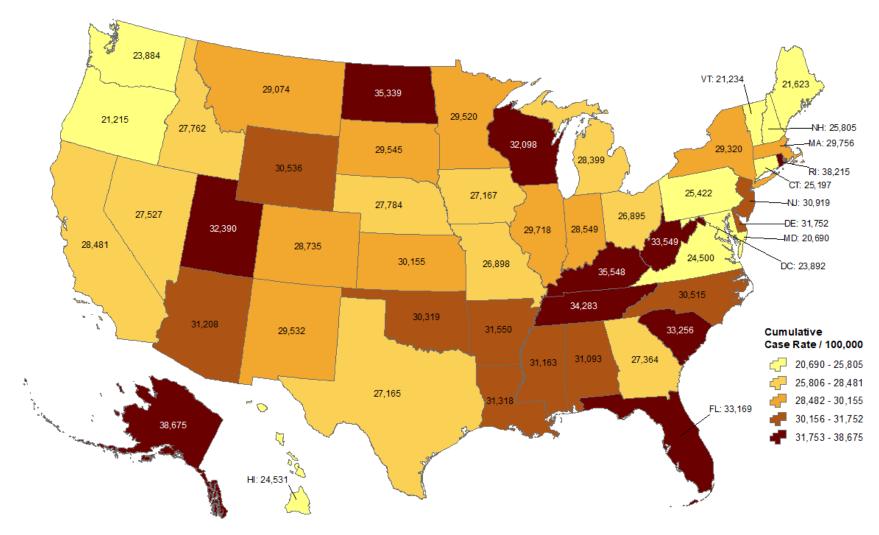
Age group	Percentage of Population Fully Vaccinated	New Cases (%)	Hospitalizations Admitted in the Past 90 Days (%)	Deaths Occurring in the Past 90 Days (%)
Under 1-4	-	117 (4.7%)	50 (4.6%)	0 (0.0%)
5-11	15.0%	61 (2.5%)	16 (1.5%)	0 (0.0%)
12-17	36.7%	92 (3.7%)	6 (0.6%)	0 (0.0%)
18-24	42.8%	214 (8.6%)	13 (1.2%)	0 (0.0%)
25-34	44.4%	320 (12.9%)	30 (2.8%)	0 (0.0%)
35-44	52.4%	328 (13.2%)	42 (3.9%)	5 (1.9%)
45-54	58.2%	308 (12.4%)	82 (7.6%)	11 (4.2%)
55-64	65.4%	360 (14.5%)	156 (14.4%)	23 (8.8%)
65-74	76.3%	367 (14.8%)	256 (23.7%)	40 (15.4%)
75-84	75.3%	220 (8.9%)	252 (23.3%)	95 (36.5%)
85+	70.6%	93 (3.8%)	177 (16.4%)	86 (33.1%)
Unknown	-	0 (0.0%)	0 (0.0%)	0 (0.0%)

## 2022 CASES, PERCENT HOSPITALIZED, AVERAGE LENGTH OF STAY AND DEATHS BY AGE GROUP



# OKLAHOMA IN COMPARISON Cumulative incidence of reported COVID-19 cases

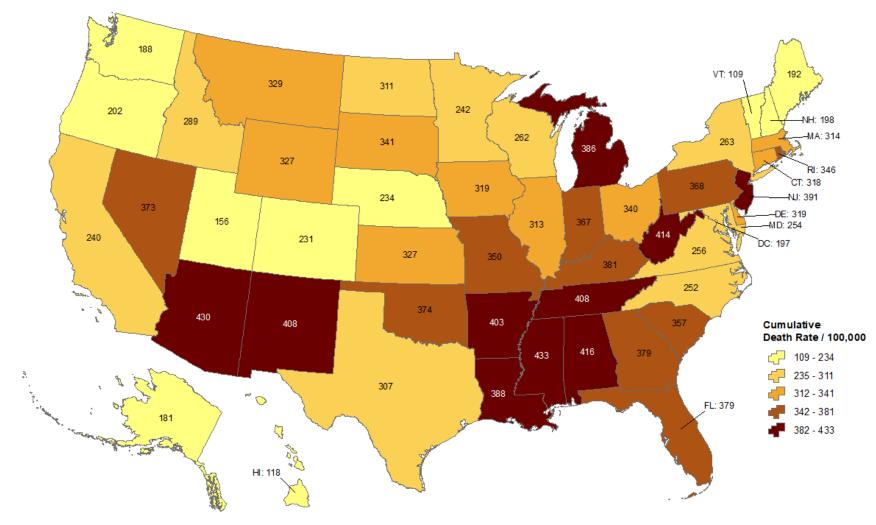
Oklahoma ranks **20** (out of all States and DC) in the cumulative incidence (per 100,000 persons) of reported COVID-19 cases in the US.



Data from CDC. Available at <a href="https://www.cdc.gov/covid-data-tracker/index.html">https://www.cdc.gov/covid-data-tracker/index.html</a> Data as of October 4, 2022

## **Cumulative death rate of reported COVID-19 cases**

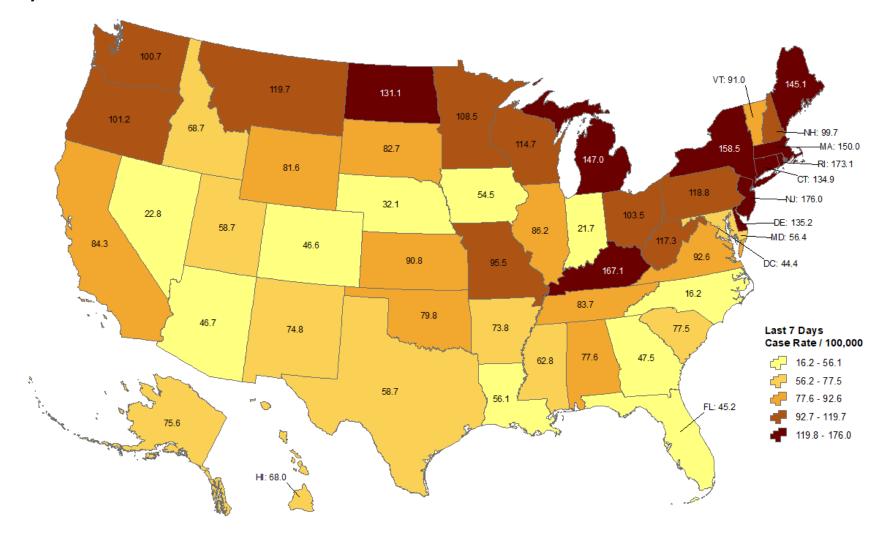
Oklahoma ranks 14 (out of all States and DC) in the cumulative death rate (per 100,000 persons) of reported COVID-19 cases in the US.



Data from CDC. Available at <a href="https://www.cdc.gov/covid-data-tracker/index.html">https://www.cdc.gov/covid-data-tracker/index.html</a> Data as of October 4, 2022

## **Cumulative incidence of reported COVID-19 cases in last 7 days**

Oklahoma ranks 23 (out of all States and DC) in the cumulative incidence (per 100,000 persons) of reported COVID-19 cases in the last 7 days.

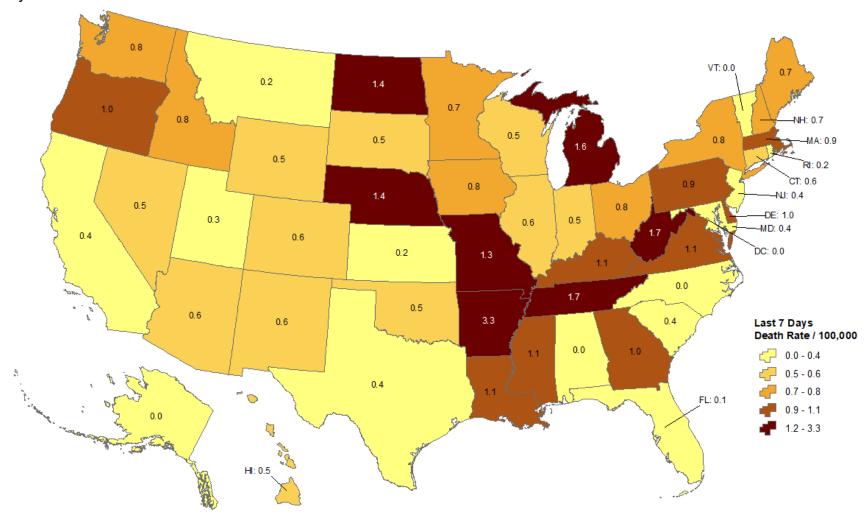


Data from CDC. Available at <a href="https://www.cdc.gov/covid-data-tracker/index.html">https://www.cdc.gov/covid-data-tracker/index.html</a> Data as of October 4, 2022

NOTE: Totals per 100,000 people in the last 7 days are calculated as the 7-day moving average of new cases or deaths (October 4, 2022 + 6 preceding days divided by 7) per 100,000 people using the U.S. Census Bureau, 2019.

## Cumulative death rate of reported COVID-19 cases in last 7 days

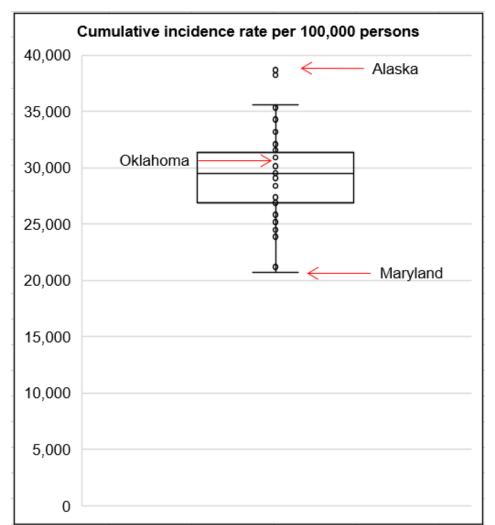
Oklahoma ranks **32** (out of all States and DC) in the cumulative death rate (per 100,000 persons) of reported COVID-19 cases in the last 7 days.

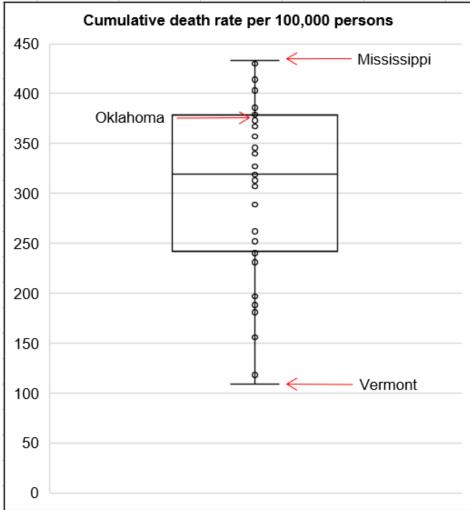


Data from CDC. Available at <a href="https://www.cdc.gov/covid-data-tracker/index.html">https://www.cdc.gov/covid-data-tracker/index.html</a>: Data as of October 4, 2022

NOTE: Totals per 100,000 people in the last 7 days are calculated as the 7-day moving average of new cases or deaths (October 4, 2022 + 6 preceding days divided by 7) per 100,000 people using the U.S. Census Bureau, 2019.

## Cumulative incidence and cumulative death rate of reported COVID-19 cases





Interpretation: Oklahoma has cumulative incidence rate that is **between the 50**<sup>th</sup> **and 75**<sup>th</sup> **percentile** of the US and cumulative death rate that is **just below the 75**<sup>th</sup> **percentile** for the US.

Data from CDC. Available at <a href="https://www.cdc.gov/covid-data-tracker/index.html">https://www.cdc.gov/covid-data-tracker/index.html</a> Data as of October 4, 2022

## **OKLAHOMA EXCESS DEATH ANALYSIS**

- indicates observed count above threshold

  Predicted number of deaths from all causes
  average expected number of deaths
  upper bound threshold for excess deaths
- Weekly number of deaths (from all causes)

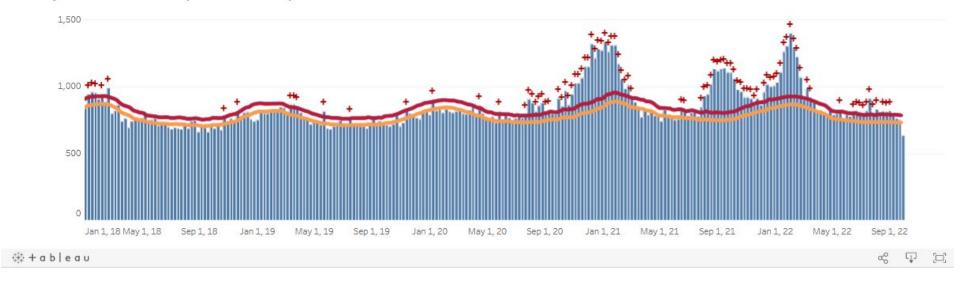


Figure notes: Contains data up to the week-ending date of September 24, 2022. Data in recent weeks are incomplete. Only 60% of the death records are submitted to NCHS within 10 days of the date of death, and completeness varies by jurisdiction.

Source: CDC, National Center for Health Statistics, <a href="https://www.cdc.gov/nchs/nvss/vsrr/covid19/excess">https://www.cdc.gov/nchs/nvss/vsrr/covid19/excess</a> deaths.htm#dashboard, accessed October 5, 2022

## COVID-19 LONG TERM CARE FACILITY CASES, Week Ending 9/18/22

Provider Name	County	Current Census	Resident Cases	Staff Cases
ACCEL AT CRYSTAL PARK	Oklahoma	45	0	0
ADA CARE CENTER	Pontotoc	46	1	1
AMBASSADOR MANOR NURSING CENTER	Tulsa	104	0	0
ANADARKO NURSING & REHAB	Caddo	66	0	0
ANTLERS MANOR	Pushmataha	35	0	0
ARBOR VILLAGE	Creek	71	0	0
ARTESIAN HOME	Murray	37	0	0
ASCENSION LIVING VIA CHRISTI VILLAGE PONCA CITY	Kay	46	1	1
ASPEN HEALTH AND REHAB	Tulsa	95	0	0
ATOKA MANOR	Atoka	37	0	0
AYERS NURSING HOME	Kiowa	63	4	3
BALLARD NURSING CENTER	Pontotoc	49	0	0
BAPTIST VILLAGE OF OKLAHOMA CITY	Oklahoma	85	0	0
BAPTIST VILLAGE OF OWASSO	Tulsa	62	1	3
BARNSDALL NURSING HOME	Osage	28*	0*	0*
BARTLESVILLE HEALTH AND REHABILITATION COMMUNITY	Washington	63	0	0
BEACON RIDGE	Creek	51	0	0
BEADLES NURSING HOME	Woods	50	0	0
BEARE MANOR	Pittsburg	36	0	1
BEAVER COUNTY NURSING HOME	Beaver	41	0	0
BELL AVENUE NURSING CENTER	Beckham	39	0	0
BELLEVUE HEALTH & REHABILITATION CENTER	Oklahoma	147	0	0
BETTY ANN NURSING CENTER	Delaware	50	0	0
BINGER NURSING AND REHABILITATION	Caddo	36*	0*	0*
BLUE RIVER HEALTHCARE, INC	Johnston	43	0	1
BOYCE MANOR NURSING HOME	Hughes	43	0	2
BRADFORD VILLAGE HEALTHCARE CENTER	Oklahoma	84	0	0
BRENTWOOD EXTENDED CARE & REHAB	Muskogee	*	0*	0*
BROADWAY LIVING CENTER	Cleveland	81	0	0
BROADWAY MANOR NURSING HOME	Muskogee	67	0	0
BROKEN ARROW NURSING HOME, INC	Tulsa	63	0	0
BROKEN BOW NURSING HOME	McCurtain	58	0	0
BROOKSIDE NURSING CENTER	Marshall	47	0	0
BROOKWOOD SKILLED NURSING AND THERAPY	Oklahoma	104	0	1
BURFORD MANOR	Murray	46*	0*	0*
CALERA MANOR	Bryan	68	0	0
CALLAWAY NURSING HOME	Murray	45	0	0

Provider Name	County	<b>Current Census</b>	Resident Cases	Staff Cases
CAPITOL HILL SKILLED NURSING AND THERAPY	Oklahoma	56	0	0
CARNEGIE NURSING HOME, INC.	Caddo	27	0	0
CEARU MEDICAL RESORT	Tulsa	75	1	1
CEDAR CREST MANOR	Comanche	61	0	0
CEDARCREST CARE CENTER	Tulsa	56	0	0
CHANDLER THERAPY & LIVING CENTER LLC	Lincoln	33	0	0
CHECOTAH NURSING CENTER	McIntosh	38	0	0
CHEROKEE COUNTY NURSING CENTER	Cherokee	95	0	0
CHICKASHA NURSING CENTER, INC	Grady	35	0	0
CHOCTAW NATION NURSING HOME	Pushmataha	25	0	0
CIMARRON NURSING CENTER	Kingfisher	57	0	0
CIMARRON POINTE CARE CENTER	Creek	34	0	0
CLAREMORE SKILLED NURSING AND THERAPY	Rogers	77	0	0
CLEVELAND MANOR NURSING HOME	Pawnee	52	0	0
CLINTON THERAPY & LIVING CENTER	Custer	36	0	0
COLONIAL MANOR II	Harmon	35	0	0
COLONIAL MANOR NURSING HOME	Tulsa	50	0	0
COLONIAL PARK MANOR	Okfuskee	69	0	0
COLONIAL TERRACE CARE CENTER	Mayes	46	0	0
COMMUNITY HEALTH CARE OF GORE	Sequoyah	47	0	0
COMMUNITY HEALTH CENTER	Grant	32	0	1
CORDELL CHRISTIAN HOME	Washita	49	0	1
CORN HERITAGE VILLAGE AND REHAB	Washita	80	0	1
CORN HERITAGE VILLAGE AND REHAB OF WEATHERFORD	Custer	63	0	0
COTTONWOOD CREEK SKILLED NURSING & THERAPY	Grady	71	1	0
COUNTRY CLUB CARE NURSING AND REHABILITATION	Stephens	56	0	0
COUNTRYSIDE ESTATES	Muskogee	72	0	0
COVENANT LIVING AT INVERNESS	Creek	34	0	2
COWETA MANOR NURSING HOME	Wagoner	66	0	0
CROSS TIMBERS NURSING AND REHABILITATION	Oklahoma	81	1	0
DR W F & MADA DUNAWAY MANOR	Texas	63*	0*	0*
DRUMRIGHT NURSING HOME	Creek	43	0	0
EASTGATE VILLAGE RETIREMENT CENTER	Muskogee	71	0	0
EASTWOOD MANOR	Ottawa	33	1	2
EDMOND HEALTH CARE CENTER	Oklahoma	75	0	0
EL RENO POST-ACUTE REHABILITATION CENTER	Canadian	39	0	0
ELK CITY NURSING AND REHABILITATION CENTER	Beckham	55	0	0
ELK CROSSING	Stephens	69	0	0
ELMBROOK HOME	Carter	64	0	0

Provider Name	County	Current Census	Resident Cases	Staff Cases
ELMBROOK OF HUGO	Choctaw	50	0	0
ELMWOOD MANOR NURSING HOME	Seminole	39	0	0
EMERALD CARE CENTER CLAREMORE	Rogers	102	0	0
EMERALD CARE CENTER MIDWEST	Oklahoma	70	7	2
EMERALD CARE CENTER SOUTHWEST LLC	Oklahoma	61*	0*	0*
EMERALD CARE CENTER TULSA	Tulsa	64	0	0
ENGLISH VILLAGE SKILLED NURSING AND THERAPY	Jackson	65	1	1
ENID SENIOR CARE	Garfield	56	0	2
EPWORTH VILLA HEALTH SERVICES	Oklahoma	63	0	2
EUFAULA MANOR NURSING AND REHABILITATION CENTER	McIntosh	52	0	2
FAIRFAX MANOR	Osage	24	0	0
FAIRMONT SKILLED NURSING AND THERAPY	Oklahoma	95	2	1
FAIRVIEW FELLOWSHIP HOME FOR SENIOR CITIZENS, INC	Major	62	4	0
FAMILY CARE CENTER OF KINGSTON	Marshall	30	0	0
FIRST SHAMROCK CARE CENTER	Kingfisher	40	0	0
FOREST HILLS CARE AND REHABILITATION CENTER	Tulsa	106	0	2
FORREST MANOR NURSING CENTER	Washington	63	0	0
FORT GIBSON NURSING HOME	Muskogee	46	0	0
FOUNTAIN VIEW MANOR, INC	Okmulgee	80	0	0
FOUR SEASONS REHABILITATION & CARE	Bryan	46	0	0
FRANCISCAN VILLA	Tulsa	90	0	0
GARLAND ROAD NURSING & REHAB CENTER	Garfield	104	0	0
GLENHAVEN RETIREMENT VILLAGE	Grady	44	0	0
GLENWOOD SKILLED NURSING AND THERAPY	Tulsa	77	0	0
GOLDEN AGE NURSING HOME OF GUTHRIE, LLC	Logan	101	0	0
GOLDEN OAKS VILLAGE	Garfield	67	0	3
GRACE SKILLED AND NURSING THERAPY NORMAN	Cleveland	109	0	0
GRACE SKILLED NURSING AND THERAPY JENKS	Tulsa	115	0	3
GRACEWOOD HEALTH & REHAB	Tulsa	54	0	0
GRAN GRANS PLACE	Canadian	32	0	0
GRAND LAKE VILLA	Delaware	50	0	0
GREEN COUNTRY CARE CENTER	Tulsa	78	0	0
GREENBRIER NURSING HOME	Garfield	90	0	0
GREGSTON NURSING HOME, INC.	Stephens	57	0	0
GROVE NURSING CENTER	Delaware	44	1	0
HARRAH NURSING CENTER	Oklahoma	66	0	0
HASKELL CARE CENTER	Muskogee	35	1	0
HASKELL COUNTY NURSING CENTER, INC	Haskell	51	0	0
HEARTSWORTH CENTER FOR NURSING & REHABILITATION	Craig	70	0	0

Provider Name	County	Current Census	Resident Cases	Staff Cases
HEAVENER NURSING & REHAB	Le Flore	73	0	0
HENNESSEY NURSING & REHAB	Kingfisher	33	0	0
HENRYETTA COMMUNITY SKILLED HEALTHCARE & REHAB	Okmulgee	26	0	0
HENSLEY NURSING & REHAB	Beckham	32	0	0
HERITAGE AT BRANDON PLACE HEALTH & REHABILITATION	Oklahoma	80	0	1
HERITAGE HILLS LIVING & REHABILITATION CENTER	Pittsburg	NA	0	0
HERITAGE MANOR	Oklahoma	54	0	1
HERITAGE PARK	Oklahoma	49	0	0
HERITAGE SKILLED NURSING AND THERAPY	Pottawatomie	63	0	0
HERITAGE VILLA NURSING CENTER	Washington	62	0	1
HERITAGE VILLAGE NURSING HOME	Hughes	60	0	0
HIGHER CALL NURSING CENTER	Ottawa	*	*	*
HIGHLAND PARK HEALTH CARE	Okmulgee	63	0	0
HILL NURSING HOME, INC.	McCurtain	45	0	0
HILLCREST MANOR NURSING CENTER	Kay	49	0	0
HOBART NURSING & REHAB	Kiowa	37	0	1
HOLIDAY HEIGHTS HEALTHCARE	Cleveland	45	0	0
HOMESTEAD OF HUGO	Choctaw	52	0	0
IGNITE MEDICAL RESORT ADAMS PARC	Washington	47	0	1
IGNITE MEDICAL RESORT NORMAN, LLC	Cleveland	39	0	0
IGNITE MEDICAL RESORT OKC, LLC	Oklahoma	70	0	0
JAN FRANCES CARE CENTER	Pontotoc	53	2	0
KINGWOOD SKILLED NURSING AND THERAPY	Oklahoma	58	0	0
LAKE COUNTRY NURSING CENTER	Love	46	0	0
LAKELAND MANOR, INC	Carter	41	0	0
LAKEVIEW NURSING & REHAB	McIntosh	41	0	0
LANDMARK OF MIDWEST CITY REHABILITATION AND NURSIN	Oklahoma	59	0	0
LANE NURSING & VENTILATOR CARE	Rogers	45	0	0
LATIMER NURSING HOME	Latimer	24	0	0
LEISURE VILLAGE HEALTH CARE CENTER	Tulsa	83	3	3
LEXINGTON NURSING HOME, INC.	Cleveland	41	1	0
LINDSAY NURSING & REHAB	Garvin	37	0	0
LINWOOD VILLAGE NURSING & RETIREMENT APTS	Payne	38	0	0
MAGNOLIA CREEK SKILLED NURSING AND THERAPY	Jackson	87	0	1
MANGUM SKILLED NURSING AND THERAPY	Greer	40	0	0
MAPLE HEALTHCARE AND REHAB	Ottawa	24	0	0
MAPLE LAWN NURSING AND REHABILITATION	Blaine	36	0	0
MAPLEWOOD CARE CENTER	Tulsa	99	0	0
MARLOW NURSING & REHAB	Stephens	29	1	0

Provider Name	County	Current Census	Resident Cases	Staff Cases
MCALESTER NURSING & REHAB	Pittsburg	45	0	0
MCLOUD NURSING CENTER	Pottawatomie	37	8	4
MCMAHON-TOMLINSON NURSING CENTER	Comanche	84	0	0
MEADOWBROOK NURSING CENTER	Mayes	28	0	0
MEADOWLAKE ESTATES	Cleveland	111	1	0
MEDICAL PARK WEST REHABILITATION & SKILLED CARE	Cleveland	90	0	0
MEDICALODGES DEWEY	Washington	39	0	1
MEEKER NURSING CENTER	Lincoln	39*	0*	0*
MEMORIAL HEIGHTS NURSING CENTER	McCurtain	52	0	1
MEMORIAL NURSING CENTER	Tillman	18	0	0
MEMORY CARE CENTER AT EMERALD	Rogers	55	0	0
MERIDIAN NURSING HOME	Stephens	36	0	0
MIAMI NURSING CENTER, LLC	Ottawa	60*	0*	0*
MID-DEL SKILLED NURSING AND THERAPY	Oklahoma	46	0	1
MITCHELL MANOR	Pittsburg	68	6	2
MONROE MANOR	Delaware	39	0	0
MONTEREAU, INC	Tulsa	68	0	1
MONTEVISTA REHABILITATION AND SKILLED CARE	Comanche	87	0	0
MOORELAND HERITAGE MANOR	Woodward	26	0	0
MUSCOGEE (CREEK) NATION SKILLED NURSING FACILITY	Okmulgee	**	0**	0**
MUSKOGEE NURSING CENTER	Muskogee	35	0	0
NEW HOPE RETIREMENT & CARE CENTER	Pittsburg	47	0	0
NOBLE HEALTH CARE CENTER	Cleveland	88	0	1
NORTH COUNTY CENTER FOR NURSING AND REHABILITATION	Tulsa	42	0	0
NORTH WINDS LIVING CENTER	Oklahoma	27	0	0
NORTHWEST NURSING CENTER	Oklahoma	53	0	0
NOWATA NURSING CENTER	Nowata	29	0	0
OAK HILLS LIVING CENTER	Oklahoma	97	0	0
OAKRIDGE NURSING CENTER	Bryan	55	0	0
OK VETERANS CENTER, TALIHINA	Latimer	*	*	*
OKEMAH CARE CENTER	Okfuskee	39	0	0
OKLAHOMA MEMORY CARE INSTITUTE	Tulsa	22	0	0
OSAGE NURSING HOME, LLC	Nowata	26	0	0
PARC PLACE MEDICAL RESORT	Oklahoma	19	0	0
PARK PLACE HEALTHCARE AND REHAB	Oklahoma	37	0	1
PARKHILL NORTH NURSING HOME	Mayes	38	0	0
PARKLAND MANOR LIVING CENTER	Lincoln	26	0	0
PAULS VALLEY CARE CENTER	Garvin	21	0	0
PERRY GREEN VALLEY NURSING CENTER, LLC	Noble	50	1	0

Provider Name	County	Current Census	Resident Cases	Staff Cases
PLEASANT VALLEY HEALTH CARE CENTER	Muskogee	75	0	0
POCOLA HEALTH AND REHAB	Le Flore	45	1	2
PONCA CITY NURSING & REHABILITATION CENTER	Kay	72	0	3
PURCELL CARE CENTER	McClain	31	4	2
QUAIL RIDGE LIVING CENTER, INC	Delaware	70	0	0
RAINBOW HEALTH CARE COMMUNITY AND RAINBOW ASSISTED	Creek	70*	0*	0*
RAINBOW TERRACE CARE CENTER	Okfuskee	28	0	0
RANCH TERRACE NURSING HOME	Creek	*	0*	0*
RANCHWOOD NURSING CENTER	Canadian	114	0	0
RIVER OAKS SKILLED NURSING AND THERAPY	Canadian	77	1	1
RIVER VALLEY SKILLED NURSING AND THERAPY	Custer	66	0	0
RIVERSIDE HEALTH SERVICES	Le Flore	36	0	0
ROLLING HILLS CARE CENTER	Rogers	44	0	0
RUTH WILSON HURLEY MANOR	Coal	35	0	0
SAINT SIMEONS EPISCOPAL HOME	Tulsa	147	1	1
SAND SPRINGS NURSING AND REHABILITATION	Tulsa	55	0	0
SEILING NURSING CENTER	Dewey	24	0	0
SEMINOLE CARE AND REHABILITATION CENTER	Seminole	83	0	0
SEMINOLE PIONEER NURSING HOME	Seminole	37*	0*	0*
SENIOR SUITES HEALTHCARE	Tulsa	70*	0*	0*
SENIOR VILLAGE HEALTHCARE	McClain	43	0	0
SEQUOYAH EAST NURSING CENTER, LLC	Sequoyah	55	0	0
SEQUOYAH MANOR, LLC	Sequoyah	57	0	0
SEQUOYAH POINTE LIVING CENTER	Tulsa	41	0	1
SEQUOYAH POINTE SKILLED NURSING AND THERAPY	Cherokee	54	0	0
SHADY REST CARE CENTER	Mayes	39	2	1
SHANOAN SPRINGS NURSING AND REHABILITATION	Grady	44	0	0
SHARE MEDICAL CENTER	Woods	29	0	0
SHATTUCK NURSING CENTER	Ellis	40	0	0
SHAWN MANOR NURSING HOME	Kay	28	0	0
SHAWNEE CARE CENTER	Pottawatomie	61	0	0
SHAWNEE COLONIAL ESTATES NURSING HOME	Pottawatomie	76	1	1
SHERWOOD MANOR NURSING HOME	Tulsa	58	0	0
SIENNA EXTENDED CARE & REHAB	Oklahoma	67	0	0
SKIATOOK NURSING HOME,LLC	Osage	36	0	0
SOUTH PARK EAST	Oklahoma	23	0	0
SOUTH POINTE REHABILITATION AND CARE CENTER	Oklahoma	163	0	0
SOUTHBROOK HEALTHCARE, INC	Carter	49	0	1
SOUTHERN HILLS REHABILITATION CENTER	Tulsa	79	0	0

Provider Name	County	Current Census	Resident Cases	Staff Cases
SOUTHERN OAKS CARE CENTER	Pawnee	35	0	1
SOUTHERN POINTE LIVING CENTER	Bryan	41	0	0
SPANISH COVE HOUSING AUTHORITY	Canadian	49	0	1
SPIRO NURSING HOME, INC.	Le Flore	55	0	1
ST. ANN'S SKILLED NURSING AND THERAPY	Oklahoma	106	0	1
STILLWATER CREEK SKILLED NURSING AND THERAPY	Payne	72	0	0
STILWELL NURSING AND REHAB	Adair	72	1	3
STROUD HEALTH CARE CENTER SOUTH	Lincoln	50	0	0
SUMMERS HEALTHCARE, LLC	Blaine	20	1	1
SUNSET ESTATES OF PURCELL	McClain	47	0	0
TALIHINA MANOR	Le Flore	28	0	0
TEMPLE MANOR NURSING HOME	Cotton	41	0	0
THE COMMONS	Garfield	83*	0*	0*
THE COTTAGE EXTENDED CARE	Tulsa	77	1	0
THE FOUNTAINS AT CANTERBURY	Oklahoma	*	0*	0*
THE GARDENS	Creek	50	0	0
THE GOLDEN RULE HOME	Pottawatomie	46	0	0
THE GRAND AT BETHANY SKILLED NURSING AND THERAPY	Oklahoma	96	0	1
THE HEALTH CENTER AT CONCORDIA	Oklahoma	26	0	1
THE HIGHLANDS AT OWASSO	Tulsa	90*	0*	0*
THE KING'S DAUGHTERS & SONS NURSING HOME	Bryan	41	0	0
THE LAKES	Oklahoma	60	0	0
THE LIVING CENTER	Garfield	20*	0*	0*
THE LODGE AT BROOKLINE	Oklahoma	47	0	0
THE OAKS HEALTHCARE CENTER	Le Flore	82	1	1
THE REGENCY SKILLED NURSING AND THERAPY	Pottawatomie	92	0	0
THE SPRINGS SKILLED NURSING AND THERAPY	Muskogee	92	0	0
THE TIMBERS SKILLED NURSING AND THERAPY	Oklahoma	95	1	2
THE VILLAGES AT SOUTHERN HILLS	Tulsa	96	0	1
THE WILSHIRE SKILLED NURSING AND THERAPY	Oklahoma	30	0	1
THE WOLFE LIVING CENTER AT SUMMIT RIDGE	Oklahoma	38	0	0
THUNDER CARE AND REHABILITATION	Cleveland	77	3	1
TIDWELL LIVING CENTER	Latimer	33	1	1
TOWN OF VICI NURSING HOME	Dewey	40	1	0
TRINITY WOODS, INC.	Tulsa	51	1	0
TULSA NURSING CENTER	Tulsa	95	0	0
TUSCANY VILLAGE NURSING CENTER	Oklahoma	119	0	2
TUTTLE CARE CENTER	Grady	44	0	0
24TH PLACE	Cleveland	62	0	0

Provider Name	County	<b>Current Census</b>	Resident Cases	Staff Cases
UNIVERSITY PARK SKILLED NURSING AND THERAPY MEMORY	Cherokee	67	0	0
UNIVERSITY VILLAGE RETIREMENT COMMUNITY	Tulsa	65	0	0
VIAN NURSING & REHAB, LLC	Sequoyah	51*	0*	0*
VILLAGE HEALTH CARE CENTER	Tulsa	42	0	0
WAGONER HEALTH & REHAB	Wagoner	51	0	0
WALNUT GROVE LIVING CENTER	Pittsburg	68	2	1
WARR ACRES NURSING CENTER	Oklahoma	41	0	0
WASHITA VALLEY LIVING CENTER	Garvin	36	0	0
WESTBROOK HEALTHCARE, INC	Jefferson	29	1	0
WESTERN SKILLED NURSING AND THERAPY	Harper	26	0	1
WESTHAVEN NURSING HOME	Payne	57	0	0
WEWOKA HEALTHCARE CENTER	Seminole	42	0	0
WHISPERING OAKS	Carter	*	0*	0*
WILDEWOOD SKILLED NURSING AND THERAPY	Oklahoma	60	0	0
WILKINS HEALTH & REHABILITATION COMMUNITY	Stephens	105	0	1
WILLOW CREEK HEALTH CARE	Logan	48	0	0
WILLOW HAVEN NURSING HOME	Kay	32	0	0
WILLOW PARK HEALTH CARE CENTER	Comanche	67	0	0
WILSON NURSING CENTER	Carter	26	0	3
WINDRIDGE NURSING AND REHABILITATION CENTER	Ottawa	35	0	0
WINDSOR HILLS NURSING CENTER	Oklahoma	58	0	0
WOODLANDS SKILLED NURSING AND THERAPY	Okmulgee	55	0	0
WOODVIEW HOME, INC.	Carter	41	0	0
WOODWARD SKILLED NURSING AND THERAPY	Woodward	51	0	0
YORK MANOR NURSING HOME	Muskogee	44	0	1
ZARROW POINTE	Tulsa	59	0	0

Source: Data from COVID-19 Nursing Home Data Week ending 9/18/2022

Notes: \*Facility did not report data/had missing data for 1 or more weeks.

Additional data can be found at https://data.cms.gov/covid-19/covid-19-nursing-home-data

<sup>\*\*</sup>Facility did not pass quality assurance check.

### **ACKNOWLEDGEMENT**

The weekly report is made by possible through the efforts of county and city public health and healthcare professionals.

.....

### **NOTES**

Every effort is made to ensure accuracy and the data is up-to-date for the time period reported.

### **DISCLAIMER**

The purpose of publishing aggregated statistical COVID-19 data through the OSDH Dashboard, the Executive Order Report, and the Weekly Epidemiology and Surveillance Report is to support the needs of the general public in receiving important and necessary information regarding the state of the health and safety of the citizens of Oklahoma. These resources may be used only for statistical purposes and may not be used in any way that would determine the identity of any reported cases.