OKLAHOMA COVID-19 WEEKLY REPORT

Weekly Epidemiology and Surveillance Report July 31 – August 6, 2022



PURPOSE To provide up-to-date weekly epidemiological data on COVID-19 in Oklahoma.

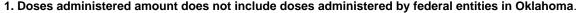
WEEKLY SUMMARY FOR JULY 31 – AUGUST 6, 2022

Cases ¹	
Previously Reported Cases	1,128,298
New Cases week of July 31 – August 6, 2022	9,364
Total Cumulative Cases	1,140,485
Deaths	
Previously Reported Deaths	14,593
Newly Reported Deaths ²	30
Total Deaths	14,623

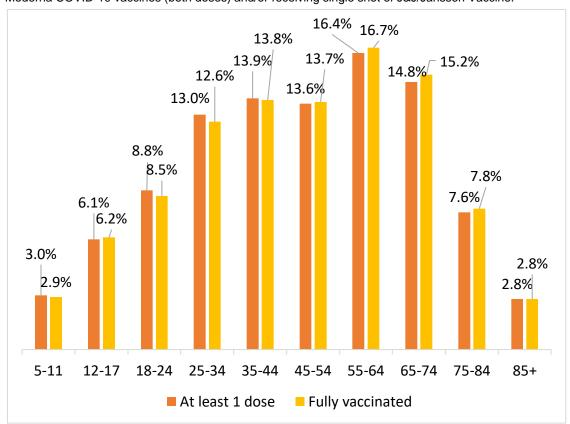
^{1.} Weekly case total is based on the number of cases with a symptom onset/specimen collection date in the given time frame. The cumulative total includes new cases as well as older cases identified as a result of delayed reported.

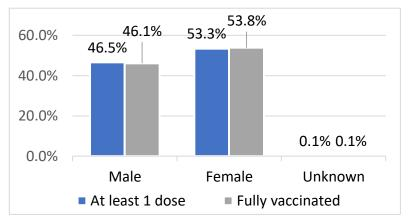
COVID- 19 VACCINE DATA BY TOTAL AND KEY METRICS¹

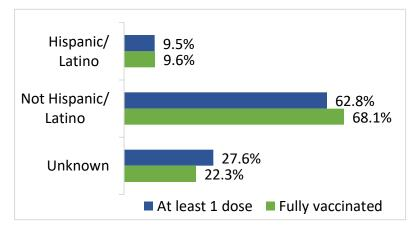
	Aug 3 – Aug 9	Total Number
Doses Administered	12,718	5,023,884
At least 1 dose ²	2,636	2,256,222
Fully vaccinated ³	2,338	1,913,849

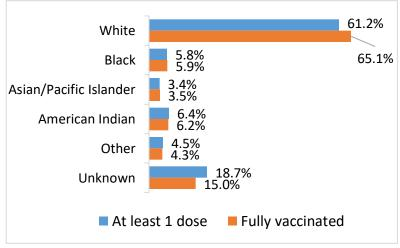


- 2. At least one does refers to individuals (ages 5 years+) receiving Pfizer and Moderna COVID-19 vaccines and/or receiving single shot of J&J/Janssen Vaccine.
- 3. Fully vaccinated refers to individuals (ages 5 years+) fully vaccinated after receiving either Pfizer and/or Moderna COVID-19 vaccines (both doses) and/or receiving single shot of J&J/Janssen Vaccine.





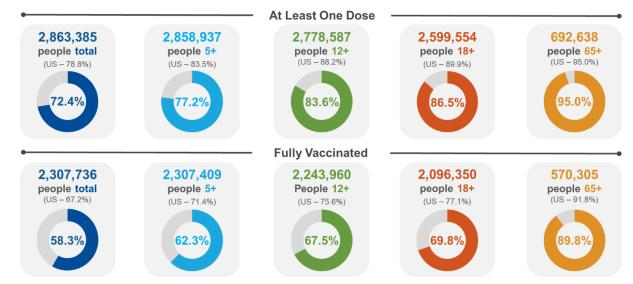




COVID-19 VACCINATIONS IN OKLAHOMA - FEDERAL AND STATE, AS OF AUGUST 4, 2022

	Count*	Adult Rate per 100K
Total Doses Administered	6,147,940	187,757
Additional doses (booster/3rd) Administered	901,350	N/A

^{*}Includes state and federal administered doses.



Percent of 5+ Population with At Least 1 Dose-Oklahoma Counties

County	At Least 1 Dose (%)	County	At Least 1 Dose (%)	County	At Least 1 Dose (%)	County	At Least 1 Dose (%)	County	At Least 1 Dose (%)
Adair	59.7%	Cotton	63.2%	Jackson	68.6%	McIntosh	66.2%	Roger Mills	44.9%
Alfalfa	54.2%	Craig	72.1%	Jefferson	53.1%	Murray	56.0%	Rogers	59.7%
Atoka	44.7%	Creek	55.3%	Johnston	54.7%	Muskogee	71.9%	Seminole	68.1%
Beaver	41.3%	Custer	62.0%	Kay	55.4%	Noble	78.9%	Sequoyah	57.9%
Beckham	51.5%	Delaware	58.1%	Kingfisher	59.5%	Nowata	62.5%	Stephens	61.7%
Blaine	58.4%	Dewey	30.8%	Kiowa	64.2%	Okfuskee	56.8%	Texas	61.0%
Bryan	56.7%	Ellis	42.9%	Latimer	42.4%	Oklahoma	90.6%	Tillman	63.4%
Caddo	82.8%	Garfield	64.8%	LeFlore	50.0%	Okmulgee	53.1%	Tulsa	83.7%
Canadian	78.9%	Garvin	59.0%	Lincoln	52.0%	Osage	45.1%	Wagoner	61.4%
Carter	59.2%	Grady	50.3%	Logan	45.6%	Ottawa	51.9%	Washington	61.6%
Cherokee	72.0%	Grant	53.1%	Love	56.1%	Pawnee	62.9%	Washita	49.9%
Choctaw	45.7%	Greer	45.0%	Major	60.6%	Payne	63.9%	Woods	52.6%
Cimarron	43.6%	Harmon	62.4%	Marshall	59.9%	Pittsburg	58.3%	Woodward	47.3%
Cleveland	76.7%	Harper	54.2%	Mayes	58.2%	Pontotoc	67.3%		
Coal	50.9%	Haskell	52.0%	McClain	62.5%	Pottawatomie	66.6%		
Comanche	82.3%	Hughes	58.1%	McCurtain	47.5%	Pushmataha	44.0%		

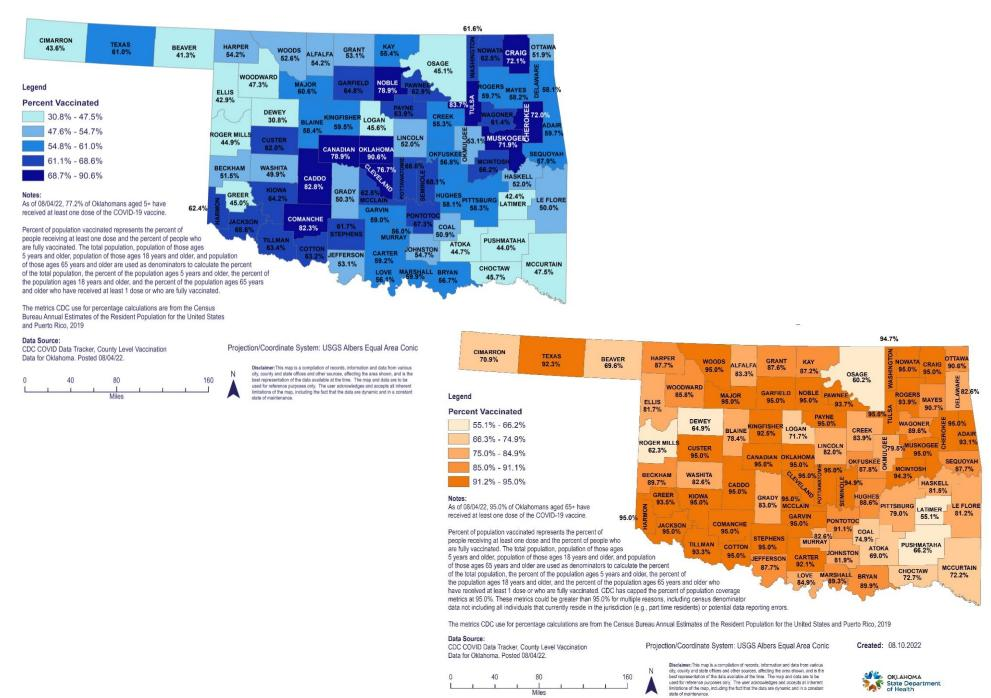
Source: CDC COVID Data Tracker – COVID-19 Vaccinations in the United States and COVID-19 Integrated County View. Posted: 8/4/2022. The CDC has moved to weekly vaccine administration update that is released on Thursdays.

STATE ADMINISTERED COVID- 19 VACCINATION DEMOGRAPHICS*

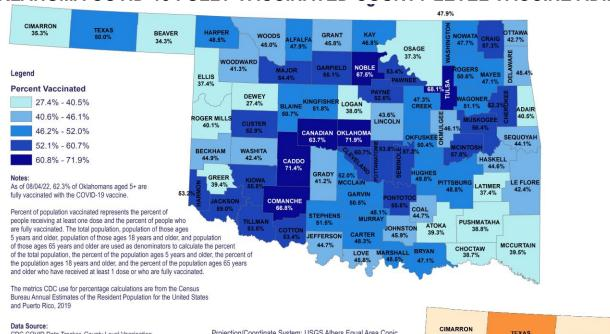
		Total Population ≥5 years of age	People who received at least 1 dose	People who are fully vaccinated
Oklahoma		3,727,267	2,256,222 (60.5%)	1,913,849 (51.3%)
Gender			•	· · · · · · · · · · · · · · · · · · ·
	Male	1,841,326 (49.4%)	1,050,052 (57.0%)	882,967 (48.0%)
	Female	1,885,941 (50.6%)	1,203,096 (63.8%)	1,028,930 (54.6%)
	Unknown	, , ,	3,060	1,943
Age group				
	5-11	376,571 (10.1%)	67,684 (18.0%)	54,684 (14.5%)
	12-17	323,433 (8.7%)	136,646 (42.2%)	117,805 (36.4%)
	18-24	381,974 (10.2%)	198,513 (52.0%)	162,195 (42.5%)
	25-34	545,036 (14.6%)	291,886 (53.6%)	240,535 (44.1%)
	35-44	505,948 (13.6%)	313,659 (62.0%)	264,377 (52.3%)
	45-54	451,176 (12.1%)	307,305 (68.1%)	261,957 (58.1%)
	55-64	489,970 (13.1%)	370,335 (75.6%)	319,684 (65.2%)
	65-74	380,547 (10.2%)	332,283 (87.3%)	289,610 (76.1%)
	75-84	197,625 (5.3%)	171,073 (86.6%)	148,475 (75.1%)
	85+	74,987 (2.0%)	61,995 (82.7%)	52,816 (70.4%)
Race				
	White	2,889,695 (77.5%)	1,380,034 (47.8%)	1,245,088 (43.1%)
	Black	330,151 (8.9%)	130,454 (39.5%)	113,839 (34.5%)
	Asian/PI	107,435 (2.9%)	77,735 (72.4%)	67,752 (63.1%)
	American Indian	399,986 (10.7%)	145,064 (36.3%)	117,988 (29.5%)
	Other	-	100,787	81,448
	Unknown	-	422,134	287,725
Ethnicity				
	Hispanic or Latino	403,212 (10.8%)	215,486 (53.4%)	184,585 (45.8%)
	Not Hispanic or Latino	3,324,055 (89.2%)	1,417,773 (42.7%)	1,303,395 (39.2%)
	Unknown	-	622,949	425,860

Note: Fully vaccinated refers to individuals (ages 5 years+) completing series after receiving either Pfizer and/or Moderna COVID-19 vaccines (both doses) and/or receiving single shot of J&J/Janssen Vaccine. Data Source: 1. Vintage 2020 bridged-race postcensal population estimates files contain estimates of the resident population of the United States as of April 1, 2010 - July 1, 2020 (based on the 2010 census). Released by the National Center for Health Statistics (NCHS) 2. Vaccination Reporting Specification (CVRS) Dataset - Oklahoma State Immunization Information System (OSIIS); Data reflect information entered as of 11:59PM 8/9/2022. *Data does not include doses administered by federal entities in Oklahoma.

OKLAHOMA COVID-19 AT LEAST 1 DOSE COUNTY LEVEL VACCINE ADMINISTRATION FOR AGES 5+ AND 65+



OKLAHOMA COVID-19 FULLY VACCINATED COUNTY LEVEL VACCINE ADMINISTRATION FOR AGES 5+ AND 65+

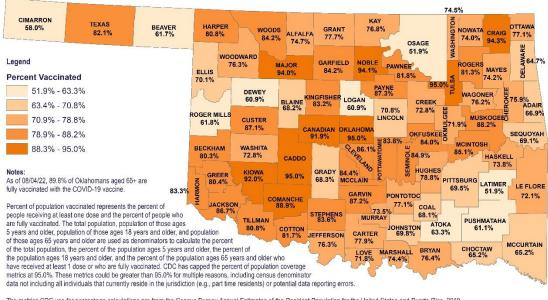


CDC COVID Data Tracker, County Level Vaccination Data for Oklahoma. Posted 08/04/22

160

Projection/Coordinate System: USGS Albers Equal Area Conic

Disclaimer: This map is a compilation of records, information and data from variou city, county and state offices and other sources, affecting the area shown, and is the best representation of the data available at the time. The map and data are to be urposes only. The user acknowledges and accepts all inherer b, including the fact that the data are dynamic and in a consta



The metrics CDC use for percentage calculations are from the Census Bureau Annual Estimates of the Resident Population for the United States and Puerto Rico, 2019

CDC COVID Data Tracker. County Level Vaccination Data for Oklahoma. Posted 08/04/22 160

Projection/Coordinate System: USGS Albers Equal Area Conic

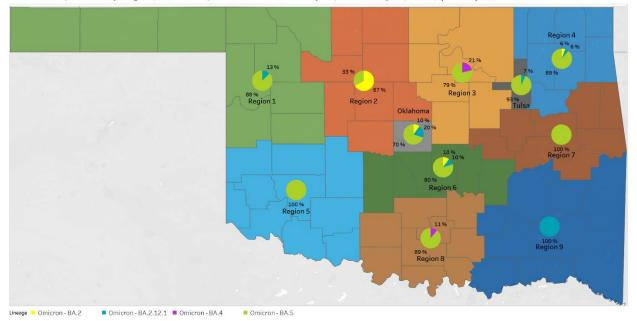
city, county and state offices and other sources, affecting the area shown, and is the used for reference purposes only. The user acknowledges and accepts all inherent imitations of the map, including the fact that the data are dynamic and in a constant state of maintenance. best representation of the data available at the time. The map and data are to be

OKLAHOMA State Department of Health

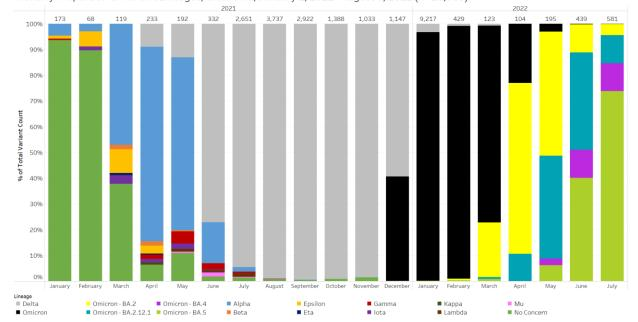
Created: 08.10.2022

COVID-19 VARIANT STRAINS SEQUENCED*

Variant Proportions by Region, Dates of Specimen Collection: July 18, 2022 - July 27, 2022, (N=115):



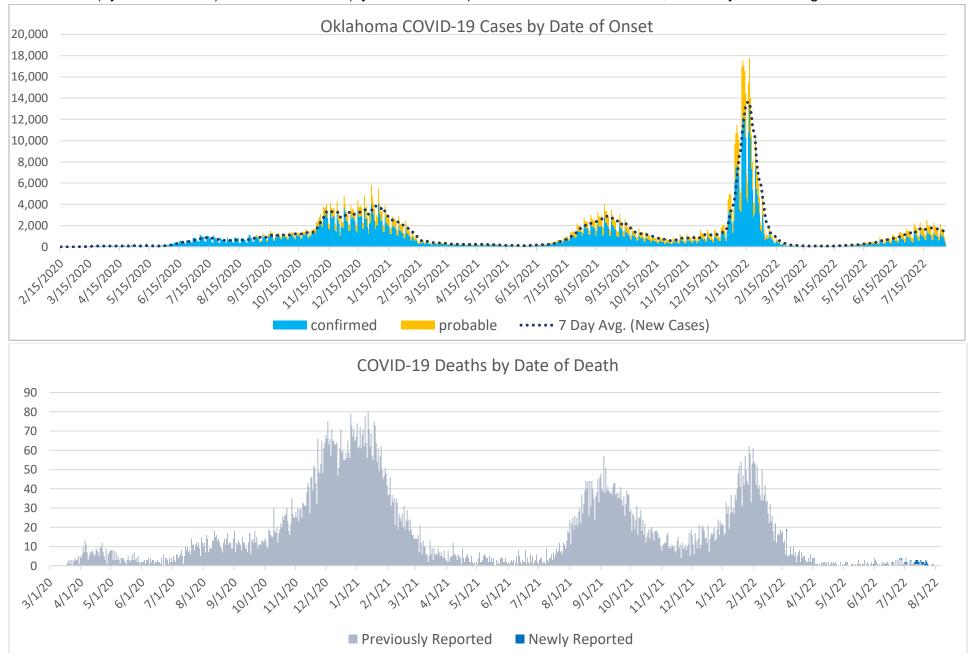
Monthly Proportion of Variant Lineages, Oklahoma, January 1, 2021 - August 8, 2022 (N=25,083)



Note: Data presented represent samples sequenced by the Oklahoma Public Health Lab (PHL) or other Reference Labs that reported the results to the OSDH. The PHL sequences all samples which are received and that meet necessary sample collection and specimen quality requirements. As additional samples are sequenced, these percentages may change.

CASES AND DEATHS

New cases (by date of onset) and new deaths (by date of death) of COVID-19 in Oklahoma, February 2020 - August 2022



Please note the different axes for new cases (top—from 0 to 20,000 for new cases) and new deaths (bottom—from 0 to 90 for new deaths).

DEMOGRAPHIC INFORMATION FOR 2022 CASES AS OF AUGUST 10, 2022

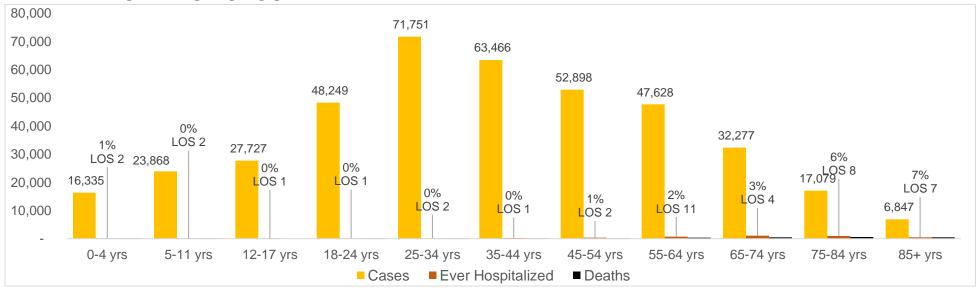
	Case			aths	2022	2022	
	count	(%)¹	count (%) ¹		Incidence Rate ²	Mortality Rate	
Oklahoma	noma 408,230 2,049		10,255.0	51.5			
Gender							
Male	178,918	(43.8)	1,147	(56.0)	9,076.7	58.2	
Female	229,312	(56.2)	902	(44.0)	11,410.8	44.9	
Unknown	0	(0.0)	0	(0.0)			
Age group							
Under 1- 4	16,335	(4.0)	2	(0.1)	6,443.4	8.0	
5-11	23,868	(5.8)	1	(0.0)	6,338.2	0.3	
12-17	27,727	(6.8)	0	(0.0)	8,572.7	0.0	
18-24	48,249	(11.8)	4	(0.2)	12,631.5	1.0	
25-34	71,751	(17.6)	16	(8.0)	13,164.5	2.9	
35-44	63,466	(15.5)	51	(2.5)	12,544.0	10.1	
45-54	52,898	(13.0)	116	(5.7)	11,724.5	25.7	
55-64	47,628	(11.7)	312	(15.2)	9,720.6	63.7	
65-74	32,277	(7.9)	507	(24.7)	8,481.7	133.2	
75-84	17,079	(4.2)	601	(29.3)	8,642.1	304.1	
85+	6,847	(1.7)	439	(21.4)	9,130.9	585.4	
Unknown	105	(0.0)	0	(0.0)	•		
Race		•					
American Indian or Alaska Native	48,373	(11.8)	108	(5.3)	12,658.0	28.3	
Asian or Pacific Islander	5,843	(1.4)	12	(0.6)	5,553.2	11.4	
Black or African American	24,047	(5.9)	100	(4.9)	7,751.9	32.2	
At Least 2 or More Races	1,055	(0.3)	1	(0.0)	409.9	0.4	
White	196,367	(48.1)	1,213	(59.2)	6,711.6	41.5	
Unknown/Other	132,545	(32.5)	615	(30.0)	•		
Ethnicity	<u> </u>	. ,		. ,			
Hispanic or Latino	24,140	(5.9)	49	(2.4)	5,335.0	10.8	
Not Hispanic or Latino	216,709	(53.1)	1,074	(52.4)	6,142.0	30.4	
Unknown/Other	167,381	(41.0)	926	(45.2)	,		

^{1.} Percentages may not add up to 100 due to rounding. 2. Rate per 100,000 population based on 2020 Census Population data.

NEW CASES FOR WEEK OF JULY 31 – AUGUST 6, AND HOSPITALIZATIONS AND DEATHS OCCURRING IN THE PAST 90 DAYS

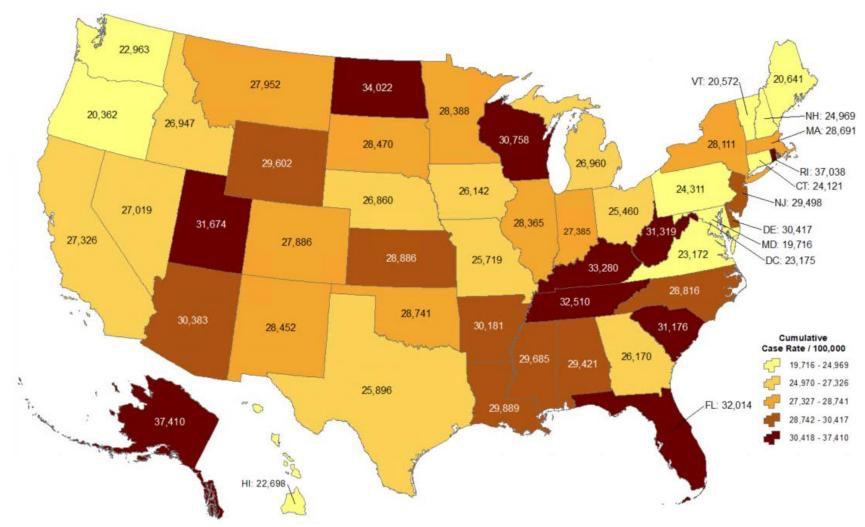
Age group	Percentage of Population Fully Vaccinated	New Cases (%)	Hospitalizations Admitted in the Past 90 Days (%)	Deaths Occurring in the Past 90 Days (%)
Under 1- 4	-	605 (6.5%)	47 (5.8%)	0 (0.0%)
5-11	14.5%	420 (4.5%)	8 (1.0%)	0 (0.0%)
12-17	36.4%	359 (3.8%)	7 (0.9%)	0 (0.0%)
18-24	42.5%	1,036 (11.1%)	13 (1.6%)	0 (0.0%)
25-34	44.1%	1,570 (16.8%)	23 (2.9%)	0 (0.0%)
35-44	52.3%	1,319 (14.1%)	33 (4.1%)	3 (2.5%)
45-54	58.1%	1,133 (12.1%)	59 (7.3%)	2 (1.7%)
55-64	65.2%	1,230 (13.1%)	133 (16.5%)	16 (13.6%)
65-74	76.1%	886 (9.5%)	176 (21.8%)	16 (13.6%)
75-84	75.1%	588 (6.3%)	185 (22.9%)	40 (33.9%)
85+	70.4%	218 (2.3%)	123 (15.2%)	41 (34.7%)
Unknown	-	0 (0.0%)	0 (0.0%)	0 (0.0%)

2022 CASES, PERCENT HOSPITALIZED, AVERAGE LENGTH OF STAY (MAR-MAY 2022 CASES) AND DEATHS BY AGE GROUP



OKLAHOMA IN COMPARISON Cumulative incidence of reported COVID-19 cases

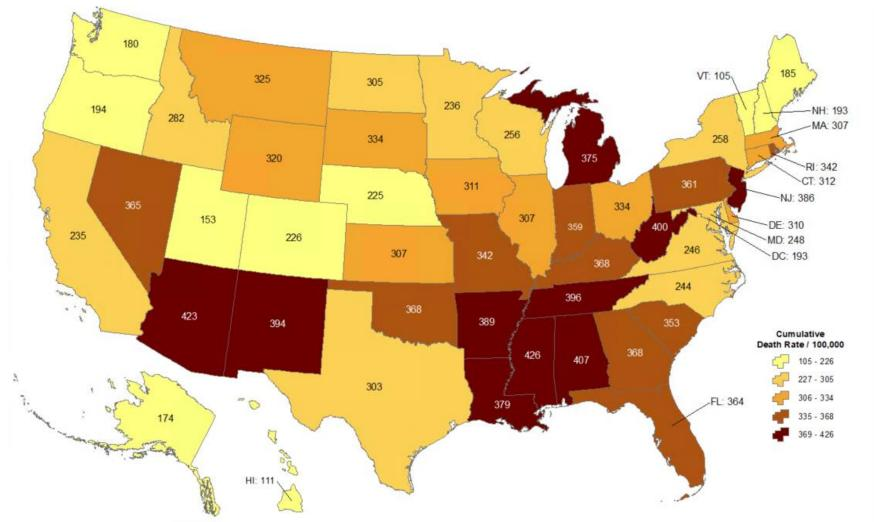
Oklahoma ranks **21** (out of all States and DC) in the cumulative incidence (per 100,000 persons) of reported COVID-19 cases in the US.



Data from CDC. Available at https://www.cdc.gov/covid-data-tracker/index.html Data as of August 8, 2022

Cumulative death rate of reported COVID-19 cases

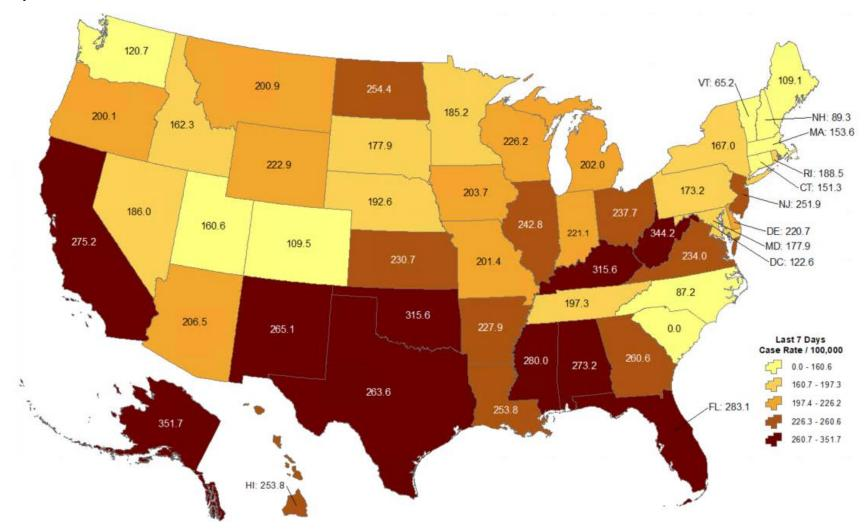
Oklahoma ranks 12 (out of all States and DC) in the cumulative death rate (per 100,000 persons) of reported COVID-19 cases in the US.



Data from CDC. Available at https://www.cdc.gov/covid-data-tracker/index.html Data as of August 8, 2022

Cumulative incidence of reported COVID-19 cases in last 7 days

Oklahoma ranks 4 (out of all States and DC) in the cumulative incidence (per 100,000 persons) of reported COVID-19 cases in the last 7 days.

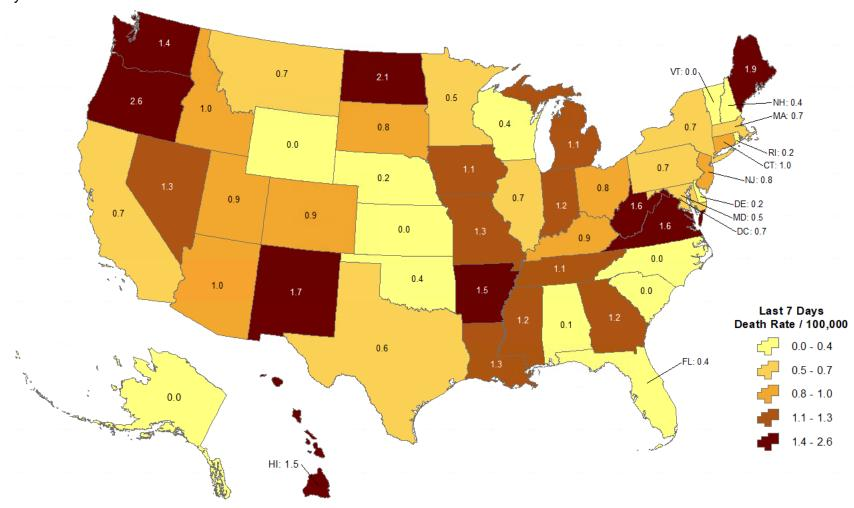


Data from CDC. Available at https://www.cdc.gov/covid-data-tracker/index.html Data as of August 8, 2022

NOTE: Totals per 100,000 people in the last 7 days are calculated as the 7-day moving average of new cases or deaths (July 19, 2022 + 6 preceding days divided by 7) per 100,000 people using the U.S. Census Bureau, 2019.

Cumulative death rate of reported COVID-19 cases in last 7 days

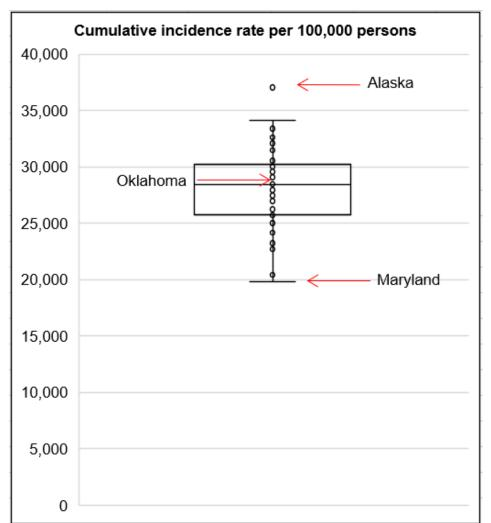
Oklahoma ranks **38**(out of all States and DC) in the cumulative death rate (per 100,000 persons) of reported COVID-19 cases in the last 7 days.

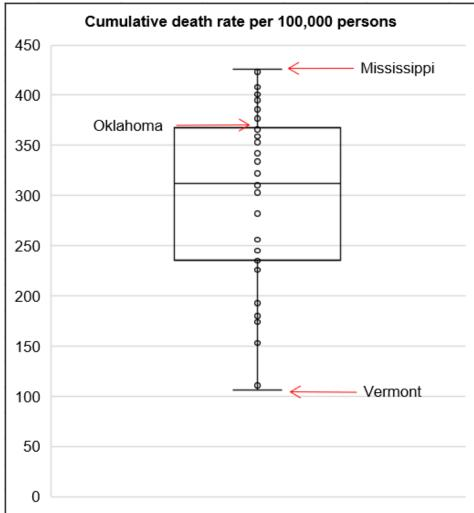


Data from CDC. Available at https://www.cdc.gov/covid-data-tracker/index.html: Data as of August 8, 2022

NOTE: Totals per 100,000 people in the last 7 days are calculated as the 7-day moving average of new cases or deaths (July 19, 2022 + 6 preceding days divided by 7) per 100,000 people using the U.S. Census Bureau, 2019.

Cumulative incidence and cumulative death rate of reported COVID-19 cases





Interpretation: Oklahoma has cumulative incidence rate that is **below the 75**th **percentile** of the US and cumulative death rate that is **above the 75**th **percentile** for the US.

Data from CDC. Available at https://www.cdc.gov/covid-data-tracker/index.html Data as of August 10, 2022

OKLAHOMA EXCESS DEATH ANALYSIS*

- indicates observed count above threshold
- Predicted number of deaths from all causes
- average expected number of deaths
- upper bound threshold for excess deaths

Weekly number of deaths (from all causes)



Figure notes: Contains data up to the week-ending date of July 23, 2022. Data in recent weeks are incomplete. Only 60% of the death records are submitted to NCHS within 10 days of the date of death, and completeness varies by jurisdiction.

Source: CDC, National Center for Health Statistics, https://www.cdc.gov/nchs/nvss/vsrr/covid19/excess_deaths.htm#dashboard, accessed August 3, 2022 3 PM *At the time of this report, this graph had not been updated.

COVID-19 LONG TERM CARE FACILITY CASES, Week Ending 7/24/22

Provider Name	County	Current Census	Resident Cases	Staff Cases
ACCEL AT CRYSTAL PARK	Oklahoma	**	**	**
ADA CARE CENTER	Pontotoc	45	0	2
AMBASSADOR MANOR NURSING CENTER	Tulsa	108	0	2
ANADARKO NURSING & REHAB	Caddo	68	0	1
ANTLERS MANOR	Pushmataha	33	0	1
ARBOR VILLAGE	Creek	68	0	2
ARTESIAN HOME	Murray	39	0	1
ASCENSION LIVING VIA CHRISTI VILLAGE PONCA CITY	Kay	51	0	0
ASPEN HEALTH AND REHAB	Tulsa	81	1	3
ATOKA MANOR	Atoka	34	0	1
AYERS NURSING HOME	Kiowa	59	0	3
BALLARD NURSING CENTER	Pontotoc	49	0	0
BAPTIST VILLAGE OF HUGO	Choctaw	52	0	0
BAPTIST VILLAGE OF OKLAHOMA CITY	Oklahoma	86	0	2
BAPTIST VILLAGE OF OWASSO	Tulsa	63	0	1
BARNSDALL NURSING HOME	Osage	31	1	3
BARTLESVILLE HEALTH AND REHABILITATION COMMUNITY	Washington	69	0	1
BEACON RIDGE	Creek	52	7	1
BEADLES NURSING HOME	Woods	52	0	0
BEARE MANOR	Pittsburg	33	0	0
BEAVER COUNTY NURSING HOME	Beaver	40	1	3
BELL AVENUE NURSING CENTER	Beckham	43	0	0
BELLEVUE HEALTH & REHABILITATION CENTER	Oklahoma	138	8	9
BETTY ANN NURSING CENTER	Delaware	53	0	1
BINGER NURSING AND REHABILITATION	Caddo	37*	0*	0*
BLUE RIVER HEALTHCARE, INC	Johnston	44	0	0
BOYCE MANOR NURSING HOME	Hughes	42	0	0
BRADFORD VILLAGE HEALTHCARE CENTER	Oklahoma	92	3	2
BRENTWOOD EXTENDED CARE & REHAB	Muskogee	*	0*	0*
BROADWAY LIVING CENTER	Cleveland	83	0	0
BROADWAY MANOR NURSING HOME	Muskogee	62	1	1
BROKEN ARROW NURSING HOME, INC	Tulsa	N/A	0	0
BROKEN BOW NURSING HOME	McCurtain	*	0*	0*
BROOKSIDE NURSING CENTER	Marshall	48	0	0
BROOKWOOD SKILLED NURSING AND THERAPY	Oklahoma	114	0	0
BURFORD MANOR	Murray	**	**	**

Provider Name	County	Current Census	Resident Cases	Staff Cases
CALERA MANOR	Bryan	69	3	1
CALLAWAY NURSING HOME	Murray	43	0	0
CAPITOL HILL SKILLED NURSING AND THERAPY	Oklahoma	55	0	1
CARNEGIE NURSING HOME, INC.	Caddo	29	11	2
CEARU MEDICAL RESORT	Tulsa	66	3	3
CEDAR CREST MANOR	Comanche	62	0	1
CEDARCREST CARE CENTER	Tulsa	56	0	0
CHANDLER THERAPY & LIVING CENTER LLC	Lincoln	34	0	0
CHECOTAH NURSING CENTER	McIntosh	36	0	0
CHEROKEE COUNTY NURSING CENTER	Cherokee	96	0	0
CHICKASHA NURSING CENTER, INC	Grady	29	0	0
CHOCTAW NATION NURSING HOME	Pushmataha	27	0	0
CIMARRON NURSING CENTER	Kingfisher	58	12	17
CIMARRON POINTE CARE CENTER	Creek	35	0	0
CLAREMORE SKILLED NURSING AND THERAPY	Rogers	75	0	0
CLEVELAND MANOR NURSING HOME	Pawnee	46	1	0
CLINTON THERAPY & LIVING CENTER	Custer	35	0	0
COLONIAL MANOR II	Harmon	37	0	0
COLONIAL MANOR NURSING HOME, INC	Tulsa	46	0	0
COLONIAL PARK MANOR	Okfuskee	67	6	2
COLONIAL TERRACE CARE CENTER	Mayes	45	0	0
COMMUNITY HEALTH CARE OF GORE	Sequoyah	43	0	0
COMMUNITY HEALTH CENTER	Grant	36	0	2
CORDELL CHRISTIAN HOME	Washita	44	0	1
CORN HERITAGE VILLAGE AND REHAB	Washita	76	1	3
CORN HERITAGE VILLAGE AND REHAB OF WEATHERFORD	Custer	62	0	3
COTTONWOOD CREEK SKILLED NURSING & THERAPY	Grady	64	1	1
COUNTRY CLUB CARE NURSING AND REHABILITATION	Stephens	58	0	1
COUNTRYSIDE ESTATES	Muskogee	72	0	0
COVENANT LIVING AT INVERNESS	Creek	22	0	0
COWETA MANOR NURSING HOME	Wagoner	68	0	0
CROSS TIMBERS NURSING AND REHABILITATION	Oklahoma	77	0	2
DR W F & MADA DUNAWAY MANOR	Texas	38*	0*	0*
DRUMRIGHT NURSING HOME	Creek	40	0	1
EASTGATE VILLAGE RETIREMENT CENTER	Muskogee	71	0	0
EASTWOOD MANOR	Ottawa	37	0	0
EDMOND HEALTH CARE CENTER	Oklahoma	79	0	1
EL RENO POST-ACUTE REHABILITATION CENTER	Canadian	40	1	0

Provider Name	County	Current Census	Resident Cases	Staff Cases
ELK CITY NURSING AND REHABILITATION CENTER	Beckham	54	0	0
ELK CROSSING	Stephens	79	0	0
ELMBROOK HOME	Carter	67	0	0
ELMWOOD MANOR NURSING HOME	Seminole	36	13	9
EMERALD CARE CENTER CLAREMORE	Rogers	99	0	0
EMERALD CARE CENTER MIDWEST	Oklahoma	**	**	**
EMERALD CARE CENTER SOUTHWEST LLC	Oklahoma	50*	0*	0*
EMERALD CARE CENTER TULSA	Tulsa	53	2	1
ENGLISH VILLAGE SKILLED NURSING AND THERAPY	Jackson	67	0	0
ENID SENIOR CARE	Garfield	57	9	3
EPWORTH VILLA HEALTH SERVICES	Oklahoma	64	0	0
EUFAULA MANOR NURSING AND REHABILITATION CENTER	McIntosh	48	0	2
FAIRFAX MANOR	Osage	24	0	0
FAIRMONT SKILLED NURSING AND THERAPY	Oklahoma	98	1	1
FAIRVIEW FELLOWSHIP HOME FOR SENIOR CITIZENS, INC	Major	63	0	0
FAMILY CARE CENTER OF KINGSTON	Marshall	32	12	14
FIRST SHAMROCK CARE CENTER	Kingfisher	42	2	4
FOREST HILLS CARE AND REHABILITATION CENTER	Tulsa	96	2	2
FORREST MANOR NURSING CENTER	Washington	63	0	3
FORT GIBSON NURSING HOME	Muskogee	45	0	1
FOUNTAIN VIEW MANOR, INC	Okmulgee	73	0	0
FOUR SEASONS REHABILITATION & CARE	Bryan	47	0	0
FRANCISCAN VILLA	Tulsa	87	4	1
GARLAND ROAD NURSING & REHAB CENTER	Garfield	98	0	0
GLENHAVEN RETIREMENT VILLAGE	Grady	51	0	0
GLENWOOD SKILLED NURSING AND THERAPY	Tulsa	76	0	0
GOLDEN AGE NURSING HOME OF GUTHRIE, LLC	Logan	102	2	7
GOLDEN OAKS VILLAGE	Garfield	66	0	0
GRACE SKILLED AND NURSING THERAPY NORMAN	Cleveland	111	0	0
GRACE SKILLED NURSING AND THERAPY JENKS	Tulsa	111	0	3
GRACEWOOD HEALTH & REHAB	Tulsa	56	0	0
GRAN GRANS PLACE	Canadian	34	0	0
GRAND LAKE VILLA	Delaware	52	0	0
GREEN COUNTRY CARE CENTER	Tulsa	80	0	0
GREENBRIER NURSING HOME	Garfield	98	0	0
GREGSTON NURSING HOME, INC.	Stephens	53	0	3
GROVE NURSING CENTER	Delaware	52	1	1
HARRAH NURSING CENTER	Oklahoma	65	0	0

Provider Name	County	Current Census	Resident Cases	Staff Cases
HASKELL CARE CENTER	Muskogee	36	1	0
HASKELL COUNTY NURSING CENTER, INC	Haskell	47	0	0
HEARTSWORTH CENTER FOR NURSING & REHABILITATION	Craig	65	0	1
HEAVENER NURSING & REHAB	Le Flore	68	0	1
HENNESSEY NURSING & REHAB	Kingfisher	33	0	0
HENRYETTA COMMUNITY SKILLED HEALTHCARE & REHAB	Okmulgee	25	0	3
HENSLEY NURSING & REHAB	Beckham	30	0	0
HERITAGE AT BRANDON PLACE HEALTH & REHABILITATION	Oklahoma	80	0	3
HERITAGE HILLS LIVING & REHABILITATION CENTER	Pittsburg	N/A	0	0
HERITAGE MANOR	Oklahoma	53	0	0
HERITAGE PARK	Oklahoma	47	1	3
HERITAGE SKILLED NURSING AND THERAPY	Pottawatomie	62	0	0
HERITAGE VILLA NURSING CENTER	Washington	63	0	0
HERITAGE VILLAGE NURSING HOME	Hughes	61	0	2
HIGHER CALL NURSING CENTER	Ottawa	*	*	*
HIGHLAND PARK HEALTH CARE	Okmulgee	66	2	0
HILL NURSING HOME, INC.	McCurtain	37	0	0
HILLCREST MANOR NURSING CENTER	Kay	48	0	0
HOBART NURSING & REHAB	Kiowa	31	0	1
HOLIDAY HEIGHTS HEALTHCARE	Cleveland	42	0	0
HOMESTEAD OF HUGO	Choctaw	52	0	0
IGNITE MEDICAL RESORT ADAMS PARC	Washington	50	4	6
IGNITE MEDICAL RESORT NORMAN, LLC	Cleveland	39	4	1
IGNITE MEDICAL RESORT OKC, LLC	Oklahoma	74	0	0
JAN FRANCES CARE CENTER	Pontotoc	45	0	1
KINGWOOD SKILLED NURSING AND THERAPY	Oklahoma	60	0	0
LAKE COUNTRY NURSING CENTER	Love	48	0	0
LAKELAND MANOR, INC	Carter	33*	0*	0*
LAKEVIEW NURSING & REHAB	McIntosh	48	0	0
LANDMARK OF MIDWEST CITY REHABILITATION AND NURSIN	Oklahoma	60	0	0
LANE NURSING & VENTILATOR CARE	Rogers	35	0	1
LATIMER NURSING HOME	Latimer	23	0	0
LEISURE VILLAGE HEALTH CARE CENTER	Tulsa	81	4	5
LEXINGTON NURSING HOME, INC.	Cleveland	49	0	0
LINDSAY NURSING & REHAB	Garvin	40	0	0
LINWOOD VILLAGE NURSING & RETIREMENT APTS	Payne	39	0	0
MAGNOLIA CREEK SKILLED NURSING AND THERAPY	Jackson	87	0	0
MANGUM SKILLED NURSING AND THERAPY	Greer	42	0	0

Provider Name	County	Current Census	Resident Cases	Staff Cases
MAPLE HEALTHCARE AND REHAB	Ottawa	23	0	0
MAPLE LAWN NURSING AND REHABILITATION	Blaine	45	0	0
MAPLEWOOD CARE CENTER	Tulsa	93	0	1
MARLOW NURSING & REHAB	Stephens	27	0	0
MCALESTER NURSING & REHAB	Pittsburg	42	0	0
MCLOUD NURSING CENTER	Pottawatomie	45	0	0
MCMAHON-TOMLINSON NURSING CENTER	Comanche	85	0	0
MEADOWBROOK NURSING CENTER	Mayes	27	0	1
MEADOWLAKE ESTATES	Cleveland	112	4	3
MEDICAL PARK WEST REHABILITATION & SKILLED CARE	Cleveland	75	0	0
MEDICALODGES DEWEY	Washington	38	0	0
MEEKER NURSING CENTER	Lincoln	40	1	0
MEMORIAL HEIGHTS NURSING CENTER	McCurtain	55	0	0
MEMORIAL NURSING CENTER	Tillman	20	0	2
MEMORY CARE CENTER AT EMERALD	Rogers	55	0	0
MERIDIAN NURSING HOME	Stephens	33	0	0
MIAMI NURSING CENTER, LLC	Ottawa	58	0	0
MID-DEL SKILLED NURSING AND THERAPY	Oklahoma	41	0	0
MITCHELL MANOR	Pittsburg	64	0	1
MONROE MANOR	Delaware	36	0	0
MONTEREAU, INC	Tulsa	69	0	1
MONTEVISTA REHABILITATION AND SKILLED CARE	Comanche	98	0	1
MOORELAND HERITAGE MANOR	Woodward	27	0	1
MUSCOGEE (CREEK) NATION SKILLED NURSING FACILITY	Okmulgee	*	0*	0*
MUSKOGEE NURSING CENTER	Muskogee	33	0	1
NEW HOPE RETIREMENT & CARE CENTER	Pittsburg	49	0	0
NOBLE HEALTH CARE CENTER	Cleveland	79	0	2
NORTH COUNTY CENTER FOR NURSING AND REHABILITATION	Tulsa	38	0	0
NORTH WINDS LIVING CENTER	Oklahoma	24	0	2
NORTHWEST NURSING CENTER	Oklahoma	59	0	0
NOWATA NURSING CENTER	Nowata	30	0	0
OAK HILLS LIVING CENTER	Oklahoma	99	1	2
OAKRIDGE NURSING CENTER	Bryan	52	0	0
OK VETERANS CENTER, TALIHINA	Latimer	*	*	*
OKEMAH CARE CENTER	Okfuskee	40	0	0
OKLAHOMA MEMORY CARE INSTITUTE	Tulsa	19	0	0
OSAGE NURSING HOME, LLC	Nowata	27	0	0
PARC PLACE MEDICAL RESORT	Oklahoma	22	0	0

Provider Name	County	Current Census	Resident Cases	Staff Cases
PARK PLACE HEALTHCARE AND REHAB	Oklahoma	23	0	0
PARKHILL NORTH NURSING HOME	Mayes	39	0	1
PARKLAND MANOR LIVING CENTER	Lincoln	23*	0*	0*
PAULS VALLEY CARE CENTER	Garvin	24	0	0
PERRY GREEN VALLEY NURSING CENTER, LLC	Noble	48	3	1
PLEASANT VALLEY HEALTH CARE CENTER	Muskogee	74	0	2
POCOLA HEALTH AND REHAB	Le Flore	45	0	0
PONCA CITY NURSING & REHABILITATION CENTER	Kay	70	2	3
PURCELL CARE CENTER	McClain	30	0	0
QUAIL RIDGE LIVING CENTER, INC	Delaware	80	0	3
RAINBOW HEALTH CARE COMMUNITY AND RAINBOW ASSISTED	Creek	73	0	0
RAINBOW TERRACE CARE CENTER	Okfuskee	30	8	0
RANCH TERRACE NURSING HOME	Creek	*	0*	0*
RANCHWOOD NURSING CENTER	Canadian	132	0	1
RIVER OAKS SKILLED NURSING AND THERAPY	Canadian	76	0	2
RIVER VALLEY SKILLED NURSING AND THERAPY	Custer	62	0	2
RIVERSIDE HEALTH SERVICES	Le Flore	33	4	1
ROLLING HILLS CARE CENTER	Rogers	45	0	0
RUTH WILSON HURLEY MANOR	Coal	36	0	0
SAINT SIMEONS EPISCOPAL HOME	Tulsa	N/A	0	0
SAND SPRINGS NURSING AND REHABILITATION	Tulsa	55	0	1
SEILING NURSING CENTER	Dewey	22	7	3
SEMINOLE CARE AND REHABILITATION CENTER	Seminole	887	1	0
SEMINOLE PIONEER NURSING HOME	Seminole	36*	0*	0*
SENIOR SUITES HEALTHCARE	Tulsa	70	0	0
SENIOR VILLAGE HEALTHCARE	McClain	38	0	0
SEQUOYAH EAST NURSING CENTER, LLC	Sequoyah	49	0	1
SEQUOYAH MANOR, LLC	Sequoyah	57	4	3
SEQUOYAH POINTE LIVING CENTER	Tulsa	52	0	0
SEQUOYAH POINTE SKILLED NURSING AND THERAPY	Cherokee	55	0	0
SHADY REST CARE CENTER	Mayes	39	0	0
SHANOAN SPRINGS NURSING AND REHABILITATION	Grady	48	0	1
SHARE MEDICAL CENTER	Woods	34	0	0
SHATTUCK NURSING CENTER	Ellis	36	0	0
SHAWN MANOR NURSING HOME	Kay	31	0	0
SHAWNEE CARE CENTER	Pottawatomie	57	7	2
SHAWNEE COLONIAL ESTATES NURSING HOME	Pottawatomie	75	0	0
SHERWOOD MANOR NURSING HOME	Tulsa	55	5	1

Provider Name	County	Current Census	Resident Cases	Staff Cases
SIENNA EXTENDED CARE & REHAB	Oklahoma	73	0	0
SKIATOOK NURSING HOME,LLC	Osage	34	0	0
SOUTH PARK EAST	Oklahoma	28	0	0
SOUTH POINTE REHABILITATION AND CARE CENTER	Oklahoma	164	0	0
SOUTHBROOK HEALTHCARE, INC	Carter	49	0	0
SOUTHERN HILLS REHABILITATION CENTER	Tulsa	*	0*	0*
SOUTHERN OAKS CARE CENTER	Pawnee	35	0	0
SOUTHERN POINTE LIVING CENTER	Bryan	43	0	0
SPANISH COVE HOUSING AUTHORITY	Canadian	41	12	6
SPIRO NURSING HOME, INC.	Le Flore	57	15	7
ST. ANN'S SKILLED NURSING AND THERAPY	Oklahoma	104	0	2
STILLWATER CREEK SKILLED NURSING AND THERAPY	Payne	76	0	1
STILWELL NURSING AND REHAB	Adair	66	2	3
STROUD HEALTH CARE CENTER SOUTH	Lincoln	49	0	0
SUMMERS HEALTHCARE, LLC	Blaine	22	0	0
SUNSET ESTATES OF PURCELL	McClain	43	0	0
TALIHINA MANOR	Le Flore	26	6	4
TEMPLE MANOR NURSING HOME	Cotton	40	11	3
THE COMMONS	Garfield	74	0	1
THE COTTAGE EXTENDED CARE	Tulsa	73	0	0
THE FOUNTAINS AT CANTERBURY	Oklahoma	*	0*	0*
THE GARDENS	Creek	52	0	2
THE GOLDEN RULE HOME	Pottawatomie	44	0	0
THE GRAND AT BETHANY SKILLED NURSING AND THERAPY	Oklahoma	109	3	3
THE HEALTH CENTER AT CONCORDIA	Oklahoma	27	0	0
THE HIGHLANDS AT OWASSO	Tulsa	91	6	2
THE KING'S DAUGHTERS & SONS NURSING HOME	Bryan	41	2	4
THE LAKES	Oklahoma	65	0	0
THE LIVING CENTER	Garfield	20	0	0
THE LODGE AT BROOKLINE	Oklahoma	32**	0**	1**
THE OAKS HEALTHCARE CENTER	Le Flore	91	0	0
THE REGENCY SKILLED NURSING AND THERAPY	Pottawatomie	91	0	0
THE SPRINGS SKILLED NURSING AND THERAPY	Muskogee	90	1	3
THE TIMBERS SKILLED NURSING AND THERAPY	Oklahoma	96	0	0
THE VILLAGES AT SOUTHERN HILLS	Tulsa	**	**	**
THE WILSHIRE SKILLED NURSING AND THERAPY	Oklahoma	30	1	0
THE WOLFE LIVING CENTER AT SUMMIT RIDGE	Oklahoma	41	2	1
THUNDER CARE AND REHABILITATION	Cleveland	77	0	0

Provider Name	County	Current Census	Resident Cases	Staff Cases
TIDWELL LIVING CENTER	Latimer	33*	0*	0*
TOWN OF VICI NURSING HOME	Dewey	38*	0*	0*
TRINITY WOODS, INC.	Tulsa	58	0	0
TULSA NURSING CENTER	Tulsa	88	1	4
TUSCANY VILLAGE NURSING CENTER	Oklahoma	111	1	0
TUTTLE CARE CENTER	Grady	42	0	2
24TH PLACE	Cleveland	66	0	0
UNIVERSITY PARK SKILLED NURSING AND THERAPY MEMORY	Cherokee	66	0	1
UNIVERSITY VILLAGE RETIREMENT COMMUNITY	Tulsa	65	0	0
VIAN NURSING & REHAB, LLC	Sequoyah	49	0	0
VILLAGE HEALTH CARE CENTER	Tulsa	50	2	2
WAGONER HEALTH & REHAB	Wagoner	48	0	1
WALNUT GROVE LIVING CENTER	Pittsburg	55	0	13
WARR ACRES NURSING CENTER	Oklahoma	42	0	0
WASHITA VALLEY LIVING CENTER	Garvin	41*	0*	0*
WESTBROOK HEALTHCARE, INC	Jefferson	33	0	0
WESTERN SKILLED NURSING AND THERAPY	Harper	26	3	1
WESTHAVEN NURSING HOME	Payne	56	0	0
WEWOKA HEALTHCARE CENTER	Seminole	47	0	0
WHISPERING OAKS	Carter	*	0*	0*
WILDEWOOD SKILLED NURSING AND THERAPY	Oklahoma	60	0	0
WILKINS HEALTH & REHABILITATION COMMUNITY	Stephens	106	1	1
WILLOW CREEK HEALTH CARE	Logan	46	0	1
WILLOW HAVEN NURSING HOME	Kay	28	0	0
WILLOW PARK HEALTH CARE CENTER	Comanche	69	0	0
WILSON NURSING CENTER	Carter	25	0	0
WINDRIDGE NURSING AND REHABILITATION CENTER	Ottawa	34	0	0
WINDSOR HILLS NURSING CENTER	Oklahoma	57	0	0
WOODLANDS SKILLED NURSING AND THERAPY	Okmulgee	53	4	0
WOODVIEW HOME, INC.	Carter	37	0	0
WOODWARD SKILLED NURSING AND THERAPY	Woodward	49	0	1
YORK MANOR NURSING HOME	Muskogee	41	0	2
ZARROW POINTE	Tulsa	60	0	0

Source: Data from COVID-19 Nursing Home Data Week ending 7/24/2022

Notes: *Facility did not report data/had missing data for 1 or more weeks.

**Facility did not pass quality assurance check.

Additional data can be found at https://data.cms.gov/covid-19/covid-19-nursing-home-data

ACKNOWLEDGEMENT

The weekly report is made by possible through the efforts of county and city public health and healthcare professionals.

.....

NOTES

Every effort is made to ensure accuracy and the data is up-to-date for the time period reported.

DISCLAIMER

The purpose of publishing aggregated statistical COVID-19 data through the OSDH Dashboard, the Executive Order Report, and the Weekly Epidemiology and Surveillance Report is to support the needs of the general public in receiving important and necessary information regarding the state of the health and safety of the citizens of Oklahoma. These resources may be used only for statistical purposes and may not be used in any way that would determine the identity of any reported cases.