OKLAHOMA COVID-19 WEEKLY REPORT

Weekly Epidemiology and Surveillance Report July 10 - 16, 2022



PURPOSE To provide up-to-date weekly epidemiological data on COVID-19 in Oklahoma.

WEEKLY SUMMARY FOR JULY 10 - 16, 2022

Cases ¹	
Previously Reported Cases	1,092,706
New Cases week of July 10 - 16, 2022	9,561
Total Cumulative Cases	1,104,118
Deaths	
Previously Reported Deaths	14,525
Newly Reported Deaths ²	30
Total Deaths	14,555

^{1.} Weekly case total is based on the number of cases with a symptom onset/specimen collection date in the given time frame. The cumulative total includes new cases as well as older cases identified as a result of delayed reported.

Note on Newly Reported Deaths

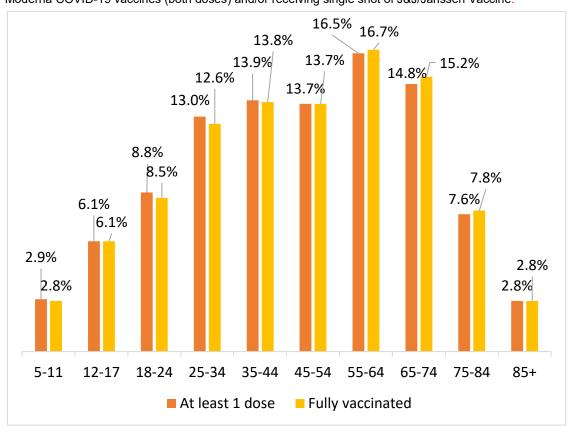
On June 6, 2022 there was a nationwide, temporary pause in the processing of death certificate data while the National Vital Statistics System (NVSS) was undergoing a system-wide upgrade. These upgrades are now complete. However, there may still be a backlog of deaths being processed. The increase in deaths reported this week is largely driven by this pause in reporting.

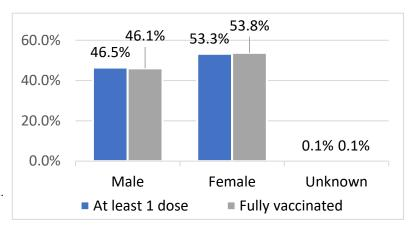
COVID- 19 VACCINE DATA BY TOTAL AND KEY METRICS¹

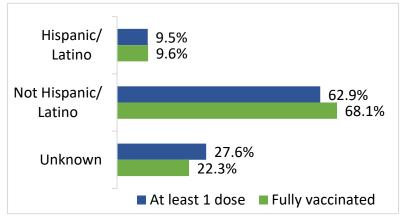
	July 13 – July 19	Total Number
Doses Administered	20,316	4,975,213
At least 1 dose ²	3,276	2,247,390
Fully vaccinated ³	2,531	1,906,475

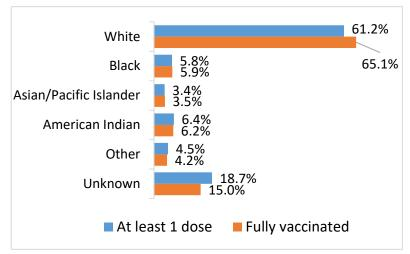
1. Doses administered amount does not include doses administered by federal entities in Oklahoma.

- 2. At least one does refers to individuals (ages 5 years+) receiving Pfizer and Moderna COVID-19 vaccines and/or receiving single shot of J&J/Janssen Vaccine.
- 3. Fully vaccinated refers to individuals (ages 5 years+) fully vaccinated after receiving either Pfizer and/or Moderna COVID-19 vaccines (both doses) and/or receiving single shot of J&J/Janssen Vaccine.





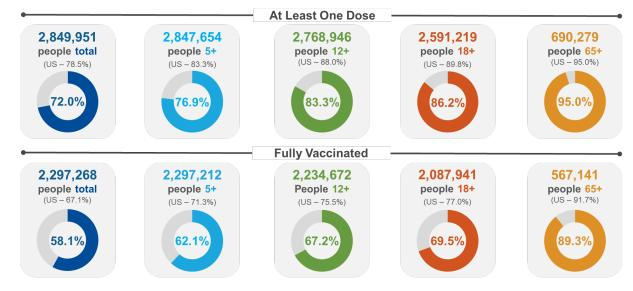




COVID-19 VACCINATIONS IN OKLAHOMA - FEDERAL AND STATE, AS OF JULY 14, 2022

	Count*	Adult Rate per 100K
Total Doses Administered	6,077,351	185,789
Additional doses (booster/3rd) Administered	887,578	N/A

^{*}Includes state and federal administered doses.



Percent of 5+ Population with At Least 1 Dose-Oklahoma Counties

County	At Least 1 Dose (%)	County	At Least 1 Dose (%)	County	At Least 1 Dose (%)	County	At Least 1 Dose (%)	County	At Least 1 Dose (%)
Adair	59.5%	Cotton	63.7%	Jackson	68.3%	McIntosh	66.1%	Roger Mills	44.9%
Alfalfa	54.0%	Craig	71.9%	Jefferson	53.5%	Murray	55.7%	Rogers	59.5%
Atoka	44.5%	Creek	55.2%	Johnston	54.6%	Muskogee	71.7%	Seminole	67.8%
Beaver	40.9%	Custer	61.8%	Kay	55.3%	Noble	78.7%	Sequoyah	57.6%
Beckham	51.3%	Delaware	58.0%	Kingfisher	59.3%	Nowata	62.4%	Stephens	61.5%
Blaine	58.2%	Dewey	30.7%	Kiowa	64.0%	Okfuskee	56.5%	Texas	60.7%
Bryan	56.5%	Ellis	42.8%	Latimer	42.2%	Oklahoma	90.2%	Tillman	63.6%
Caddo	82.6%	Garfield	64.5%	LeFlore	49.8%	Okmulgee	52.9%	Tulsa	83.3%
Canadian	78.6%	Garvin	58.8%	Lincoln	51.9%	Osage	45.0%	Wagoner	61.2%
Carter	59.1%	Grady	50.1%	Logan	45.4%	Ottawa	51.7%	Washington	61.4%
Cherokee	71.8%	Grant	53.0%	Love	56.0%	Pawnee	62.8%	Washita	49.8%
Choctaw	45.6%	Greer	44.9%	Major	60.4%	Payne	63.8%	Woods	52.5%
Cimarron	43.6%	Harmon	62.1%	Marshall	59.6%	Pittsburg	58.1%	Woodward	47.2%
Cleveland	76.4%	Harper	54.2%	Mayes	58.1%	Pontotoc	67.0%		
Coal	50.7%	Haskell	51.9%	McClain	62.2%	Pottawatomie	66.4%		
Comanche	81.9%	Hughes	57.9%	McCurtain	47.3%	Pushmataha	43.9%		

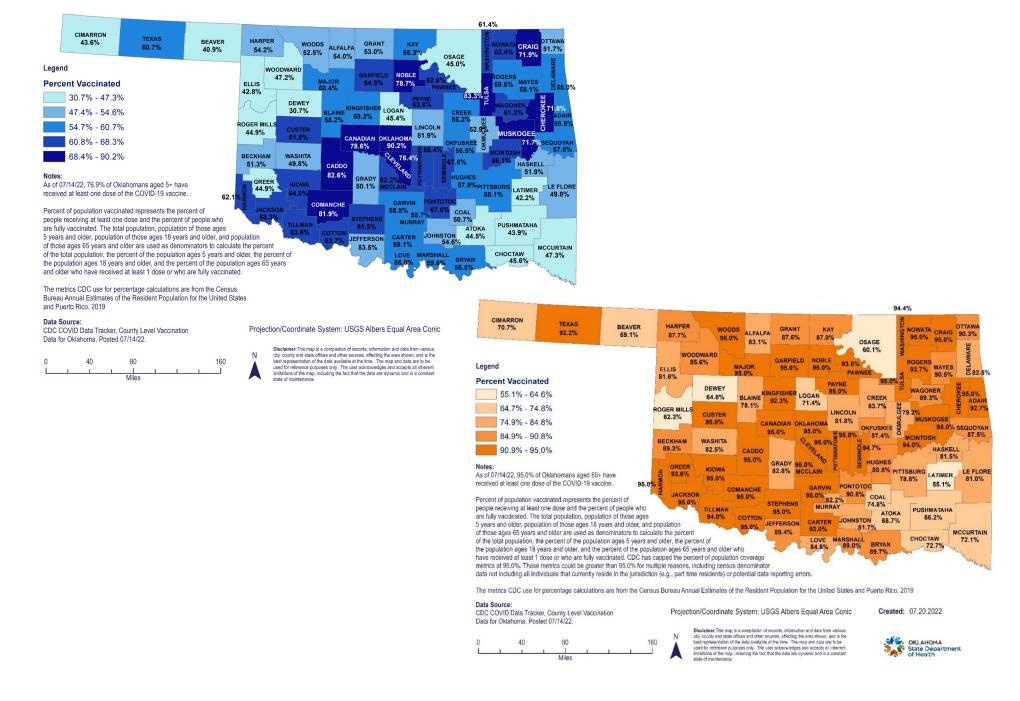
Source: CDC COVID Data Tracker – COVID-19 Vaccinations in the United States and COVID-19 Integrated County View. Posted: 7/14/2022. The CDC has moved to weekly vaccine administration update that is released on Thursdays.

STATE ADMINISTERED COVID- 19 VACCINATION DEMOGRAPHICS*

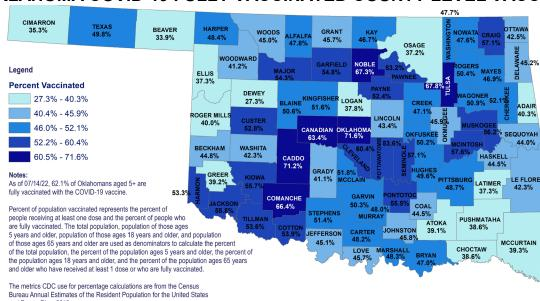
		Total Population ≥5 years of age	People who received at least 1 dose	People who are fully vaccinated
Oklahoma		3,727,267	2,247,390 (60.3%)	1,906,475 (51.1%)
Gender				
	Male	1,841,326 (49.4%)	1,046,061 (56.8%)	879,579 (47.8%)
	Female	1,885,941 (50.6%)	1,198,259 (63.5%)	1,024,945 (54.3%)
	Unknown		3,056	1,942
Age group				
	5-11	376,571 (10.1%)	66,155 (17.6%)	53,721 (14.3%)
	12-17	323,433 (8.7%)	135,798 (42.0%)	117,204 (36.2%)
	18-24	381,974 (10.2%)	197,600 (51.7%)	161,489 (42.3%)
	25-34	545,036 (14.6%)	291,038 (53.4%)	239,922 (44.0%)
	35-44	505,948 (13.6%)	313,042 (61.9%)	263,883 (52.2%)
	45-54	451,176 (12.1%)	306,719 (68.0%)	261,436 (57.9%)
	55-64	489,970 (13.1%)	369,633 (75.4%)	318,870 (65.1%)
	65-74	380,547 (10.2%)	331,697 (87.2%)	288,905 (75.9%)
	75-84	197,625 (5.3%)	170,744 (86.4%)	148,097 (74.9%)
	85+	74,987 (2.0%)	61,856 (82.5%)	52,663 (70.2%)
Race				
	White	2,889,695 (77.5%)	1,375,210 (47.6%)	1,240,600 (42.9%)
	Black	330,151 (8.9%)	129,617 (39.3%)	113,224 (34.3%)
	Asian/PI	107,435 (2.9%)	77,385 (72.0%)	67,452 (62.8%)
	American Indian	399,986 (10.7%)	144,398 (36.1%)	117,421 (29.4%)
	Other	-	100,209	81,002
	Unknown	-	420,557	286,767
Ethnicity				
	Hispanic or Latino	403,212 (10.8%)	214,239 (53.1%)	183,757 (45.6%)
	Not Hispanic or Latino	3,324,055 (89.2%)	1,412,511 (42.5%)	1,298,376 (39.1%)
	Unknown	-	620,626	424,333

Note: Fully vaccinated refers to individuals (ages 5 years+) completing series after receiving either Pfizer and/or Moderna COVID-19 vaccines (both doses) and/or receiving single shot of J&J/Janssen Vaccine. Data Source: 1. Vintage 2020 bridged-race postcensal population estimates files contain estimates of the resident population of the United States as of April 1, 2010 - July 1, 2020 (based on the 2010 census). Released by the National Center for Health Statistics (NCHS) 2. Vaccination Reporting Specification (CVRS) Dataset - Oklahoma State Immunization Information System (OSIIS); Data reflect information entered as of 11:59PM 7/19/2022. *Data does not include doses administered by federal entities in Oklahoma.

OKLAHOMA COVID-19 AT LEAST 1 DOSE COUNTY LEVEL VACCINE ADMINISTRATION FOR AGES 5+ AND 65+



OKLAHOMA COVID-19 FULLY VACCINATED COUNTY LEVEL VACCINE ADMINISTRATION FOR AGES 5+ AND 65+



and Puerto Rico, 2019

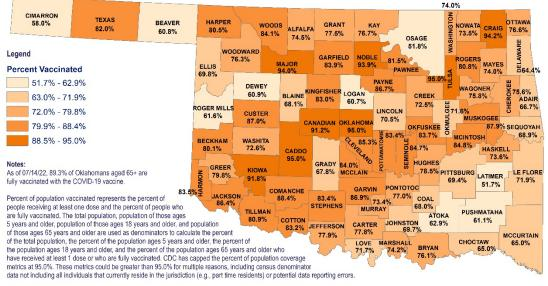
Data Source:

CDC COVID Data Tracker, County Level Vaccination Data for Oklahoma Posted 07/14/22

160 40

Projection/Coordinate System: USGS Albers Equal Area Conic

Disclaimer: This map is a compilation of records, information and data from various city, county and state offices and other sources, affecting the area shown, and is the best representation of the data available at the time. The map and data are to be used for reference purposes only. The user acknowledges and accepts all inherenlimitations of the map, including the fact that the data are dynamic and in a constant



The metrics CDC use for percentage calculations are from the Census Bureau Annual Estimates of the Resident Population for the United States and Puerto Rico, 2019

CDC COVID Data Tracker, County Level Vaccination Data for Oklahoma. Posted 07/14/22.

Data Source:

Projection/Coordinate System: USGS Albers Equal Area Conic

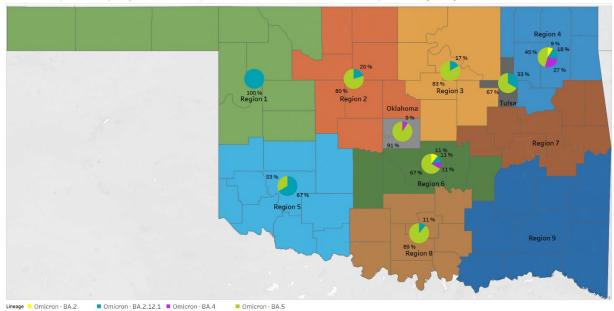
Created: 07.20.2022



Disclaimer: This map is a compilation of records, information and data from various city, county and state offices and other sources, affecting the area shown, and is the best representation of the data available at the time. The map and data are to be used for reference purposes only. The user acknowledges and accepts all inherer limitations of the map, including the fact that the data are dynamic and in a constan state of maintenance.

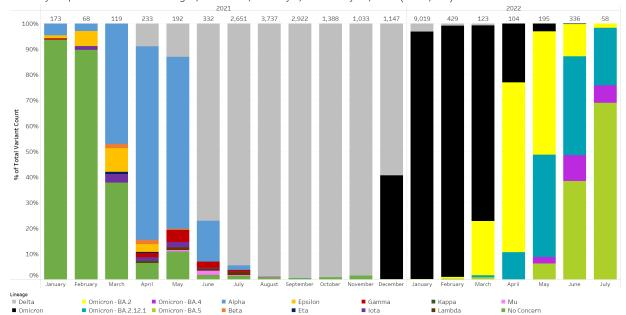
COVID-19 VARIANT STRAINS SEQUENCED*

Variant Proportions by Region, Dates of Specimen Collection: June 28, 2022 - July 7, 2022, (N=64):



*No results for sequenced specimens collected btween 6/28-7/7 were available at the time of this report for Regions 7 and 9.

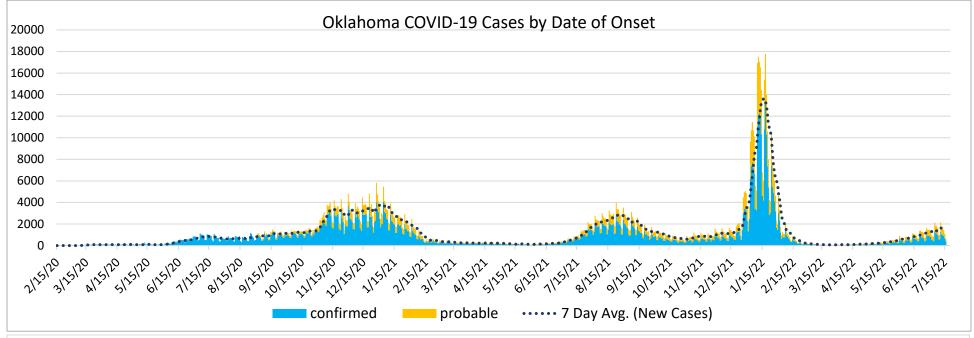


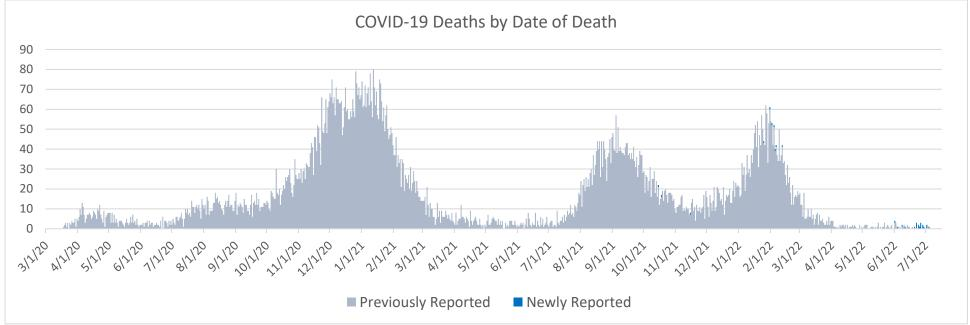


Note: Data presented represent samples sequenced by the Oklahoma Public Health Lab (PHL) or other Reference Labs that reported the results to the OSDH. The PHL sequences all samples which are received and that meet necessary sample collection and specimen quality requirements. As additional samples are sequenced, these percentages may change.

CASES AND DEATHS

New cases (by date of onset) and new deaths (by date of death) of COVID-19 in Oklahoma, February 2020 - July 2022





Please note the different axes for new cases (top—from 0 to 20,000 for new cases) and new deaths (bottom—from 0 to 90 for new deaths). COVID-19 Weekly Epidemiology Report / July 10-16, 2022 / Updated July 20, 2022

DEMOGRAPHIC INFORMATION FOR 2022 CASES AS OF JULY 20, 2022

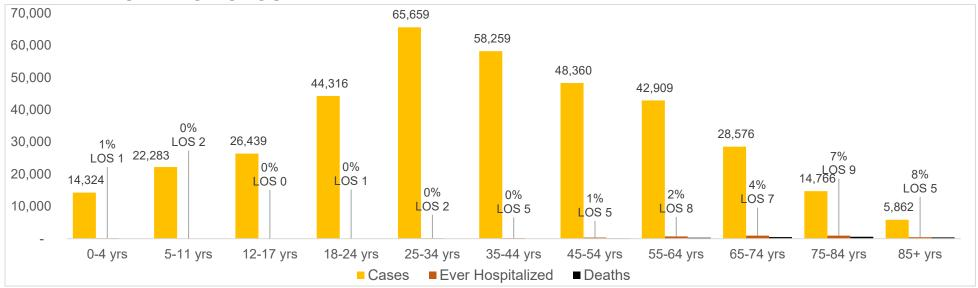
	Case			aths	2022	2022	
	count (%) ¹ count (%) ¹ 371,853 1,984		count (%) ¹		Incidence Rate ²	Mortality Rate ² 49.8	
Oklahoma			984	9,341.2			
Gender							
Male	163,465	(44.0)	1,101	(55.5)	8,292.7	55.9	
Female	208,388	(56.0)	883	(44.5)	10,369.6	43.9	
Unknown	0	(0.0)	0	(0.0)			
Age group							
Under 1- 4	14,324	(3.9)	2	(0.1)	5,650.1	0.8	
5-11	22,283	(6.0)	1	(0.1)	5,917.3	0.3	
12-17	26,439	(7.1)	0	(0.0)	8,174.5	0.0	
18-24	44,316	(11.9)	4	(0.2)	11,601.8	1.0	
25-34	65,659	(17.7)	16	(8.0)	12,046.7	2.9	
35-44	58,259	(15.7)	47	(2.4)	11,514.8	9.3	
45-54	48,360	(13.0)	116	(5.8)	10,718.7	25.7	
55-64	42,909	(11.5)	303	(15.3)	8,757.5	61.8	
65-74	28,576	(7.7)	500	(25.2)	7,509.2	131.4	
75-84	14,766	(4.0)	580	(29.2)	7,471.7	293.5	
85+	5,862	(1.6)	415	(20.9)	7,817.4	553.4	
Unknown	100	(0.0)	0	(0.0)	·		
Race		· , , ,					
American Indian or Alaska Native	43,152	(11.6)	103	(5.2)	11,291.8	27.0	
Asian or Pacific Islander	5,270	(1.4)	12	(0.6)	5,008.6	11.4	
Black or African American	21,431	(5.8)	95	(4.8)	6,908.6	30.6	
At Least 2 or More Races	1,073	(0.3)	1	(0.1)	416.8	0.4	
White	176,729	(47.5)	1,175	(59.2)	6,040.4	40.2	
Unknown/Other	124,198	(33.4)	598	(30.1)	•		
Ethnicity	·	. ,		. ,			
Hispanic or Latino	21,779	(5.9)	47	(2.4)	4,813.2	10.4	
Not Hispanic or Latino	195,013	(52.4)	1,037	(52.3)	5,527.1	29.4	
Unknown/Other	155,061	(41.7)	900	(45.4)	•		

^{1.} Percentages may not add up to 100 due to rounding. 2. Rate per 100,000 population based on 2020 Census Population data.

NEW CASES FOR WEEK OF JULY 10 - 16, AND HOSPITALIZATIONS AND DEATHS OCCURRING IN THE PAST 90 DAYS

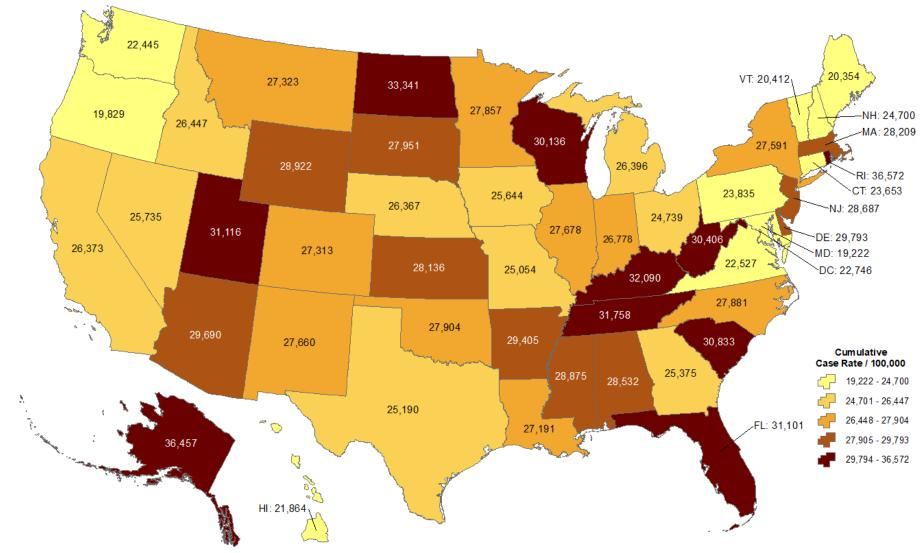
Age group	Percentage of Population Fully Vaccinated	New Cases (%)	Hospitalizations Admitted in the Past 90 Days (%)	Deaths Occurring in the Past 90 Days (%)
Under 1-4	-	526 (5.5%)	29 (5.1%)	0 (0.0%)
5-11	14.3%	362 (3.8%)	5 (0.9%)	0 (0.0%)
12-17	36.2%	381 (4.0%)	5 (0.9%)	0 (0.0%)
18-24	42.3%	1,071 (11.2%)	8 (1.4%)	0 (0.0%)
25-34	44.0%	1,564 (16.4%)	15 (2.6%)	0 (0.0%)
35-44	52.2%	1,399 (14.6%)	25 (4.4%)	1 (1.3%)
45-54	57.9%	1,178 (12.3%)	42 (7.3%)	4 (5.2%)
55-64	65.1%	1,212 (12.7%)	89 (15.6%)	11 (14.3%)
65-74	75.9%	1,015 (10.6%)	121 (21.2%)	9 (11.7%)
75-84	74.9%	616 (6.4%)	140 (24.5%)	30 (39.0%)
85+	70.2%	236 (2.5%)	93 (16.3%)	22 (28.6%)
Unknown	-	1 (0.0%)	0 (0.0%)	0 (0.0%)

2022 CASES, PERCENT HOSPITALIZED, AVERAGE LENGTH OF STAY (FEB-APR 2022 CASES) AND DEATHS BY AGE GROUP



OKLAHOMA IN COMPARISON Cumulative incidence of reported COVID-19 cases

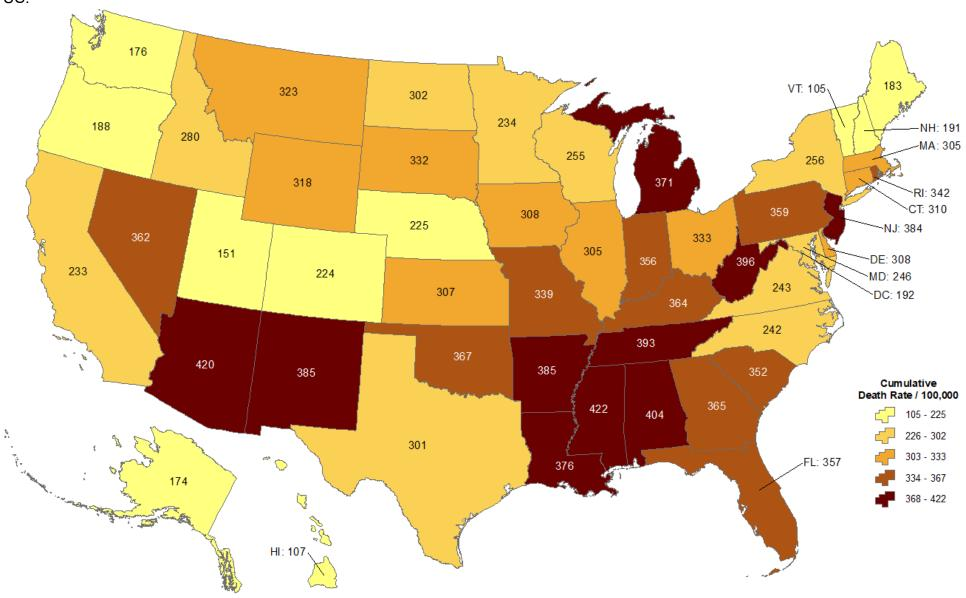
Oklahoma ranks **21** (out of all States and DC) in the cumulative incidence (per 100,000 persons) of reported COVID-19 cases in the US.



Data from CDC. Available at https://www.cdc.gov/covid-data-tracker/index.html Data as of July 19, 2022

Cumulative death rate of reported COVID-19 cases

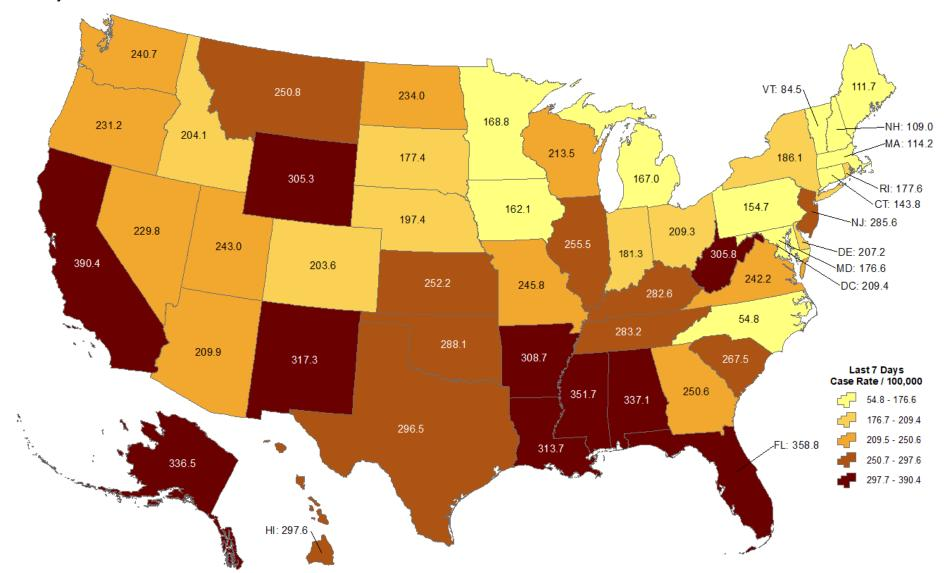
Oklahoma ranks 11 (out of all States and DC) in the cumulative death rate (per 100,000 persons) of reported COVID-19 cases in the US.



Data from CDC. Available at https://www.cdc.gov/covid-data-tracker/index.html Data as of July 19, 2022

Cumulative incidence of reported COVID-19 cases in last 7 days

Oklahoma ranks 13 (out of all States and DC) in the cumulative incidence (per 100,000 persons) of reported COVID-19 cases in the last 7 days.

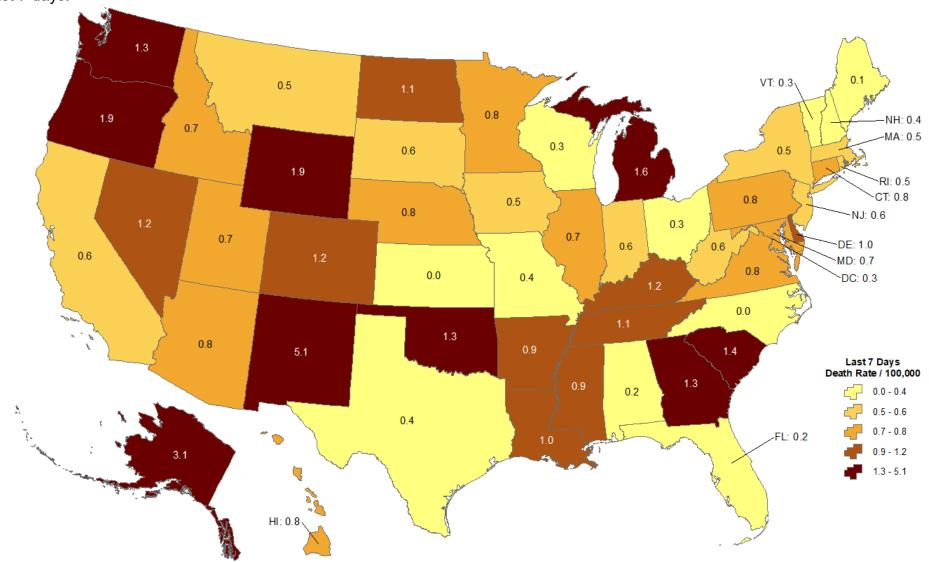


Data from CDC. Available at https://www.cdc.gov/covid-data-tracker/index.html Data as of July 19, 2022

NOTE: Totals per 100,000 people in the last 7 days are calculated as the 7-day moving average of new cases or deaths (July 19, 2022 + 6 preceding days divided by 7) per 100,000 people using the U.S. Census Bureau, 2019.

Cumulative death rate of reported COVID-19 cases in last 7 days

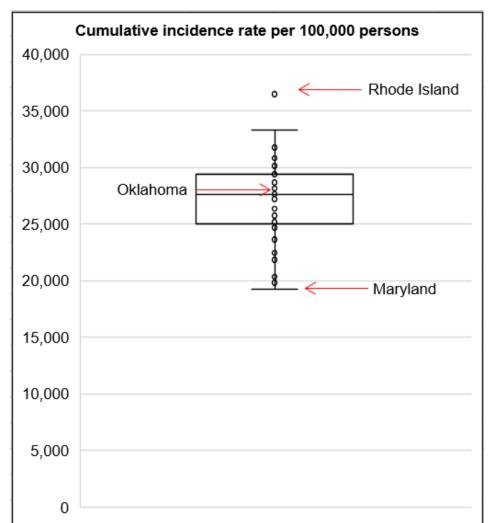
Oklahoma ranks 7 (out of all States and DC) in the cumulative death rate (per 100,000 persons) of reported COVID-19 cases in the last 7 days.

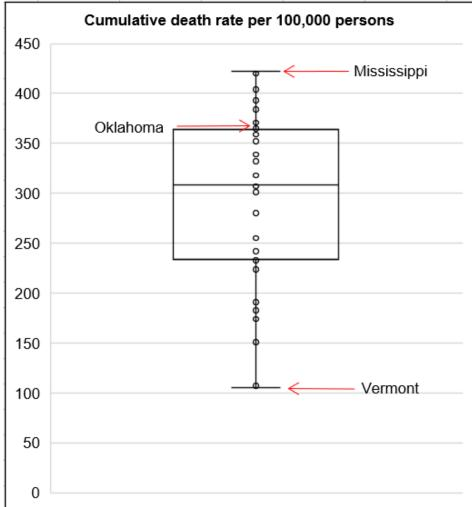


Data from CDC. Available at https://www.cdc.gov/covid-data-tracker/index.html: Data as of July 19, 2022

NOTE: Totals per 100,000 people in the last 7 days are calculated as the 7-day moving average of new cases or deaths (July 19, 2022 + 6 preceding days divided by 7) per 100,000 people using the U.S. Census Bureau, 2019.

Cumulative incidence and cumulative death rate of reported COVID-19 cases





Interpretation: Oklahoma has cumulative incidence rate that is **below the 75**th **percentile** of the US and cumulative death rate that is **above the 75**th **percentile** for the US.

Data from CDC. Available at https://www.cdc.gov/covid-data-tracker/index.html Data as of July 19, 2022

OKLAHOMA EXCESS DEATH ANALYSIS*

- + indicates observed count above threshold
- Predicted number of deaths from all causes
- average expected number of deaths
- upper bound threshold for excess deaths

Weekly number of deaths (from all causes)

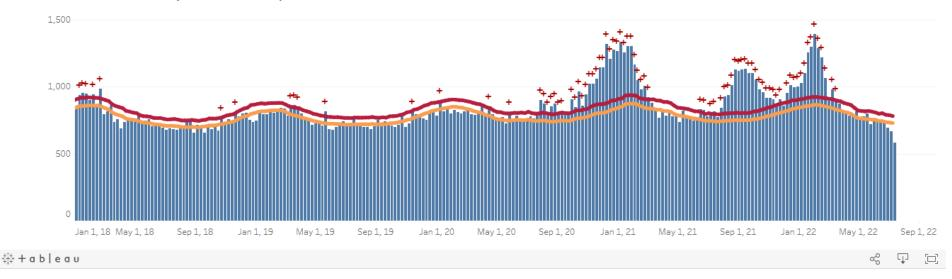


Figure notes: Contains data up to the week-ending date of July 9, 2022. Data in recent weeks are incomplete. Only 60% of the death records are submitted to NCHS within 10 days of the date of death, and completeness varies by jurisdiction.

Source: CDC, National Center for Health Statistics, https://www.cdc.gov/nchs/nvss/vsrr/covid19/excess_deaths.htm#dashboard, accessed July 20, 2022 11 AM

COVID-19 LONG TERM CARE FACILITY CASES, Week Ending 7/3/22

Provider Name	County	Current Census	Resident Cases	Staff Cases
ACCEL AT CRYSTAL PARK	Oklahoma			
ADA CARE CENTER	Pontotoc	47	0	2
AMBASSADOR MANOR NURSING CENTER	Tulsa	107	0	0
ANADARKO NURSING & REHAB	Caddo	70	0	0
ANTLERS MANOR	Pushmataha	33	2	1
ARBOR VILLAGE	Creek	68	0	0
ARTESIAN HOME	Murray	41	0	0
ASCENSION LIVING VIA CHRISTI VILLAGE PONCA CITY	Kay	0	0	0
ASPEN HEALTH AND REHAB	Tulsa	84	0	0
ATOKA MANOR	Atoka	33	0	0
AYERS NURSING HOME	Kiowa	*	*	*
BALLARD NURSING CENTER	Pontotoc	45	0	0
BAPTIST VILLAGE OF HUGO	Choctaw	48	0	0
BAPTIST VILLAGE OF OKLAHOMA CITY	Oklahoma	83	0	1
BAPTIST VILLAGE OF OWASSO	Tulsa	67	0	0
BARNSDALL NURSING HOME	Osage	29	0	0
BARTLESVILLE HEALTH AND REHABILITATION COMMUNITY	Washington	67	0	2
BEACON RIDGE	Creek	54	0	1
BEADLES NURSING HOME	Woods	52	0	0
BEARE MANOR	Pittsburg	33	1	3
BEAVER COUNTY NURSING HOME	Beaver	43	0	0
BELL AVENUE NURSING CENTER	Beckham	44	0	0
BELLEVUE HEALTH & REHABILITATION CENTER	Oklahoma	132	0	3
BETTY ANN NURSING CENTER	Delaware	51	0	1
BINGER NURSING AND REHABILITATION	Caddo	38	0	0
BLUE RIVER HEALTHCARE, INC	Johnston	44	0	0
BOYCE MANOR NURSING HOME	Hughes	43	0	0
BRADFORD VILLAGE HEALTHCARE CENTER	Oklahoma	89	0	0
BRENTWOOD EXTENDED CARE & REHAB	Muskogee	50	1	4
BROADWAY LIVING CENTER	Cleveland	85	0	0
BROADWAY MANOR NURSING HOME	Muskogee	62	0	0
BROKEN ARROW NURSING HOME, INC	Tulsa	62	0	0
BROKEN BOW NURSING HOME	McCurtain	*	0*	0*
BROOKSIDE NURSING CENTER	Marshall	56	3	1
BROOKWOOD SKILLED NURSING AND THERAPY	Oklahoma	123	0	0
BURFORD MANOR	Murray	51*	0*	0*
CALERA MANOR	Bryan	71	0	0

Provider Name	County	Current Census	Resident Cases	Staff Cases
CALLAWAY NURSING HOME	Murray	42	0	0
CAPITOL HILL SKILLED NURSING AND THERAPY	Oklahoma	45	0	0
CARNEGIE NURSING HOME, INC.	Caddo	29	0	0
CEARU MEDICAL RESORT	Tulsa	52	1	2
CEDAR CREST MANOR	Comanche	64	0	2
CEDARCREST CARE CENTER	Tulsa	58	0	0
CHANDLER THERAPY & LIVING CENTER LLC	Lincoln	34	0	0
CHECOTAH NURSING CENTER	McIntosh	34	5	7
CHEROKEE COUNTY NURSING CENTER	Cherokee	96	0	0
CHICKASHA NURSING CENTER, INC	Grady	31	0	0
CHOCTAW NATION NURSING HOME	Pushmataha	26	0	0
CIMARRON NURSING CENTER	Kingfisher	63	1	0
CIMARRON POINTE CARE CENTER	Creek	38	0	1
CLAREMORE SKILLED NURSING AND THERAPY	Rogers	68	0	0
CLEVELAND MANOR NURSING HOME	Pawnee	48	0	0
CLINTON THERAPY & LIVING CENTER	Custer	36	0	0
COLONIAL MANOR II	Harmon	39	0	0
COLONIAL MANOR NURSING HOME, INC	Tulsa	51	0	0
COLONIAL PARK MANOR	Okfuskee	67	0	0
COLONIAL TERRACE CARE CENTER	Mayes	48	0	0
COMMUNITY HEALTH CARE OF GORE	Sequoyah	47	0	0
COMMUNITY HEALTH CENTER	Grant	37	0	0
CORDELL CHRISTIAN HOME	Washita	43	0	0
CORN HERITAGE VILLAGE AND REHAB	Washita	78	0	0
CORN HERITAGE VILLAGE AND REHAB OF WEATHERFORD	Custer	62	0	0
COTTONWOOD CREEK SKILLED NURSING & THERAPY	Grady	62	0	0
COUNTRY CLUB CARE NURSING AND REHABILITATION	Stephens	60	0	0
COUNTRYSIDE ESTATES	Muskogee	72	0	0
COVENANT LIVING AT INVERNESS	Creek	20	0	1
COWETA MANOR NURSING HOME	Wagoner	64*	0*	0*
CROSS TIMBERS NURSING AND REHABILITATION	Oklahoma	76	0	0
DR W F & MADA DUNAWAY MANOR	Texas	39*	0*	0*
DRUMRIGHT NURSING HOME	Creek	44	9	7
EASTGATE VILLAGE RETIREMENT CENTER	Muskogee	72	0	0
EASTWOOD MANOR	Ottawa	41	0	0
EDMOND HEALTH CARE CENTER	Oklahoma	79	0	1
EL RENO POST-ACUTE REHABILITATION CENTER	Canadian	38	0	1
ELK CITY NURSING AND REHABILITATION CENTER	Beckham	52	0	0
ELK CROSSING	Stephens	75	0	0

Provider Name	County	Current Census	Resident Cases	Staff Cases
ELMBROOK HOME	Carter	64	0	0
ELMWOOD MANOR NURSING HOME	Seminole	37	1	2
EMERALD CARE CENTER CLAREMORE	Rogers	101*	0*	0*
EMERALD CARE CENTER MIDWEST	Oklahoma			
EMERALD CARE CENTER SOUTHWEST LLC	Oklahoma	56*	0*	0*
EMERALD CARE CENTER TULSA	Tulsa	62	0	0
ENGLISH VILLAGE SKILLED NURSING AND THERAPY	Jackson	61	0	0
ENID SENIOR CARE	Garfield	57	0	0
EPWORTH VILLA HEALTH SERVICES	Oklahoma	66	0	0
EUFAULA MANOR NURSING AND REHABILITATION CENTER	McIntosh	53	0	0
FAIRFAX MANOR	Osage	23	0	2
FAIRMONT SKILLED NURSING AND THERAPY	Oklahoma	96	0	0
FAIRVIEW FELLOWSHIP HOME FOR SENIOR CITIZENS, INC	Major	62	1	0
FAMILY CARE CENTER OF KINGSTON	Marshall			
FIRST SHAMROCK CARE CENTER	Kingfisher	41	0	0
FOREST HILLS CARE AND REHABILITATION CENTER	Tulsa	80*	0*	0*
FORREST MANOR NURSING CENTER	Washington	65*	0*	0*
FORT GIBSON NURSING HOME	Muskogee	44	4	4
FOUNTAIN VIEW MANOR, INC	Okmulgee	75	0	0
FOUR SEASONS REHABILITATION & CARE	Bryan	48	0	0
FRANCISCAN VILLA	Tulsa	82	0	0
GARLAND ROAD NURSING & REHAB CENTER	Garfield	92	0	0
GLENHAVEN RETIREMENT VILLAGE	Grady	49	0	0
GLENWOOD SKILLED NURSING AND THERAPY	Tulsa	76	0	1
GOLDEN AGE NURSING HOME OF GUTHRIE, LLC	Logan	100	0	3
GOLDEN OAKS VILLAGE	Garfield	69	1	0
GRACE SKILLED AND NURSING THERAPY NORMAN	Cleveland	107	3	2
GRACE SKILLED NURSING AND THERAPY JENKS	Tulsa	110	0	4
GRACEWOOD HEALTH & REHAB	Tulsa	56	0	0
GRAN GRANS PLACE	Canadian	33	0	0
GRAND LAKE VILLA	Delaware	61	0	0
GREEN COUNTRY CARE CENTER	Tulsa	78	0	0
GREENBRIER NURSING HOME	Garfield	98	0	0
GREGSTON NURSING HOME, INC.	Stephens	53	8	4
GROVE NURSING CENTER	Delaware	54	0	0
HARRAH NURSING CENTER	Oklahoma	63	6	0
HASKELL CARE CENTER	Muskogee	36	1	6
HASKELL COUNTY NURSING CENTER, INC	Haskell	50	2	1
HEARTSWORTH CENTER FOR NURSING & REHABILITATION	Craig	64	0	1

Provider Name	County	Current Census	Resident Cases	Staff Cases
HEAVENER NURSING & REHAB	Le Flore	62	0	0
HENNESSEY NURSING & REHAB	Kingfisher	32	0	0
HENRYETTA COMMUNITY SKILLED HEALTHCARE & REHAB	Okmulgee	26	0	0
HENSLEY NURSING & REHAB	Beckham	34	0	0
HERITAGE AT BRANDON PLACE HEALTH & REHABILITATION	Oklahoma	76	0	0
HERITAGE HILLS LIVING & REHABILITATION CENTER	Pittsburg	58	0	1
HERITAGE MANOR	Oklahoma	53	0	0
HERITAGE PARK	Oklahoma	48	0	0
HERITAGE SKILLED NURSING AND THERAPY	Pottawatomie	63	0	1
HERITAGE VILLA NURSING CENTER	Washington	60	0	0
HERITAGE VILLAGE NURSING HOME	Hughes	59	1	1
HIGHER CALL NURSING CENTER	Ottawa	*	*	*
HIGHLAND PARK HEALTH CARE	Okmulgee	62	0	0
HILL NURSING HOME, INC.	McCurtain	34	0	0
HILLCREST MANOR NURSING CENTER	Kay	46	0	1
HOBART NURSING & REHAB	Kiowa	30	0	0
HOLIDAY HEIGHTS HEALTHCARE	Cleveland	41	0	0
HOMESTEAD OF HUGO	Choctaw	50	0	0
IGNITE MEDICAL RESORT ADAMS PARC	Washington	46	0	1
IGNITE MEDICAL RESORT NORMAN, LLC	Cleveland	38	0	0
IGNITE MEDICAL RESORT OKC, LLC	Oklahoma	72	19	1
JAN FRANCES CARE CENTER	Pontotoc	46	1	2
KINGWOOD SKILLED NURSING AND THERAPY	Oklahoma	55	0	0
LAKE COUNTRY NURSING CENTER	Love	49	0	0
LAKELAND MANOR, INC	Carter	36*	0*	0*
LAKEVIEW NURSING & REHAB	McIntosh	51	0	0
LANDMARK OF MIDWEST CITY REHABILITATION AND NURSIN	Oklahoma	65	0	1
LANE NURSING & VENTILATOR CARE	Rogers	39	1	0
LATIMER NURSING HOME	Latimer	28	0	0
LEISURE VILLAGE HEALTH CARE CENTER	Tulsa	84*	0*	0*
LEXINGTON NURSING HOME, INC.	Cleveland	45	0	0
LINDSAY NURSING & REHAB	Garvin	40	0	0
LINWOOD VILLAGE NURSING & RETIREMENT APTS	Payne	36	0	0
MAGNOLIA CREEK SKILLED NURSING AND THERAPY	Jackson	83	0	1
MANGUM SKILLED NURSING AND THERAPY	Greer	41	0	0
MAPLE HEALTHCARE AND REHAB	Ottawa	15	0	0
MAPLE LAWN NURSING AND REHABILITATION	Blaine	46	0	2
MAPLEWOOD CARE CENTER	Tulsa	95	0	2
MARLOW NURSING & REHAB	Stephens	26	0	0

Provider Name	County	Current Census	Resident Cases	Staff Cases
MCALESTER NURSING & REHAB	Pittsburg	41	0	0
MCLOUD NURSING CENTER	Pottawatomie	44	0	0
MCMAHON-TOMLINSON NURSING CENTER	Comanche	72	0	0
MEADOWBROOK NURSING CENTER	Mayes	28	0	0
MEADOWLAKE ESTATES	Cleveland	102	1	1
MEDICAL PARK WEST REHABILITATION & SKILLED CARE	Cleveland	75	0	0
MEDICALODGES DEWEY	Washington	38	0	0
MEEKER NURSING CENTER	Lincoln	40	0	0
MEMORIAL HEIGHTS NURSING CENTER	McCurtain	50	0	0
MEMORIAL NURSING CENTER	Tillman	21	0	0
MEMORY CARE CENTER AT EMERALD	Rogers	57*	0*	0*
MERIDIAN NURSING HOME	Stephens	34	0	0
MIAMI NURSING CENTER, LLC	Ottawa	64	0	0
MID-DEL SKILLED NURSING AND THERAPY	Oklahoma	41	0	0
MITCHELL MANOR	Pittsburg	66	0	0
MONROE MANOR	Delaware	36	0	0
MONTEREAU, INC	Tulsa	66	0	0
MONTEVISTA REHABILITATION AND SKILLED CARE	Comanche	92	0	2
MOORELAND HERITAGE MANOR	Woodward	27	0	0
MUSCOGEE (CREEK) NATION SKILLED NURSING FACILITY	Okmulgee	*	0*	0*
MUSKOGEE NURSING CENTER	Muskogee	33	0	0
NEW HOPE RETIREMENT & CARE CENTER	Pittsburg	46*	0*	0*
NOBLE HEALTH CARE CENTER	Cleveland	83	9	0
NORTH COUNTY CENTER FOR NURSING AND REHABILITATION	Tulsa	34	0	0
NORTH WINDS LIVING CENTER	Oklahoma	26	0	0
NORTHWEST NURSING CENTER	Oklahoma	59	0	0
NOWATA NURSING CENTER	Nowata	32*	0*	0*
OAK HILLS LIVING CENTER	Oklahoma	99	0	0
OAKRIDGE NURSING CENTER	Bryan	51	0	0
OK VETERANS CENTER, TALIHINA	Latimer	*	*	*
OKEMAH CARE CENTER	Okfuskee	41	0	0
OKLAHOMA MEMORY CARE INSTITUTE	Tulsa	19	0	1
OSAGE NURSING HOME, LLC	Nowata	27	0	0
PARC PLACE MEDICAL RESORT	Oklahoma	21	1	1
PARK PLACE HEALTHCARE AND REHAB	Oklahoma	17	0	0
PARKHILL NORTH NURSING HOME	Mayes	39	0	2
PARKLAND MANOR LIVING CENTER	Lincoln	22	0	0
PAULS VALLEY CARE CENTER	Garvin	24	0	0
PERRY GREEN VALLEY NURSING CENTER, LLC	Noble	47	0	0

Provider Name	County	Current Census	Resident Cases	Staff Cases
PLEASANT VALLEY HEALTH CARE CENTER	Muskogee	73	0	0
POCOLA HEALTH AND REHAB	Le Flore	45	0	3
PONCA CITY NURSING & REHABILITATION CENTER	Kay	68	0	1
PURCELL CARE CENTER	McClain	30	0	0
QUAIL RIDGE LIVING CENTER, INC	Delaware	77	0	1
RAINBOW HEALTH CARE COMMUNITY AND RAINBOW ASSISTED	Creek	76	2	1
RAINBOW TERRACE CARE CENTER	Okfuskee	32*	0*	0*
RANCH TERRACE NURSING HOME	Creek	*	0*	0*
RANCHWOOD NURSING CENTER	Canadian	127	0	0
RIVER OAKS SKILLED NURSING AND THERAPY	Canadian	70	0	1
RIVER VALLEY SKILLED NURSING AND THERAPY	Custer	63	0	1
RIVERSIDE HEALTH SERVICES	Le Flore	35	0	0
ROLLING HILLS CARE CENTER	Rogers	43	6	3
RUTH WILSON HURLEY MANOR	Coal	39	0	0
SAINT SIMEONS EPISCOPAL HOME	Tulsa		0	0
SAND SPRINGS NURSING AND REHABILITATION	Tulsa	53	0	0
SEILING NURSING CENTER	Dewey	21	0	0
SEMINOLE CARE AND REHABILITATION CENTER	Seminole	85	0	3
SEMINOLE PIONEER NURSING HOME	Seminole	36	0	0
SENIOR SUITES HEALTHCARE	Tulsa	70	0	0
SENIOR VILLAGE HEALTHCARE	McClain	37	0	1
SEQUOYAH EAST NURSING CENTER, LLC	Sequoyah	49	0	1
SEQUOYAH MANOR, LLC	Sequoyah	64	0	0
SEQUOYAH POINTE LIVING CENTER	Tulsa	54	3	2
SEQUOYAH POINTE SKILLED NURSING AND THERAPY	Cherokee	55	0	1
SHADY REST CARE CENTER	Mayes	35	0	0
SHANOAN SPRINGS NURSING AND REHABILITATION	Grady	51	0	0
SHARE MEDICAL CENTER	Woods	33	0	0
SHATTUCK NURSING CENTER	Ellis	36	0	0
SHAWN MANOR NURSING HOME	Kay	32	0	0
SHAWNEE CARE CENTER	Pottawatomie	56	0	0
SHAWNEE COLONIAL ESTATES NURSING HOME	Pottawatomie	77	1	2
SHERWOOD MANOR NURSING HOME	Tulsa	62	0	0
SIENNA EXTENDED CARE & REHAB	Oklahoma	80	0	0
SKIATOOK NURSING HOME,LLC	Osage	33	0	0
SOUTH PARK EAST	Oklahoma	27	0	0
SOUTH POINTE REHABILITATION AND CARE CENTER	Oklahoma	165	23	2
SOUTHBROOK HEALTHCARE, INC	Carter	47	0	0
SOUTHERN HILLS REHABILITATION CENTER	Tulsa	*	0*	0*

Provider Name	County	Current Census	Resident Cases	Staff Cases
SOUTHERN OAKS CARE CENTER	Pawnee	33	0	0
SOUTHERN POINTE LIVING CENTER	Bryan	41	0	0
SPANISH COVE HOUSING AUTHORITY	Canadian	42	0	0
SPIRO NURSING HOME, INC.	Le Flore	57	0	1
ST. ANN'S SKILLED NURSING AND THERAPY	Oklahoma	97	0	4
STILLWATER CREEK SKILLED NURSING AND THERAPY	Payne	69	4	2
STILWELL NURSING AND REHAB	Adair	59	13	7
STROUD HEALTH CARE CENTER SOUTH	Lincoln	46	0	0
SUMMERS HEALTHCARE, LLC	Blaine	21	0	0
SUNSET ESTATES OF PURCELL	McClain	48	0	0
TALIHINA MANOR	Le Flore	26	0	0
TEMPLE MANOR NURSING HOME	Cotton	41	0	0
THE COMMONS	Garfield	80	1	1
THE COTTAGE EXTENDED CARE	Tulsa	73	0	0
THE FOUNTAINS AT CANTERBURY	Oklahoma	*	0*	0*
THE GARDENS	Creek	49	0	0
THE GOLDEN RULE HOME	Pottawatomie	49	1	1
THE GRAND AT BETHANY SKILLED NURSING AND THERAPY	Oklahoma	93	0	0
THE HEALTH CENTER AT CONCORDIA	Oklahoma	24	0	0
THE HIGHLANDS AT OWASSO	Tulsa	90	0	1
THE KING'S DAUGHTERS & SONS NURSING HOME	Bryan	40	0	0
THE LAKES	Oklahoma	63	0	0
THE LIVING CENTER	Garfield	20	0	0
THE LODGE AT BROOKLINE	Oklahoma	31	1	0
THE OAKS HEALTHCARE CENTER	Le Flore	93	0	0
THE REGENCY SKILLED NURSING AND THERAPY	Pottawatomie	96	0	0
THE SPRINGS SKILLED NURSING AND THERAPY	Muskogee	96	0	0
THE TIMBERS SKILLED NURSING AND THERAPY	Oklahoma	99	0	2
THE VILLAGES AT SOUTHERN HILLS	Tulsa			
THE WILSHIRE SKILLED NURSING AND THERAPY	Oklahoma	27	0	0
THE WOLFE LIVING CENTER AT SUMMIT RIDGE	Oklahoma	39*	0*	0*
THUNDER CARE AND REHABILITATION	Cleveland	78	0	0
TIDWELL LIVING CENTER	Latimer	33	0	0
TOWN OF VICI NURSING HOME	Dewey	38	0	0
TRINITY WOODS, INC.	Tulsa	58	0	0
TULSA NURSING CENTER	Tulsa	85	0	1
TUSCANY VILLAGE NURSING CENTER	Oklahoma	115	0	0
TUTTLE CARE CENTER	Grady	38	0	0
24TH PLACE	Cleveland	58	0	0

Provider Name	County	Current Census	Resident Cases	Staff Cases
UNIVERSITY PARK SKILLED NURSING AND THERAPY MEMORY	Cherokee	63	0	0
UNIVERSITY VILLAGE RETIREMENT COMMUNITY	Tulsa	69	0	0
VIAN NURSING & REHAB, LLC	Sequoyah	49*	0*	0*
VILLAGE HEALTH CARE CENTER	Tulsa	54*	0*	0*
WAGONER HEALTH & REHAB	Wagoner	37	0	0
WALNUT GROVE LIVING CENTER	Pittsburg	61	0	0
WARR ACRES NURSING CENTER	Oklahoma	41	0	2
WASHITA VALLEY LIVING CENTER	Garvin	42	4	5
WESTBROOK HEALTHCARE, INC	Jefferson	33	0	0
WESTERN SKILLED NURSING AND THERAPY	Harper	29	0	0
WESTHAVEN NURSING HOME	Payne	60	0	0
WEWOKA HEALTHCARE CENTER	Seminole	44	0	0
WHISPERING OAKS	Carter	*	0*	0*
WILDEWOOD SKILLED NURSING AND THERAPY	Oklahoma	59	0	0
WILKINS HEALTH & REHABILITATION COMMUNITY	Stephens	102	0	0
WILLOW CREEK HEALTH CARE	Logan	50	14	4
WILLOW HAVEN NURSING HOME	Kay	27	3	3
WILLOW PARK HEALTH CARE CENTER	Comanche	64	0	1
WILSON NURSING CENTER	Carter	25	0	0
WINDRIDGE NURSING AND REHABILITATION CENTER	Ottawa	32	0	0
WINDSOR HILLS NURSING CENTER	Oklahoma	60	0	0
WOODLANDS SKILLED NURSING AND THERAPY	Okmulgee	55	0	0
WOODVIEW HOME, INC.	Carter	36	0	0
WOODWARD SKILLED NURSING AND THERAPY	Woodward	51	0	1
YORK MANOR NURSING HOME	Muskogee	43	0	0
ZARROW POINTE	Tulsa	58	0	0

Source: Data from COVID-19 Nursing Home Data Week ending 7/3/2022 Notes: *Facility did not report data/had missing data for 1 or more weeks.

Additional data can be found at https://data.cms.gov/covid-19/covid-19-nursing-home-data

ACKNOWLEDGEMENT

The weekly report is made by possible through the efforts of county and city public health and healthcare professionals.

.....

NOTES

Every effort is made to ensure accuracy and the data is up-to-date for the time period reported.

DISCLAIMER

The purpose of publishing aggregated statistical COVID-19 data through the OSDH Dashboard, the Executive Order Report, and the Weekly Epidemiology and Surveillance Report is to support the needs of the general public in receiving important and necessary information regarding the state of the health and safety of the citizens of Oklahoma. These resources may be used only for statistical purposes and may not be used in any way that would determine the identity of any reported cases.