### **OKLAHOMA COVID-19 WEEKLY REPORT**

Weekly Epidemiology and Surveillance Report May 22-28, 2022



PURPOSE To provide up-to-date weekly epidemiological data on COVID-19 in Oklahoma.

## WEEKLY SUMMARY FOR MAY 22-28, 2022

Cases <sup>1</sup>	
Previously Reported Cases	1,048,017
New Cases week of May 22-28, 2022	2,417
Total Cumulative Cases	1,051,070
Deaths <sup>2</sup>	
Previously Reported Deaths	14,420
Newly Reported Deaths	17
Total Deaths	14,437

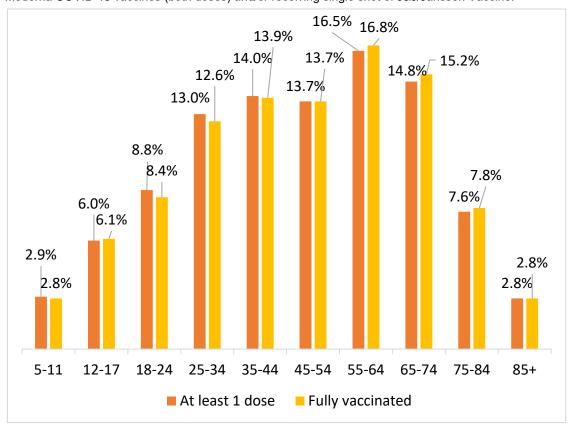
<sup>1.</sup> Weekly case total is based on the number of cases with a symptom onset/specimen collection date in the given time frame. The cumulative total includes new cases as well as older cases identified as a result of delayed reported. 2. Newly reported deaths had dates of death ranging from 2021 and May 2022 with the majority occurring in April 2022. Please refer to the graph on page 9 which shows when newly reported death occurred.

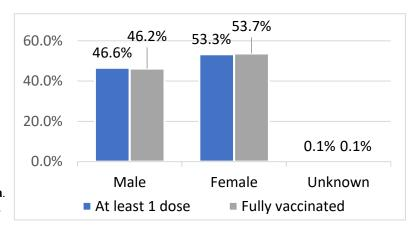
### COVID- 19 VACCINE DATA BY TOTAL AND KEY METRICS<sup>1</sup>

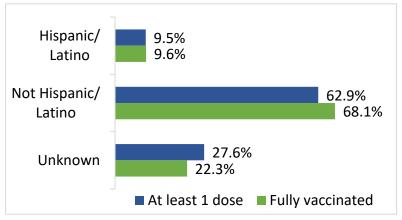
	May 25 – June 1	Total Number
Doses Administered	12,460	4,880,155
At least 1 dose <sup>2</sup>	1,871	2,230,770
Fully vaccinated <sup>3</sup>	1,764	1,892,901

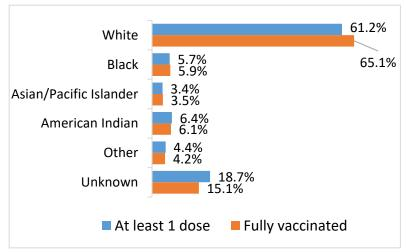
#### 1. Doses administered amount does not include doses administered by federal entities in Oklahoma.

- 2. At least one does refers to individuals (ages 5 years+) receiving Pfizer and Moderna COVID-19 vaccines and/or receiving single shot of J&J/Janssen Vaccine.
- 3. Fully vaccinated refers to individuals (ages 5 years+) fully vaccinated after receiving either Pfizer and/or Moderna COVID-19 vaccines (both doses) and/or receiving single shot of J&J/Janssen Vaccine.









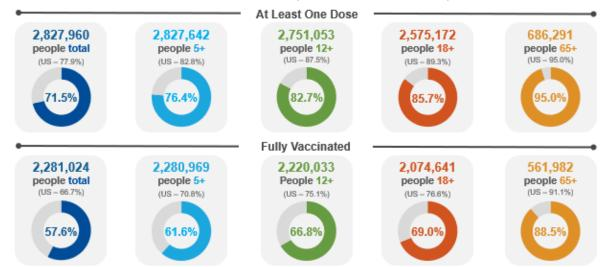
Source: COVID-19 Vaccination Reporting Specification Dataset Oklahoma State Immunization

Information System (OSIIS). Data reflect information entered as of 11:59PM 5/31/2022. Data does not include doses administered by federal entities in Oklahoma

## COVID-19 VACCINATIONS IN OKLAHOMA - FEDERAL AND STATE, AS OF MAY 24, 2022

	Count*	Adult Rate per 100K
Total Doses Administered	5,993,333	183,414
Additional doses (booster/3rd) Administered	864,905	N/A

<sup>\*</sup>Includes state and federal administered doses.



Percent of 5+ Population with At Least 1 Dose-Oklahoma Counties

County	At Least 1 Dose (%)	County	At Least 1 Dose (%)	County	At Least 1 Dose (%)	County	At Least 1 Dose (%)	County	At Least 1 Dose (%)
Adair	59.2%	Cotton	63.2%	Jackson	68.1%	McIntosh	65.7%	Roger Mills	44.6%
Alfalfa	53.7%	Craig	71.5%	Jefferson	53.3%	Murray	55.4%	Rogers	59.1%
Atoka	44.2%	Creek	54.8%	Johnston	54.2%	Muskogee	71.3%	Seminole	67.2%
Beaver	40.5%	Custer	61.5%	Kay	54.8%	Noble	78.4%	Sequoyah	57.4%
Beckham	51.1%	Delaware	57.8%	Kingfisher	58.9%	Nowata	62.2%	Stephens	61.1%
Blaine	58.0%	Dewey	30.5%	Kiowa	63.8%	Okfuskee	56.2%	Texas	60.0%
Bryan	56.1%	Ellis	42.7%	Latimer	42.0%	Oklahoma	89.6%	Tillman	63.3%
Caddo	82.0%	Garfield	64.1%	LeFlore	49.4%	Okmulgee	52.5%	Tulsa	82.8%
Canadian	78.2%	Garvin	58.5%	Lincoln	51.6%	Osage	44.7%	Wagoner	60.8%
Carter	58.7%	Grady	49.9%	Logan	45.1%	Ottawa	51.4%	Washington	60.9%
Cherokee	71.5%	Grant	52.8%	Love	55.6%	Pawnee	62.3%	Washita	49.5%
Choctaw	45.4%	Greer	44.8%	Major	60.1%	Payne	63.4%	Woods	51.8%
Cimarron	43.6%	Harmon	61.7%	Marshall	59.4%	Pittsburg	57.7%	Woodward	47.0%
Cleveland	75.8%	Harper	54.0%	Mayes	57.8%	Pontotoc	66.4%		
Coal	50.4%	Haskell	51.5%	McClain	61.9%	Pottawatomie	65.9%		
Comanche	80.7%	Hughes	57.5%	McCurtain	46.8%	Pushmataha	43.6%		

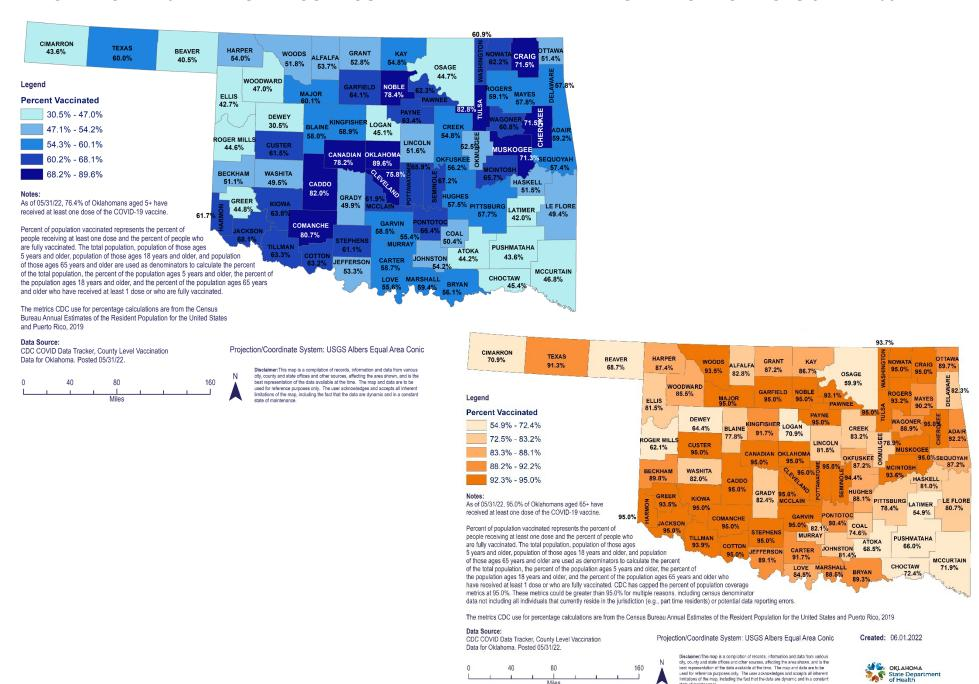
Source: CDC COVID Data Tracker - COVID-19 Vaccinations in the United States and COVID-19 Integrated County View. Posted: 5/31/2022

### STATE ADMINISTERED COVID- 19 VACCINATION DEMOGRAPHICS\*


		Total Population ≥5 years of age	People who received at least 1 dose	People who are fully vaccinated
Oklahoma		3,727,267	2,230,770 (59.9%)	1,892,901 (50.8%)
Gender				
	Male	1,841,326 (49.4%)	1,038,445 (56.4%)	873,615 (47.4%)
	Female	1,885,941 (50.6%)	1,189,264 (63.1%)	1,017,345 (53.9%)
	Unknown	·	3,054	1,938
Age group				
	5-11	376,571 (10.1%)	64,136 (17.0%)	52,149 (13.8%)
	12-17	323,433 (8.7%)	134,576 (41.6%)	116,061 (35.9%)
	18-24	381,974 (10.2%)	195,479 (51.2%)	159,716 (41.8%)
	25-34	545,036 (14.6%)	289,048 (53.0%)	238,208 (43.7%)
	35-44	505,948 (13.6%)	311,590 (61.6%)	262,638 (51.9%)
	45-54	451,176 (12.1%)	305,430 (67.7%)	260,208 (57.7%)
	55-64	489,970 (13.1%)	368,218 (75.2%)	317,073 (64.7%)
	65-74	380,547 (10.2%)	330,553 (86.9%)	287,317 (75.5%)
	75-84	197,625 (5.3%)	170,033 (86.0%)	147,215 (74.5%)
	85+	74,987 (2.0%)	61,570 (82.1%)	52,291 (69.7%)
Race				
	White	2,889,695 (77.5%)	1,366,189 (47.3%)	1,232,385 (42.6%)
	Black	330,151 (8.9%)	128,218 (38.8%)	111,972 (33.9%)
	Asian/PI	107,435 (2.9%)	76,713 (71.4%)	66,911 (62.3%)
	American Indian	399,986 (10.7%)	143,165 (35.8%)	116,323 (29.1%)
	Other	-	99,197	80,284
	Unknown	-	417,281	285,023
Ethnicity				
	Hispanic or Latino	403,212 (10.8%)	212,323 (52.7%)	182,276 (45.2%)
	Not Hispanic or Latino	3,324,055 (89.2%)	1,402,493 (42.2%)	1,289,020 (38.8%)
	Unknown	-	615,947	421,602

Note: Fully vaccinated refers to individuals (ages 5 years+) completing series after receiving either Pfizer and/or Moderna COVID-19 vaccines (both doses) and/or receiving single shot of J&J/Janssen Vaccine. Data Source: 1. Vintage 2020 bridged-race postcensal population estimates files contain estimates of the resident population of the United States as of April 1, 2010 - July 1, 2020 (based on the 2010 census). Released by the National Center for Health Statistics (NCHS) 2. Vaccination Reporting Specification (CVRS) Dataset - Oklahoma State Immunization Information System (OSIIS); Data reflect information entered as of 11:59PM 5/31/2022. \*Data does not include doses administered by federal entities in Oklahoma.

#### OKLAHOMA COVID-19 AT LEAST 1 DOSE COUNTY LEVEL VACCINE ADMINISTRATION FOR AGES 5+ AND 65+

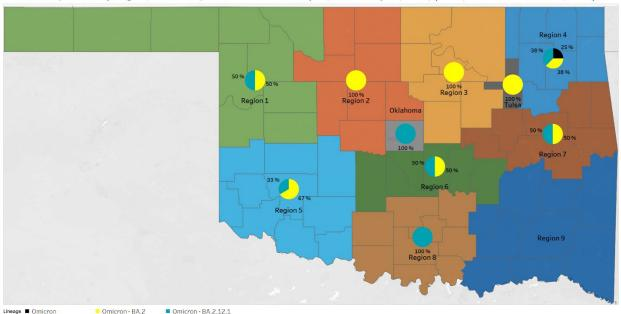


#### OKLAHOMA COVID-19 FULLY VACCINATED COUNTY LEVEL VACCINE ADMINISTRATION FOR AGES 5+ AND 65+

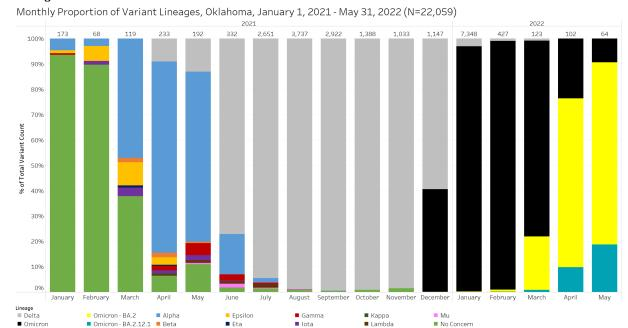


## **COVID-19 VARIANT STRAINS SEQUENCED\***

Variant Proportions by Region, Dates of Specimen Collection: May 10, 2022 - May 19, 2022, (N=25; Omicron - BA.2 n=14, 56%):



\*No results for sequenced specimens collected between 5/10-5/19 were available at the time of this report for Region 9.



Note: Data presented represent samples sequenced by the Oklahoma Public Health Lab (PHL) or other Reference Labs that reported the results to the OSDH. The PHL sequences all samples which are received and that meet necessary sample collection and specimen quality requirements. As additional samples are sequenced, these percentages may change.

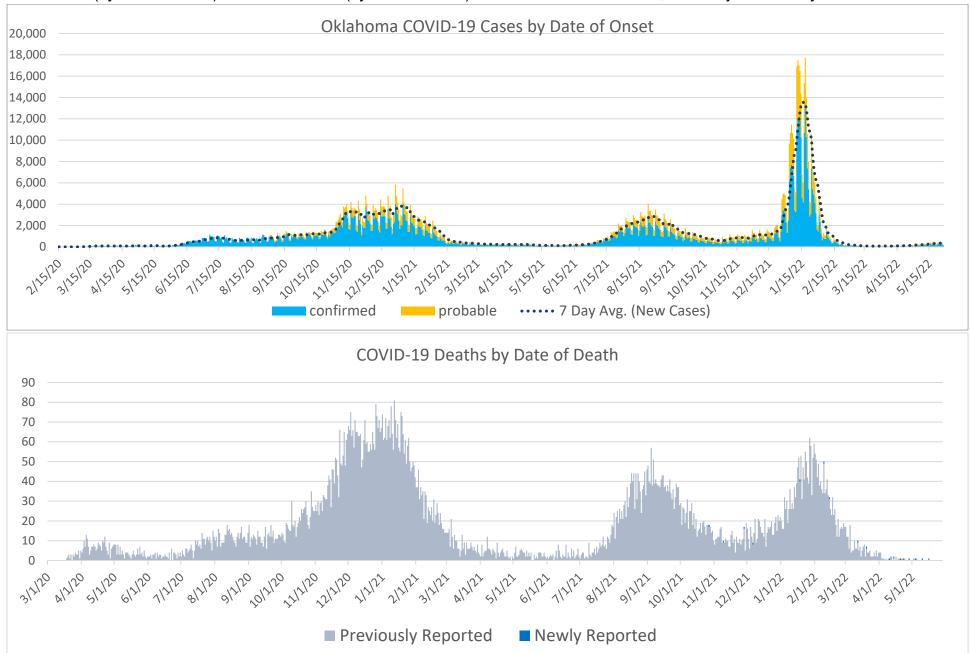
## DISTRIBUTION OF RECENT COVID-19 HOSPITAL ADMISSIONS BY VACCINATION STATUS AND AGE GROUP AS OF MAY 31, 2022\*

AGE GROOF AG G	,	Hospital Admissions	Percentage within	Percentage of
Vaccination Status	Age Group	in the last 30 days***	Vaccination Status Category	Total Hospitalizations
Non-Vaccinated	Under 1- 4	2	4.7%	1.6%
	5-17	0	0.0%	0.0%
	18-35	5	11.6%	4.0%
	36-49	7	16.3%	5.6%
	50-64	6	14.0%	4.8%
	65+	21	48.8%	16.7%
	Unknown	2	4.7%	1.6%
	Total	43	100.0%	34.1%
Fully Vaccinated*	5-17	0	0.0%	0.0%
	18-35	0	0.0%	0.0%
	36-49	4	5.6%	3.2%
	50-64	0	0.0%	0.0%
	65+	19	26.4%	15.1%
	Unknown	49	68.1%	38.9%
	Total	72	100.0%	57.1%
Partially Vaccinated**	5-17	0	0.0%	0.0%
	18-35	0	0.0%	0.0%
	36-49	0	0.0%	0.0%
	50-64	0	0.0%	0.0%
	65+	11	100.0%	8.7%
	Unknown	0	0.0%	0.0%
	Total	11	100.0%	8.7%
Total Hospitalizations			126	

<sup>\*</sup>Data are preliminary and subject to change as more information is gathered, reviewed and quality assurance procedures are applied. The information presented in the table above (hospital admissions by vaccination status) will be limited to cases reported two (2) weeks prior allowing for additional review and quality assurance checks to be applied. \*Fully Vaccinated Vaccine breakthrough cases are defined as an individual with a COVID-19 positive laboratory results (PCR/Antigen) and documentation of COVID-19 vaccination that meets the definition of fully vaccinated. (Individuals are considered fully vaccinated ≥2 weeks after receiving the last dose in the COVID-19 vaccine series.) \*\*Partially Vaccinated Vaccine breakthrough cases is defined as an individual with a COVID-19 the first dose in a 2-dose COVID-19 vaccine series.) \*\*\*Numbers based on hospital admission date within the past 30 days as reported in the OSDH PHIDDO system.

### **CASES AND DEATHS**

New cases (by date of onset) and new deaths (by date of death) of COVID-19 in Oklahoma, February 2020 - May 2022



Please note the different axes for new cases (top—from 0 to 20,000 for new cases) and new deaths (bottom—from 0 to 90 for new deaths).

## **DEMOGRAPHIC INFORMATION FOR 2022 CASES AS OF JUNE 1, 2022**

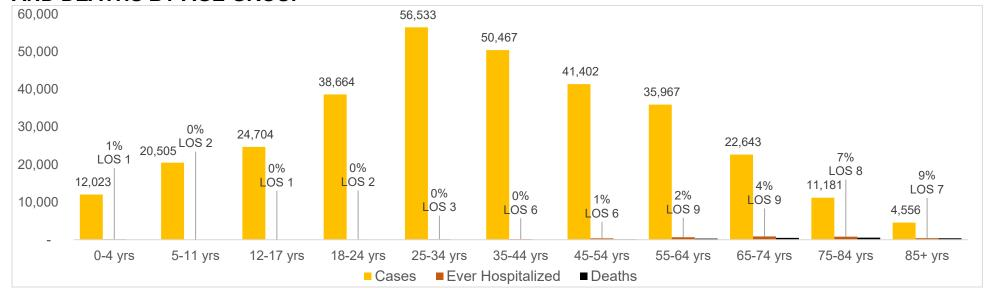
	Case			aths	2022	2022	
	count	(%) <sup>1</sup>	cour	nt (%) <sup>1</sup>	Incidence Rate <sup>2</sup>	Mortality Rate <sup>2</sup>	
Oklahoma	318,7	25	1,	880	8,006.6	47.2	
Gender							
Male	140,945	(44.2)	1,055	(56.1)	7,150.3	53.5	
Female	177,780	(55.8)	825	(43.9)	8,846.5	41.1	
Unknown	0	(0.0)	0	(0.0)			
Age group							
Under 1- 4	12,023	(3.8)	1	(0.1)	4,742.5	0.4	
5-11	20,505	(6.4)	1	(0.1)	5,445.2	0.3	
12-17	24,704	(7.8)	0	(0.0)	7,638.1	0.0	
18-24	38,664	(12.1)	4	(0.2)	10,122.2	1.0	
25-34	56,533	(17.7)	13	(0.7)	10,372.3	2.4	
35-44	50,467	(15.8)	46	(2.4)	9,974.7	9.1	
45-54	41,402	(13.0)	109	(5.8)	9,176.5	24.2	
55-64	35,967	(11.3)	290	(15.4)	7,340.7	59.2	
65-74	22,643	(7.1)	487	(25.9)	5,950.1	128.0	
75-84	11,181	(3.5)	544	(28.9)	5,657.7	275.3	
85+	4,556	(1.4)	385	(20.5)	6,075.7	513.4	
Unknown	80	(0.0)	0	(0.0)	·		
Race		• •					
American Indian or Alaska Native	35,728	(11.2)	95	(5.1)	9,349.1	24.9	
Asian or Pacific Islander	4,202	(1.3)	11	(0.6)	3,993.6	10.5	
Black or African American	17,608	(5.5)	92	(4.9)	5,676.2	29.7	
At Least 2 or More Races	1,021	(0.3)	1	(0.1)	396.6	0.4	
White	147,311	(46.2)	1,093	(58.1)	5,034.9	37.4	
Unknown/Other	112,855	(35.4)	588	(31.3)	·		
Ethnicity							
Hispanic or Latino	18,756	(5.9)	40	(2.1)	4,145.1	8.8	
Not Hispanic or Latino	162,507	(51.0)	982	(52.2)	4,605.8	27.8	
Unknown/Other	137,462	(43.1)	858	(45.6)	•		

<sup>1.</sup> Percentages may not add up to 100 due to rounding. 2. Rate per 100,000 population based on 2020 Census Population data.

## NEW CASES, HOSPITALIZATIONS, AND DEATHS BY AGE GROUP FOR WEEK OF MAY 22-28

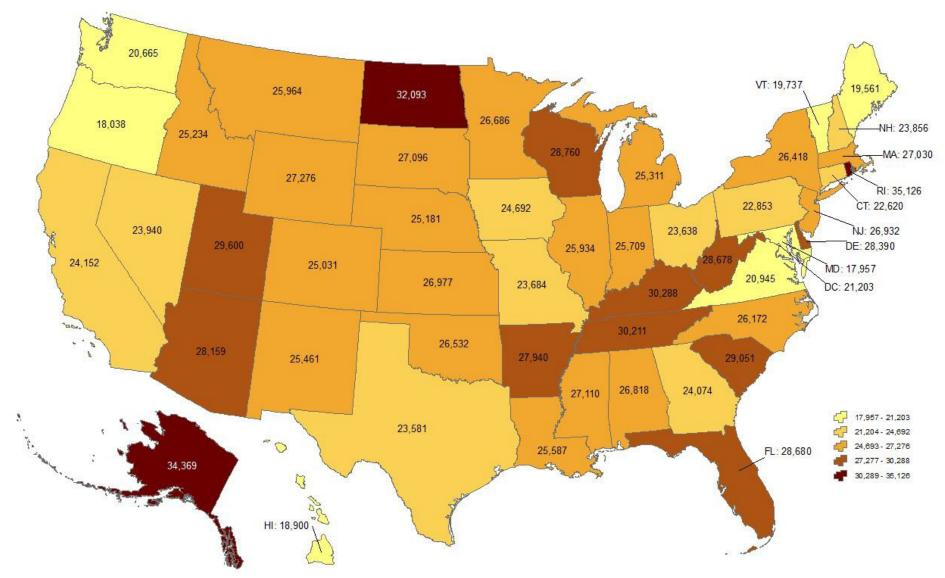
Age group	Percentage of Population Fully Vaccinated	New Cases (%)	New Hospitalizations Reported (%)	New Deaths Confirmed
Under 1- 4	-	91 (3.8%)	3 (12.5%)	0 (0.0%)
5-11	13.8%	74 (3.1%)	0 (0.0%)	0 (0.0%)
12-17	35.9%	59 (2.4%)	0 (0.0%)	0 (0.0%)
18-24	41.8%	258 (10.7%)	1 (4.2%)	1 (5.9%)
25-34	43.7%	413 (17.1%)	1 (4.2%)	0 (0.0%)
35-44	51.9%	378 (15.6%)	-3	0 (0.0%)
45-54	57.7%	340 (14.1%)	2 (8.3%)	0 (0.0%)
55-64	64.7%	341 (14.1%)	-6	1 (5.9%)
65-74	75.5%	283 (11.7%)	5 (20.8%)	3 (17.6%)
75-84	74.5%	136 (5.6%)	7 (29.2%)	-1
85+	69.7%	44 (1.8%)	14 (58.3%)	13 (76.5%)
Unknown	-	0 (0.0%)	0 (0.0%)	0 (0.0%)

## 2022 CASES, PERCENT HOSPITALIZED, AVERAGE LENGTH OF STAY (JAN-FEB 2022 CASES) AND DEATHS BY AGE GROUP



# OKLAHOMA IN COMPARISON Cumulative incidence of reported COVID-19 cases

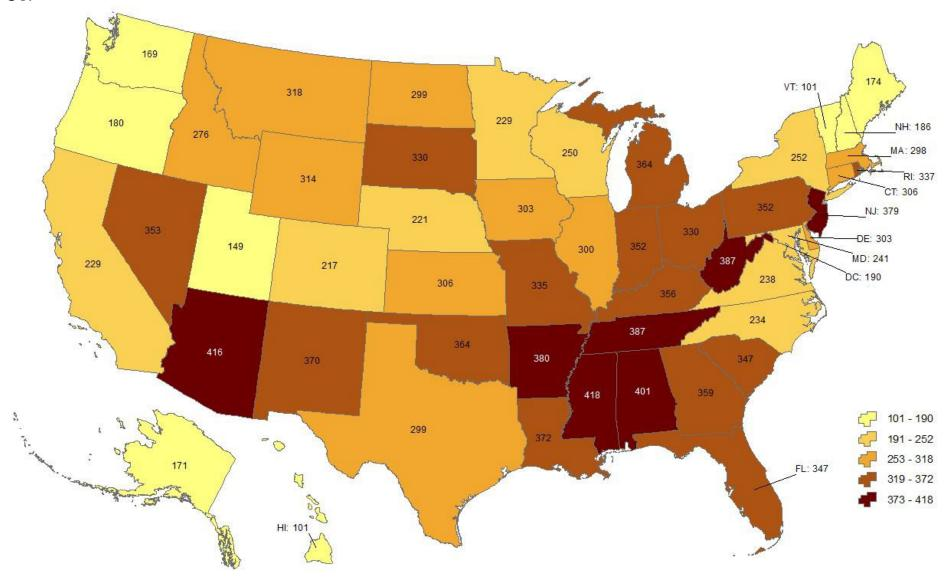
Oklahoma ranks **22** (out of all States and DC) in the cumulative incidence (per 100,000 persons) of reported COVID-19 cases in the US.



Data from CDC. Available at <a href="https://www.cdc.gov/covid-data-tracker/index.html">https://www.cdc.gov/covid-data-tracker/index.html</a> Data as of May 31, 2022

## **Cumulative death rate of reported COVID-19 cases**

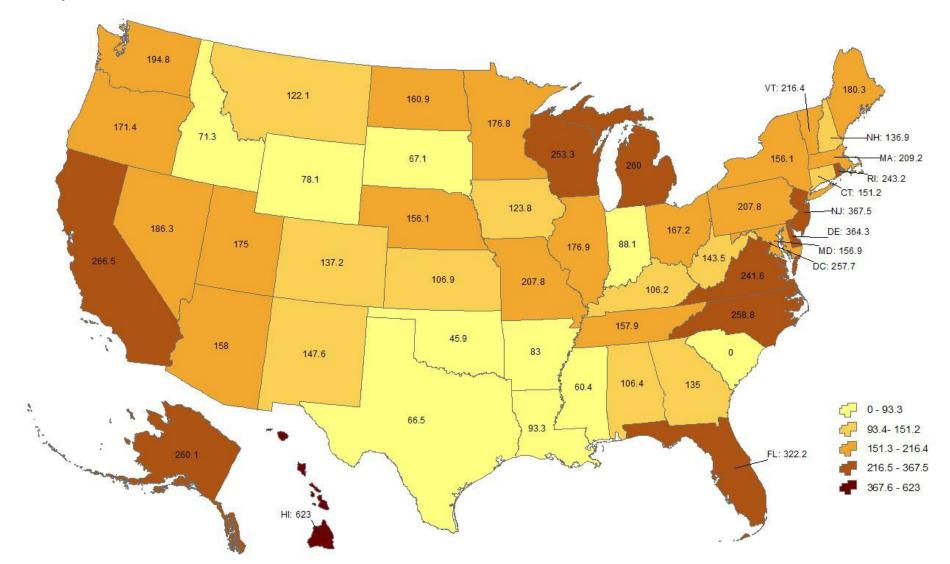
Oklahoma ranks 10 (out of all States and DC) in the cumulative death rate (per 100,000 persons) of reported COVID-19 cases in the US.



Data from CDC. Available at <a href="https://www.cdc.gov/covid-data-tracker/index.html">https://www.cdc.gov/covid-data-tracker/index.html</a> Data as of May 31, 2022

## Cumulative incidence of reported COVID-19 cases in last 7 days

Oklahoma ranks **50** (out of all States and DC) in the cumulative incidence (per 100,000 persons) of reported COVID-19 cases in the last 7 days.

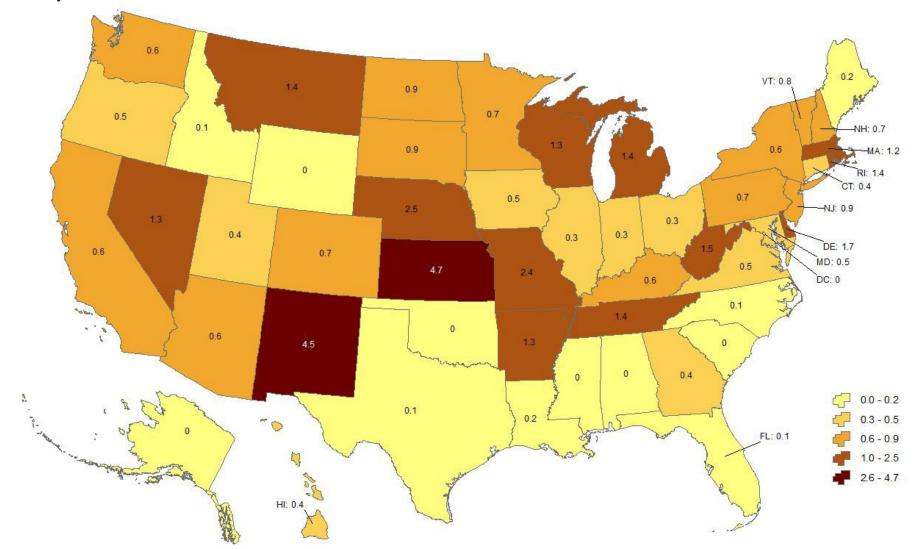


Data from CDC. Available at <a href="https://www.cdc.gov/covid-data-tracker/index.html">https://www.cdc.gov/covid-data-tracker/index.html</a> Data as of May 31, 2022

NOTE: Totals per 100,000 people in the last 7 days are calculated as the 7-day moving average of new cases or deaths (May 24, 2022 + 6 preceding days divided by 7) per 100,000 people using the U.S. Census Bureau, 2019.

## Cumulative death rate of reported COVID-19 cases in last 7 days

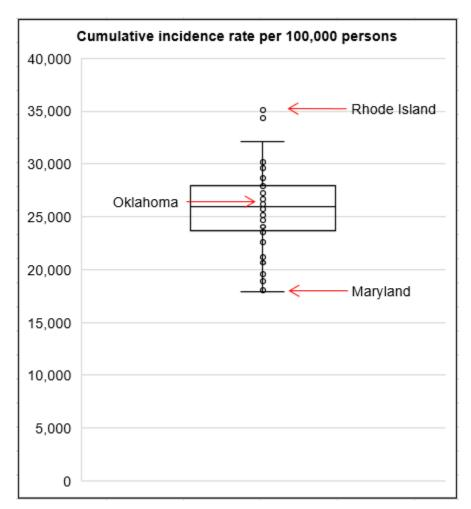
Oklahoma ranks 49 (out of all States and DC) in the cumulative death rate (per 100,000 persons) of reported COVID-19 cases in the last 7 days.

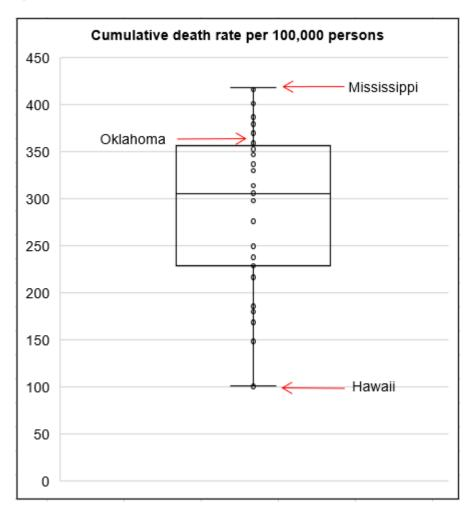


Data from CDC. Available at <a href="https://www.cdc.gov/covid-data-tracker/index.html">https://www.cdc.gov/covid-data-tracker/index.html</a>: Data as of May 31, 2022

NOTE: Totals per 100,000 people in the last 7 days are calculated as the 7-day moving average of new cases or deaths (May 24, 2022 + 6 preceding days divided by 7) per 100,000 people using the U.S. Census Bureau, 2019.

## Cumulative incidence and cumulative death rate of reported COVID-19 cases





**Interpretation**: Oklahoma has cumulative incidence rate that is **below the 75**<sup>th</sup> **percentile** of the US and cumulative death rate that is **above the 75**<sup>th</sup> **percentile** for the US.

Data from CDC. Available at <a href="https://www.cdc.gov/covid-data-tracker/index.html">https://www.cdc.gov/covid-data-tracker/index.html</a> Data as of May 31, 2022

.....

### **OKLAHOMA EXCESS DEATH ANALYSIS\***

- indicates observed count above threshold
   Predicted number of deaths from all causes
   average expected number of deaths
- upper bound threshold for excess deaths

### Weekly number of deaths (from all causes)

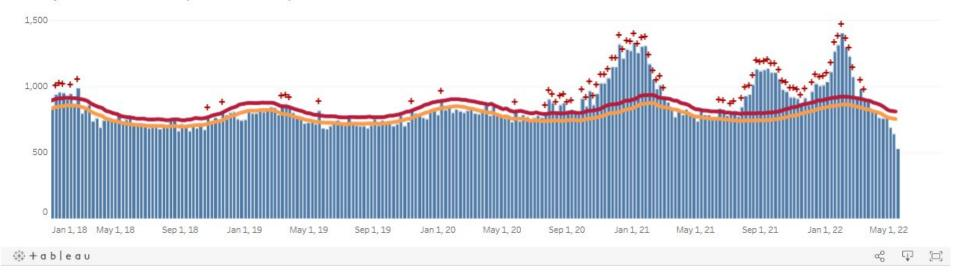


Figure notes: Contains data up to the week-ending date of May 14, 2022. Data in recent weeks are incomplete. Only 60% of the death records are submitted to NCHS within 10 days of the date of death, and completeness varies by jurisdiction.

Source: CDC, National Center for Health Statistics, <a href="https://www.cdc.gov/nchs/nvss/vsrr/covid19/excess\_deaths.htm#dashboard">https://www.cdc.gov/nchs/nvss/vsrr/covid19/excess\_deaths.htm#dashboard</a>, May 25, 2022 10:45 AM \*At the time of this report, the CDC had not yet updated this graph.

## COVID-19 LONG TERM CARE FACILITY CASES, Week Ending 5/15/22

Provider Name	County	Current Census	Resident Cases	Staff Cases
ACCEL AT CRYSTAL PARK	Oklahoma			
ADA CARE CENTER	Pontotoc	43	0	0
AMBASSADOR MANOR NURSING CENTER	Tulsa	103	0	0
ANADARKO NURSING & REHAB	Caddo	65	0	0
ANTLERS MANOR	Pushmataha	32	0	0
ARBOR VILLAGE	Creek	58	0	0
ARTESIAN HOME	Murray	38	0	0
ASCENSION LIVING VIA CHRISTI VILLAGE PONCA CITY	Kay	55	0	0
ASPEN HEALTH AND REHAB	Tulsa	83	0	0
ATOKA MANOR	Atoka	34*	0*	0*
AYERS NURSING HOME	Kiowa	*	*	*
BALLARD NURSING CENTER	Pontotoc	44	0	0
BAPTIST VILLAGE OF HUGO	Choctaw	51	0	0
BAPTIST VILLAGE OF OKLAHOMA CITY	Oklahoma	86	0	0
BAPTIST VILLAGE OF OWASSO	Tulsa	61	0	0
BARNSDALL NURSING HOME	Osage	27	0	0
BARTLESVILLE HEALTH AND REHABILITATION COMMUNITY	Washington	67	0	0
BEACON RIDGE	Creek	54	0	0
BEADLES NURSING HOME	Woods	50	0	0
BEARE MANOR	Pittsburg	30	0	0
BEAVER COUNTY NURSING HOME	Beaver	39	0	0
BELL AVENUE NURSING CENTER	Beckham	43	0	0
BELLEVUE HEALTH & REHABILITATION CENTER	Oklahoma	143	1	1
BETTY ANN NURSING CENTER	Delaware	53	0	0
BINGER NURSING AND REHABILITATION	Caddo	38	0	0
BLUE RIVER HEALTHCARE, INC	Johnston	43	0	0
BOYCE MANOR NURSING HOME	Hughes	44	0	0
BRADFORD VILLAGE HEALTHCARE CENTER	Oklahoma	88	0	0
BRENTWOOD EXTENDED CARE & REHAB	Muskogee	53	0	0
BROADWAY LIVING CENTER	Cleveland	82	0	0
BROADWAY MANOR NURSING HOME	Muskogee	63	0	0
BROKEN ARROW NURSING HOME, INC	Tulsa	61	0	0
BROKEN BOW NURSING HOME	McCurtain	51*	0*	0*
BROOKSIDE NURSING CENTER	Marshall	53	0	0
BROOKWOOD SKILLED NURSING AND THERAPY	Oklahoma	99	0	0
BURFORD MANOR	Murray	48	0	0
CALERA MANOR	Bryan	69	0	0

Provider Name	County	Current Census	Resident Cases	Staff Cases
CALLAWAY NURSING HOME	Murray	45	0	0
CAPITOL HILL SKILLED NURSING AND THERAPY	Oklahoma	47	0	0
CARNEGIE NURSING HOME, INC.	Caddo	26	0	0
CEARU MEDICAL RESORT	Tulsa	42	0	0
CEDAR CREST MANOR	Comanche	67	0	1
CEDARCREST CARE CENTER	Tulsa	57	0	0
CHANDLER THERAPY & LIVING CENTER LLC	Lincoln	36	0	0
CHECOTAH NURSING CENTER	McIntosh	33	0	0
CHEROKEE COUNTY NURSING CENTER	Cherokee	101	0	0
CHICKASHA NURSING CENTER, INC	Grady	33	0	0
CHOCTAW NATION NURSING HOME	Pushmataha	26	0	0
CIMARRON NURSING CENTER	Kingfisher	56	0	0
CIMARRON POINTE CARE CENTER	Creek	35	0	0
CLAREMORE SKILLED NURSING AND THERAPY	Rogers	71	0	0
CLEVELAND MANOR NURSING HOME	Pawnee	47	0	0
CLINTON THERAPY & LIVING CENTER	Custer	35	0	0
COLONIAL MANOR II	Harmon	37	0	0
COLONIAL MANOR NURSING HOME, INC	Tulsa	46	0	0
COLONIAL PARK MANOR	Okfuskee	69	0	0
COLONIAL TERRACE CARE CENTER	Mayes	52	0	0
COMMUNITY HEALTH CARE OF GORE	Sequoyah	45	0	0
COMMUNITY HEALTH CENTER	Grant	38	0	0
CORDELL CHRISTIAN HOME	Washita	39	0	0
CORN HERITAGE VILLAGE AND REHAB	Washita	72	0	0
CORN HERITAGE VILLAGE AND REHAB OF WEATHERFORD	Custer	63	0	0
COTTONWOOD CREEK SKILLED NURSING & THERAPY	Grady	64	0	0
COUNTRY CLUB CARE NURSING AND REHABILITATION	Stephens	55	0	0
COUNTRYSIDE ESTATES	Muskogee	68	0	0
COVENANT LIVING AT INVERNESS	Creek	22	0	0
COWETA MANOR NURSING HOME	Wagoner	65	0	0
CROSS TIMBERS NURSING AND REHABILITATION	Oklahoma	83	0	0
DR W F & MADA DUNAWAY MANOR	Texas	41	0	0
DRUMRIGHT NURSING HOME	Creek	39	0	0
EASTGATE VILLAGE RETIREMENT CENTER	Muskogee	65	0	0
EASTWOOD MANOR	Ottawa	39	0	0
EDMOND HEALTH CARE CENTER	Oklahoma	82	0	0
EL RENO POST-ACUTE REHABILITATION CENTER	Canadian	36	0	0
ELK CITY NURSING AND REHABILITATION CENTER	Beckham	52	0	0
ELK CROSSING	Stephens	78	0	0

Provider Name	County	Current Census	Resident Cases	Staff Cases
ELMBROOK HOME	Carter	65	0	0
ELMWOOD MANOR NURSING HOME	Seminole	37	0	0
EMERALD CARE CENTER CLAREMORE	Rogers	105	0	0
EMERALD CARE CENTER MIDWEST	Oklahoma			
EMERALD CARE CENTER SOUTHWEST LLC	Oklahoma	49*	0*	0*
EMERALD CARE CENTER TULSA	Tulsa	60	0	0
ENGLISH VILLAGE SKILLED NURSING AND THERAPY	Jackson	61	0	0
ENID SENIOR CARE	Garfield	59	0	0
EPWORTH VILLA HEALTH SERVICES	Oklahoma	64	2	0
EUFAULA MANOR NURSING AND REHABILITATION CENTER	McIntosh	53	0	0
FAIRFAX MANOR	Osage	23	0	0
FAIRMONT SKILLED NURSING AND THERAPY	Oklahoma	92	0	0
FAIRVIEW FELLOWSHIP HOME FOR SENIOR CITIZENS, INC	Major	56	0	0
FAMILY CARE CENTER OF KINGSTON	Marshall			
FIRST SHAMROCK CARE CENTER	Kingfisher	41	0	0
FOREST HILLS CARE AND REHABILITATION CENTER	Tulsa	96*	0*	0*
FORREST MANOR NURSING CENTER	Washington	59	0	0
FORT GIBSON NURSING HOME	Muskogee	38	0	0
FOUNTAIN VIEW MANOR, INC	Okmulgee	74	0	0
FOUR SEASONS REHABILITATION & CARE	Bryan	53	0	0
FRANCISCAN VILLA	Tulsa	78	1	0
GARLAND ROAD NURSING & REHAB CENTER	Garfield	97	0	0
GLENHAVEN RETIREMENT VILLAGE	Grady	46	0	0
GLENWOOD SKILLED NURSING AND THERAPY	Tulsa	72	0	0
GOLDEN AGE NURSING HOME OF GUTHRIE, LLC	Logan	102	0	0
GOLDEN OAKS VILLAGE	Garfield	67	0	0
GRACE SKILLED AND NURSING THERAPY NORMAN	Cleveland	99	0	0
GRACE SKILLED NURSING AND THERAPY JENKS	Tulsa	113	0	0
GRACEWOOD HEALTH & REHAB	Tulsa	57	0	0
GRAN GRANS PLACE	Canadian	30	0	0
GRAND LAKE VILLA	Delaware	58*	0*	0*
GREEN COUNTRY CARE CENTER	Tulsa	79	0	0
GREENBRIER NURSING HOME	Garfield	100	0	0
GREGSTON NURSING HOME, INC.	Stephens	63	0	0
GROVE NURSING CENTER	Delaware	42	0	0
HARRAH NURSING CENTER	Oklahoma	63	0	0
HASKELL CARE CENTER	Muskogee	41	0	0
HASKELL COUNTY NURSING CENTER, INC	Haskell	47	0	0
HEARTSWORTH CENTER FOR NURSING & REHABILITATION	Craig	70	0	0

Provider Name	County	<b>Current Census</b>	Resident Cases	Staff Cases
HEAVENER NURSING & REHAB	Le Flore	66	0	0
HENNESSEY NURSING & REHAB	Kingfisher	31	0	0
HENRYETTA COMMUNITY SKILLED HEALTHCARE & REHAB	Okmulgee	23	0	0
HENSLEY NURSING & REHAB	Beckham	34	0	0
HERITAGE AT BRANDON PLACE HEALTH & REHABILITATION	Oklahoma	67	0	0
HERITAGE HILLS LIVING & REHABILITATION CENTER	Pittsburg	57	0	0
HERITAGE MANOR	Oklahoma	51	0	0
HERITAGE PARK	Oklahoma	50	0	0
HERITAGE SKILLED NURSING AND THERAPY	Pottawatomie	65	0	0
HERITAGE VILLA NURSING CENTER	Washington	63	0	0
HERITAGE VILLAGE NURSING HOME	Hughes	63	0	0
HIGHER CALL NURSING CENTER	Ottawa	*	*	*
HIGHLAND PARK HEALTH CARE	Okmulgee	60	0	0
HILL NURSING HOME, INC.	McCurtain	34	0	0
HILLCREST MANOR NURSING CENTER	Kay	43	0	0
HOBART NURSING & REHAB	Kiowa	30	0	0
HOLIDAY HEIGHTS HEALTHCARE	Cleveland	39	0	0
HOMESTEAD OF HUGO	Choctaw	47	0	0
IGNITE MEDICAL RESORT ADAMS PARC	Washington	46	0	0
IGNITE MEDICAL RESORT NORMAN, LLC	Cleveland	38*	0*	0*
IGNITE MEDICAL RESORT OKC, LLC	Oklahoma	68	0	0
JAN FRANCES CARE CENTER	Pontotoc	48	0	0
KINGWOOD SKILLED NURSING AND THERAPY	Oklahoma	55	0	0
LAKE COUNTRY NURSING CENTER	Love	54	0	1
LAKELAND MANOR, INC	Carter	40	8	2
LAKEVIEW NURSING & REHAB	McIntosh	50	0	0
LANDMARK OF MIDWEST CITY REHABILITATION AND NURSIN	Oklahoma	61	0	0
LANE NURSING & VENTILATOR CARE	Rogers	37	0	0
LATIMER NURSING HOME	Latimer	27	0	0
LEISURE VILLAGE HEALTH CARE CENTER	Tulsa	78*	0*	0*
LEXINGTON NURSING HOME, INC.	Cleveland	46	0	0
LINDSAY NURSING & REHAB	Garvin	37	0	0
LINWOOD VILLAGE NURSING & RETIREMENT APTS	Payne	39	0	0
MAGNOLIA CREEK SKILLED NURSING AND THERAPY	Jackson	82	0	0
MANGUM SKILLED NURSING AND THERAPY	Greer	34	0	0
MAPLE HEALTHCARE AND REHAB	Ottawa	15	0	0
MAPLE LAWN NURSING AND REHABILITATION	Blaine	36	0	0
MAPLEWOOD CARE CENTER	Tulsa	111*	0*	0*
MARLOW NURSING & REHAB	Stephens	23	0	0

Provider Name	County	Current Census	Resident Cases	Staff Cases
MCALESTER NURSING & REHAB	Pittsburg	42	0	0
MCLOUD NURSING CENTER	Pottawatomie	41	0	0
MCMAHON-TOMLINSON NURSING CENTER	Comanche	81	0	2
MEADOWBROOK NURSING CENTER	Mayes	29	0	0
MEADOWLAKE ESTATES	Cleveland	108	0	0
MEDICAL PARK WEST REHABILITATION & SKILLED CARE	Cleveland	83	0	0
MEDICALODGES DEWEY	Washington	36	0	0
MEEKER NURSING CENTER	Lincoln	37*	0*	0*
MEMORIAL HEIGHTS NURSING CENTER	McCurtain	51	0	0
MEMORIAL NURSING CENTER	Tillman	20	0	0
MEMORY CARE CENTER AT EMERALD	Rogers	54*	0*	0*
MERIDIAN NURSING HOME	Stephens	35	0	0
MIAMI NURSING CENTER, LLC	Ottawa	58*	0*	0*
MID-DEL SKILLED NURSING AND THERAPY	Oklahoma	39	0	0
MITCHELL MANOR	Pittsburg	67	0	0
MONROE MANOR	Delaware	43*	0*	0*
MONTEREAU, INC	Tulsa	70	0	1
MONTEVISTA REHABILITATION AND SKILLED CARE	Comanche	90	0	0
MOORELAND HERITAGE MANOR	Woodward	29	0	0
MUSCOGEE (CREEK) NATION SKILLED NURSING FACILITY	Okmulgee	5*	0*	0*
MUSKOGEE NURSING CENTER	Muskogee	33	0	0
NEW HOPE RETIREMENT & CARE CENTER	Pittsburg	47	0	0
NOBLE HEALTH CARE CENTER	Cleveland	86	0	0
NORTH COUNTY CENTER FOR NURSING AND REHABILITATION	Tulsa	35	0	0
NORTH WINDS LIVING CENTER	Oklahoma	24	0	0
NORTHWEST NURSING CENTER	Oklahoma	59	0	0
NOWATA NURSING CENTER	Nowata	32	0	0
OAK HILLS LIVING CENTER	Oklahoma	97	0	0
OAKRIDGE NURSING CENTER	Bryan	54	0	0
OK VETERANS CENTER, TALIHINA	Latimer	*	*	*
OKEMAH CARE CENTER	Okfuskee	43	0	0
OKLAHOMA MEMORY CARE INSTITUTE	Tulsa	17	0	0
OSAGE NURSING HOME, LLC	Nowata	28	0	0
PARC PLACE MEDICAL RESORT	Oklahoma	11	0	0
PARK PLACE HEALTHCARE AND REHAB	Oklahoma	15	0	0
PARKHILL NORTH NURSING HOME	Mayes	38	0	0
PARKLAND MANOR LIVING CENTER	Lincoln	23	0	0
PAULS VALLEY CARE CENTER	Garvin	24	0	0
PERRY GREEN VALLEY NURSING CENTER, LLC	Noble	47	0	0

Provider Name	County	Current Census	Resident Cases	Staff Cases
PLEASANT VALLEY HEALTH CARE CENTER	Muskogee	69	0	0
POCOLA HEALTH AND REHAB	Le Flore	40	0	0
PONCA CITY NURSING & REHABILITATION CENTER	Kay	68	0	0
PURCELL CARE CENTER	McClain	30*	0*	0*
QUAIL RIDGE LIVING CENTER, INC	Delaware	77	0	0
RAINBOW HEALTH CARE COMMUNITY AND RAINBOW ASSISTED	Creek	72	0	0
RAINBOW TERRACE CARE CENTER	Okfuskee	34	0	0
RANCH TERRACE NURSING HOME	Creek	41	0	0
RANCHWOOD NURSING CENTER	Canadian	116	0	0
RIVER OAKS SKILLED NURSING AND THERAPY	Canadian	68	0	0
RIVER VALLEY SKILLED NURSING AND THERAPY	Custer	62	0	0
RIVERSIDE HEALTH SERVICES	Le Flore	35	0	0
ROLLING HILLS CARE CENTER	Rogers	49	0	0
RUTH WILSON HURLEY MANOR	Coal	39	0	0
SAINT SIMEONS EPISCOPAL HOME	Tulsa		0	0
SAND SPRINGS NURSING AND REHABILITATION	Tulsa	48	0	0
SEILING NURSING CENTER	Dewey	24	0	0
SEMINOLE CARE AND REHABILITATION CENTER	Seminole	85	0	0
SEMINOLE PIONEER NURSING HOME	Seminole	*	0*	0*
SENIOR SUITES HEALTHCARE	Tulsa	80*	0*	0*
SENIOR VILLAGE HEALTHCARE	McClain	39	0	0
SEQUOYAH EAST NURSING CENTER, LLC	Sequoyah	48	0	0
SEQUOYAH MANOR, LLC	Sequoyah	62	0	0
SEQUOYAH POINTE LIVING CENTER	Tulsa	46	0	0
SEQUOYAH POINTE SKILLED NURSING AND THERAPY	Cherokee	50	0	0
SHADY REST CARE CENTER	Mayes	35	0	0
SHANOAN SPRINGS NURSING AND REHABILITATION	Grady	50	0	0
SHARE MEDICAL CENTER	Woods	34	0	0
SHATTUCK NURSING CENTER	Ellis	38	4	2
SHAWN MANOR NURSING HOME	Kay	31	0	0
SHAWNEE CARE CENTER	Pottawatomie	56	0	0
SHAWNEE COLONIAL ESTATES NURSING HOME	Pottawatomie	76	0	0
SHERWOOD MANOR NURSING HOME	Tulsa	68	0	0
SIENNA EXTENDED CARE & REHAB	Oklahoma	77	0	0
SKIATOOK NURSING HOME,LLC	Osage	37	0	0
SOUTH PARK EAST	Oklahoma	28	0	0
SOUTH POINTE REHABILITATION AND CARE CENTER	Oklahoma	150	0	0
SOUTHBROOK HEALTHCARE, INC	Carter	40	0	0
SOUTHERN HILLS REHABILITATION CENTER	Tulsa	63	0	0

Provider Name	County	Current Census	Resident Cases	Staff Cases
SOUTHERN OAKS CARE CENTER	Pawnee	34	0	0
SOUTHERN POINTE LIVING CENTER	Bryan	43	0	0
SPANISH COVE HOUSING AUTHORITY	Canadian	39	0	0
SPIRO NURSING HOME, INC.	Le Flore	57	0	0
ST. ANN'S SKILLED NURSING AND THERAPY	Oklahoma	97	0	0
STILLWATER CREEK SKILLED NURSING AND THERAPY	Payne	67	0	0
STILWELL NURSING AND REHAB	Adair	54	0	0
STROUD HEALTH CARE CENTER SOUTH	Lincoln	49	0	0
SUMMERS HEALTHCARE, LLC	Blaine	24	0	0
SUNSET ESTATES OF PURCELL	McClain	43	0	0
TALIHINA MANOR	Le Flore	27	0	1
TEMPLE MANOR NURSING HOME	Cotton	41	0	0
THE COMMONS	Garfield	81	2	1
THE COTTAGE EXTENDED CARE	Tulsa	71	0	0
THE FOUNTAINS AT CANTERBURY	Oklahoma	*	0*	0*
THE GARDENS	Creek	43	0	0
THE GOLDEN RULE HOME	Pottawatomie	52	0	0
THE GRAND AT BETHANY SKILLED NURSING AND THERAPY	Oklahoma	90	0	0
THE HEALTH CENTER AT CONCORDIA	Oklahoma	29	3	1
THE HIGHLANDS AT OWASSO	Tulsa	90*	0*	0*
THE KING'S DAUGHTERS & SONS NURSING HOME	Bryan	38	0	0
THE LAKES	Oklahoma	54	0	0
THE LIVING CENTER	Garfield	20*	0*	0*
THE LODGE AT BROOKLINE	Oklahoma	32	0	0
THE OAKS HEALTHCARE CENTER	Le Flore	97	0	0
THE REGENCY SKILLED NURSING AND THERAPY	Pottawatomie	95	0	0
THE SPRINGS SKILLED NURSING AND THERAPY	Muskogee	94	0	0
THE TIMBERS SKILLED NURSING AND THERAPY	Oklahoma	94	0	0
THE VILLAGES AT SOUTHERN HILLS	Tulsa	101	0	0
THE WILSHIRE SKILLED NURSING AND THERAPY	Oklahoma	27	0	0
THE WOLFE LIVING CENTER AT SUMMIT RIDGE	Oklahoma	39	0	0
THUNDER CARE AND REHABILITATION	Cleveland	78	0	0
TIDWELL LIVING CENTER	Latimer	33	0	0
TOWN OF VICI NURSING HOME	Dewey	37	0	0
TRINITY WOODS, INC.	Tulsa	56	0	0
TULSA NURSING CENTER	Tulsa	92	0	0
TUSCANY VILLAGE NURSING CENTER	Oklahoma	112	0	0
TUTTLE CARE CENTER	Grady	37	0	0
24TH PLACE	Cleveland	51	0	0

Provider Name	County	Current Census	Resident Cases	Staff Cases
UNIVERSITY PARK SKILLED NURSING AND THERAPY MEMORY	Cherokee	62	0	0
UNIVERSITY VILLAGE RETIREMENT COMMUNITY	Tulsa	67	0	0
VIAN NURSING & REHAB, LLC	Sequoyah	48	0	0
VILLAGE HEALTH CARE CENTER	Tulsa	46	0	0
WAGONER HEALTH & REHAB	Wagoner	52	0	0
WALNUT GROVE LIVING CENTER	Pittsburg	60	0	0
WARR ACRES NURSING CENTER	Oklahoma	39	0	0
WASHITA VALLEY LIVING CENTER	Garvin	41	0	0
WESTBROOK HEALTHCARE, INC	Jefferson	32	0	1
WESTERN SKILLED NURSING AND THERAPY	Harper	25	0	0
WESTHAVEN NURSING HOME	Payne	67	0	0
WEWOKA HEALTHCARE CENTER	Seminole	35	0	0
WHISPERING OAKS	Carter	*	0*	0*
WILDEWOOD SKILLED NURSING AND THERAPY	Oklahoma	64	0	0
WILKINS HEALTH & REHABILITATION COMMUNITY	Stephens	101	0	0
WILLOW CREEK HEALTH CARE	Logan	52	0	0
WILLOW HAVEN NURSING HOME	Kay	30	0	0
WILLOW PARK HEALTH CARE CENTER	Comanche	67	0	0
WILSON NURSING CENTER	Carter	25	0	0
WINDRIDGE NURSING AND REHABILITATION CENTER	Ottawa	33	0	0
WINDSOR HILLS NURSING CENTER	Oklahoma	65	0	0
WOODLANDS SKILLED NURSING AND THERAPY	Okmulgee	56	0	0
WOODVIEW HOME, INC.	Carter	34	0	0
WOODWARD SKILLED NURSING AND THERAPY	Woodward	53	0	0
YORK MANOR NURSING HOME	Muskogee	44	0	0
ZARROW POINTE	Tulsa	57	0	0

Source: Data from COVID-19 Nursing Home Data Week ending 5/15/2022 Notes: \*Facility did not report data/had missing data for 1 or more weeks.

Additional data can be found at <a href="https://data.cms.gov/covid-19/covid-19-nursing-home-data">https://data.cms.gov/covid-19/covid-19-nursing-home-data</a>

### **ACKNOWLEDGEMENT**

The weekly report is made by possible through the efforts of county and city public health and healthcare professionals.

.....

## **NOTES**

Every effort is made to ensure accuracy and the data is up-to-date for the time period reported.

### **DISCLAIMER**

The purpose of publishing aggregated statistical COVID-19 data through the OSDH Dashboard, the Executive Order Report, and the Weekly Epidemiology and Surveillance Report is to support the needs of the general public in receiving important and necessary information regarding the state of the health and safety of the citizens of Oklahoma. These resources may be used only for statistical purposes and may not be used in any way that would determine the identity of any reported cases.