## OKLAHOMA COVID-19 WEEKLY REPORT

Weekly Epidemiology and Surveillance Report May 15-21, 2022



PURPOSE To provide up-to-date weekly epidemiological data on COVID-19 in Oklahoma.

## WEEKLY SUMMARY FOR MAY 15-21, 2022

Cases <sup>1</sup>	
Previously Reported Cases	1,045,574
New Cases week of May 15-21, 2022	1,845
Total Cumulative Cases	1,048,017
Deaths <sup>2</sup>	
Previously Reported Deaths	14,419
Newly Reported Deaths	1
Total Deaths	14,420

<sup>1.</sup> Weekly case total is based on the number of cases with a symptom onset/specimen collection date in the given time frame. The cumulative total includes new cases as well as older cases identified as a result of delayed reported.

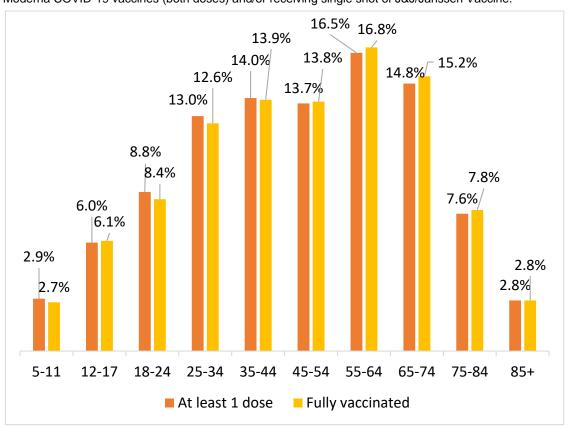
2. This week's newly reported death occurred in February 2022. Please refer to the graph on page 9 which shows when newly reported death occurred.

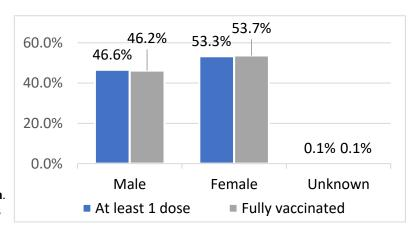
## COVID- 19 VACCINE DATA BY TOTAL AND KEY METRICS<sup>1</sup>

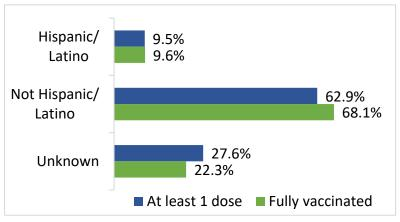
	May 18 - May 24	Total Number
Doses Administered	16,884	4,867,695
At least 1 dose <sup>2</sup>	2,403	2,228,899
Fully vaccinated <sup>3</sup>	2,348	1,891,137

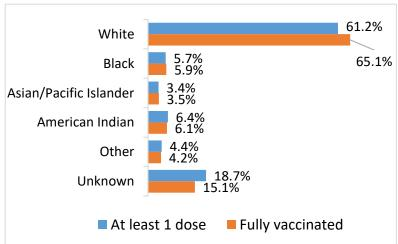
#### 1. Doses administered amount does not include doses administered by federal entities in Oklahoma.

- 2. At least one does refers to individuals (ages 5 years+) receiving Pfizer and Moderna COVID-19 vaccines and/or receiving single shot of J&J/Janssen Vaccine.
- 3. Fully vaccinated refers to individuals (ages 5 years+) fully vaccinated after receiving either Pfizer and/or Moderna COVID-19 vaccines (both doses) and/or receiving single shot of J&J/Janssen Vaccine.







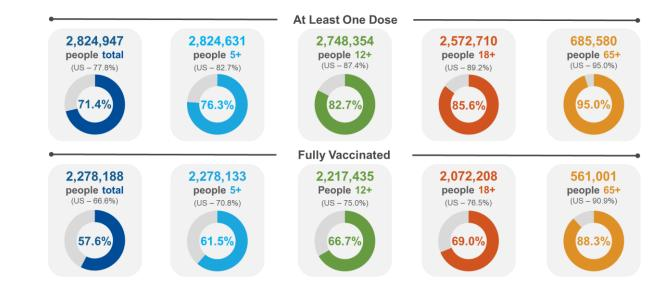


Source: COVID-19 Vaccination Reporting Specification Dataset Oklahoma State Immunization
Information System (OSIIS). Data reflect information entered as of 11:59PM 5/24/2022. Data does not include doses administered by federal entities in Oklahoma

## COVID-19 VACCINATIONS IN OKLAHOMA - FEDERAL AND STATE, AS OF MAY 24, 2022

	Count*	Adult Rate per 100K
Total Doses Administered	5,978,563	182,975
Additional doses (booster/3rd) Administered	860,665	Na

<sup>\*</sup>Includes state and federal administered doses.



Percent of 5+ Population with At Least 1 Dose- Oklahoma Counties

County	At Least 1 Dose (%)	County	At Least 1 Dose (%)	County	At Least 1 Dose (%)	County	At Least 1 Dose (%)	County	At Least 1 Dose (%)
Adair	59.2%	Cotton	63.2%	Jackson	67.9%	McIntosh	65.6%	Roger Mills	44.5%
Alfalfa	53.6%	Craig	71.5%	Jefferson	53.2%	Murray	55.4%	Rogers	59.1%
Atoka	44.2%	Creek	54.8%	Johnston	54.1%	Muskogee	71.3%	Seminole	67.2%
Beaver	40.4%	Custer	61.5%	Kay	54.7%	Noble	78.3%	Sequoyah	57.3%
Beckham	51.0%	Delaware	57.7%	Kingfisher	58.8%	Nowata	62.1%	Stephens	61.1%
Blaine	57.9%	Dewey	30.5%	Kiowa	63.8%	Okfuskee	56.2%	Texas	60.0%
Bryan	56.0%	Ellis	42.6%	Latimer	42.0%	Oklahoma	89.5%	Tillman	63.3%
Caddo	81.9%	Garfield	64.0%	LeFlore	49.4%	Okmulgee	52.5%	Tulsa	82.7%
Canadian	78.1%	Garvin	58.5%	Lincoln	51.6%	Osage	44.7%	Wagoner	60.8%
Carter	58.7%	Grady	49.8%	Logan	45.0%	Ottawa	51.3%	Washington	60.8%
Cherokee	71.5%	Grant	52.8%	Love	55.6%	Pawnee	62.3%	Washita	49.4%
Choctaw	45.4%	Greer	44.8%	Major	60.0%	Payne	63.4%	Woods	51.8%
Cimarron	43.5%	Harmon	61.7%	Marshall	59.3%	Pittsburg	57.7%	Woodward	47.0%
Cleveland	75.6%	Harper	54.0%	Mayes	57.7%	Pontotoc	66.3%		
Coal	50.3%	Haskell	51.4%	McClain	61.9%	Pottawatomie	65.8%		
Comanche	80.6%	Hughes	57.4%	McCurtain	46.8%	Pushmataha	43.6%		

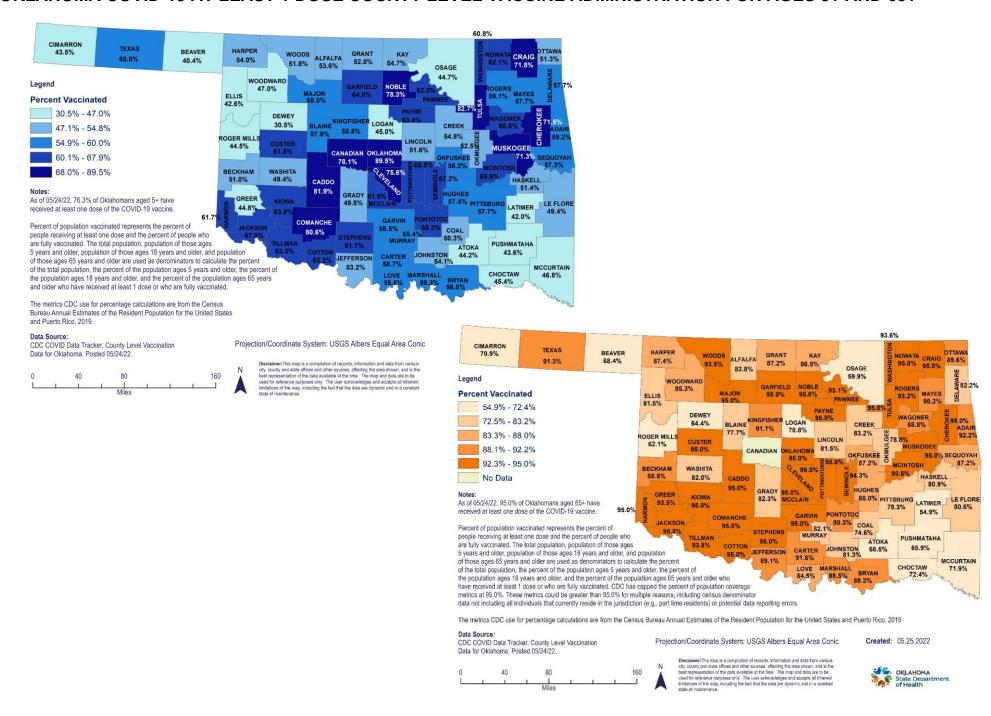
Source: CDC COVID Data Tracker - COVID-19 Vaccinations in the United States and COVID-19 Integrated County View. Posted: 5/24/2022

## STATE ADMINISTERED COVID- 19 VACCINATION DEMOGRAPHICS\*

		Total Population ≥5 years of age	People who received at least 1 dose	People who are fully vaccinated
Oklahoma		3,727,267	2,228,899 (59.8%)	1,891,137 (50.7%)
Gender			,	, ,
	Male	1,841,326 (49.4%)	1,037,576 (56.3%)	872,797 (47.4%)
	Female	1,885,941 (50.6%)	1,188,263 (63.0%)	1,016,399 (53.9%)
	Unknown	,	3,053	1,938
Age group				
	5-11	376,571 (10.1%)	63,912 (17.0%)	51,927 (13.8%)
	12-17	323,433 (8.7%)	134,403 (41.6%)	115,894 (35.8%)
	18-24	381,974 (10.2%)	195,145 (51.1%)	159,526 (41.8%)
	25-34	545,036 (14.6%)	288,762 (53.0%)	237,991 (43.7%)
	35-44	505,948 (13.6%)	311,388 (61.5%)	262,480 (51.9%)
	45-54	451,176 (12.1%)	305,253 (67.7%)	260,029 (57.6%)
	55-64	489,970 (13.1%)	368,005 (75.1%)	316,833 (64.7%)
	65-74	380,547 (10.2%)	330,404 (86.8%)	287,082 (75.4%)
	75-84	197,625 (5.3%)	169,949 (86.0%)	147,100 (74.4%)
	85+	74,987 (2.0%)	61,541 (82.1%)	52,250 (69.7%)
Race				
	White	2,889,695 (77.5%)	1,365,119 (47.2%)	1,231,319 (42.6%)
	Black	330,151 (8.9%)	128,075 (38.8%)	111,810 (33.9%)
	Asian/PI	107,435 (2.9%)	76,653 (71.3%)	66,844 (62.2%)
	American Indian	399,986 (10.7%)	143,029 (35.8%)	116,192 (29.0%)
	Other	-	99,092	80,162
	Unknown	-	416,924	284,807
Ethnicity				
-	Hispanic or Latino	403,212 (10.8%)	212,068 (52.6%)	182,058 (45.2%)
	Not Hispanic or Latino	3,324,055 (89.2%)	1,401,390 (42.2%)	1,287,826 (38.7%)
	Unknown	-	615,434	421,250

Note: Fully vaccinated refers to individuals (ages 5 years+) completing series after receiving either Pfizer and/or Moderna COVID-19 vaccines (both doses) and/or receiving single shot of J&J/Janssen Vaccine. Data Source: 1. Vintage 2020 bridged-race postcensal population estimates files contain estimates of the resident population of the United States as of April 1, 2010 - July 1, 2020 (based on the 2010 census). Released by the National Center for Health Statistics (NCHS) 2. Vaccination Reporting Specification (CVRS) Dataset - Oklahoma State Immunization Information System (OSIIS); Data reflect information entered as of 11:59PM 5/24/2022. \*Data does not include doses administered by federal entities in Oklahoma.


#### OKLAHOMA COVID-19 AT LEAST 1 DOSE COUNTY LEVEL VACCINE ADMINISTRATION FOR AGES 5+ AND 65+



#### OKLAHOMA COVID-19 FULLY VACCINATED COUNTY LEVEL VACCINE ADMINISTRATION FOR AGES 5+ AND 65+

42.2%

47.3%



CIMARRON 35.2%

BEAVER

33.3%

49.1%

HARPER

48.4%

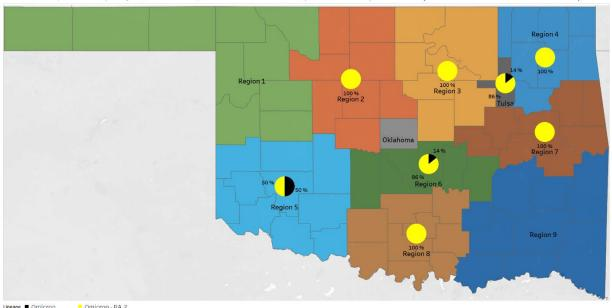
WOODS

ALFALFA

GRANT

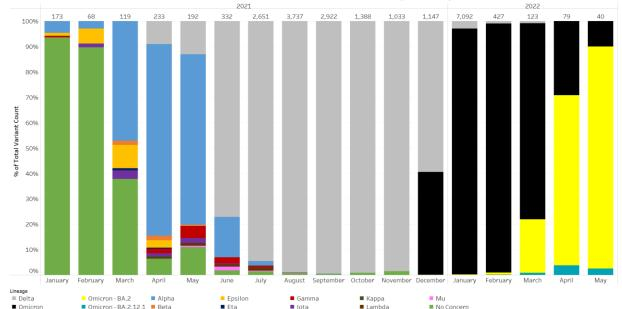
## **COVID-19 VARIANT STRAINS SEQUENCED\***

Variant Proportions by Region, Dates of Specimen Collection: May 3, 2022 - May 12, 2022, (N=25; Omicron - BA.2 n=22, 88%):



\*No results for sequenced specimens collected between 5/3-5/12 were available at the time of this report for Region 1. 9 and Oklahoma County.





Note: Data presented represent samples sequenced by the Oklahoma Public Health Lab (PHL) or other Reference Labs that reported the results to the OSDH. The PHL sequences all samples which are received and that meet necessary sample collection and specimen quality requirements. As additional samples are sequenced, these percentages may change.

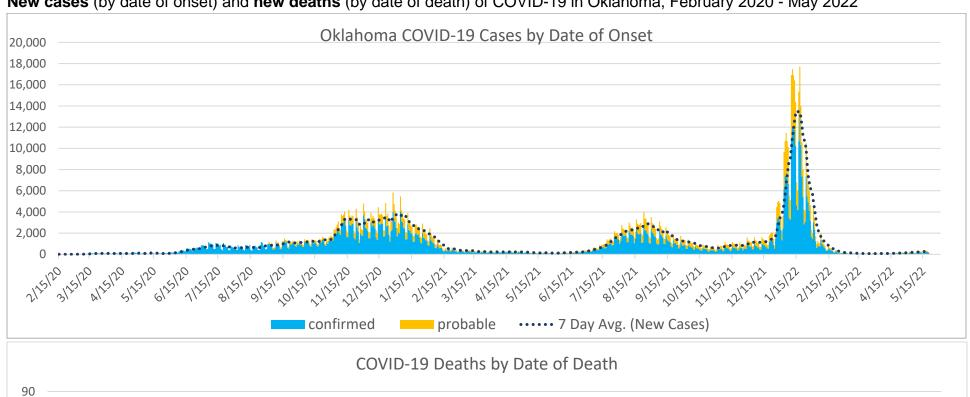
# DISTRIBUTION OF RECENT COVID-19 HOSPITAL ADMISSIONS BY VACCINATION STATUS AND AGE GROUP AS OF MAY 23, 2022\*

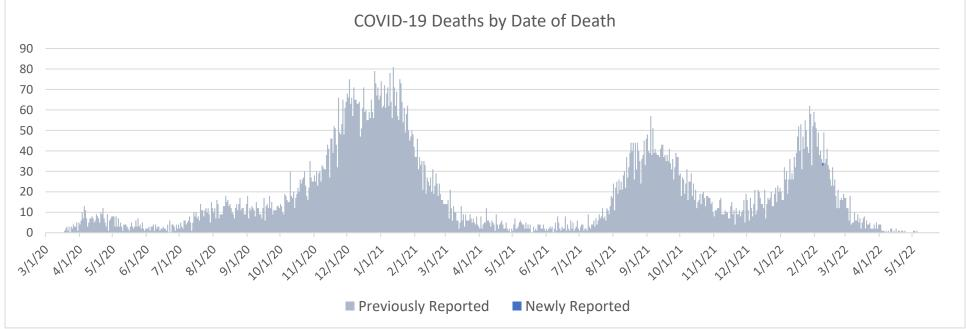
		Hospital Admissions	Percentage within	Percentage of
Vaccination Status	Age Group	in the last 30 days***	Vaccination Status Category	Total Hospitalizations
Non-Vaccinated	Under 1- 4	1	4.5%	1.1%
	5-17	3	13.6%	3.2%
	18-35	2	9.1%	2.2%
	36-49	6	27.3%	6.5%
	50-64	9	40.9%	9.7%
	65+	1	4.5%	1.1%
	Unknown	0	0.0%	0.0%
	Total	22	100.0%	23.7%
Fully Vaccinated*	5-17	0	0.0%	0.0%
	18-35	7	10.3%	7.5%
	36-49	0	0.0%	0.0%
	50-64	13	19.1%	14.0%
	65+	48	70.6%	51.6%
	Unknown	0	0.0%	0.0%
	Total	68	100.0%	73.1%
Partially Vaccinated**	5-17	0	0.0%	0.0%
	18-35	0	0.0%	0.0%
	36-49	0	0.0%	0.0%
	50-64	0	0.0%	0.0%
	65+	3	100.0%	3.2%
	Unknown	0	0.0%	0.0%
	Total	3	100.0%	3.2%
Total Hospitalizations			93	

<sup>\*</sup>Data are preliminary and subject to change as more information is gathered, reviewed and quality assurance procedures are applied. The information presented in the table above (hospital admissions by vaccination status) will be limited to cases reported two (2) weeks prior allowing for additional review and quality assurance checks to be applied. \*Fully Vaccinated Vaccine breakthrough cases are defined as an individual with a COVID-19 positive laboratory results (PCR/Antigen) and documentation of COVID-19 vaccination that meets the definition of fully vaccinated. (Individuals are considered fully vaccinated ≥2 weeks after receiving the last dose in the COVID-19 vaccine series.) \*\*Partially Vaccinated Vaccine breakthrough cases is defined as an individual with a COVID-19 the first dose in a 2-dose COVID-19 vaccine series.) \*\*\*Numbers based on hospital admission date within the past 30 days as reported in the OSDH PHIDDO system.

### **CASES AND DEATHS**

New cases (by date of onset) and new deaths (by date of death) of COVID-19 in Oklahoma, February 2020 - May 2022





Please note the different axes for new cases (top—from 0 to 20,000 for new cases) and new deaths (bottom—from 0 to 90 for new deaths). COVID-19 Weekly Epidemiology Report / May 15-21, 2022 / Updated May 25, 2022

## **DEMOGRAPHIC INFORMATION FOR 2022 CASES AS OF MAY 25, 2022**

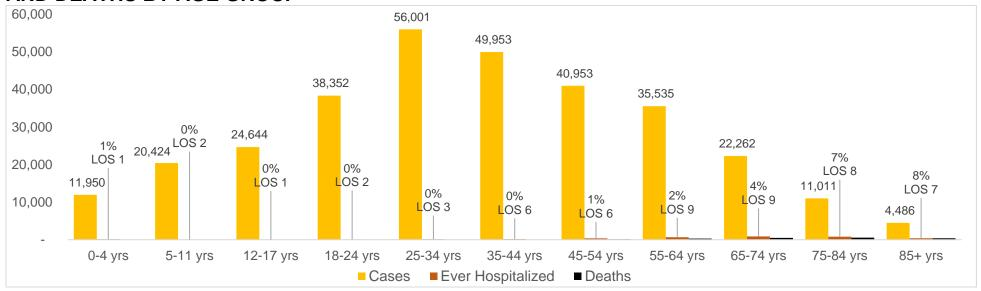
	Case	es		aths	2022	2022 Mortality Rate <sup>2</sup>	
	count	(%) <sup>1</sup>	cour	nt (%)¹	Incidence Rate <sup>2</sup>		
Oklahoma	315,6	51	1,868		7,929.4	46.9	
Gender							
Male	139,624	(44.2)	1,050	(56.2)	7,083.3	53.3	
Female	176,027	(55.8)	818	(43.8)	8,759.3	40.7	
Unknown	0	(0.0)	0	(0.0)			
Age group							
Under 1- 4	11,950	(3.8)	1	(0.1)	4,713.7	0.4	
5-11	20,424	(6.5)	1	(0.1)	5,423.7	0.3	
12-17	24,644	(7.8)	0	(0.0)	7,619.5	0.0	
18-24	38,352	(12.2)	4	(0.2)	10,040.5	1.0	
25-34	56,001	(17.7)	13	(0.7)	10,274.7	2.4	
35-44	49,953	(15.8)	46	(2.5)	9,873.1	9.1	
45-54	40,953	(13.0)	108	(5.8)	9,076.9	23.9	
55-64	35,535	(11.3)	289	(15.5)	7,252.5	59.0	
65-74	22,262	(7.1)	486	(26.0)	5,850.0	127.7	
75-84	11,011	(3.5)	541	(29.0)	5,571.7	273.8	
85+	4,486	(1.4)	379	(20.3)	5,982.4	505.4	
Unknown	80	(0.0)	0	(0.0)			
Race							
American Indian or Alaska Native	35,401	(11.2)	93	(5.0)	9,263.5	24.3	
Asian or Pacific Islander	4,105	(1.3)	10	(0.5)	3,901.4	9.5	
Black or African American	17,428	(5.5)	92	(4.9)	5,618.2	29.7	
At Least 2 or More Races	1,004	(0.3)	1	(0.1)	390.0	0.4	
White	145,549	(46.1)	1,084	(58.0)	4,974.7	37.0	
Unknown/Other	112,164	(35.5)	588	(31.5)			
Ethnicity		-		-			
Hispanic or Latino	18,584	(5.9)	39	(2.1)	4,107.1	8.6	
Not Hispanic or Latino	160,577	(50.9)	975	(52.2)	4,551.1	27.6	
Unknown/Other	136,490	(43.2)	854	(45.7)			

<sup>1.</sup> Percentages may not add up to 100 due to rounding. 2. Rate per 100,000 population based on 2020 Census Population data.

## NEW CASES, HOSPITALIZATIONS, AND DEATHS BY AGE GROUP FOR WEEK OF MAY 15-21

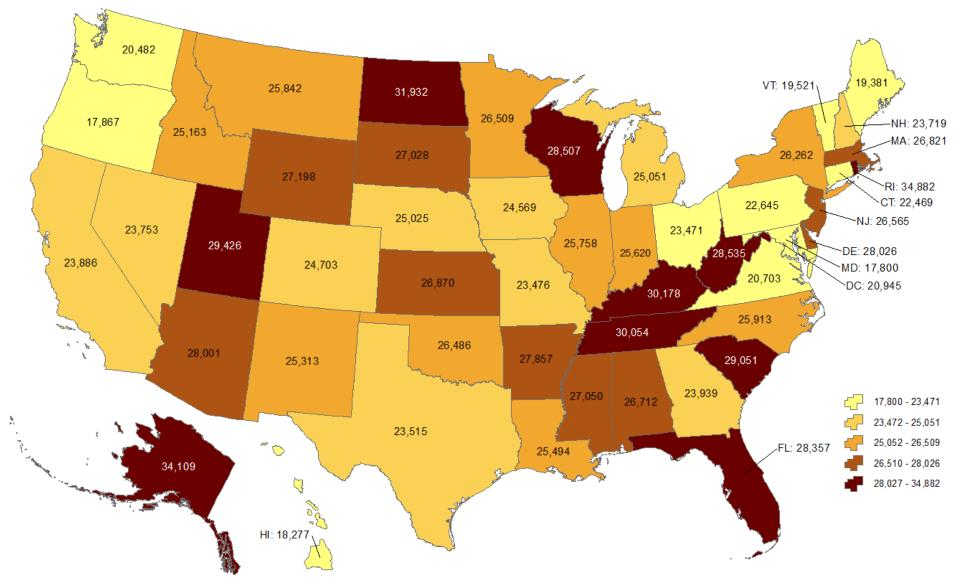
Age group	Percentage of Population Fully Vaccinated	New Cases (%)	New Hospitalizations Reported (%)	New Deaths Confirmed
Under 1- 4	-	68 (3.7%)	0 (0.0%)	0
5-11	13.8%	54 (2.9%)	0 (0.0%)	0
12-17	35.8%	52 (2.8%)	0 (0.0%)	0
18-24	41.8%	189 (10.2%)	-2	0
25-34	43.7%	320 (17.3%)	0 (0.0%)	0
35-44	51.9%	275 (14.9%)	4 (13.8%)	-1
45-54	57.6%	266 (14.4%)	-12	-1
55-64	64.7%	256 (13.9%)	14 (48.3%)	0
65-74	75.4%	204 (11.1%)	1 (3.4%)	-2
75-84	74.4%	116 (6.3%)	14 (48.3%)	3
85+	69.7%	45 (2.4%)	10 (34.5%)	2
Unknown	-	0 (0.0%)	0 (0.0%)	0

# 2022 CASES, PERCENT HOSPITALIZED, AVERAGE LENGTH OF STAY (JAN-FEB 2022 CASES) AND DEATHS BY AGE GROUP



# OKLAHOMA IN COMPARISON Cumulative incidence of reported COVID-19 cases

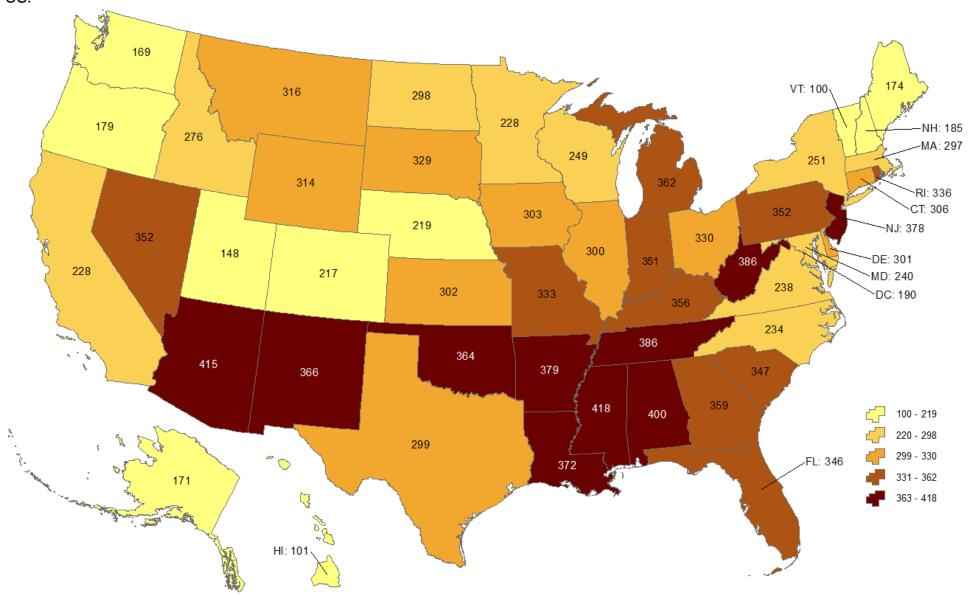
Oklahoma ranks **22** (out of all States and DC) in the cumulative incidence (per 100,000 persons) of reported COVID-19 cases in the US.



Data from CDC. Available at <a href="https://www.cdc.gov/covid-data-tracker/index.html">https://www.cdc.gov/covid-data-tracker/index.html</a> Data as of May 24, 2022

## **Cumulative death rate of reported COVID-19 cases**

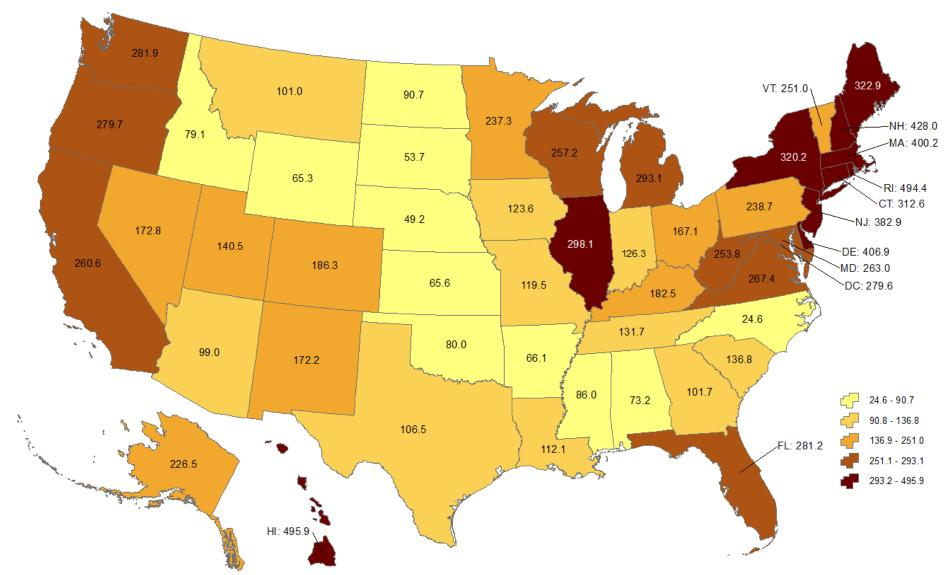
Oklahoma ranks 10 (out of all States and DC) in the cumulative death rate (per 100,000 persons) of reported COVID-19 cases in the US.



Data from CDC. Available at <a href="https://www.cdc.gov/covid-data-tracker/index.html">https://www.cdc.gov/covid-data-tracker/index.html</a> Data as of May 24, 2022

## **Cumulative incidence of reported COVID-19 cases in last 7 days**

Oklahoma ranks 43 (out of all States and DC) in the cumulative incidence (per 100,000 persons) of reported COVID-19 cases in the last 7 days.

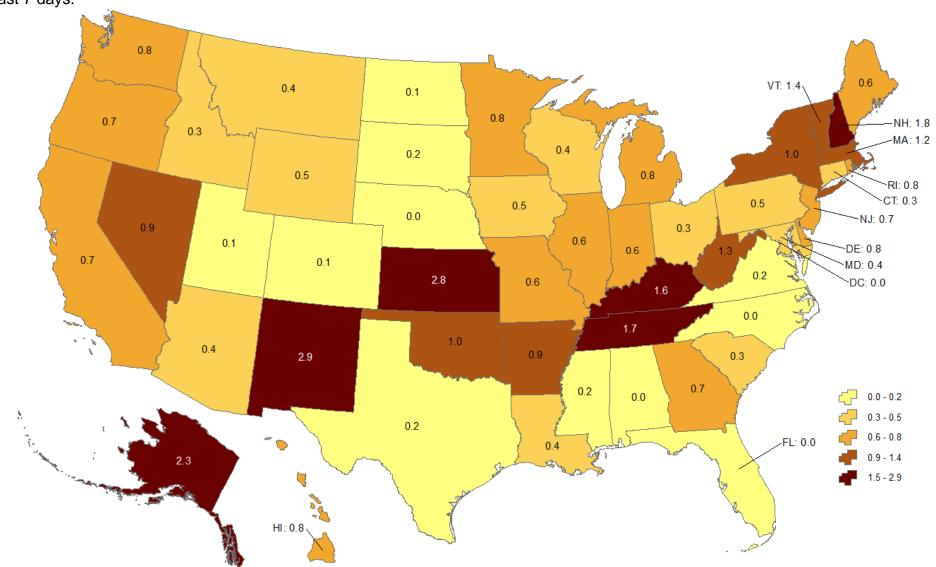


Data from CDC. Available at <a href="https://www.cdc.gov/covid-data-tracker/index.html">https://www.cdc.gov/covid-data-tracker/index.html</a> Data as of May 24, 2022

NOTE: Totals per 100,000 people in the last 7 days are calculated as the 7-day moving average of new cases or deaths (May 24, 2022 + 6 preceding days divided by 7) per 100,000 people using the U.S. Census Bureau, 2019.

## Cumulative death rate of reported COVID-19 cases in last 7 days

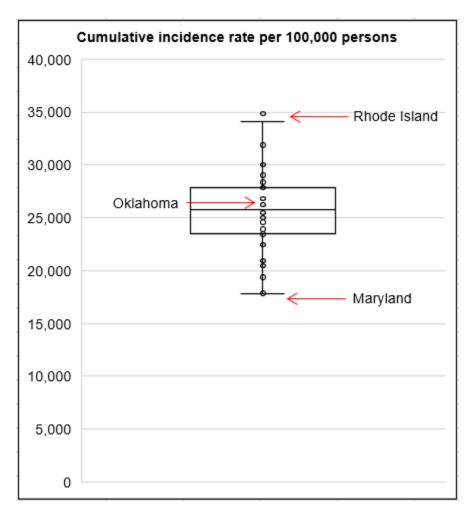
Oklahoma ranks 11 (out of all States and DC) in the cumulative death rate (per 100,000 persons) of reported COVID-19 cases in the last 7 days.

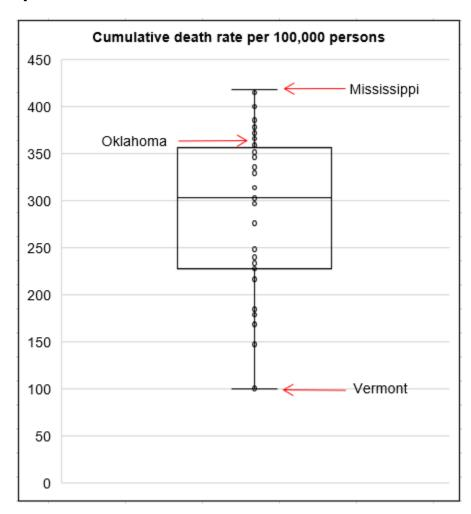


Data from CDC. Available at <a href="https://www.cdc.gov/covid-data-tracker/index.html">https://www.cdc.gov/covid-data-tracker/index.html</a>: Data as of May 24, 2022

NOTE: Totals per 100,000 people in the last 7 days are calculated as the 7-day moving average of new cases or deaths (May 24, 2022 + 6 preceding days divided by 7) per 100,000 people using the U.S. Census Bureau, 2019.

## Cumulative incidence and cumulative death rate of reported COVID-19 cases





Interpretation: Oklahoma has cumulative incidence rate that is **below the 75**th **percentile** of the US and cumulative death rate that is **above the 75**th **percentile** for the US.

Data from CDC. Available at <a href="https://www.cdc.gov/covid-data-tracker/index.html">https://www.cdc.gov/covid-data-tracker/index.html</a> Data as of May 24, 2022

## **OKLAHOMA EXCESS DEATH ANALYSIS**

- + indicates observed count above threshold
- Predicted number of deaths from all causes
- average expected number of deaths
- upper bound threshold for excess deaths

### Weekly number of deaths (from all causes)



Figure notes: Contains data up to the week-ending date of May 14, 2022. Data in recent weeks are incomplete. Only 60% of the death records are submitted to NCHS within 10 days of the date of death, and completeness varies by jurisdiction.

Source: CDC, National Center for Health Statistics, <a href="https://www.cdc.gov/nchs/nvss/vsrr/covid19/excess\_deaths.htm#dashboard">https://www.cdc.gov/nchs/nvss/vsrr/covid19/excess\_deaths.htm#dashboard</a>, May 25, 2022 10:45 AM

# COVID-19 LONG TERM CARE FACILITY CASES, Week Ending 5/8/22

Provider Name	County	<b>Current Census</b>	Resident Cases	Staff Cases
ACCEL AT CRYSTAL PARK	Oklahoma			
ADA CARE CENTER	Pontotoc	44	0	0
AMBASSADOR MANOR NURSING CENTER	Tulsa	103	0	0
ANADARKO NURSING & REHAB	Caddo	63	0	0
ANTLERS MANOR	Pushmataha	33	0	0
ARBOR VILLAGE	Creek	57	0	0
ARTESIAN HOME	Murray	37	0	0
ASCENSION LIVING VIA CHRISTI VILLAGE PONCA CITY	Kay	59	0	0
ASPEN HEALTH AND REHAB	Tulsa	81	14	14
ATOKA MANOR	Atoka	30*	0*	0*
AYERS NURSING HOME	Kiowa	*	*	*
BALLARD NURSING CENTER	Pontotoc	43	0	0
BAPTIST VILLAGE OF HUGO	Choctaw	50	0	0
BAPTIST VILLAGE OF OKLAHOMA CITY	Oklahoma	86	0	0
BAPTIST VILLAGE OF OWASSO	Tulsa	62	0	0
BARNSDALL NURSING HOME	Osage	28	0	0
BARTLESVILLE HEALTH AND REHABILITATION COMMUNITY	Washington	64	0	0
BEACON RIDGE	Creek	54	0	0
BEADLES NURSING HOME	Woods	50	0	0
BEARE MANOR	Pittsburg	31	0	0
BEAVER COUNTY NURSING HOME	Beaver	39	0	0
BELL AVENUE NURSING CENTER	Beckham	43	0	0
BELLEVUE HEALTH & REHABILITATION CENTER	Oklahoma	137	0	0
BETTY ANN NURSING CENTER	Delaware	53	0	0
BINGER NURSING AND REHABILITATION	Caddo	37	0	0
BLUE RIVER HEALTHCARE, INC	Johnston	43	0	0
BOYCE MANOR NURSING HOME	Hughes	45	0	0
BRADFORD VILLAGE HEALTHCARE CENTER	Oklahoma	87	0	0
BRENTWOOD EXTENDED CARE & REHAB	Muskogee	51	0	0
BROADWAY LIVING CENTER	Cleveland	85	0	0
BROADWAY MANOR NURSING HOME	Muskogee	62	0	0
BROKEN ARROW NURSING HOME, INC	Tulsa	60	2	0
BROKEN BOW NURSING HOME	McCurtain	51	0	0
BROOKSIDE NURSING CENTER	Marshall	51	0	0
BROOKWOOD SKILLED NURSING AND THERAPY	Oklahoma	97	0	0
BURFORD MANOR	Murray	47	0	0
CALERA MANOR	Bryan	68	0	0

Provider Name	County	Current Census	Resident Cases	Staff Cases
CALLAWAY NURSING HOME	Murray	44	0	0
CAPITOL HILL SKILLED NURSING AND THERAPY	Oklahoma	43	0	0
CARNEGIE NURSING HOME, INC.	Caddo	26	0	0
CEARU MEDICAL RESORT	Tulsa	43	0	0
CEDAR CREST MANOR	Comanche	66	0	0
CEDARCREST CARE CENTER	Tulsa	56	0	0
CHANDLER THERAPY & LIVING CENTER LLC	Lincoln	36	0	0
CHECOTAH NURSING CENTER	McIntosh	33	0	0
CHEROKEE COUNTY NURSING CENTER	Cherokee	101	0	0
CHICKASHA NURSING CENTER, INC	Grady	34	0	0
CHOCTAW NATION NURSING HOME	Pushmataha	26	0	0
CIMARRON NURSING CENTER	Kingfisher	55	0	0
CIMARRON POINTE CARE CENTER	Creek	35	0	0
CLAREMORE SKILLED NURSING AND THERAPY	Rogers	77	0	0
CLEVELAND MANOR NURSING HOME	Pawnee	45	0	0
CLINTON THERAPY & LIVING CENTER	Custer	36	0	0
COLONIAL MANOR II	Harmon	37	0	0
COLONIAL MANOR NURSING HOME, INC	Tulsa	48	0	0
COLONIAL PARK MANOR	Okfuskee	69	0	0
COLONIAL TERRACE CARE CENTER	Mayes	53	0	0
COMMUNITY HEALTH CARE OF GORE	Sequoyah	46	0	0
COMMUNITY HEALTH CENTER	Grant	36	0	0
CORDELL CHRISTIAN HOME	Washita	40	0	0
CORN HERITAGE VILLAGE AND REHAB	Washita	72	0	0
CORN HERITAGE VILLAGE AND REHAB OF WEATHERFORD	Custer	63	0	0
COTTONWOOD CREEK SKILLED NURSING & THERAPY	Grady	59	0	0
COUNTRY CLUB CARE NURSING AND REHABILITATION	Stephens	57	0	0
COUNTRYSIDE ESTATES	Muskogee	69	0	0
COVENANT LIVING AT INVERNESS	Creek	21	0	0
COWETA MANOR NURSING HOME	Wagoner	62	0	0
CROSS TIMBERS NURSING AND REHABILITATION	Oklahoma	83	0	0
DR W F & MADA DUNAWAY MANOR	Texas	41	0	0
DRUMRIGHT NURSING HOME	Creek	39	0	0
EASTGATE VILLAGE RETIREMENT CENTER	Muskogee	71	0	0
EASTWOOD MANOR	Ottawa	39	0	0
EDMOND HEALTH CARE CENTER	Oklahoma	82	0	0
EL RENO POST-ACUTE REHABILITATION CENTER	Canadian	36	0	0
ELK CITY NURSING AND REHABILITATION CENTER	Beckham	49*	0*	0*
ELK CROSSING	Stephens	76	0	0

Provider Name	County	<b>Current Census</b>	Resident Cases	Staff Cases
ELMBROOK HOME	Carter	68	0	0
ELMWOOD MANOR NURSING HOME	Seminole	37	0	0
EMERALD CARE CENTER CLAREMORE	Rogers	102	0	0
EMERALD CARE CENTER MIDWEST	Oklahoma			
EMERALD CARE CENTER SOUTHWEST LLC	Oklahoma	55*	0*	0*
EMERALD CARE CENTER TULSA	Tulsa	62	0	0
ENGLISH VILLAGE SKILLED NURSING AND THERAPY	Jackson	61	0	0
ENID SENIOR CARE	Garfield	57	0	0
EPWORTH VILLA HEALTH SERVICES	Oklahoma	63	1	1
EUFAULA MANOR NURSING AND REHABILITATION CENTER	McIntosh	51	0	0
FAIRFAX MANOR	Osage	23	0	0
FAIRMONT SKILLED NURSING AND THERAPY	Oklahoma	89	0	0
FAIRVIEW FELLOWSHIP HOME FOR SENIOR CITIZENS, INC	Major	61	0	0
FAMILY CARE CENTER OF KINGSTON	Marshall			
FIRST SHAMROCK CARE CENTER	Kingfisher	40	0	0
FOREST HILLS CARE AND REHABILITATION CENTER	Tulsa	96	0	0
FORREST MANOR NURSING CENTER	Washington	60	0	0
FORT GIBSON NURSING HOME	Muskogee	39	0	0
FOUNTAIN VIEW MANOR, INC	Okmulgee	73	0	0
FOUR SEASONS REHABILITATION & CARE	Bryan	53	0	0
FRANCISCAN VILLA	Tulsa	79	0	0
GARLAND ROAD NURSING & REHAB CENTER	Garfield	94	0	0
GLENHAVEN RETIREMENT VILLAGE	Grady	47	0	0
GLENWOOD SKILLED NURSING AND THERAPY	Tulsa	73	0	0
GOLDEN AGE NURSING HOME OF GUTHRIE, LLC	Logan	97	0	0
GOLDEN OAKS VILLAGE	Garfield	60	0	0
GRACE SKILLED AND NURSING THERAPY NORMAN	Cleveland	99	0	0
GRACE SKILLED NURSING AND THERAPY JENKS	Tulsa	108	0	0
GRACEWOOD HEALTH & REHAB	Tulsa	57	0	0
GRAN GRANS PLACE	Canadian	30	0	0
GRAND LAKE VILLA	Delaware	58	0	0
GREEN COUNTRY CARE CENTER	Tulsa	78	0	0
GREENBRIER NURSING HOME	Garfield	100	0	0
GREGSTON NURSING HOME, INC.	Stephens	60	0	0
GROVE NURSING CENTER	Delaware	43	0	0
HARRAH NURSING CENTER	Oklahoma	63	0	0
HASKELL CARE CENTER	Muskogee	41	0	0
HASKELL COUNTY NURSING CENTER, INC	Haskell	52	0	0
HEARTSWORTH CENTER FOR NURSING & REHABILITATION	Craig	70	0	0

Provider Name	County	Current Census	Resident Cases	Staff Cases
HEAVENER NURSING & REHAB	Le Flore	64	0	0
HENNESSEY NURSING & REHAB	Kingfisher	32	0	0
HENRYETTA COMMUNITY SKILLED HEALTHCARE & REHAB	Okmulgee	25	0	0
HENSLEY NURSING & REHAB	Beckham	34	0	0
HERITAGE AT BRANDON PLACE HEALTH & REHABILITATION	Oklahoma	69	0	0
HERITAGE HILLS LIVING & REHABILITATION CENTER	Pittsburg	57	0	0
HERITAGE MANOR	Oklahoma	52	0	0
HERITAGE PARK	Oklahoma	50	0	0
HERITAGE SKILLED NURSING AND THERAPY	Pottawatomie	63	0	0
HERITAGE VILLA NURSING CENTER	Washington	64	0	0
HERITAGE VILLAGE NURSING HOME	Hughes	61	0	0
HIGHER CALL NURSING CENTER	Ottawa	*	*	*
HIGHLAND PARK HEALTH CARE	Okmulgee	58	0	0
HILL NURSING HOME, INC.	McCurtain	32	0	0
HILLCREST MANOR NURSING CENTER	Kay	39	0	0
HOBART NURSING & REHAB	Kiowa	31	0	0
HOLIDAY HEIGHTS HEALTHCARE	Cleveland	40	0	0
HOMESTEAD OF HUGO	Choctaw	47	0	0
IGNITE MEDICAL RESORT ADAMS PARC	Washington	45	0	0
IGNITE MEDICAL RESORT NORMAN, LLC	Cleveland	33*	0*	0*
IGNITE MEDICAL RESORT OKC, LLC	Oklahoma	60	0	0
JAN FRANCES CARE CENTER	Pontotoc	48	0	0
KINGWOOD SKILLED NURSING AND THERAPY	Oklahoma	54	0	0
LAKE COUNTRY NURSING CENTER	Love	53	0	0
LAKELAND MANOR, INC	Carter	39	0	0
LAKEVIEW NURSING & REHAB	McIntosh	47	0	0
LANDMARK OF MIDWEST CITY REHABILITATION AND NURSIN	Oklahoma	62	0	0
LANE NURSING & VENTILATOR CARE	Rogers	40	0	0
LATIMER NURSING HOME	Latimer	24	0	0
LEISURE VILLAGE HEALTH CARE CENTER	Tulsa	78	0	0
LEXINGTON NURSING HOME, INC.	Cleveland	46	0	0
LINDSAY NURSING & REHAB	Garvin	39	0	0
LINWOOD VILLAGE NURSING & RETIREMENT APTS	Payne	39	0	0
MAGNOLIA CREEK SKILLED NURSING AND THERAPY	Jackson	110	0	0
MANGUM SKILLED NURSING AND THERAPY	Greer	34	0	0
MAPLE HEALTHCARE AND REHAB	Ottawa	15	0	0
MAPLE LAWN NURSING AND REHABILITATION	Blaine	36	0	0
MAPLEWOOD CARE CENTER	Tulsa	111	0	0
MARLOW NURSING & REHAB	Stephens	24	0	0

Provider Name	County	<b>Current Census</b>	Resident Cases	Staff Cases
MCALESTER NURSING & REHAB	Pittsburg	43	0	0
MCLOUD NURSING CENTER	Pottawatomie	42	0	0
MCMAHON-TOMLINSON NURSING CENTER	Comanche	77	0	0
MEADOWBROOK NURSING CENTER	Mayes	29	0	0
MEADOWLAKE ESTATES	Cleveland	100	0	0
MEDICAL PARK WEST REHABILITATION & SKILLED CARE	Cleveland	83	1	0
MEDICALODGES DEWEY	Washington	38	0	0
MEEKER NURSING CENTER	Lincoln	37	0	0
MEMORIAL HEIGHTS NURSING CENTER	McCurtain	51	0	0
MEMORIAL NURSING CENTER	Tillman	19*	0*	0*
MEMORY CARE CENTER AT EMERALD	Rogers	54	0	0
MERIDIAN NURSING HOME	Stephens	36	0	0
MIAMI NURSING CENTER, LLC	Ottawa	58	0	0
MID-DEL SKILLED NURSING AND THERAPY	Oklahoma	36	0	0
MITCHELL MANOR	Pittsburg	63	0	0
MONROE MANOR	Delaware	43	0	0
MONTEREAU, INC	Tulsa	73	0	1
MONTEVISTA REHABILITATION AND SKILLED CARE	Comanche	96	0	0
MOORELAND HERITAGE MANOR	Woodward	30	0	0
MUSCOGEE (CREEK) NATION SKILLED NURSING FACILITY	Okmulgee	6*	0*	0*
MUSKOGEE NURSING CENTER	Muskogee	33	0	0
NEW HOPE RETIREMENT & CARE CENTER	Pittsburg	47	0	0
NOBLE HEALTH CARE CENTER	Cleveland	85	0	0
NORTH COUNTY CENTER FOR NURSING AND REHABILITATION	Tulsa	35	1	1
NORTH WINDS LIVING CENTER	Oklahoma	24	0	0
NORTHWEST NURSING CENTER	Oklahoma	61	0	1
NOWATA NURSING CENTER	Nowata	32	0	0
OAK HILLS LIVING CENTER	Oklahoma	100	0	0
OAKRIDGE NURSING CENTER	Bryan	53	0	0
OK VETERANS CENTER, TALIHINA	Latimer	*	*	*
OKEMAH CARE CENTER	Okfuskee	43	0	0
OKLAHOMA MEMORY CARE INSTITUTE	Tulsa	16	0	0
OSAGE NURSING HOME, LLC	Nowata	27	0	0
PARC PLACE MEDICAL RESORT	Oklahoma	11	0	0
PARK PLACE HEALTHCARE AND REHAB	Oklahoma	17	0	0
PARKHILL NORTH NURSING HOME	Mayes	37	0	0
PARKLAND MANOR LIVING CENTER	Lincoln	24	0	0
PAULS VALLEY CARE CENTER	Garvin	23	0	0
PERRY GREEN VALLEY NURSING CENTER, LLC	Noble	46	0	0

Provider Name	County	<b>Current Census</b>	Resident Cases	Staff Cases
PLEASANT VALLEY HEALTH CARE CENTER	Muskogee	69	0	0
POCOLA HEALTH AND REHAB	Le Flore	39	0	0
PONCA CITY NURSING & REHABILITATION CENTER	Kay	69	0	1
PURCELL CARE CENTER	McClain	30	0	0
QUAIL RIDGE LIVING CENTER, INC	Delaware	75	0	0
RAINBOW HEALTH CARE COMMUNITY AND RAINBOW ASSISTED	Creek	71	0	0
RAINBOW TERRACE CARE CENTER	Okfuskee	30*	0*	0*
RANCH TERRACE NURSING HOME	Creek	41	0	0
RANCHWOOD NURSING CENTER	Canadian	116	0	0
RIVER OAKS SKILLED NURSING AND THERAPY	Canadian	68	0	0
RIVER VALLEY SKILLED NURSING AND THERAPY	Custer	61	0	0
RIVERSIDE HEALTH SERVICES	Le Flore	34	0	0
ROLLING HILLS CARE CENTER	Rogers	48	0	0
RUTH WILSON HURLEY MANOR	Coal	40	0	0
SAINT SIMEONS EPISCOPAL HOME	Tulsa		0	0
SAND SPRINGS NURSING AND REHABILITATION	Tulsa	49	0	0
SEILING NURSING CENTER	Dewey	24	0	0
SEMINOLE CARE AND REHABILITATION CENTER	Seminole	86	0	0
SEMINOLE PIONEER NURSING HOME	Seminole	*	0*	0*
SENIOR SUITES HEALTHCARE	Tulsa	80*	0*	0*
SENIOR VILLAGE HEALTHCARE	McClain	37	0	0
SEQUOYAH EAST NURSING CENTER, LLC	Sequoyah	49	0	0
SEQUOYAH MANOR, LLC	Sequoyah	61	0	0
SEQUOYAH POINTE LIVING CENTER	Tulsa	46	0	0
SEQUOYAH POINTE SKILLED NURSING AND THERAPY	Cherokee	52	0	0
SHADY REST CARE CENTER	Mayes	33	0	0
SHANOAN SPRINGS NURSING AND REHABILITATION	Grady	50	0	0
SHARE MEDICAL CENTER	Woods	34	0	0
SHATTUCK NURSING CENTER	Ellis	37	0	1
SHAWN MANOR NURSING HOME	Kay	33	0	0
SHAWNEE CARE CENTER	Pottawatomie	57	0	0
SHAWNEE COLONIAL ESTATES NURSING HOME	Pottawatomie	72	0	0
SHERWOOD MANOR NURSING HOME	Tulsa	*	0*	0*
SIENNA EXTENDED CARE & REHAB	Oklahoma	75	4	0
SKIATOOK NURSING HOME,LLC	Osage	37	0	0
SOUTH PARK EAST	Oklahoma	28	0	0
SOUTH POINTE REHABILITATION AND CARE CENTER	Oklahoma	155	0	0
SOUTHBROOK HEALTHCARE, INC	Carter	41	0	0
SOUTHERN HILLS REHABILITATION CENTER	Tulsa	63	0	0

Provider Name	County	Current Census	Resident Cases	Staff Cases
SOUTHERN OAKS CARE CENTER	Pawnee	33	0	0
SOUTHERN POINTE LIVING CENTER	Bryan	44	0	0
SPANISH COVE HOUSING AUTHORITY	Canadian	37	0	0
SPIRO NURSING HOME, INC.	Le Flore	55	0	0
ST. ANN'S SKILLED NURSING AND THERAPY	Oklahoma	97	0	0
STILLWATER CREEK SKILLED NURSING AND THERAPY	Payne	66	0	0
STILWELL NURSING AND REHAB	Adair	53	0	0
STROUD HEALTH CARE CENTER SOUTH	Lincoln	46	0	0
SUMMERS HEALTHCARE, LLC	Blaine	24	0	0
SUNSET ESTATES OF PURCELL	McClain	43	0	0
TALIHINA MANOR	Le Flore	27	0	0
TEMPLE MANOR NURSING HOME	Cotton	41	0	0
THE COMMONS	Garfield	80	0	0
THE COTTAGE EXTENDED CARE	Tulsa	74	0	0
THE FOUNTAINS AT CANTERBURY	Oklahoma	*	0*	0*
THE GARDENS	Creek	41	0	0
THE GOLDEN RULE HOME	Pottawatomie	52	0	0
THE GRAND AT BETHANY SKILLED NURSING AND THERAPY	Oklahoma	93	0	0
THE HEALTH CENTER AT CONCORDIA	Oklahoma	29	3	3
THE HIGHLANDS AT OWASSO	Tulsa	90	0	0
THE KING'S DAUGHTERS & SONS NURSING HOME	Bryan	39	0	0
THE LAKES	Oklahoma	55	0	0
THE LIVING CENTER	Garfield	20	0	0
THE LODGE AT BROOKLINE	Oklahoma	31	0	0
THE OAKS HEALTHCARE CENTER	Le Flore	97	0	0
THE REGENCY SKILLED NURSING AND THERAPY	Pottawatomie	96	0	0
THE SPRINGS SKILLED NURSING AND THERAPY	Muskogee	85	0	0
THE TIMBERS SKILLED NURSING AND THERAPY	Oklahoma	92	0	0
THE VILLAGES AT SOUTHERN HILLS	Tulsa	96	0	0
THE WILSHIRE SKILLED NURSING AND THERAPY	Oklahoma	29*	0*	0*
THE WOLFE LIVING CENTER AT SUMMIT RIDGE	Oklahoma	40*	0*	0*
THUNDER CARE AND REHABILITATION	Cleveland	77	0	0
TIDWELL LIVING CENTER	Latimer	33	0	0
TOWN OF VICI NURSING HOME	Dewey	38	0	0
TRINITY WOODS, INC.	Tulsa	55	0	0
TULSA NURSING CENTER	Tulsa	88	0	0
TUSCANY VILLAGE NURSING CENTER	Oklahoma	108	0	0
TUTTLE CARE CENTER	Grady	38	0	0
24TH PLACE	Cleveland	52	0	0

Provider Name	County	<b>Current Census</b>	Resident Cases	Staff Cases
UNIVERSITY PARK SKILLED NURSING AND THERAPY MEMORY	Cherokee	62	0	0
UNIVERSITY VILLAGE RETIREMENT COMMUNITY	Tulsa	65	0	0
VIAN NURSING & REHAB, LLC	Sequoyah	48	0	0
VILLAGE HEALTH CARE CENTER	Tulsa	47	0	0
WAGONER HEALTH & REHAB	Wagoner	54	0	0
WALNUT GROVE LIVING CENTER	Pittsburg	61	0	0
WARR ACRES NURSING CENTER	Oklahoma	39	0	0
WASHITA VALLEY LIVING CENTER	Garvin	41	0	0
WESTBROOK HEALTHCARE, INC	Jefferson	31	0	0
WESTERN SKILLED NURSING AND THERAPY	Harper	26	0	0
WESTHAVEN NURSING HOME	Payne	67	0	0
WEWOKA HEALTHCARE CENTER	Seminole	34	0	0
WHISPERING OAKS	Carter	*	0*	0*
WILDEWOOD SKILLED NURSING AND THERAPY	Oklahoma	62	0	0
WILKINS HEALTH & REHABILITATION COMMUNITY	Stephens	101	0	0
WILLOW CREEK HEALTH CARE	Logan	52	0	0
WILLOW HAVEN NURSING HOME	Kay	30	0	0
WILLOW PARK HEALTH CARE CENTER	Comanche	67	0	0
WILSON NURSING CENTER	Carter	26	0	0
WINDRIDGE NURSING AND REHABILITATION CENTER	Ottawa	34	0	0
WINDSOR HILLS NURSING CENTER	Oklahoma	0	0	0
WOODLANDS SKILLED NURSING AND THERAPY	Okmulgee	54	0	0
WOODVIEW HOME, INC.	Carter	36	0	0
WOODWARD SKILLED NURSING AND THERAPY	Woodward	55	0	0
YORK MANOR NURSING HOME	Muskogee	44	0	0
ZARROW POINTE	Tulsa	55	0	0

Source: Data from COVID-19 Nursing Home Data Week ending 5/8/2022 Notes: \*Facility did not report data/had missing data for 1 or more weeks.

Additional data can be found at <a href="https://data.cms.gov/covid-19/covid-19-nursing-home-data">https://data.cms.gov/covid-19/covid-19-nursing-home-data</a>

## **ACKNOWLEDGEMENT**

The weekly report is made by possible through the efforts of county and city public health and healthcare professionals.

.....

## **NOTES**

Every effort is made to ensure accuracy and the data is up-to-date for the time period reported.

.....

## **DISCLAIMER**

The purpose of publishing aggregated statistical COVID-19 data through the OSDH Dashboard, the Executive Order Report, and the Weekly Epidemiology and Surveillance Report is to support the needs of the general public in receiving important and necessary information regarding the state of the health and safety of the citizens of Oklahoma. These resources may be used only for statistical purposes and may not be used in any way that would determine the identity of any reported cases.