OKLAHOMA COVID-19 WEEKLY REPORT

Weekly Epidemiology and Surveillance Report April 24-30, 2022



PURPOSE To provide up-to-date weekly epidemiological data on COVID-19 in Oklahoma.

WEEKLY SUMMARY FOR APRIL 24 – 30, 2022

Cases ¹	
Previously Reported Cases	1,039,953
New Cases week of April 24 – April 30	850
Total Cumulative Cases	1,041,394
Deaths ²	
Previously Reported Deaths	14,267
Newly Reported Deaths	79
Total Deaths	14,346

^{1.} Weekly case total is based on the number of cases with a symptom onset/specimen collection date in the given time frame. The cumulative total includes new cases as well as older cases identified as a result of delayed reported.

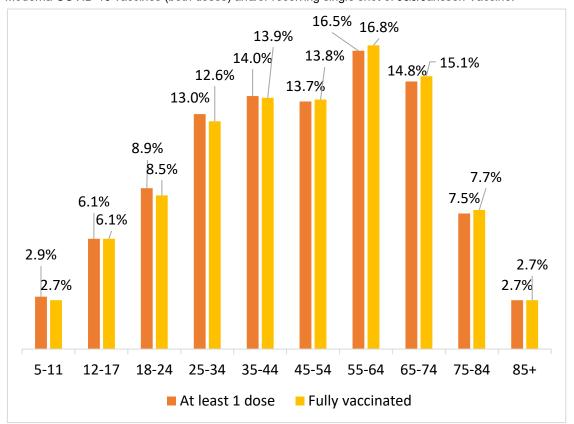
2. Newly reported deaths had dates of death ranging from 2021 to April 2022 with the majority occurring February 2022. Please refer to the graph on page 9 which shows when newly reported deaths occurred.

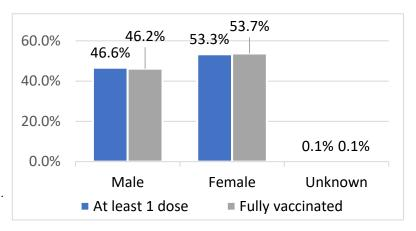
COVID- 19 VACCINE DATA BY TOTAL AND KEY METRICS¹

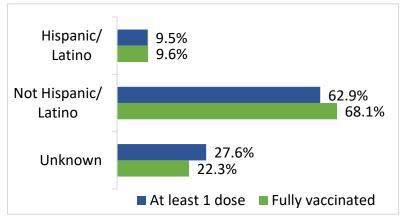
	April 27 - May 3	Total Number
Doses Administered	17,575	4,818,870
At least 1 dose ²	2,574	2,221,785
Fully vaccinated ³	2,959	1,883,584

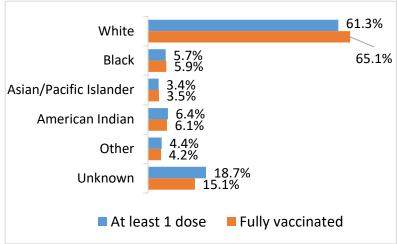
1. Doses administered amount does not include doses administered by federal entities in Oklahoma.

- 2. At least one does refers to individuals (ages 5 years+) receiving Pfizer and Moderna COVID-19 vaccines and/or receiving single shot of J&J/Janssen Vaccine.
- 3. Fully vaccinated refers to individuals (ages 5 years+) fully vaccinated after receiving either Pfizer and/or Moderna COVID-19 vaccines (both doses) and/or receiving single shot of J&J/Janssen Vaccine.









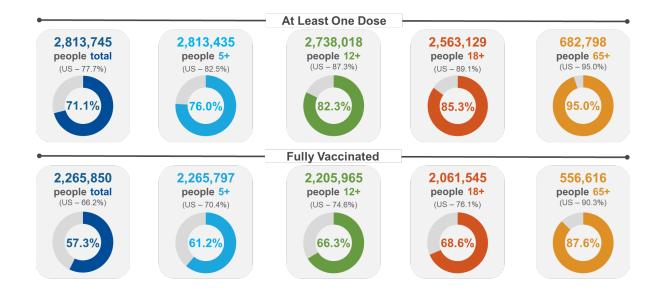
Source: COVID-19 Vaccination Reporting Specification Dataset Oklahoma State Immunization

Information System (OSIIS). Data reflect information entered as of 11:59PM 5/3/2022. Data does not include doses administered by federal entities in Oklahoma

COVID-19 VACCINATIONS IN OKLAHOMA - FEDERAL AND STATE, AS OF MAY 3, 2022

	Count*	Adult Rate per 100K
Total Doses Administered	5,919,222	181,145
Additional doses (booster/3rd) Administered	849,620	Na

^{*}Includes state and federal administered doses.



Percent of 5+ Population with At Least 1 Dose-Oklahoma Counties

County	At Least 1 Dose (%)	County	At Least 1 Dose (%)	County	At Least 1 Dose (%)	County	At Least 1 Dose (%)	County	At Least 1 Dose (%)
Adair	58.9%	Cotton	63.0%	Jackson	67.7%	McIntosh	65.4%	Roger Mills	44.3%
Alfalfa	53.6%	Craig	71.2%	Jefferson	53.1%	Murray	55.2%	Rogers	58.9%
Atoka	43.9%	Creek	54.6%	Johnston	54.1%	Muskogee	71.0%	Seminole	66.9%
Beaver	40.2%	Custer	61.3%	Kay	54.4%	Noble	78.1%	Sequoyah	57.1%
Beckham	50.8%	Delaware	57.5%	Kingfisher	58.7%	Nowata	62.0%	Stephens	60.8%
Blaine	57.8%	Dewey	30.4%	Kiowa	63.6%	Okfuskee	55.9%	Texas	59.6%
Bryan	55.6%	Ellis	42.6%	Latimer	41.8%	Oklahoma	89.1%	Tillman	63.0%
Caddo	81.7%	Garfield	63.8%	LeFlore	49.1%	Okmulgee	52.3%	Tulsa	82.3%
Canadian	77.8%	Garvin	58.3%	Lincoln	51.4%	Osage	44.5%	Wagoner	60.6%
Carter	58.4%	Grady	49.6%	Logan	44.8%	Ottawa	51.1%	Washington	60.5%
Cherokee	71.1%	Grant	52.7%	Love	55.3%	Pawnee	62.0%	Washita	49.3%
Choctaw	45.2%	Greer	44.7%	Major	59.9%	Payne	63.1%	Woods	51.3%
Cimarron	43.3%	Harmon	61.5%	Marshall	59.1%	Pittsburg	57.5%	Woodward	46.8%
Cleveland	75.3%	Harper	53.8%	Mayes	57.6%	Pontotoc	66.1%		
Coal	50.1%	Haskell	51.1%	McClain	61.7%	Pottawatomie	65.5%		
Comanche	80.2%	Hughes	57.2%	McCurtain	46.6%	Pushmataha	43.4%		_


Source: CDC COVID Data Tracker - COVID-19 Vaccinations in the United States and COVID-19 Integrated County View. Posted: 5/3/2022

STATE ADMINISTERED COVID- 19 VACCINATION DEMOGRAPHICS*

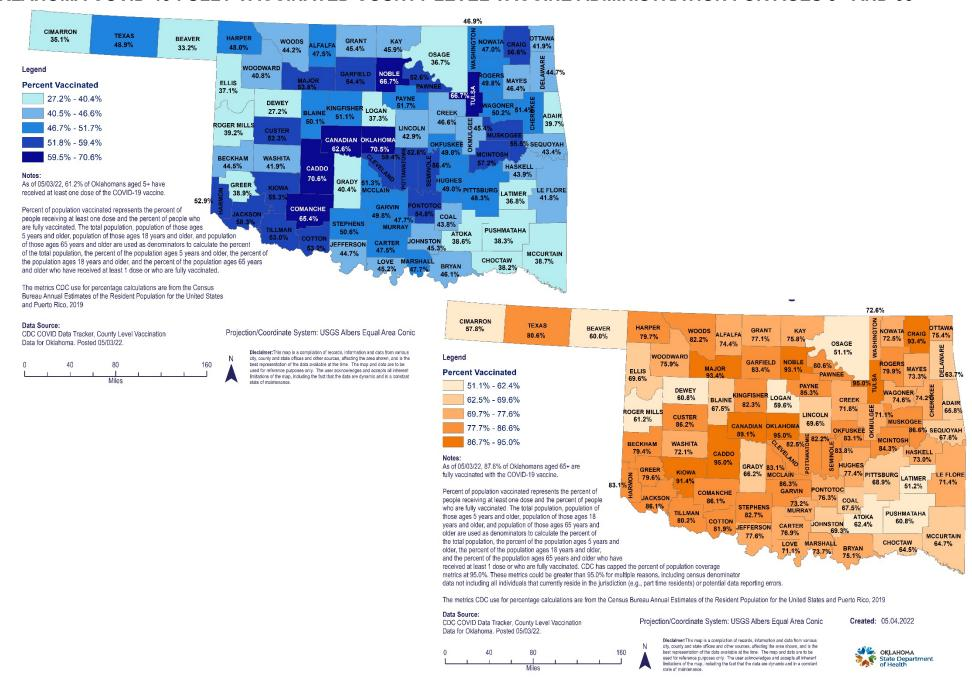
		Total Population ≥5 years of age	People who received at least 1 dose	People who are fully vaccinated
Ol-lak avasa		3,727,267	2,221,785 (59.6%)	1,883,584 (50.5%)
Oklahoma		3,121,201	2,221,765 (59.6%)	1,003,304 (50.5%)
Gender				222 224 (47 224)
	Male	1,841,326 (49.4%)	1,034,360 (56.2%)	869,321 (47.2%)
	Female	1,885,941 (50.6%)	1,184,380 (62.8%)	1,012,327 (53.7%)
	Unknown		3,045	1,936
Age group				
	5-11	376,571 (10.1%)	63,873 (17.0%)	51,253 (13.6%)
	12-17	323,433 (8.7%)	135,192 (41.8%)	115,367 (35.7%)
	18-24	381,974 (10.2%)	196,878 (51.5%)	160,231 (41.9%)
	25-34	545,036 (14.6%)	288,067 (52.9%)	237,441 (43.6%)
	35-44	505,948 (13.6%)	310,368 (61.3%)	261,934 (51.8%)
	45-54	451,176 (12.1%)	304,842 (67.6%)	259,581 (57.5%)
	55-64	489,970 (13.1%)	367,495 (75.0%)	315,575 (64.4%)
	65-74	380,547 (10.2%)	327,796 (86.1%)	284,754 (74.8%)
	75-84	197,625 (5.3%)	167,150 (84.6%)	145,751 (73.8%)
	85+	74,987 (2.0%)	59,965 (80.0%)	51,673 (68.9%)
Race				
	White	2,889,695 (77.5%)	1,361,412 (47.1%)	1,226,893 (42.5%)
	Black	330,151 (8.9%)	127,427 (38.6%)	111,212 (33.7%)
	Asian/PI	107,435 (2.9%)	76,370 (71.1%)	66,570 (62.0%)
	American Indian	399,986 (10.7%)	142,274 (35.6%)	115,359 (28.8%)
	Other	-	98,725	79,768
	Unknown	-	415,577	283,782
Ethnicity				
-	Hispanic or Latino	403,212 (10.8%)	211,301 (52.4%)	181,273 (45.0%)
	Not Hispanic or Latino	3,324,055 (89.2%)	1,397,135 (42.0%)	1,282,665 (38.6%)
	Unknown	-	613,349	419,646

Note: Fully vaccinated refers to individuals (ages 5 years+) completing series after receiving either Pfizer and/or Moderna COVID-19 vaccines (both doses) and/or receiving single shot of J&J/Janssen Vaccine. Data Source: 1. Vintage 2020 bridged-race postcensal population estimates files contain estimates of the resident population of the United States as of April 1, 2010 - July 1, 2020 (based on the 2010 census). Released by the National Center for Health Statistics (NCHS) 2. Vaccination Reporting Specification (CVRS) Dataset - Oklahoma State Immunization Information System (OSIIS); Data reflect information entered as of 11:59PM 5/3/2022. *Data does not include doses administered by federal entities in Oklahoma.

OKLAHOMA COVID-19 AT LEAST 1 DOSE COUNTY LEVEL VACCINE ADMINISTRATION FOR AGES 5+ AND 65+

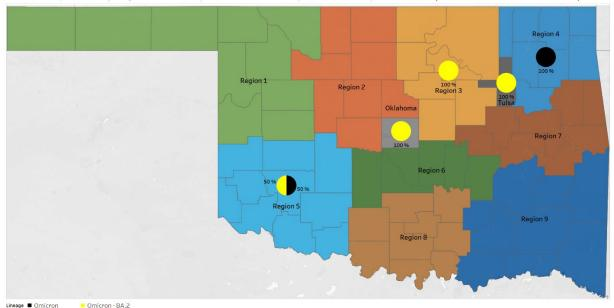


OKLAHOMA COVID-19 FULLY VACCINATED COUNTY LEVEL VACCINE ADMINISTRATION FOR AGES 5+ AND 65+



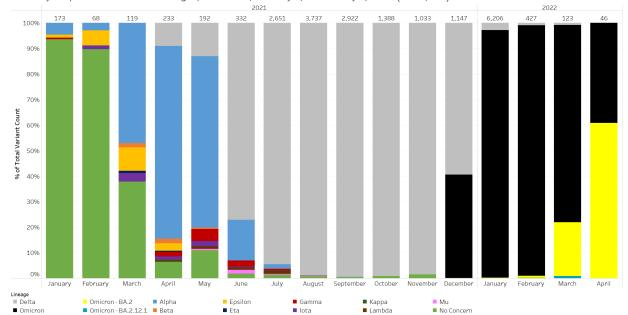
COVID-19 VARIANT STRAINS SEQUENCED*

Variant Proportions by Region, Dates of Specimen Collection: April 11, 2022 - April 20, 2022, (N=9; Omicron - BA.2 n=6, 67%):



*No results for sequenced specimens collected between 4/11-4/20 were available at the time of this report for Region 1, 2, 6, 7, 8 and 9.





Note: Data presented represent samples sequenced by the Oklahoma Public Health Lab (PHL) or other Reference Labs that reported the results to the OSDH. The PHL sequences all samples which are received and that meet necessary sample collection and specimen quality requirements. As additional samples are sequenced, these percentages may change.

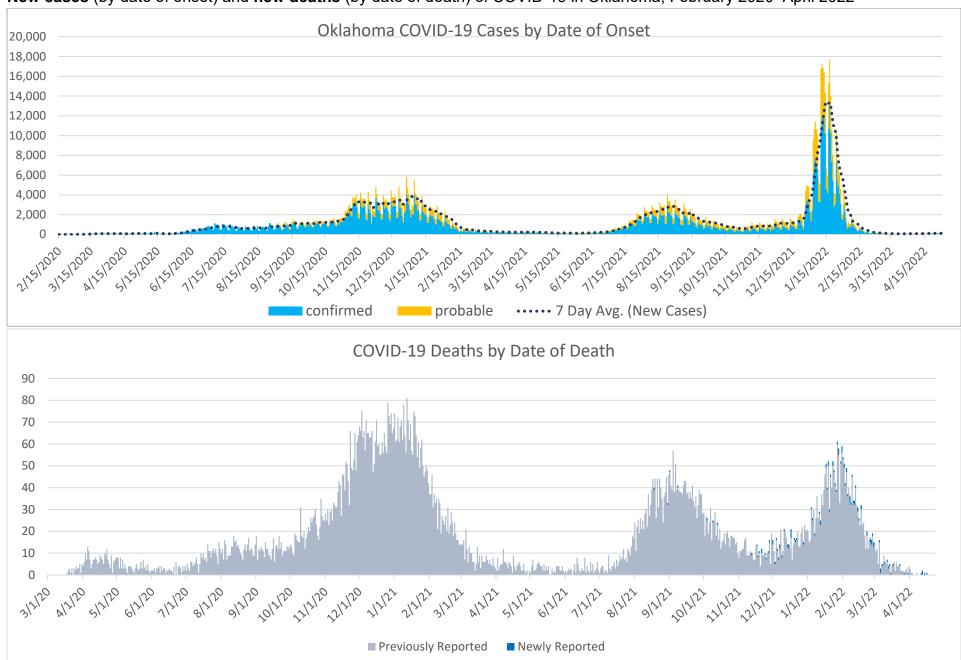
DISTRIBUTION OF RECENT COVID-19 HOSPITAL ADMISSIONS BY VACCINATION STATUS AND AGE GROUP AS OF MAY 2, 2022⁺

AGE GROOF AG G		Hospital Admissions	Percentage within	Percentage of
Vaccination Status	Age Group	in the last 30 days***	Vaccination Status Category	Total Hospitalizations
Non-Vaccinated	Under 1- 4	1	4.0%	1.1%
	5-17	2	8.0%	2.1%
	18-35	1	4.0%	1.1%
	36-49	2	8.0%	2.1%
	50-64	6	24.0%	6.3%
	65+	13	52.0%	13.7%
	Unknown	0	0.0%	0.0%
	Total	25	100.0%	26.3%
Fully Vaccinated*	5-17	0	0.0%	0.0%
	18-35	0	0.0%	0.0%
	36-49	1	1.7%	1.1%
	50-64	9	15.5%	9.5%
	65+	21	36.2%	22.1%
	Unknown	27	46.6%	28.4%
	Total	58	100.0%	61.1%
Partially Vaccinated**	5-17	0	0.0%	0.0%
	18-35	0	0.0%	0.0%
	36-49	0	0.0%	0.0%
	50-64	0	0.0%	0.0%
	65+	12	100.0%	12.6%
	Unknown	0	0.0%	0.0%
	Total	12	100.0%	12.6%
Total Hospitalizations			95	

^{*}Data are preliminary and subject to change as more information is gathered, reviewed and quality assurance procedures are applied. The information presented in the table above (hospital admissions by vaccination status) will be limited to cases reported two (2) weeks prior allowing for additional review and quality assurance checks to be applied. *Fully Vaccinated Vaccine breakthrough cases are defined as an individual with a COVID-19 positive laboratory results (PCR/Antigen) and documentation of COVID-19 vaccination that meets the definition of fully vaccinated. (Individuals are considered fully vaccinated ≥2 weeks after receiving the last dose in the COVID-19 vaccine series.) **Partially Vaccinated Vaccine breakthrough cases is defined as an individual with a COVID-19 the first dose in a 2-dose COVID-19 vaccine series.) **Numbers based on hospital admission date within the past 30 days as reported in the OSDH PHIDDO system.

CASES AND DEATHS

New cases (by date of onset) and new deaths (by date of death) of COVID-19 in Oklahoma, February 2020–April 2022



Please note the different axes for new cases (top—from 0 to 20,000 for new cases) and new deaths (bottom—from 0 to 90 for new deaths). COVID-19 Weekly Epidemiology Report / April 24-30, 2022 / Updated May 4, 2022

DEMOGRAPHIC INFORMATION FOR 2022 CASES AS OF MAY 4, 2022

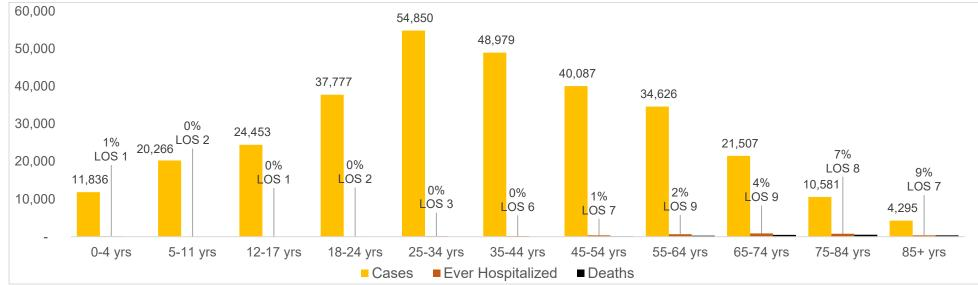
	Case			aths	2022	2022
	count (%) ¹		count (%) ¹		Incidence Rate ²	Mortality Rate
Oklahoma	309,3	35	1,	806	7,770.7	45.4
Gender						
Male	136,932	(44.3)	1,003	(55.5)	6,946.7	50.9
Female	172,403	(55.7)	803	(44.5)	8,579.0	40.0
Unknown	0	(0.0)	0	(0.0)		
Age group						
Under 1- 4	11,836	(3.8)	1	(0.1)	4,668.7	0.4
5-11	20,266	(6.6)	1	(0.1)	5,381.7	0.3
12-17	24,453	(7.9)	0	(0.0)	7,560.5	0.0
18-24	37,777	(12.2)	3	(0.2)	9,889.9	0.8
25-34	54,850	(17.7)	13	(0.7)	10,063.6	2.4
35-44	48,979	(15.8)	41	(2.3)	9,680.6	8.1
45-54	40,087	(13.0)	106	(5.9)	8,885.0	23.5
55-64	34,626	(11.2)	273	(15.1)	7,067.0	55.7
65-74	21,507	(7.0)	475	(26.3)	5,651.6	124.8
75-84	10,581	(3.4)	529	(29.3)	5,354.1	267.7
85+	4,295	(1.4)	364	(20.2)	5,727.7	485.4
Unknown	78	(0.0)	0	(0.0)	·	
Race						
American Indian or Alaska Native	34,729	(11.2)	92	(5.1)	9,087.7	24.1
Asian or Pacific Islander	3,935	(1.3)	10	(0.6)	3,739.9	9.5
Black or African American	17,056	(5.5)	85	(4.7)	5,498.2	27.4
At Least 2 or More Races	934	(0.3)	1	(0.1)	362.8	0.4
White	141,847	(45.9)	1,045	(57.9)	4,848.2	35.7
Unknown/Other	110,834	(35.8)	573	(31.7)	•	
Ethnicity		<u> </u>		<u> </u>		
Hispanic or Latino	18,188	(5.9)	38	(2.1)	4,019.6	8.4
Not Hispanic or Latino	156,396	(50.6)	942	(52.2)	4,432.6	26.7
Unknown/Other	134,751	(43.6)	826	(45.7)	•	

^{1.} Percentages may not add up to 100 due to rounding. 2. Rate per 100,000 population based on 2020 Census Population data.

NEW CASES, HOSPITALIZATIONS, AND DEATHS BY AGE GROUP FOR WEEK OF APR 24-30

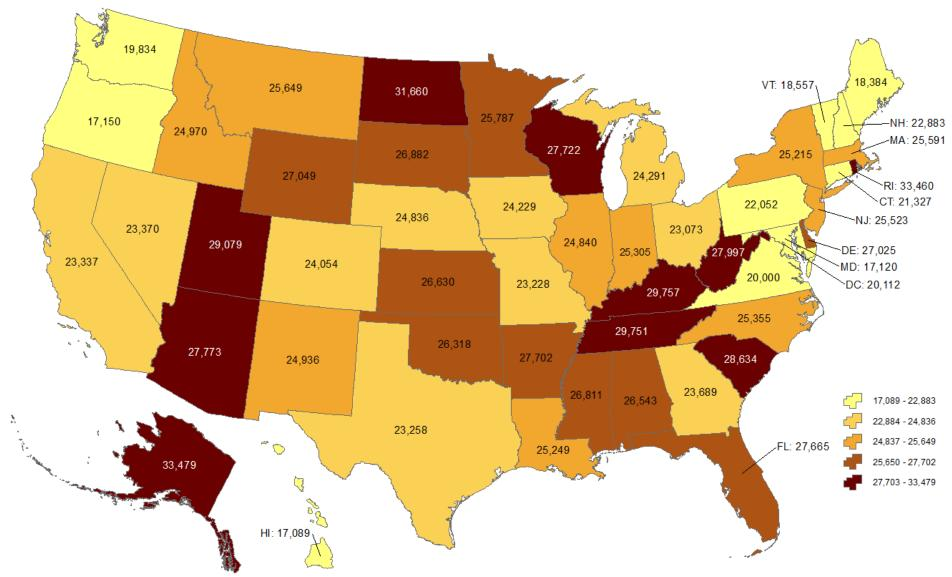
Age group	Percentage of Population Fully Vaccinated	New Cases (%)	New Hospitalizations Reported (%)	New Deaths Confirmed (%)
Under 1- 4	-	37 (4.4%)	-2	-1
5-11	13.6%	20 (2.4%)	1 (12.5%)	0 (0.0%)
12-17	35.7%	35 (4.1%)	-1	0 (0.0%)
18-24	41.9%	85 (10.0%)	-3	1 (1.3%)
25-34	43.6%	154 (18.1%)	0 (0.0%)	-1
35-44	51.8%	127 (14.9%)	-1	6 (7.6%)
45-54	57.5%	96 (11.3%)	5 (62.5%)	11 (13.9%)
55-64	64.4%	111 (13.1%)	-2	19 (24.1%)
65-74	74.8%	105 (12.4%)	4 (50.0%)	7 (8.9%)
75-84	73.8%	47 (5.5%)	6 (75.0%)	17 (21.5%)
85+	68.9%	33 (3.9%)	1 (12.5%)	20 (25.3%)
Unknown	-	0	0	0

2022 CASES, PERCENT HOSPITALIZED, AVERAGE LENGTH OF STAY (JAN-FEB 2022 CASES) AND DEATHS BY AGE GROUP



OKLAHOMA IN COMPARISON Cumulative incidence of reported COVID-19 cases

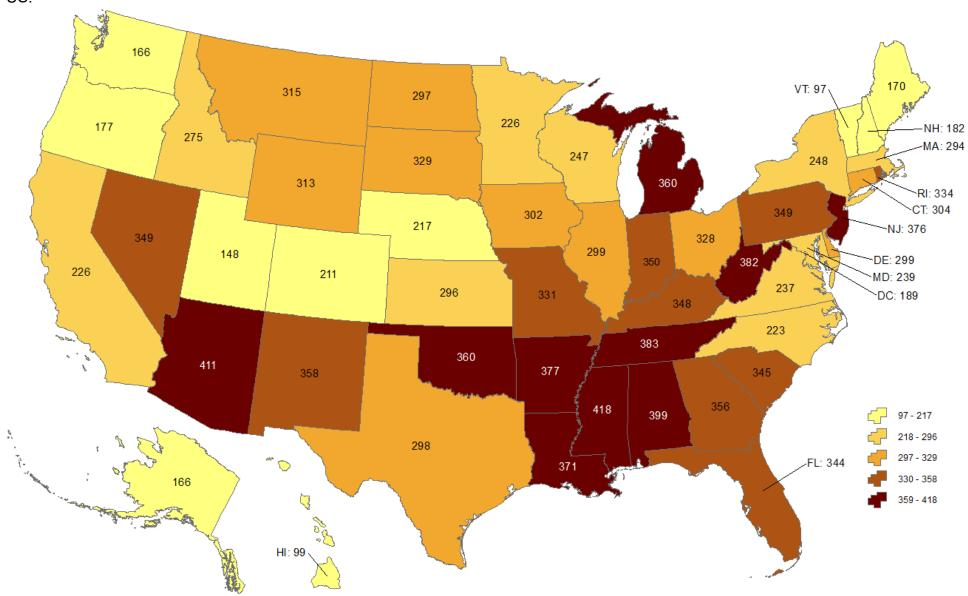
Oklahoma ranks 19 (out of all States and DC) in the cumulative incidence (per 100,000 persons) of reported COVID-19 cases in the US.



Data from CDC. Available at https://www.cdc.gov/covid-data-tracker/index.html Data as of May 3, 2022

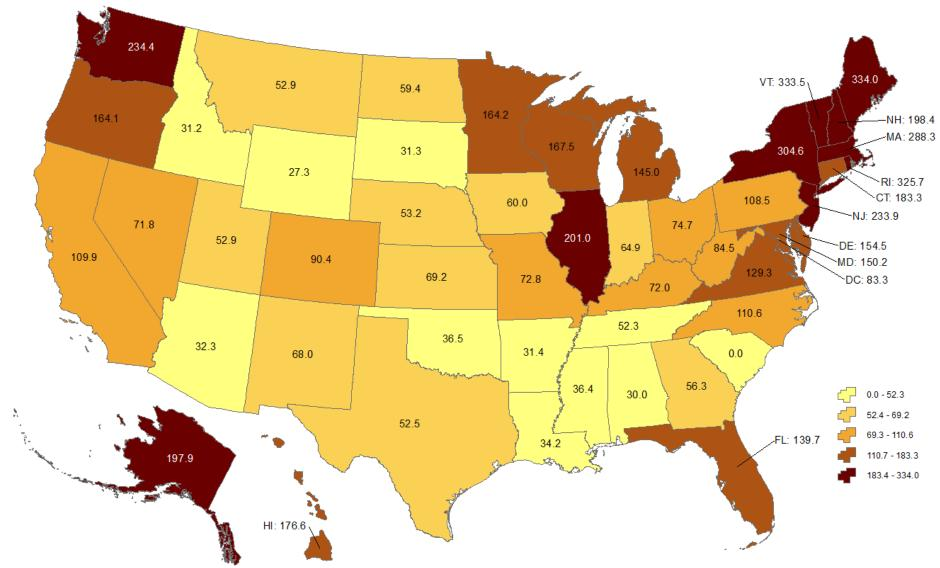
Cumulative death rate of reported COVID-19 cases

Oklahoma ranks **9** (out of all States and DC) in the cumulative death rate (per 100,000 persons) of reported COVID-19 cases in the US.



Cumulative incidence of reported COVID-19 cases in last 7 days

Oklahoma ranks **42** (out of all States and DC) in the cumulative incidence (per 100,000 persons) of reported COVID-19 cases in the last 7 days.

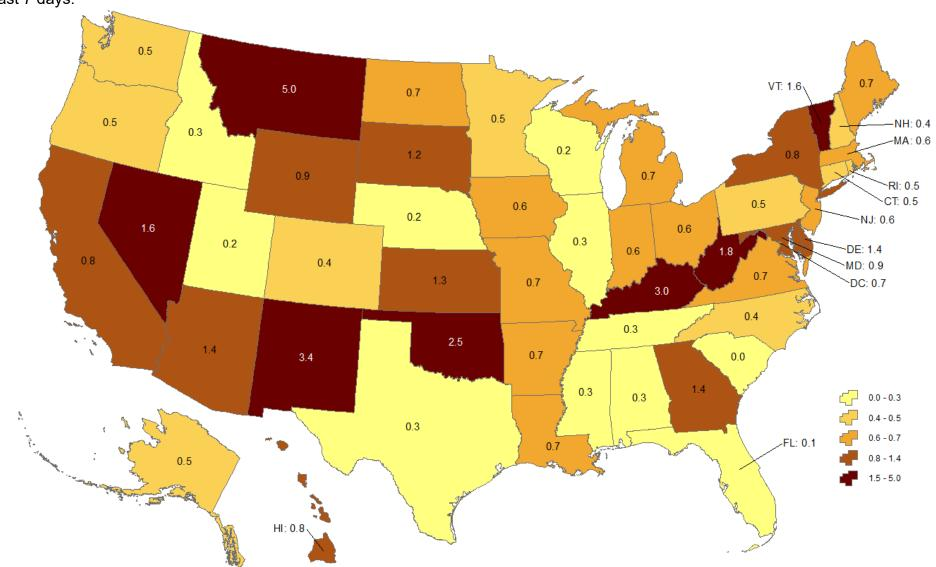


Data from CDC. Available at https://www.cdc.gov/covid-data-tracker/index.html Data as of May 3, 2022

NOTE: Totals per 100,000 people in the last 7 days are calculated as the 7-day moving average of new cases or deaths (May 3, 2022 + 6 preceding days divided by 7) per 100,000 people using the U.S. Census Bureau, 2019.

Cumulative death rate of reported COVID-19 cases in last 7 days

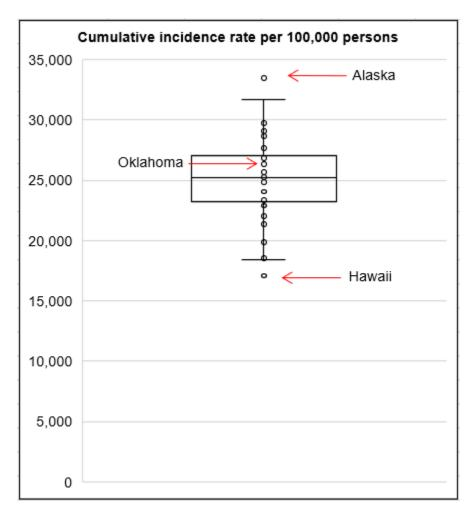
Oklahoma ranks 4 (out of all States and DC) in the cumulative death rate (per 100,000 persons) of reported COVID-19 cases in the last 7 days.

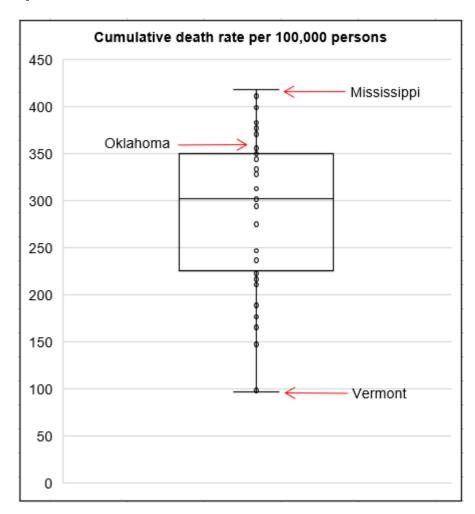


Data from CDC. Available at https://www.cdc.gov/covid-data-tracker/index.html: Data as of May 3, 2022

NOTE: Totals per 100,000 people in the last 7 days are calculated as the 7-day moving average of new cases or deaths (May 3, 2022 + 6 preceding days divided by 7) per 100,000 people using the U.S. Census Bureau, 2019.

Cumulative incidence and cumulative death rate of reported COVID-19 cases





Interpretation: Oklahoma has cumulative incidence rate that is **below the 75**th **percentile** of the US and cumulative death rate that is **above the 75**th **percentile** for the US.

Data from CDC. Available at https://www.cdc.gov/covid-data-tracker/index.html Data as of May 3, 2022

.....

OKLAHOMA EXCESS DEATH ANALYSIS

- + indicates observed count above threshold
- g Predicted number of deaths from all causes
- average expected number of deaths
- upper bound threshold for excess deaths

Weekly number of deaths (from all causes)

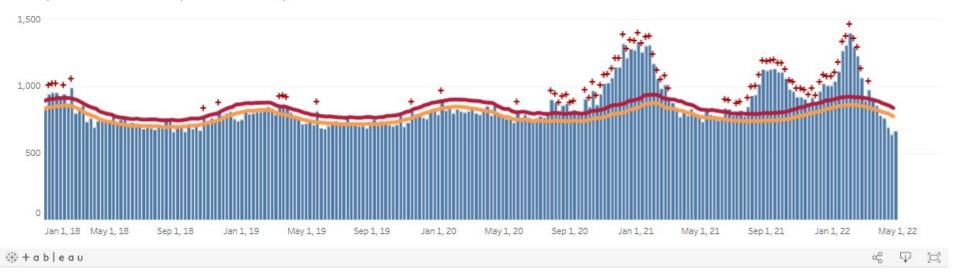


Figure notes: Contains data up to the week-ending date of April 23, 2022. Data in recent weeks are incomplete. Only 60% of the death records are submitted to NCHS within 10 days of the date of death, and completeness varies by jurisdiction.

Source: CDC, National Center for Health Statistics, https://www.cdc.gov/nchs/nvss/vsrr/covid19/excess_deaths.htm#dashboard, May 4, 2022 1:45 PM

COVID-19 LONG TERM CARE FACILITY CASES, Week Ending 4/17/22

Provider Name	County	Current Census	Resident Cases	Staff Cases
ACCEL AT CRYSTAL PARK	Oklahoma			
ADA CARE CENTER	Pontotoc	47	0	0
AMBASSADOR MANOR NURSING CENTER	Tulsa	101	0	0
ANADARKO NURSING & REHAB	Caddo	64	0	0
ANTLERS MANOR	Pushmataha	34	0	0
ARBOR VILLAGE	Creek	61	0	0
ARTESIAN HOME	Murray	37	0	0
ASCENSION LIVING VIA CHRISTI VILLAGE PONCA CITY	Kay	58	0	0
ASPEN HEALTH AND REHAB	Tulsa	83	0	0
ATOKA MANOR	Atoka	30	0	0
AYERS NURSING HOME	Kiowa	*	*	*
BALLARD NURSING CENTER	Pontotoc	45	0	0
BAPTIST VILLAGE OF HUGO	Choctaw	47	0	0
BAPTIST VILLAGE OF OKLAHOMA CITY	Oklahoma	83	0	0
BAPTIST VILLAGE OF OWASSO	Tulsa	65	0	0
BARNSDALL NURSING HOME	Osage	28	0	0
BARTLESVILLE HEALTH AND REHABILITATION COMMUNITY	Washington	64	0	0
BEACON RIDGE	Creek	54	0	0
BEADLES NURSING HOME	Woods	49	0	0
BEARE MANOR	Pittsburg	32	0	0
BEAVER COUNTY NURSING HOME	Beaver	37	0	0
BELL AVENUE NURSING CENTER	Beckham	46	0	0
BELLEVUE HEALTH & REHABILITATION CENTER	Oklahoma	129	0	0
BETTY ANN NURSING CENTER	Delaware	53	0	0
BINGER NURSING AND REHABILITATION	Caddo	43	0	0
BLUE RIVER HEALTHCARE, INC	Johnston	43	0	0
BOYCE MANOR NURSING HOME	Hughes	44	0	0
BRADFORD VILLAGE HEALTHCARE CENTER	Oklahoma	91	0	0
BRENTWOOD EXTENDED CARE & REHAB	Muskogee	*	0*	0*
BROADWAY LIVING CENTER	Cleveland	89	0	0
BROADWAY MANOR NURSING HOME	Muskogee	63	0	0
BROKEN ARROW NURSING HOME, INC	Tulsa	62	17	0
BROKEN BOW NURSING HOME	McCurtain	50*	0*	0*
BROOKSIDE NURSING CENTER	Marshall	50	0	0
BROOKWOOD SKILLED NURSING AND THERAPY	Oklahoma	100	0	0
BURFORD MANOR	Murray	45	0	0

Provider Name	County	Current Census	Resident Cases	Staff Cases
CALERA MANOR	Bryan	70	0	0
CALLAWAY NURSING HOME	Murray	44	0	0
CAPITOL HILL SKILLED NURSING AND THERAPY	Oklahoma	48	0	0
CARNEGIE NURSING HOME, INC.	Caddo	26	0	0
CEARU MEDICAL RESORT	Tulsa	40	0	0
CEDAR CREST MANOR	Comanche	63	0	0
CEDARCREST CARE CENTER	Tulsa	55	0	0
CHANDLER THERAPY & LIVING CENTER LLC	Lincoln	35	0	0
CHECOTAH NURSING CENTER	McIntosh	31	0	0
CHEROKEE COUNTY NURSING CENTER	Cherokee	96	0	0
CHICKASHA NURSING CENTER, INC	Grady	35	0	0
CHOCTAW NATION NURSING HOME	Pushmataha	24	0	0
CIMARRON NURSING CENTER	Kingfisher	56	0	0
CIMARRON POINTE CARE CENTER	Creek	34	0	0
CLAREMORE SKILLED NURSING AND THERAPY	Rogers	80	0	0
CLEVELAND MANOR NURSING HOME	Pawnee	45	0	0
CLINTON THERAPY & LIVING CENTER	Custer	36	0	0
COLONIAL MANOR II	Harmon	38	0	0
COLONIAL MANOR NURSING HOME, INC	Tulsa	46	0	0
COLONIAL PARK MANOR	Okfuskee	65	0	0
COLONIAL TERRACE CARE CENTER	Mayes		0	0
COMMUNITY HEALTH CARE OF GORE	Sequoyah	42	0	0
COMMUNITY HEALTH CENTER	Grant	37	0	0
CORDELL CHRISTIAN HOME	Washita	37	0	0
CORN HERITAGE VILLAGE AND REHAB	Washita	72	0	0
CORN HERITAGE VILLAGE AND REHAB OF WEATHERFORD	Custer	67	0	0
COTTONWOOD CREEK SKILLED NURSING & THERAPY	Grady	65	0	0
COUNTRY CLUB CARE NURSING AND REHABILITATION	Stephens	56	0	0
COUNTRYSIDE ESTATES	Muskogee	73	0	0
COVENANT LIVING AT INVERNESS	Creek	22	0	0
COWETA MANOR NURSING HOME	Wagoner	63	0	0
CROSS TIMBERS NURSING AND REHABILITATION	Oklahoma	80	0	0
DR W F & MADA DUNAWAY MANOR	Texas	41	0	0
DRUMRIGHT NURSING HOME	Creek	37	0	0
EASTGATE VILLAGE RETIREMENT CENTER	Muskogee	71	0	0
EASTWOOD MANOR	Ottawa	37	0	0
EDMOND HEALTH CARE CENTER	Oklahoma	84	0	0
EL RENO POST-ACUTE REHABILITATION CENTER	Canadian	35	0	0

Provider Name	County	Current Census	Resident Cases	Staff Cases
ELK CITY NURSING AND REHABILITATION CENTER	Beckham	47	0	0
ELK CROSSING	Stephens	79	0	0
ELMBROOK HOME	Carter	59	0	0
ELMWOOD MANOR NURSING HOME	Seminole	38	0	0
EMERALD CARE CENTER CLAREMORE	Rogers	109	0	0
EMERALD CARE CENTER MIDWEST	Oklahoma			
EMERALD CARE CENTER SOUTHWEST LLC	Oklahoma	56*	0*	0*
EMERALD CARE CENTER TULSA	Tulsa	55	0	0
ENGLISH VILLAGE SKILLED NURSING AND THERAPY	Jackson	61	0	0
ENID SENIOR CARE	Garfield	58	0	0
EPWORTH VILLA HEALTH SERVICES	Oklahoma	64	0	0
EUFAULA MANOR NURSING AND REHABILITATION CENTER	McIntosh	47	0	0
FAIRFAX MANOR	Osage	22	0	0
FAIRMONT SKILLED NURSING AND THERAPY	Oklahoma	89	0	1
FAIRVIEW FELLOWSHIP HOME FOR SENIOR CITIZENS, INC	Major	58	0	0
FAMILY CARE CENTER OF KINGSTON	Marshall			
FIRST SHAMROCK CARE CENTER	Kingfisher	*	0*	0*
FOREST HILLS CARE AND REHABILITATION CENTER	Tulsa	104*	0*	0*
FORREST MANOR NURSING CENTER	Washington	58*	0*	0*
FORT GIBSON NURSING HOME	Muskogee	38	0	0
FOUNTAIN VIEW MANOR, INC	Okmulgee	74	0	0
FOUR SEASONS REHABILITATION & CARE	Bryan	49	0	0
FRANCISCAN VILLA	Tulsa	78	0	0
GARLAND ROAD NURSING & REHAB CENTER	Garfield	85	0	0
GLENHAVEN RETIREMENT VILLAGE	Grady	47	0	0
GLENWOOD SKILLED NURSING AND THERAPY	Tulsa	73	0	0
GOLDEN AGE NURSING HOME OF GUTHRIE, LLC	Logan	97	0	0
GOLDEN OAKS VILLAGE	Garfield	59	0	0
GRACE SKILLED AND NURSING THERAPY NORMAN	Cleveland	100	0	0
GRACE SKILLED NURSING AND THERAPY JENKS	Tulsa	112	0	0
GRACEWOOD HEALTH & REHAB	Tulsa	64	0	0
GRAN GRANS PLACE	Canadian	31	0	0
GRAND LAKE VILLA	Delaware	63	0	0
GREEN COUNTRY CARE CENTER	Tulsa	76	0	0
GREENBRIER NURSING HOME	Garfield	102	0	0
GREGSTON NURSING HOME, INC.	Stephens	58	0	0
GROVE NURSING CENTER	Delaware	44	0	0
HARRAH NURSING CENTER	Oklahoma	65	0	0

Provider Name	County	Current Census	Resident Cases	Staff Cases
HASKELL CARE CENTER	Muskogee	41	0	0
HASKELL COUNTY NURSING CENTER, INC	Haskell	52	0	0
HEARTSWORTH CENTER FOR NURSING & REHABILITATION	Craig	71	0	0
HEAVENER NURSING & REHAB	Le Flore	60	0	0
HENNESSEY NURSING & REHAB	Kingfisher	33	0	0
HENRYETTA COMMUNITY SKILLED HEALTHCARE & REHAB	Okmulgee	26	0	0
HENSLEY NURSING & REHAB	Beckham	34	0	0
HERITAGE AT BRANDON PLACE HEALTH & REHABILITATION	Oklahoma	60	0	0
HERITAGE HILLS LIVING & REHABILITATION CENTER	Pittsburg	61	0	0
HERITAGE MANOR	Oklahoma	52	0	0
HERITAGE PARK	Oklahoma	48	0	0
HERITAGE SKILLED NURSING AND THERAPY	Pottawatomie	65	0	0
HERITAGE VILLA NURSING CENTER	Washington	63	0	0
HERITAGE VILLAGE NURSING HOME	Hughes	63	0	0
HIGHER CALL NURSING CENTER	Ottawa	*	*	*
HIGHLAND PARK HEALTH CARE	Okmulgee	64	0	0
HILL NURSING HOME, INC.	McCurtain	29	0	0
HILLCREST MANOR NURSING CENTER	Kay	40	0	0
HOBART NURSING & REHAB	Kiowa	32	0	0
HOLIDAY HEIGHTS HEALTHCARE	Cleveland	40	0	0
HOMESTEAD OF HUGO	Choctaw	47	0	0
IGNITE MEDICAL RESORT ADAMS PARC	Washington	52	0	0
IGNITE MEDICAL RESORT NORMAN, LLC	Cleveland	36	0	0
IGNITE MEDICAL RESORT OKC, LLC	Oklahoma	66	0	0
JAN FRANCES CARE CENTER	Pontotoc	42	0	0
KINGWOOD SKILLED NURSING AND THERAPY	Oklahoma	53	0	0
LAKE COUNTRY NURSING CENTER	Love	52	0	0
LAKELAND MANOR, INC	Carter	37	0	0
LAKEVIEW NURSING & REHAB	McIntosh	48	0	0
LANDMARK OF MIDWEST CITY REHABILITATION AND NURSIN	Oklahoma	63	0	0
LANE NURSING & VENTILATOR CARE	Rogers	40	0	0
LATIMER NURSING HOME	Latimer	23	0	0
LEISURE VILLAGE HEALTH CARE CENTER	Tulsa	80*	0*	0*
LEXINGTON NURSING HOME, INC.	Cleveland	46	0	0
LINDSAY NURSING & REHAB	Garvin	43	0	0
LINWOOD VILLAGE NURSING & RETIREMENT APTS	Payne	38	0	0
MAGNOLIA CREEK SKILLED NURSING AND THERAPY	Jackson	77	0	0
MANGUM SKILLED NURSING AND THERAPY	Greer	36	0	0

Provider Name	County	Current Census	Resident Cases	Staff Cases
MAPLE HEALTHCARE AND REHAB	Ottawa	15	0	0
MAPLE LAWN NURSING AND REHABILITATION	Blaine	37	0	0
MAPLEWOOD CARE CENTER	Tulsa	114	0	0
MARLOW NURSING & REHAB	Stephens	25	0	0
MCALESTER NURSING & REHAB	Pittsburg	43	0	0
MCLOUD NURSING CENTER	Pottawatomie	44	0	0
MCMAHON-TOMLINSON NURSING CENTER	Comanche	80	0	0
MEADOWBROOK NURSING CENTER	Mayes	28	0	0
MEADOWLAKE ESTATES	Cleveland	102	0	0
MEDICAL PARK WEST REHABILITATION & SKILLED CARE	Cleveland	89	0	0
MEDICALODGES DEWEY	Washington	39	0	0
MEEKER NURSING CENTER	Lincoln	35	0	0
MEMORIAL HEIGHTS NURSING CENTER	McCurtain	52	0	0
MEMORIAL NURSING CENTER	Tillman	20	0	0
MEMORY CARE CENTER AT EMERALD	Rogers	56	0	0
MERIDIAN NURSING HOME	Stephens	35	0	0
MIAMI NURSING CENTER, LLC	Ottawa	60	0	0
MID-DEL SKILLED NURSING AND THERAPY	Oklahoma	45	0	0
MITCHELL MANOR	Pittsburg	64	0	0
MONROE MANOR	Delaware	41	0	0
MONTEREAU, INC	Tulsa	69	0	0
MONTEVISTA REHABILITATION AND SKILLED CARE	Comanche	95	0	0
MOORELAND HERITAGE MANOR	Woodward	31	0	0
MUSCOGEE (CREEK) NATION SKILLED NURSING FACILITY	Okmulgee	6*	0*	0*
MUSKOGEE NURSING CENTER	Muskogee	33	0	0
NEW HOPE RETIREMENT & CARE CENTER	Pittsburg	48	0	0
NOBLE HEALTH CARE CENTER	Cleveland	79	0	0
NORTH COUNTY CENTER FOR NURSING AND REHABILITATION	Tulsa	30	0	0
NORTH WINDS LIVING CENTER	Oklahoma	23*	0*	0*
NORTHWEST NURSING CENTER	Oklahoma	64	0	0
NOWATA NURSING CENTER	Nowata	31	0	0
OAK HILLS LIVING CENTER	Oklahoma	102	0	0
OAKRIDGE NURSING CENTER	Bryan	51	0	0
OK VETERANS CENTER, TALIHINA	Latimer	*	*	*
OKEMAH CARE CENTER	Okfuskee	44	0	0
OKLAHOMA MEMORY CARE INSTITUTE	Tulsa	13	0	0
OSAGE NURSING HOME, LLC	Nowata	27	0	0
PARC PLACE MEDICAL RESORT	Oklahoma	*	*	*

Provider Name	County	Current Census	Resident Cases	Staff Cases
PARK PLACE HEALTHCARE AND REHAB	Oklahoma	25	0	0
PARKHILL NORTH NURSING HOME	Mayes	37	0	0
PARKLAND MANOR LIVING CENTER	Lincoln	23	0	0
PAULS VALLEY CARE CENTER	Garvin	22	0	0
PERRY GREEN VALLEY NURSING CENTER, LLC	Noble	46	0	0
PLEASANT VALLEY HEALTH CARE CENTER	Muskogee	69	0	0
POCOLA HEALTH AND REHAB	Le Flore	40	0	0
PONCA CITY NURSING & REHABILITATION CENTER	Kay	71	0	0
PURCELL CARE CENTER	McClain	30	0	0
QUAIL RIDGE LIVING CENTER, INC	Delaware	68	0	0
QUINTON MANOR	Pittsburg	*	0*	0*
RAINBOW HEALTH CARE COMMUNITY AND RAINBOW ASSISTED	Creek	74	0	0
RAINBOW TERRACE CARE CENTER	Okfuskee	30	0	0
RANCH TERRACE NURSING HOME	Creek	36*	0*	0*
RANCHWOOD NURSING CENTER	Canadian	117	0	0
RIVER OAKS SKILLED NURSING AND THERAPY	Canadian	72	0	0
RIVER VALLEY SKILLED NURSING AND THERAPY	Custer	58	0	0
RIVERSIDE HEALTH SERVICES	Le Flore	35	0	0
ROLLING HILLS CARE CENTER	Rogers	52	0	0
RUTH WILSON HURLEY MANOR	Coal	38	0	0
SAINT SIMEONS EPISCOPAL HOME	Tulsa		0	0
SAND SPRINGS NURSING AND REHABILITATION	Tulsa	45	0	0
SEILING NURSING CENTER	Dewey	23	0	0
SEMINOLE CARE AND REHABILITATION CENTER	Seminole	89	0	0
SEMINOLE PIONEER NURSING HOME	Seminole	44	0	0
SENIOR SUITES HEALTHCARE	Tulsa	80*	0*	0*
SENIOR VILLAGE HEALTHCARE	McClain	39	0	0
SEQUOYAH EAST NURSING CENTER, LLC	Sequoyah	51	0	0
SEQUOYAH MANOR, LLC	Sequoyah	58	0	0
SEQUOYAH POINTE LIVING CENTER	Tulsa	47	0	0
SEQUOYAH POINTE SKILLED NURSING AND THERAPY	Cherokee	54	0	0
SHADY REST CARE CENTER	Mayes	33	0	0
SHANOAN SPRINGS NURSING AND REHABILITATION	Grady	25	0	0
SHARE MEDICAL CENTER	Woods	34	0	0
SHATTUCK NURSING CENTER	Ellis	43	0	0
SHAWN MANOR NURSING HOME	Kay	32	0	0
SHAWNEE CARE CENTER	Pottawatomie	57	0	0
SHAWNEE COLONIAL ESTATES NURSING HOME	Pottawatomie	72	0	0

Provider Name	County	Current Census	Resident Cases	Staff Cases
SHERWOOD MANOR NURSING HOME	Tulsa	61*	0*	0*
SIENNA EXTENDED CARE & REHAB	Oklahoma	80	0	0
SKIATOOK NURSING HOME,LLC	Osage	35	0	0
SKYVIEW NURSING CENTER	Oklahoma	*	0*	0*
SOUTH PARK EAST	Oklahoma	27	0	0
SOUTH POINTE REHABILITATION AND CARE CENTER	Oklahoma	149	0	0
SOUTHBROOK HEALTHCARE, INC	Carter	40	0	0
SOUTHERN HILLS REHABILITATION CENTER	Tulsa	65	0	0
SOUTHERN OAKS CARE CENTER	Pawnee	34	0	0
SOUTHERN POINTE LIVING CENTER	Bryan	46	0	0
SPANISH COVE HOUSING AUTHORITY	Canadian	38	0	0
SPIRO NURSING HOME, INC.	Le Flore	54	0	0
ST. ANN'S SKILLED NURSING AND THERAPY	Oklahoma	98	0	0
STILLWATER CREEK SKILLED NURSING AND THERAPY	Payne	68	0	0
STILWELL NURSING AND REHAB	Adair	56	0	0
STROUD HEALTH CARE CENTER SOUTH	Lincoln	51	0	0
SUMMERS HEALTHCARE, LLC	Blaine	24	0	0
SUNSET ESTATES OF PURCELL	McClain	46	0	0
TALIHINA MANOR	Le Flore	27	0	0
TEMPLE MANOR NURSING HOME	Cotton	38	0	0
THE COMMONS	Garfield	77	0	0
THE COTTAGE EXTENDED CARE	Tulsa	80	0	0
THE FOUNTAINS AT CANTERBURY	Oklahoma	39	0	1
THE GARDENS	Creek	44	0	0
THE GOLDEN RULE HOME	Pottawatomie	52	0	0
THE GRAND AT BETHANY SKILLED NURSING AND THERAPY	Oklahoma	95	0	0
THE HEALTH CENTER AT CONCORDIA	Oklahoma	29	0	0
THE HIGHLANDS AT OWASSO	Tulsa	80	0	0
THE KING'S DAUGHTERS & SONS NURSING HOME	Bryan	46	0	0
THE LAKES	Oklahoma	54	0	0
THE LIVING CENTER	Garfield	24	0	0
THE LODGE AT BROOKLINE	Oklahoma	34	0	0
THE OAKS HEALTHCARE CENTER	Le Flore	*	0*	0*
THE REGENCY SKILLED NURSING AND THERAPY	Pottawatomie	93	0	0
THE SPRINGS SKILLED NURSING AND THERAPY	Muskogee	88	0	0
THE TIMBERS SKILLED NURSING AND THERAPY	Oklahoma	98	0	0
THE VILLAGES AT SOUTHERN HILLS	Tulsa	104	0	0
THE WILSHIRE SKILLED NURSING AND THERAPY	Oklahoma	0	0	0

Provider Name	County	Current Census	Resident Cases	Staff Cases
THE WOLFE LIVING CENTER AT SUMMIT RIDGE	Oklahoma	37	0	0
THUNDER CARE AND REHABILITATION	Cleveland	75	0	0
TIDWELL LIVING CENTER	Latimer	33	0	0
TOWN OF VICI NURSING HOME	Dewey	40	0	0
TRINITY WOODS, INC.	Tulsa	53	0	0
TULSA NURSING CENTER	Tulsa	88	0	0
TUSCANY VILLAGE NURSING CENTER	Oklahoma	108	0	0
TUTTLE CARE CENTER	Grady	39	0	0
24TH PLACE	Cleveland	57	0	0
UNIVERSITY PARK SKILLED NURSING AND THERAPY MEMORY	Cherokee	62	0	0
UNIVERSITY VILLAGE RETIREMENT COMMUNITY	Tulsa	74	0	0
VIAN NURSING & REHAB, LLC	Sequoyah	47	0	0
VILLAGE HEALTH CARE CENTER	Tulsa	46	0	0
WAGONER HEALTH & REHAB	Wagoner	52	0	0
WALNUT GROVE LIVING CENTER	Pittsburg	61	0	0
WARR ACRES NURSING CENTER	Oklahoma	39	0	0
WASHITA VALLEY LIVING CENTER	Garvin	43	0	0
WESTBROOK HEALTHCARE, INC	Jefferson	31	0	0
WESTERN SKILLED NURSING AND THERAPY	Harper	26	0	0
WESTHAVEN NURSING HOME	Payne	67	0	0
WEWOKA HEALTHCARE CENTER	Seminole	29	0	0
WHISPERING OAKS	Carter			
WILDEWOOD SKILLED NURSING AND THERAPY	Oklahoma	61	0	0
WILKINS HEALTH & REHABILITATION COMMUNITY	Stephens	101	0	0
WILLOW CREEK HEALTH CARE	Logan	52	0	0
WILLOW HAVEN NURSING HOME	Kay	31	0	0
WILLOW PARK HEALTH CARE CENTER	Comanche	59	0	0
WILSON NURSING CENTER	Carter	25	0	0
WINDRIDGE NURSING AND REHABILITATION CENTER	Ottawa	36	0	0
WINDSOR HILLS NURSING CENTER	Oklahoma	67	0	0
WOODLANDS SKILLED NURSING AND THERAPY	Okmulgee	56	0	0
WOODVIEW HOME, INC.	Carter	35	0	0
WOODWARD SKILLED NURSING AND THERAPY	Woodward	58	0	0
YORK MANOR NURSING HOME	Muskogee	45	0	0
ZARROW POINTE	Tulsa	54	0	0

Source: Data from COVID-19 Nursing Home Data Week ending 4/17/2022

Notes: *Facility did not report data/had missing data for 1 or more weeks.

Additional data can be found at https://data.cms.gov/covid-19/covid-19-nursing-home-data

ACKNOWLEDGEMENT

The weekly report is made by possible through the efforts of county and city public health and healthcare professionals.

.....

NOTES

Every effort is made to ensure accuracy and the data is up-to-date for the time period reported.

DISCLAIMER

The purpose of publishing aggregated statistical COVID-19 data through the OSDH Dashboard, the Executive Order Report, and the Weekly Epidemiology and Surveillance Report is to support the needs of the general public in receiving important and necessary information regarding the state of the health and safety of the citizens of Oklahoma. These resources may be used only for statistical purposes and may not be used in any way that would determine the identity of any reported cases.