OKLAHOMA COVID-19 WEEKLY REPORT

Weekly Epidemiology and Surveillance Report April 10 - 16, 2022



PURPOSE To provide up-to-date weekly epidemiological data on COVID-19 in Oklahoma.

WEEKLY SUMMARY FOR APRIL 10-16, 2022

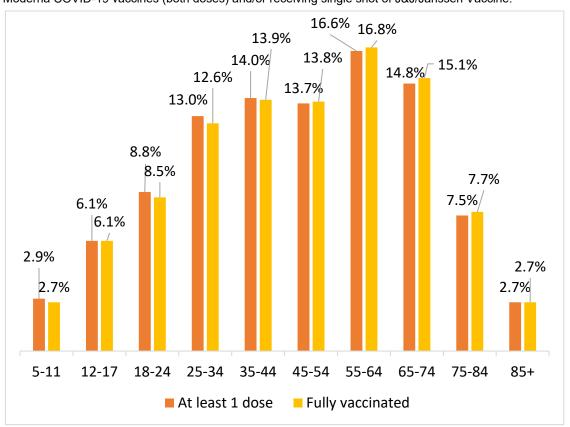
Cases ¹	
Previously Reported Cases	1,036,479
New Cases week of April 10 – April 16	498
Total Cumulative Cases	1,038,224
Deaths ²	
Previously Reported Deaths	14,166
Newly Reported Deaths	53
Total Deaths	14,219

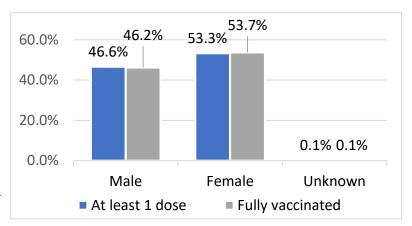
^{1.} Weekly case total is based on the number of cases with a symptom onset/specimen collection date in the given time frame. The cumulative total includes new cases as well as older cases identified as a result of delayed reported. 2. Newly reported deaths had dates of death ranging from August. 2021 to April 2022 with the majority occurring in February 2022. Please refer to the graph on page 9 which shows when newly reported deaths occurred.

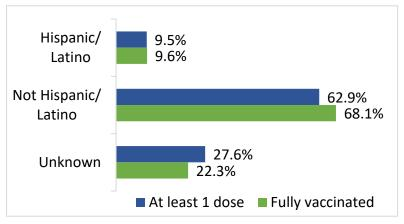
COVID- 19 VACCINE DATA BY TOTAL AND KEY METRICS¹

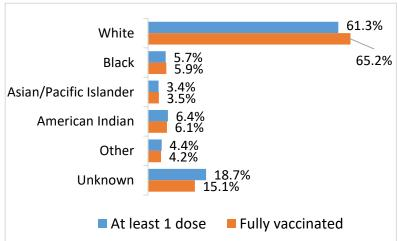
	April 13 - April 19	Total Number
Doses Administered	24,488	4,781,444
At least 1 dose ²	3,343	2,216,538
Fully vaccinated ³	3,464	1,877,443

- 1. Doses administered amount does not include doses administered by federal entities in Oklahoma.
- 2. At least one does refers to individuals (ages 5 years+) receiving Pfizer and Moderna COVID-19 vaccines and/or receiving single shot of J&J/Janssen Vaccine.
- 3. Fully vaccinated refers to individuals (ages 5 years+) fully vaccinated after receiving either Pfizer and/or Moderna COVID-19 vaccines (both doses) and/or receiving single shot of J&J/Janssen Vaccine.









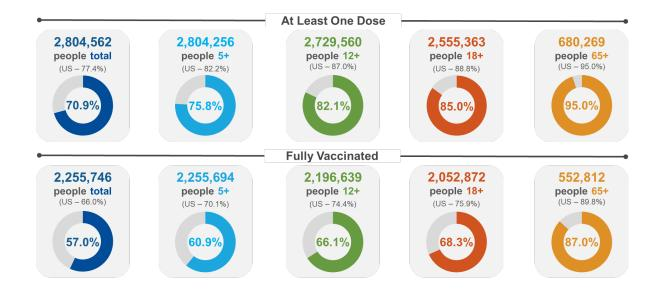
Source: COVID-19 Vaccination Reporting Specification Dataset Oklahoma State Immunization

Information System (OSIIS). Data reflect information entered as of 11:59PM 4/19/2022. Data does not include doses administered by federal entities in Oklahoma

COVID-19 VACCINATIONS IN OKLAHOMA - FEDERAL AND STATE, AS OF APRIL 19, 2022

	Count*	Adult Rate per 100K
Total Doses Administered	5,870,113	179,619
Additional doses (booster/3rd) Administered	841,654	Na

^{*}Includes state and federal administered doses.



Percent of 5+ Population with At Least 1 Dose-Oklahoma Counties

County	At Least 1 Dose (%)	County	At Least 1 Dose (%)	County	At Least 1 Dose (%)	County	At Least 1 Dose (%)	County	At Least 1 Dose (%)
Adair	58.6%	Cotton	62.9%	Jackson	67.5%	McIntosh	65.3%	Roger Mills	44.2%
Alfalfa	53.5%	Craig	71.0%	Jefferson	53.0%	Murray	55.2%	Rogers	58.8%
Atoka	43.7%	Creek	54.5%	Johnston	54.0%	Muskogee	70.8%	Seminole	66.7%
Beaver	40.1%	Custer	61.2%	Kay	54.2%	Noble	77.9%	Sequoyah	56.8%
Beckham	50.8%	Delaware	57.3%	Kingfisher	58.5%	Nowata	61.7%	Stephens	60.6%
Blaine	57.6%	Dewey	30.4%	Kiowa	63.6%	Okfuskee	55.8%	Texas	59.4%
Bryan	55.3%	Ellis	42.4%	Latimer	41.6%	Oklahoma	88.8%	Tillman	62.8%
Caddo	81.4%	Garfield	63.7%	LeFlore	49.0%	Okmulgee	52.2%	Tulsa	82.1%
Canadian	77.6%	Garvin	58.2%	Lincoln	51.2%	Osage	44.4%	Wagoner	60.4%
Carter	58.3%	Grady	49.4%	Logan	44.7%	Ottawa	51.0%	Washington	60.3%
Cherokee	70.7%	Grant	52.7%	Love	55.1%	Pawnee	61.9%	Washita	49.2%
Choctaw	45.0%	Greer	44.5%	Major	59.7%	Payne	62.9%	Woods	51.3%
Cimarron	42.7%	Harmon	61.4%	Marshall	58.9%	Pittsburg	57.4%	Woodward	46.7%
Cleveland	74.9%	Harper	53.8%	Mayes	57.4%	Pontotoc	65.9%		
Coal	49.9%	Haskell	50.9%	McClain	61.4%	Pottawatomie	65.1%		
Comanche	79.9%	Hughes	57.0%	McCurtain	46.4%	Pushmataha	43.3%		

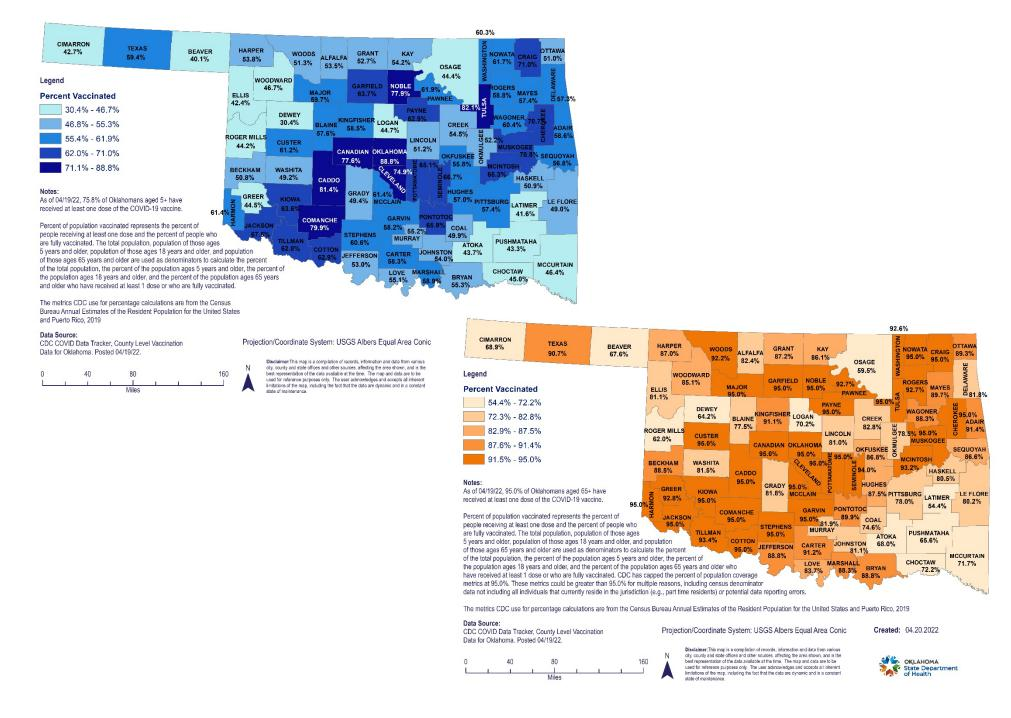
Source: CDC COVID Data Tracker - COVID-19 Vaccinations in the United States and COVID-19 Integrated County View. Posted: 4/19/2022

STATE ADMINISTERED COVID- 19 VACCINATION DEMOGRAPHICS*

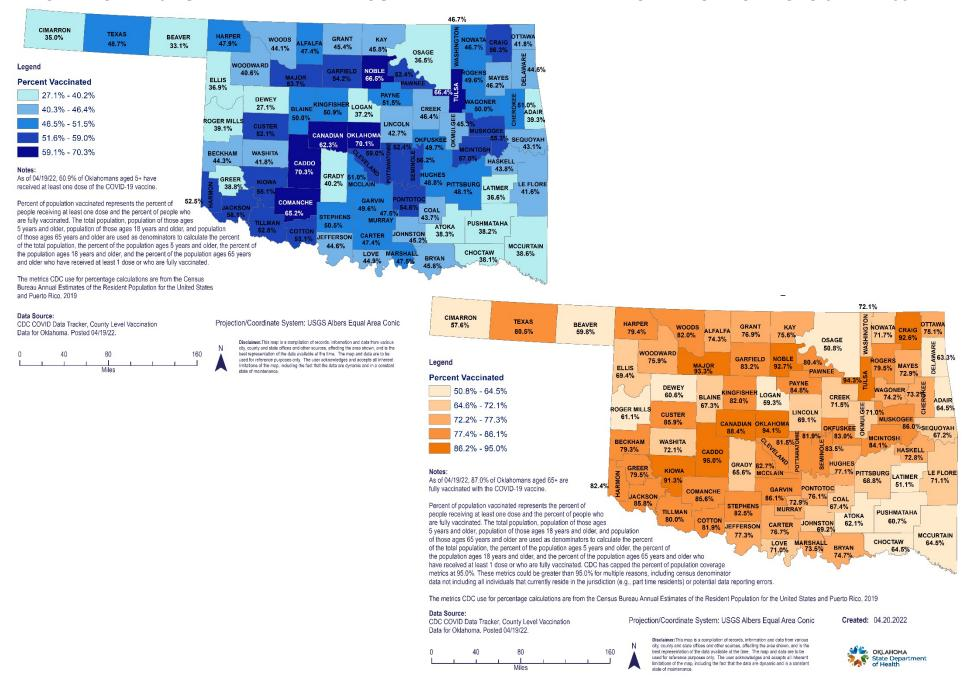
		Total Population ≥5 years of age	People who received at least 1 dose	People who are fully vaccinated
Oklahoma		3,727,267	2,216,538 (59.5%)	1,877,443 (50.4%)
Gender				
	Male	1,841,326 (49.4%)	1,031,979 (56.0%)	866,490 (47.1%)
	Female	1,885,941 (50.6%)	1,181,516 (62.6%)	1,009,018 (53.5%)
	Unknown		3,043	1,935
Age group				
	5-11	376,571 (10.1%)	63,339 (16.8%)	50,622 (13.4%)
	12-17	323,433 (8.7%)	134,680 (41.6%)	114,776 (35.5%)
	18-24	381,974 (10.2%)	196,048 (51.3%)	159,412 (41.7%)
	25-34	545,036 (14.6%)	287,259 (52.7%)	236,753 (43.4%)
	35-44	505,948 (13.6%)	309,732 (61.2%)	261,364 (51.7%)
	45-54	451,176 (12.1%)	304,366 (67.5%)	259,081 (57.4%)
	55-64	489,970 (13.1%)	366,956 (74.9%)	314,796 (64.2%)
	65-74	380,547 (10.2%)	327,277 (86.0%)	283,893 (74.6%)
	75-84	197,625 (5.3%)	166,836 (84.4%)	145,230 (73.5%)
	85+	74,987 (2.0%)	59,886 (79.9%)	51,492 (68.7%)
Race				
	White	2,889,695 (77.5%)	1,358,665 (47.0%)	1,223,304 (42.3%)
	Black	330,151 (8.9%)	126,961 (38.5%)	110,708 (33.5%)
	Asian/PI	107,435 (2.9%)	76,192 (70.9%)	66,378 (61.8%)
	American Indian	399,986 (10.7%)	141,508 (35.4%)	114,395 (28.6%)
	Other	-	98,466	79,499
	Unknown	-	414,746	283,159
Ethnicity				
	Hispanic or Latino	403,212 (10.8%)	210,653 (52.2%)	180,605 (44.8%)
	Not Hispanic or Latino	3,324,055 (89.2%)	1,393,885 (41.9%)	1,278,320 (38.5%)
	Unknown	-	612,000	418,518

Note: Fully vaccinated refers to individuals (ages 5 years+) completing series after receiving either Pfizer and/or Moderna COVID-19 vaccines (both doses) and/or receiving single shot of J&J/Janssen Vaccine. Data Source: 1. Vintage 2020 bridged-race postcensal population estimates files contain estimates of the resident population of the United States as of April 1, 2010 - July 1, 2020 (based on the 2010 census). Released by the National Center for Health Statistics (NCHS) 2. Vaccination Reporting Specification (CVRS) Dataset - Oklahoma State Immunization Information System (OSIIS); Data reflect information entered as of 11:59PM 4/19/2022. *Data does not include doses administered by federal entities in Oklahoma.

OKLAHOMA COVID-19 AT LEAST 1 DOSE COUNTY LEVEL VACCINE ADMINISTRATION FOR AGES 5+ AND 65+

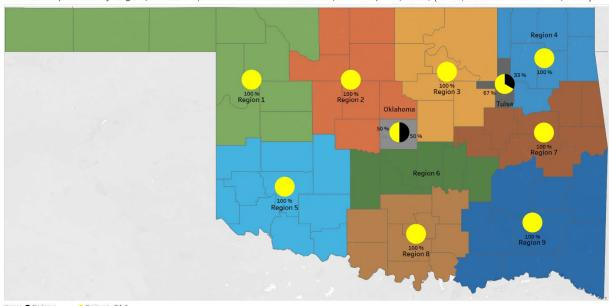


OKLAHOMA COVID-19 FULLY VACCINATED COUNTY LEVEL VACCINE ADMINISTRATION FOR AGES 5+ AND 65+



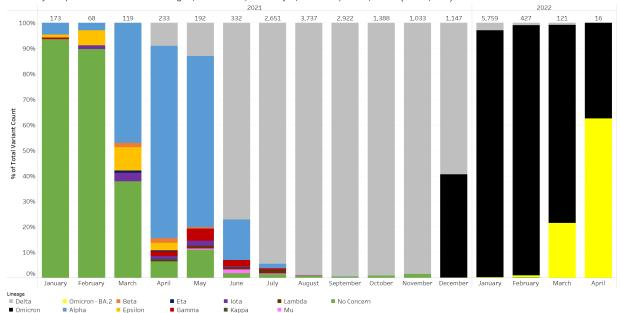
COVID-19 VARIANT STRAINS SEQUENCED*

Variant Proportions by Region, Dates of Specimen Collection: March 29, 2022 - April 7, 2022, (N=19; Omicron - BA.2 n=15, 79%):



*No results for sequenced specimens collected between 3/29-4/7 were available at the time of this report for region 6.





Note: Data presented represent samples sequenced by the Oklahoma Public Health Lab (PHL) or other Reference Labs that reported the results to the OSDH. The PHL sequences all samples which are received and that meet necessary sample collection and specimen quality requirements. As additional samples are sequenced, these percentages may change.

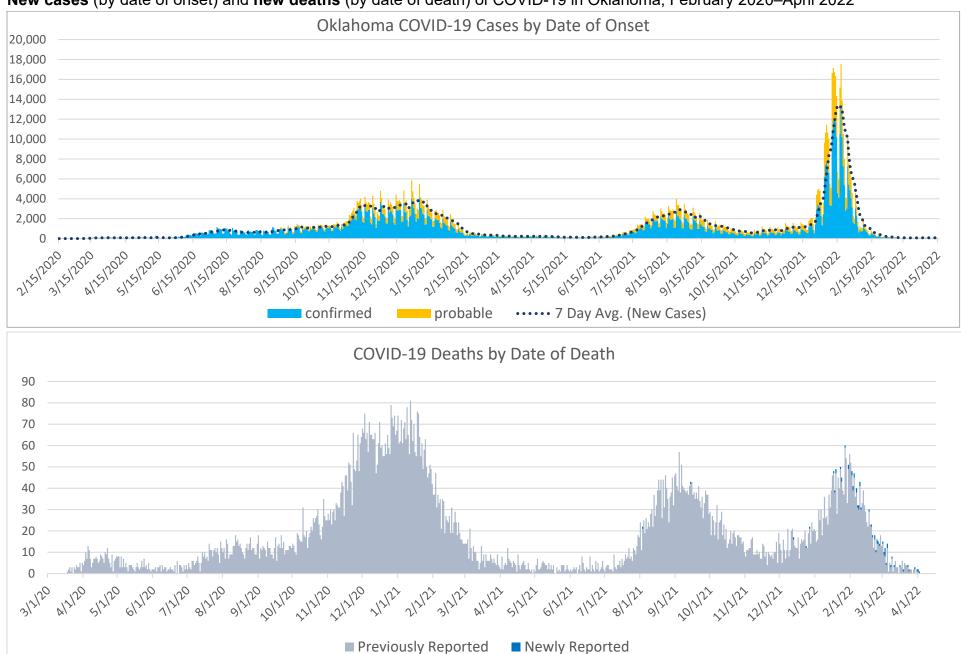
DISTRIBUTION OF RECENT COVID-19 HOSPITAL ADMISSIONS BY VACCINATION STATUS AND AGE GROUP AS OF APRIL 19, 2022*

		Hospital Admissions	Percentage within	Percentage of
Vaccination Status	Age Group	in the last 30 days***	Vaccination Status Category	Total Hospitalizations
Non-Vaccinated	Under 1- 4	1	2.7%	1.2%
	5-17	5	13.5%	6.0%
	18-35	4	10.8%	4.8%
	36-49	2	5.4%	2.4%
	50-64	7	18.9%	8.3%
	65+	17	45.9%	20.2%
	Unknown	1	2.7%	1.2%
	Total	37	100.0%	44.0%
Fully Vaccinated*	5-17	4	11.4%	4.8%
	18-35	0	0.0%	0.0%
	36-49	3	8.6%	3.6%
	50-64	9	25.7%	10.7%
	65+	19	54.3%	22.6%
	Unknown	0	0.0%	0.0%
	Total	35	100.0%	41.7%
Partially Vaccinated**	5-17	0	0.0%	0.0%
	18-35	0	0.0%	0.0%
	36-49	0	0.0%	0.0%
	50-64	1	8.3%	1.2%
	65+	11	91.7%	13.1%
	Unknown	0	0.0%	0.0%
	Total	12	100.0%	14.3%
Total Hospitalizations			84	

^{*}Data are preliminary and subject to change as more information is gathered, reviewed and quality assurance procedures are applied. The information presented in the table above (hospital admissions by vaccination status) will be limited to cases reported two (2) weeks prior allowing for additional review and quality assurance checks to be applied. *Fully Vaccinated Vaccine breakthrough cases are defined as an individual with a COVID-19 positive laboratory results (PCR/Antigen) and documentation of COVID-19 vaccination that meets the definition of fully vaccinated. (Individuals are considered fully vaccinated ≥2 weeks after receiving the last dose in the COVID-19 vaccine series.) **Partially Vaccinated Vaccine breakthrough cases is defined as an individual with a COVID-19 the first dose in a 2-dose COVID-19 vaccine series.) ***Numbers based on hospital admission date within the past 30 days as reported in the OSDH PHIDDO system.

CASES AND DEATHS

New cases (by date of onset) and new deaths (by date of death) of COVID-19 in Oklahoma, February 2020–April 2022



Please note the different axes for new cases (top—from 0 to 20,000 for new cases) and new deaths (bottom—from 0 to 90 for new deaths). COVID-19 Weekly Epidemiology Report / April 10-16, 2022 / Updated April 20, 2022

DEMOGRAPHIC INFORMATION FOR 2022 CASES AS OF APRIL 20, 2022

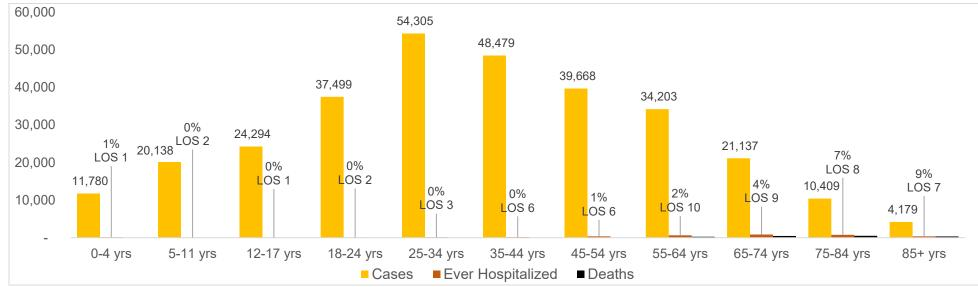
	Case			aths	2022	2022	
	count (%) ¹		count (%)¹		Incidence Rate ²	Mortality Rate	
Oklahoma	306,1	306,167		700	7,691.1	42.7	
Gender							
Male	135,578	(44.3)	936	(55.1)	6,878.0	47.5	
Female	170,589	(55.7)	764	(44.9)	8,488.7	38.0	
Unknown	0	(0.0)	0	(0.0)			
Age group							
Under 1- 4	11,780	(3.8)	2	(0.1)	4,646.6	8.0	
5-11	20,138	(6.6)	1	(0.1)	5,347.7	0.3	
12-17	24,294	(7.9)	0	(0.0)	7,511.3	0.0	
18-24	37,499	(12.2)	2	(0.1)	9,817.2	0.5	
25-34	54,305	(17.7)	13	(0.8)	9,963.6	2.4	
35-44	48,479	(15.8)	37	(2.2)	9,581.8	7.3	
45-54	39,668	(13.0)	101	(5.9)	8,792.1	22.4	
55-64	34,203	(11.2)	259	(15.2)	6,980.6	52.9	
65-74	21,137	(6.9)	452	(26.6)	5,554.4	118.8	
75-84	10,409	(3.4)	495	(29.1)	5,267.0	250.5	
85+	4,179	(1.4)	338	(19.9)	5,573.0	450.7	
Unknown	76	(0.0)	0	(0.0)			
Race		•					
American Indian or Alaska Native	34,444	(11.3)	84	(4.9)	9,013.1	22.0	
Asian or Pacific Islander	3,882	(1.3)	10	(0.6)	3,689.5	9.5	
Black or African American	16,930	(5.5)	78	(4.6)	5,457.6	25.1	
At Least 2 or More Races	928	(0.3)	1	(0.1)	360.5	0.4	
White	140,383	(45.9)	984	(57.9)	4,798.1	33.6	
Unknown/Other	109,600	(35.8)	543	(31.9)	·		
Ethnicity	,			. ,			
Hispanic or Latino	18,056	(5.9)	34	(2.0)	3,990.4	7.5	
Not Hispanic or Latino	154,978	(50.6)	886	(52.1)	4,392.4	25.1	
Unknown/Other	133,133	(43.5)	780	(45.9)	•		

^{1.} Percentages may not add up to 100 due to rounding. 2. Rate per 100,000 population based on 2020 Census Population data.

NEW CASES, HOSPITALIZATIONS, AND DEATHS BY AGE GROUP FOR WEEK OF APR 10-16

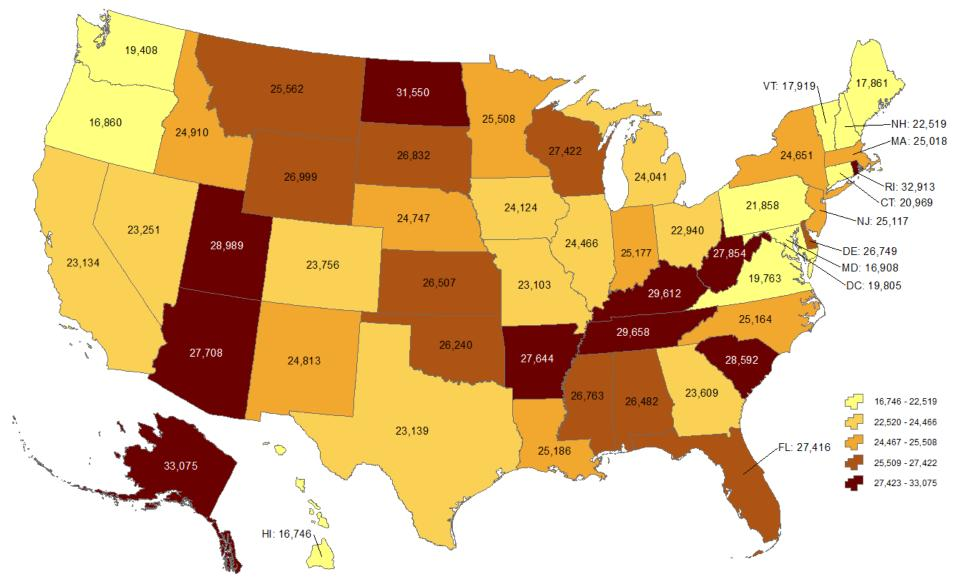
Age group	Percentage of Population Fully Vaccinated	New Cases (%)	New Hospitalizations Reported (%)	New Deaths Confirmed (%)
Under 1- 4	-	16 (3.2%)	1 (10.0%)	0 (0.0%)
5-11	13.4%	24 (4.8%)	-1	1 (1.9%)
12-17	35.5%	10 (2.0%)	-1	0 (0.0%)
18-24	41.7%	53 (10.6%)	0 (0.0%)	0 (0.0%)
25-34	43.4%	79 (15.9%)	0 (0.0%)	0 (0.0%)
35-44	51.7%	53 (10.6%)	0 (0.0%)	-1
45-54	57.4%	58 (11.6%)	-5	5 (9.4%)
55-64	64.2%	66 (13.3%)	3 (30.0%)	4 (7.5%)
65-74	74.6%	82 (16.5%)	3 (30.0%)	20 (37.7%)
75-84	73.5%	37 (7.4%)	8 (80.0%)	16 (30.2%)
85+	68.7%	20 (4.0%)	2 (20.0%)	8 (15.1%)
Unknown	-	0	0	0

2022 CASES, PERCENT HOSPITALIZED, AVERAGE LENGTH OF STAY (JANUARY 2022 CASES) AND DEATHS BY AGE GROUP



OKLAHOMA IN COMPARISON Cumulative incidence of reported COVID-19 cases

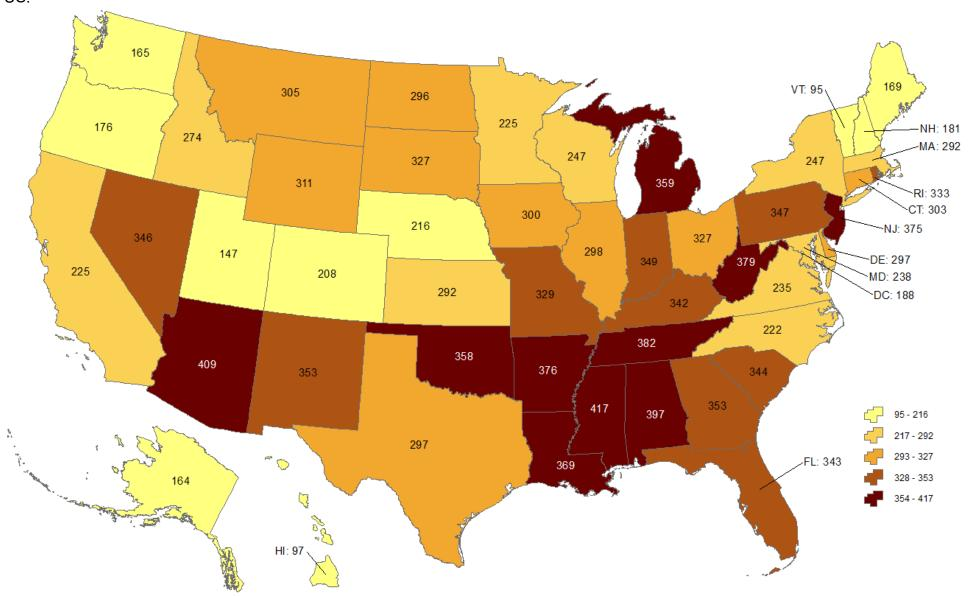
Oklahoma ranks 19 (out of all States and DC) in the cumulative incidence (per 100,000 persons) of reported COVID-19 cases in the US.



Data from CDC. Available at https://www.cdc.gov/covid-data-tracker/index.html Data as of April 19, 2022

Cumulative death rate of reported COVID-19 cases

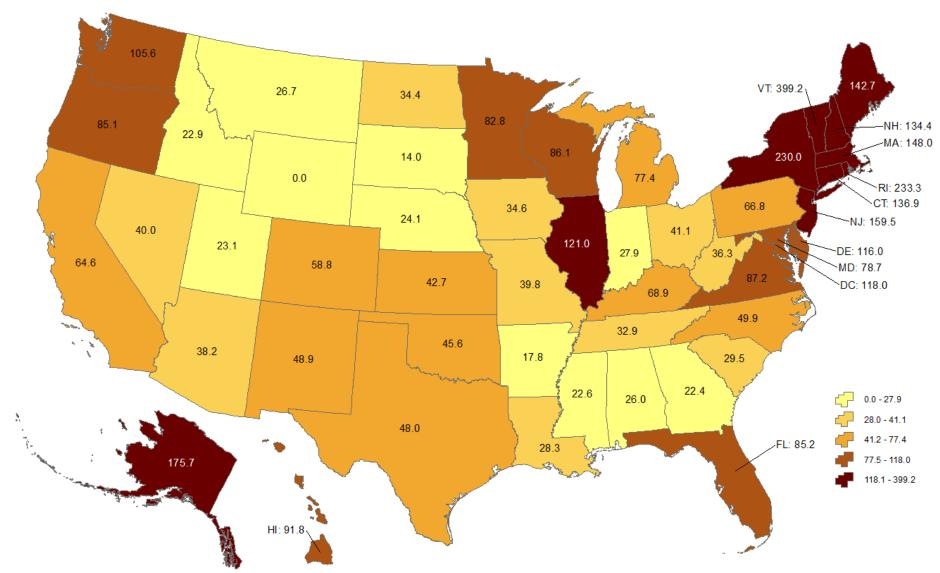
Oklahoma ranks 10 (out of all States and DC) in the cumulative death rate (per 100,000 persons) of reported COVID-19 cases in the US.



Data from CDC. Available at https://www.cdc.gov/covid-data-tracker/index.html Data as of April 19, 2022

Cumulative incidence of reported COVID-19 cases in last 7 days

Oklahoma ranks **29** (out of all States and DC) in the cumulative incidence (per 100,000 persons) of reported COVID-19 cases in the last 7 days.

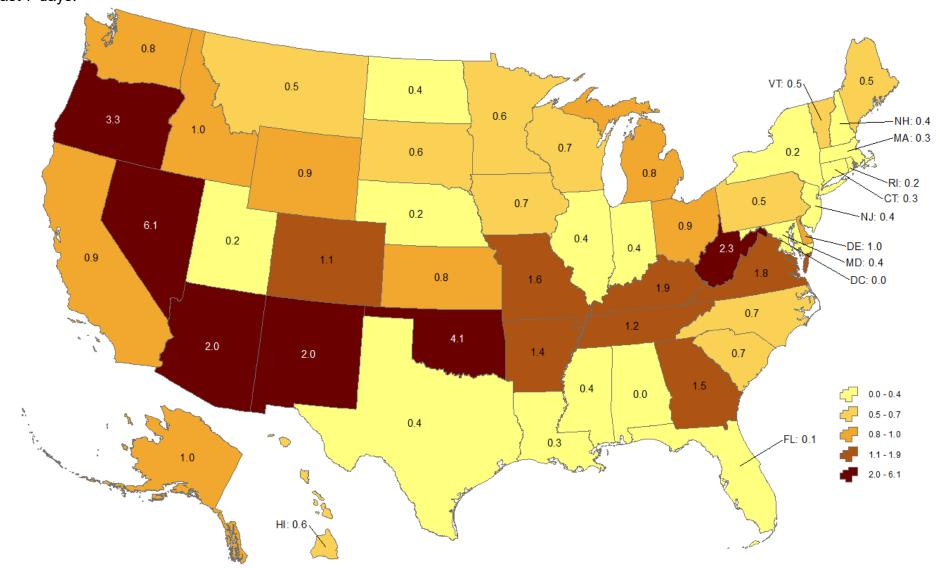


Data from CDC. Available at https://www.cdc.gov/covid-data-tracker/index.html Data as of April 19, 2022

NOTE: Totals per 100,000 people in the last 7 days are calculated as the 7-day moving average of new cases or deaths (April 19, 2022 + 6 preceding days divided by 7) per 100,000 people using the U.S. Census Bureau, 2019.

Cumulative death rate of reported COVID-19 cases in last 7 days

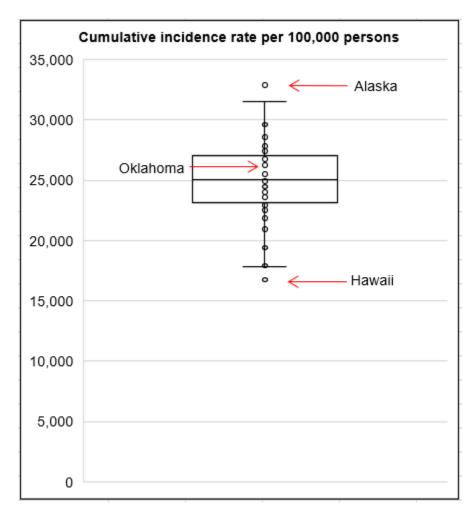
Oklahoma ranks **3** (out of all States and DC) in the cumulative death rate (per 100,000 persons) of reported COVID-19 cases in the last 7 days.

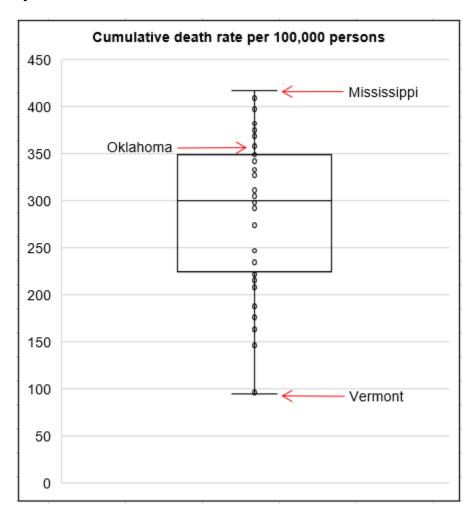


Data from CDC. Available at https://www.cdc.gov/covid-data-tracker/index.html: Data as of April 19, 2022

NOTE: Totals per 100,000 people in the last 7 days are calculated as the 7-day moving average of new cases or deaths (April 19, 2022 + 6 preceding days divided by 7) per 100,000 people using the U.S. Census Bureau, 2019.

Cumulative incidence and cumulative death rate of reported COVID-19 cases





Interpretation: Oklahoma has cumulative incidence rate that is **below the 75**th **percentile** of the US and cumulative death rate that is **above the 75**th **percentile** for the US.

Data from CDC. Available at https://www.cdc.gov/covid-data-tracker/index.html Data as of April 19, 2022

OKLAHOMA EXCESS DEATH ANALYSIS

- + indicates observed count above threshold
- g Predicted number of deaths from all causes
- average expected number of deaths
- upper bound threshold for excess deaths

Weekly number of deaths (from all causes)

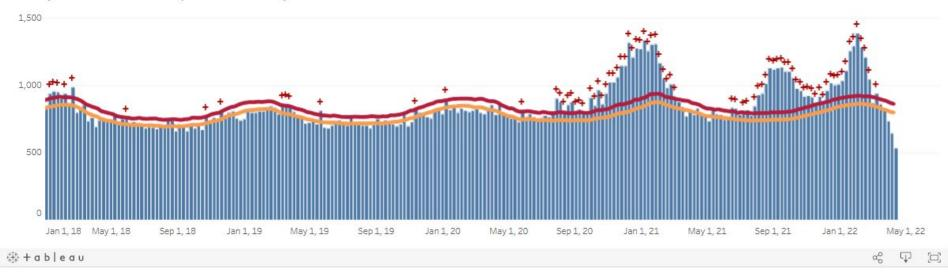


Figure notes: Contains data up to the week-ending date of April 9, 2022. Data in recent weeks are incomplete. Only 60% of the death records are submitted to NCHS within 10 days of the date of death, and completeness varies by jurisdiction.

Source: CDC, National Center for Health Statistics, https://www.cdc.gov/nchs/nvss/vsrr/covid19/excess_deaths.htm#dashboard, April 20, 2022 2:00 PM

COVID-19 LONG TERM CARE FACILITY CASES, Week Ending 4/3/22

Provider Name	County	Current Census	Resident Cases	Staff Cases
ACCEL AT CRYSTAL PARK	Oklahoma			
ADA CARE CENTER	Pontotoc	46	0	0
AMBASSADOR MANOR NURSING CENTER	Tulsa	83	0	0
ANADARKO NURSING & REHAB	Caddo	61	0	0
ANTLERS MANOR	Pushmataha	33	0	0
ARBOR VILLAGE	Creek	62	0	0
ARTESIAN HOME	Murray	32	0	0
ASCENSION LIVING VIA CHRISTI VILLAGE PONCA CITY	Kay	60	0	0
ASPEN HEALTH AND REHAB	Tulsa	82	0	0
ATOKA MANOR	Atoka	30	0	0
AYERS NURSING HOME	Kiowa	*	*	*
BALLARD NURSING CENTER	Pontotoc	45	0	0
BAPTIST VILLAGE OF HUGO	Choctaw	47	0	0
BAPTIST VILLAGE OF OKLAHOMA CITY	Oklahoma	79	0	0
BAPTIST VILLAGE OF OWASSO	Tulsa	67	0	0
BARNSDALL NURSING HOME	Osage	28	0	0
BARTLESVILLE HEALTH AND REHABILITATION COMMUNITY	Washington	63	0	0
BEACON RIDGE	Creek	54	0	0
BEADLES NURSING HOME	Woods	47	0	0
BEARE MANOR	Pittsburg	32	0	0
BEAVER COUNTY NURSING HOME	Beaver	39	0	0
BELL AVENUE NURSING CENTER	Beckham	46	0	0
BELLEVUE HEALTH & REHABILITATION CENTER	Oklahoma	129	0	1
BETTY ANN NURSING CENTER	Delaware	53	0	0
BINGER NURSING AND REHABILITATION	Caddo	41	0	0
BLUE RIVER HEALTHCARE, INC	Johnston	43	0	0
BOYCE MANOR NURSING HOME	Hughes	44	0	0
BRADFORD VILLAGE HEALTHCARE CENTER	Oklahoma	90	0	0
BRENTWOOD EXTENDED CARE & REHAB	Muskogee	55*	0*	0*
BROADWAY LIVING CENTER	Cleveland	87	0	0
BROADWAY MANOR NURSING HOME	Muskogee	63	0	0
BROKEN ARROW NURSING HOME, INC	Tulsa	63	0	0
BROKEN BOW NURSING HOME	McCurtain	51	0	0
BROOKSIDE NURSING CENTER	Marshall	48	0	0
BROOKWOOD SKILLED NURSING AND THERAPY	Oklahoma	97	0	0
BURFORD MANOR	Murray	48	0	0
CALERA MANOR	Bryan	65	0	0

Provider Name	County	Current Census	Resident Cases	Staff Cases
CALLAWAY NURSING HOME	Murray	43	0	0
CAPITOL HILL SKILLED NURSING AND THERAPY	Oklahoma	57	0	0
CARNEGIE NURSING HOME, INC.	Caddo	25	0	0
CEARU MEDICAL RESORT	Tulsa	44	0	0
CEDAR CREST MANOR	Comanche	63	0	0
CEDARCREST CARE CENTER	Tulsa	54	0	0
CHANDLER THERAPY & LIVING CENTER LLC	Lincoln	34	0	0
CHECOTAH NURSING CENTER	McIntosh	31	0	0
CHEROKEE COUNTY NURSING CENTER	Cherokee	97	0	0
CHICKASHA NURSING CENTER, INC	Grady	34	0	0
CHOCTAW NATION NURSING HOME	Pushmataha	22	0	0
CIMARRON NURSING CENTER	Kingfisher	55	0	0
CIMARRON POINTE CARE CENTER	Creek	32	0	0
CLAREMORE SKILLED NURSING AND THERAPY	Rogers	74	0	0
CLEVELAND MANOR NURSING HOME	Pawnee	43	0	0
CLINTON THERAPY & LIVING CENTER	Custer	35	0	0
COLONIAL MANOR II	Harmon	38	0	0
COLONIAL MANOR NURSING HOME, INC	Tulsa	46	0	0
COLONIAL PARK MANOR	Okfuskee	64	0	0
COLONIAL TERRACE CARE CENTER	Mayes		0	0
COMMUNITY HEALTH CARE OF GORE	Sequoyah	40	0	0
COMMUNITY HEALTH CENTER	Grant	36*	0*	0*
CORDELL CHRISTIAN HOME	Washita	40	0	0
CORN HERITAGE VILLAGE AND REHAB	Washita	73	0	0
CORN HERITAGE VILLAGE AND REHAB OF WEATHERFORD	Custer	66	0	0
COTTONWOOD CREEK SKILLED NURSING & THERAPY	Grady	67	0	0
COUNTRY CLUB CARE NURSING AND REHABILITATION	Stephens	57	0	0
COUNTRYSIDE ESTATES	Muskogee	72	0	0
COVENANT LIVING AT INVERNESS	Creek	23	0	0
COWETA MANOR NURSING HOME	Wagoner	61	0	0
CROSS TIMBERS NURSING AND REHABILITATION	Oklahoma	85	0	0
DR W F & MADA DUNAWAY MANOR	Texas	40	0	0
DRUMRIGHT NURSING HOME	Creek	35	0	0
EASTGATE VILLAGE RETIREMENT CENTER	Muskogee	67	0	0
EASTWOOD MANOR	Ottawa	39	0	0
EDMOND HEALTH CARE CENTER	Oklahoma	78	0	0
EL RENO POST-ACUTE REHABILITATION CENTER	Canadian	37	0	0
ELK CITY NURSING AND REHABILITATION CENTER	Beckham	46	0	0
ELK CROSSING	Stephens	77	0	0

Provider Name	County	Current Census	Resident Cases	Staff Cases
ELMBROOK HOME	Carter	60	0	0
ELMWOOD MANOR NURSING HOME	Seminole	36*	0*	0*
EMERALD CARE CENTER CLAREMORE	Rogers	109	0	0
EMERALD CARE CENTER MIDWEST	Oklahoma			
EMERALD CARE CENTER SOUTHWEST LLC	Oklahoma	54*	0*	0*
EMERALD CARE CENTER TULSA	Tulsa	53	0	0
ENGLISH VILLAGE SKILLED NURSING AND THERAPY	Jackson	60	0	0
ENID SENIOR CARE	Garfield	54	0	0
EPWORTH VILLA HEALTH SERVICES	Oklahoma	66*	0*	0*
EUFAULA MANOR NURSING AND REHABILITATION CENTER	McIntosh	53	0	0
FAIRFAX MANOR	Osage	20	0	0
FAIRMONT SKILLED NURSING AND THERAPY	Oklahoma	95	0	0
FAIRVIEW FELLOWSHIP HOME FOR SENIOR CITIZENS, INC	Major	55	0	0
FAMILY CARE CENTER OF KINGSTON	Marshall			
FIRST SHAMROCK CARE CENTER	Kingfisher	*	0*	0*
FOREST HILLS CARE AND REHABILITATION CENTER	Tulsa	99*	0*	0*
FORREST MANOR NURSING CENTER	Washington	58*	0*	0*
FORT GIBSON NURSING HOME	Muskogee	42	0	0
FOUNTAIN VIEW MANOR, INC	Okmulgee	71	0	0
FOUR SEASONS REHABILITATION & CARE	Bryan	45	0	0
FRANCISCAN VILLA	Tulsa	80	0	0
GARLAND ROAD NURSING & REHAB CENTER	Garfield	96	0	0
GLENHAVEN RETIREMENT VILLAGE	Grady	50	0	0
GLENWOOD SKILLED NURSING AND THERAPY	Tulsa	73	0	0
GOLDEN AGE NURSING HOME OF GUTHRIE, LLC	Logan	96	0	0
GOLDEN OAKS VILLAGE	Garfield	66	0	0
GRACE SKILLED AND NURSING THERAPY NORMAN	Cleveland	90	0	0
GRACE SKILLED NURSING AND THERAPY JENKS	Tulsa	113	0	0
GRACEWOOD HEALTH & REHAB	Tulsa	56	0	0
GRAN GRANS PLACE	Canadian	31	0	0
GRAND LAKE VILLA	Delaware	57*	0*	0*
GREEN COUNTRY CARE CENTER	Tulsa	76	0	0
GREENBRIER NURSING HOME	Garfield	98	0	0
GREGSTON NURSING HOME, INC.	Stephens	58	0	0
GROVE NURSING CENTER	Delaware	47	0	0
HARRAH NURSING CENTER	Oklahoma	63	0	0
HASKELL CARE CENTER	Muskogee	37*	0*	0*
HASKELL COUNTY NURSING CENTER, INC	Haskell	54	0	0
HEARTSWORTH CENTER FOR NURSING & REHABILITATION	Craig	69	0	0

Provider Name	County	Current Census	Resident Cases	Staff Cases
HEAVENER NURSING & REHAB	Le Flore	63	0	0
HENNESSEY NURSING & REHAB	Kingfisher	32	0	0
HENRYETTA COMMUNITY SKILLED HEALTHCARE & REHAB	Okmulgee	27	0	0
HENSLEY NURSING & REHAB	Beckham	32	0	0
HERITAGE AT BRANDON PLACE HEALTH & REHABILITATION	Oklahoma	63	0	0
HERITAGE HILLS LIVING & REHABILITATION CENTER	Pittsburg	62	0	0
HERITAGE MANOR	Oklahoma	52	0	0
HERITAGE PARK	Oklahoma	50	0	0
HERITAGE SKILLED NURSING AND THERAPY	Pottawatomie	62	0	0
HERITAGE VILLA NURSING CENTER	Washington	66	0	0
HERITAGE VILLAGE NURSING HOME	Hughes	60	0	0
HIGHER CALL NURSING CENTER	Ottawa	*	*	*
HIGHLAND PARK HEALTH CARE	Okmulgee	65	0	0
HILL NURSING HOME, INC.	McCurtain	29	0	0
HILLCREST MANOR NURSING CENTER	Kay	40	0	0
HOBART NURSING & REHAB	Kiowa	34	0	0
HOLIDAY HEIGHTS HEALTHCARE	Cleveland	39	0	0
HOMESTEAD OF HUGO	Choctaw	47	0	0
IGNITE MEDICAL RESORT ADAMS PARC	Washington	51	0	0
IGNITE MEDICAL RESORT NORMAN, LLC	Cleveland	36	0	0
IGNITE MEDICAL RESORT OKC, LLC	Oklahoma	67	0	0
JAN FRANCES CARE CENTER	Pontotoc	39	0	0
KINGWOOD SKILLED NURSING AND THERAPY	Oklahoma	51	0	0
LAKE COUNTRY NURSING CENTER	Love	48	0	0
LAKELAND MANOR, INC	Carter	37	0	0
LAKEVIEW NURSING & REHAB	McIntosh	47	0	0
LANDMARK OF MIDWEST CITY REHABILITATION AND NURSIN	Oklahoma	62	0	0
LANE NURSING & VENTILATOR CARE	Rogers	39	0	0
LATIMER NURSING HOME	Latimer	24	0	0
LEISURE VILLAGE HEALTH CARE CENTER	Tulsa	*	0*	0*
LEXINGTON NURSING HOME, INC.	Cleveland	43	0	0
LINDSAY NURSING & REHAB	Garvin	41	0	0
LINWOOD VILLAGE NURSING & RETIREMENT APTS	Payne	33	0	0
MAGNOLIA CREEK SKILLED NURSING AND THERAPY	Jackson	78	1	0
MANGUM SKILLED NURSING AND THERAPY	Greer	39	0	0
MAPLE HEALTHCARE AND REHAB	Ottawa	13	0	0
MAPLE LAWN NURSING AND REHABILITATION	Blaine	36	0	0
MAPLEWOOD CARE CENTER	Tulsa	117	0	0
MARLOW NURSING & REHAB	Stephens	24	0	0

Provider Name	County	Current Census	Resident Cases	Staff Cases
MCALESTER NURSING & REHAB	Pittsburg	41	0	0
MCLOUD NURSING CENTER	Pottawatomie	47	0	0
MCMAHON-TOMLINSON NURSING CENTER	Comanche	75	0	0
MEADOWBROOK NURSING CENTER	Mayes	26	0	0
MEADOWLAKE ESTATES	Cleveland	110	0	0
MEDICAL PARK WEST REHABILITATION & SKILLED CARE	Cleveland	91	0	0
MEDICALODGES DEWEY	Washington	39	0	0
MEEKER NURSING CENTER	Lincoln	35	0	0
MEMORIAL HEIGHTS NURSING CENTER	McCurtain	51	0	0
MEMORIAL NURSING CENTER	Tillman	20	0	0
MEMORY CARE CENTER AT EMERALD	Rogers	58*	0*	0*
MERIDIAN NURSING HOME	Stephens	34	0	0
MIAMI NURSING CENTER, LLC	Ottawa	58	0	0
MID-DEL SKILLED NURSING AND THERAPY	Oklahoma	39	0	0
MITCHELL MANOR	Pittsburg	67	0	0
MONROE MANOR	Delaware	39	0	0
MONTEREAU, INC	Tulsa	69	0	0
MONTEVISTA REHABILITATION AND SKILLED CARE	Comanche	93	0	0
MOORELAND HERITAGE MANOR	Woodward	29	0	0
MUSCOGEE (CREEK) NATION SKILLED NURSING FACILITY	Okmulgee	6*	0*	0*
MUSKOGEE NURSING CENTER	Muskogee	31	0	0
NEW HOPE RETIREMENT & CARE CENTER	Pittsburg	51	0	0
NOBLE HEALTH CARE CENTER	Cleveland	84	0	0
NORTH COUNTY CENTER FOR NURSING AND REHABILITATION	Tulsa	35	0	0
NORTH WINDS LIVING CENTER	Oklahoma	20	0	0
NORTHWEST NURSING CENTER	Oklahoma	62	0	0
NOWATA NURSING CENTER	Nowata	28	0	0
OAK HILLS LIVING CENTER	Oklahoma	99	0	0
OAKRIDGE NURSING CENTER	Bryan	54	0	0
OK VETERANS CENTER, TALIHINA	Latimer	*	*	*
OKEMAH CARE CENTER	Okfuskee	41*	0*	0*
OKLAHOMA MEMORY CARE INSTITUTE	Tulsa	13	0	0
OSAGE NURSING HOME, LLC	Nowata	27	0	0
PARK PLACE HEALTHCARE AND REHAB	Oklahoma	15	0	0
PARKHILL NORTH NURSING HOME	Mayes	36*	0*	0*
PARKLAND MANOR LIVING CENTER	Lincoln	22	0	0
PAULS VALLEY CARE CENTER	Garvin	22	0	0
PERRY GREEN VALLEY NURSING CENTER, LLC	Noble	45	0	0
PLEASANT VALLEY HEALTH CARE CENTER	Muskogee	74	0	0

Provider Name	County	Current Census	Resident Cases	Staff Cases
POCOLA HEALTH AND REHAB	Le Flore	40	0	0
PONCA CITY NURSING & REHABILITATION CENTER	Kay	70	0	0
PURCELL CARE CENTER	McClain	27	0	0
QUAIL RIDGE LIVING CENTER, INC	Delaware	68	0	0
QUINTON MANOR	Pittsburg	*	0*	0*
RAINBOW HEALTH CARE COMMUNITY AND RAINBOW ASSISTED	Creek	72	0	0
RAINBOW TERRACE CARE CENTER	Okfuskee	30	0	0
RANCH TERRACE NURSING HOME	Creek	34	0	0
RANCHWOOD NURSING CENTER	Canadian	121	0	0
RIVER OAKS SKILLED NURSING AND THERAPY	Canadian	75	0	0
RIVER VALLEY SKILLED NURSING AND THERAPY	Custer	56	0	0
RIVERSIDE HEALTH SERVICES	Le Flore	33	0	0
ROLLING HILLS CARE CENTER	Rogers	49	0	0
RUTH WILSON HURLEY MANOR	Coal	41	0	0
SAINT SIMEONS EPISCOPAL HOME	Tulsa		0	0
SAND SPRINGS NURSING AND REHABILITATION	Tulsa	46	0	2
SEILING NURSING CENTER	Dewey	23	0	0
SEMINOLE CARE AND REHABILITATION CENTER	Seminole	90	0	0
SEMINOLE PIONEER NURSING HOME	Seminole	*	0*	0*
SENIOR SUITES HEALTHCARE	Tulsa	80*	0*	0*
SENIOR VILLAGE HEALTHCARE	McClain	39	0	0
SEQUOYAH EAST NURSING CENTER, LLC	Sequoyah	49	0	0
SEQUOYAH MANOR, LLC	Sequoyah	59	0	0
SEQUOYAH POINTE LIVING CENTER	Tulsa	48	0	0
SEQUOYAH POINTE SKILLED NURSING AND THERAPY	Cherokee	55	0	0
SHADY REST CARE CENTER	Mayes	*	0*	0*
SHANOAN SPRINGS NURSING AND REHABILITATION	Grady	50	0	0
SHARE MEDICAL CENTER	Woods	36	0	0
SHATTUCK NURSING CENTER	Ellis	42	0	0
SHAWN MANOR NURSING HOME	Kay	29	0	0
SHAWNEE CARE CENTER	Pottawatomie	55	0	0
SHAWNEE COLONIAL ESTATES NURSING HOME	Pottawatomie	75	0	0
SHERWOOD MANOR NURSING HOME	Tulsa	60	0	0
SIENNA EXTENDED CARE & REHAB	Oklahoma	76	0	0
SKIATOOK NURSING HOME,LLC	Osage	33*	0*	0*
SKYVIEW NURSING CENTER	Oklahoma	1*	0*	0*
SOUTH PARK EAST	Oklahoma	28	0	0
SOUTH POINTE REHABILITATION AND CARE CENTER	Oklahoma	147	0	0
SOUTHBROOK HEALTHCARE, INC	Carter	47	0	0

Provider Name	County	Current Census	Resident Cases	Staff Cases
SOUTHERN HILLS REHABILITATION CENTER	Tulsa	63	0	0
SOUTHERN OAKS CARE CENTER	Pawnee	32	0	0
SOUTHERN POINTE LIVING CENTER	Bryan	46	0	0
SPANISH COVE HOUSING AUTHORITY	Canadian	40	0	0
SPIRO NURSING HOME, INC.	Le Flore	52	0	0
ST. ANN'S SKILLED NURSING AND THERAPY	Oklahoma	94	0	0
STILLWATER CREEK SKILLED NURSING AND THERAPY	Payne	71	0	0
STILWELL NURSING AND REHAB	Adair	60	0	0
STROUD HEALTH CARE CENTER SOUTH	Lincoln	50	0	0
SUMMERS HEALTHCARE, LLC	Blaine	24	0	0
SUNSET ESTATES OF PURCELL	McClain	47	0	1
TALIHINA MANOR	Le Flore	27	0	0
TEMPLE MANOR NURSING HOME	Cotton	40	0	0
THE COMMONS	Garfield	81	0	0
THE COTTAGE EXTENDED CARE	Tulsa	80	0	0
THE FOUNTAINS AT CANTERBURY	Oklahoma	38	0	0
THE GARDENS	Creek	45	0	0
THE GOLDEN RULE HOME	Pottawatomie	52	0	0
THE GRAND AT BETHANY SKILLED NURSING AND THERAPY	Oklahoma	95	0	0
THE HEALTH CENTER AT CONCORDIA	Oklahoma	30	0	0
THE HIGHLANDS AT OWASSO	Tulsa	82	0	0
THE KING'S DAUGHTERS & SONS NURSING HOME	Bryan	41	0	0
THE LAKES	Oklahoma	52	0	0
THE LIVING CENTER	Garfield	24	0	0
THE LODGE AT BROOKLINE	Oklahoma	35	0	0
THE OAKS HEALTHCARE CENTER	Le Flore	89	0	0
THE REGENCY SKILLED NURSING AND THERAPY	Pottawatomie	89	0	0
THE SPRINGS SKILLED NURSING AND THERAPY	Muskogee	92	0	0
THE TIMBERS SKILLED NURSING AND THERAPY	Oklahoma	91	0	0
THE VILLAGES AT SOUTHERN HILLS	Tulsa	105	0	0
THE WILSHIRE SKILLED NURSING AND THERAPY	Oklahoma	29	0	0
THE WOLFE LIVING CENTER AT SUMMIT RIDGE	Oklahoma	38*	0*	0*
THUNDER CARE AND REHABILITATION	Cleveland	78	0	0
TIDWELL LIVING CENTER	Latimer	33*	0*	0*
TOWN OF VICI NURSING HOME	Dewey	42	0	0
TRINITY WOODS, INC.	Tulsa	47	0	0
TULSA NURSING CENTER	Tulsa	100	0	0
TUSCANY VILLAGE NURSING CENTER	Oklahoma	119	0	0
TUTTLE CARE CENTER	Grady	40	0	0

Provider Name	County	Current Census	Resident Cases	Staff Cases
24TH PLACE	Cleveland	56	0	0
UNIVERSITY PARK SKILLED NURSING AND THERAPY MEMORY	Cherokee	64	0	0
UNIVERSITY VILLAGE RETIREMENT COMMUNITY	Tulsa	70	0	0
VIAN NURSING & REHAB, LLC	Sequoyah	45	0	0
VILLAGE HEALTH CARE CENTER	Tulsa	46	0	0
WAGONER HEALTH & REHAB	Wagoner	54	0	0
WALNUT GROVE LIVING CENTER	Pittsburg	61	0	0
WARR ACRES NURSING CENTER	Oklahoma	40	0	0
WASHITA VALLEY LIVING CENTER	Garvin	43	0	0
WESTBROOK HEALTHCARE, INC	Jefferson	33	0	0
WESTERN SKILLED NURSING AND THERAPY	Harper	27	0	0
WESTHAVEN NURSING HOME	Payne	63	0	0
WEWOKA HEALTHCARE CENTER	Seminole	31	0	0
WHISPERING OAKS	Carter			
WILDEWOOD SKILLED NURSING AND THERAPY	Oklahoma	62	0	0
WILKINS HEALTH & REHABILITATION COMMUNITY	Stephens	103	0	0
WILLOW CREEK HEALTH CARE	Logan	52	0	0
WILLOW HAVEN NURSING HOME	Kay	31	0	0
WILLOW PARK HEALTH CARE CENTER	Comanche	64	0	0
WILSON NURSING CENTER	Carter	25	0	0
WINDRIDGE NURSING AND REHABILITATION CENTER	Ottawa	36	0	0
WINDSOR HILLS NURSING CENTER	Oklahoma	65	0	0
WOODLANDS SKILLED NURSING AND THERAPY	Okmulgee	56	0	0
WOODVIEW HOME, INC.	Carter	35	0	0
WOODWARD SKILLED NURSING AND THERAPY	Woodward	60	0	0
YORK MANOR NURSING HOME	Muskogee	42	0	0
ZARROW POINTE	Tulsa	57	0	0

Source: Data from COVID-19 Nursing Home Data Week ending 4/3/2022 Notes: *Facility did not report data/had missing data for 1 or more weeks.

Additional data can be found at https://data.cms.gov/covid-19/covid-19-nursing-home-data

ACKNOWLEDGEMENT

The weekly report is made by possible through the efforts of county and city public health and healthcare professionals.

.....

NOTES

Every effort is made to ensure accuracy and the data is up-to-date for the time period reported.

DISCLAIMER

The purpose of publishing aggregated statistical COVID-19 data through the OSDH Dashboard, the Executive Order Report, and the Weekly Epidemiology and Surveillance Report is to support the needs of the general public in receiving important and necessary information regarding the state of the health and safety of the citizens of Oklahoma. These resources may be used only for statistical purposes and may not be used in any way that would determine the identity of any reported cases.