### OKLAHOMA COVID-19 WEEKLY REPORT

Weekly Epidemiology and Surveillance Report March 20-26, 2022



**PURPOSE** To provide up-to-date weekly epidemiological data on COVID-19 in Oklahoma.

## WEEKLY SUMMARY FOR MARCH 20-26, 2022

Cases <sup>1</sup>	
Previously Reported Cases	1,031,448
New Cases week of March 20 – March 26	403
Total Cumulative Cases	1,033,255
Deaths <sup>2</sup>	
Previously Reported Deaths	13,889
Newly Reported Deaths	121
Total Deaths	14,010

<sup>1.</sup> Weekly case total is based on the number of cases with a symptom onset/specimen collection date in the given time frame. The cumulative total includes new cases as well as older cases identified as a result of delayed reported.

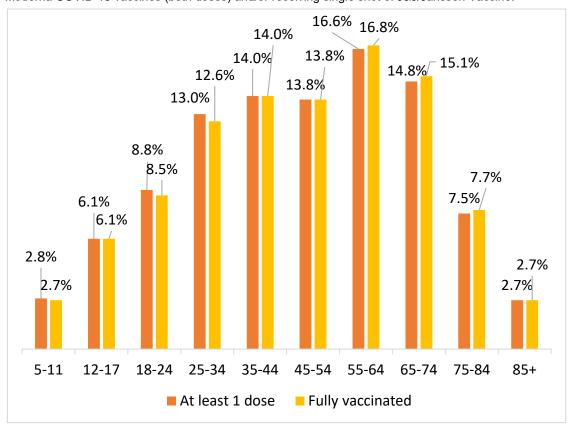
2. Newly reported deaths had dates of death ranging from Nov. 2021 to Mar. 2022 with the majority occurring in Feb. 2022. Please refer to the graph on page 9 which shows when newly reported deaths occurred.

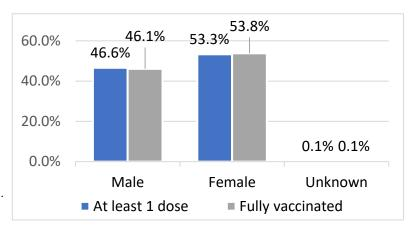
## COVID- 19 VACCINE DATA BY TOTAL AND KEY METRICS<sup>1</sup>

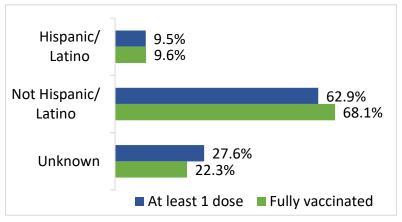
	March 23-29	Total Number
Doses Administered	11,338	4,706,265
At least 1 dose <sup>2</sup>	3,199	2,206,492
Fully vaccinated <sup>3</sup>	3,313	1,866,538

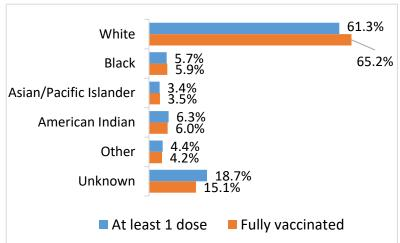
#### 1. Doses administered amount does not include doses administered by federal entities in Oklahoma.

- 2. At least one does refers to individuals (ages 5 years+) receiving Pfizer and Moderna COVID-19 vaccines and/or receiving single shot of J&J/Janssen Vaccine.
- 3. Fully vaccinated refers to individuals (ages 5 years+) fully vaccinated after receiving either Pfizer and/or Moderna COVID-19 vaccines (both doses) and/or receiving single shot of J&J/Janssen Vaccine.









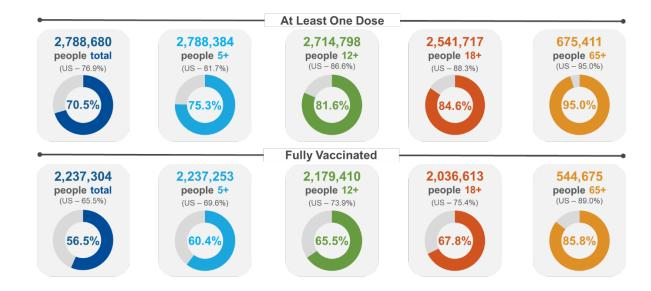
Source: COVID-19 Vaccination Reporting Specification Dataset Oklahoma State Immunization

Information System (OSIIS). Data reflect information entered as of 11:59PM 3/29/2022. Data does not include doses administered by federal entities in Oklahoma

## COVID-19 VACCINATIONS IN OKLAHOMA - FEDERAL AND STATE, AS OF MARCH 29, 2022

	Count*	Adult Rate per 100K
Total Doses Administered	5,783,942	176,928
Additional doses (booster/3rd) Administered	825,498	Na

<sup>\*</sup>Includes state and federal administered doses.



Percent of 5+ Population with At Least 1 Dose-Oklahoma Counties

County	At Least 1 Dose (%)	County	At Least 1 Dose (%)	County	At Least 1 Dose (%)	County	At Least 1 Dose (%)	County	At Least 1 Dose (%)
Adair	58.1%	Cotton	62.6%	Jackson	67.2%	McIntosh	65.2%	Roger Mills	44.0%
Alfalfa	53.2%	Craig	70.7%	Jefferson	52.8%	Murray	55.0%	Rogers	58.5%
Atoka	43.5%	Creek	54.3%	Johnston	53.7%	Muskogee	70.4%	Seminole	66.2%
Beaver	39.9%	Custer	61.0%	Kay	53.9%	Noble	77.7%	Sequoyah	56.4%
Beckham	50.5%	Delaware	57.0%	Kingfisher	58.2%	Nowata	61.4%	Stephens	60.4%
Blaine	57.4%	Dewey	30.3%	Kiowa	63.4%	Okfuskee	55.7%	Texas	59.2%
Bryan	54.9%	Ellis	42.1%	Latimer	41.4%	Oklahoma	88.3%	Tillman	62.5%
Caddo	81.0%	Garfield	63.4%	LeFlore	48.7%	Okmulgee	52.0%	Tulsa	81.6%
Canadian	77.2%	Garvin	58.0%	Lincoln	50.9%	Osage	44.2%	Wagoner	60.1%
Carter	58.0%	Grady	49.2%	Logan	44.4%	Ottawa	50.8%	Washington	59.9%
Cherokee	70.2%	Grant	52.6%	Love	54.9%	Pawnee	61.7%	Washita	48.9%
Choctaw	44.8%	Greer	44.3%	Major	59.5%	Payne	62.5%	Woods	51.0%
Cimarron	42.5%	Harmon	61.2%	Marshall	58.6%	Pittsburg	57.1%	Woodward	46.5%
Cleveland	74.3%	Harper	53.7%	Mayes	57.1%	Pontotoc	65.6%		
Coal	49.8%	Haskell	50.7%	McClain	61.1%	Pottawatomie	64.5%		
Comanche	79.3%	Hughes	56.7%	McCurtain	46.1%	Pushmataha	43.2%		

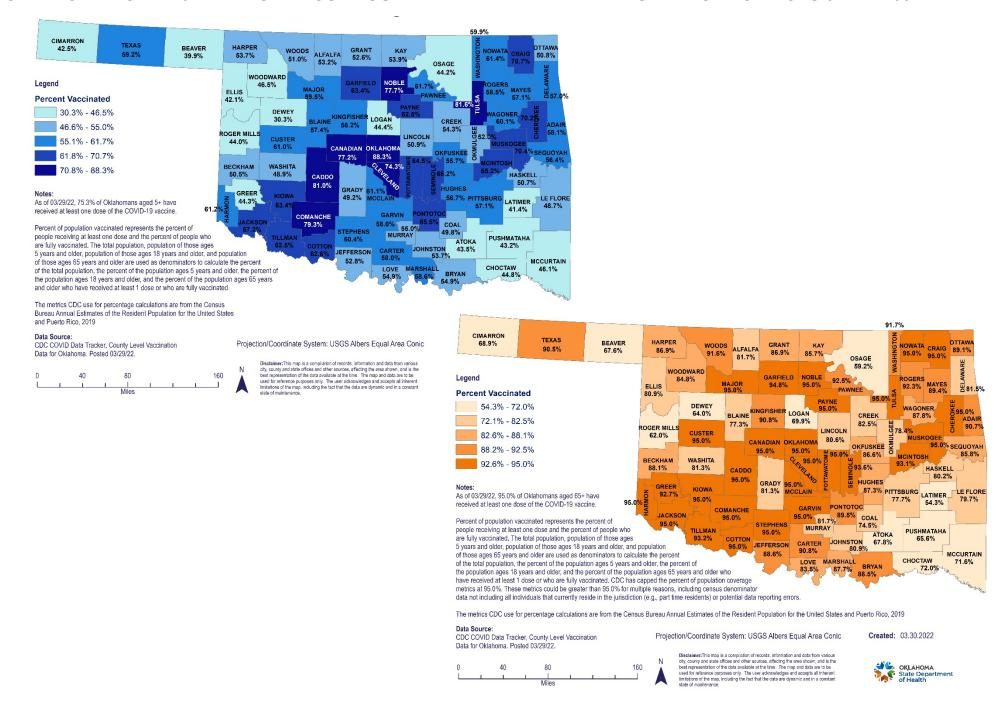
Source: CDC COVID Data Tracker - COVID-19 Vaccinations in the United States and COVID-19 Integrated County View. Posted: 3/29/2022

### STATE ADMINISTERED COVID- 19 VACCINATION DEMOGRAPHICS\*

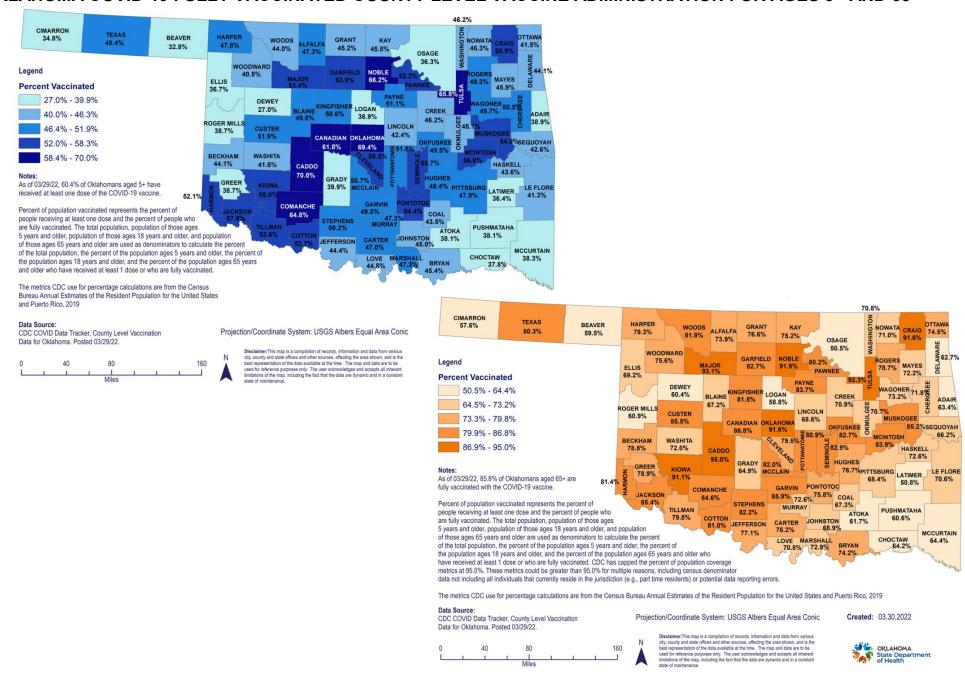
		Total Population	People who received at least 1 dose	People who are fully vaccinated
		≥5 years of age		
Oklahoma		3,727,267	2,206,492 (59.2%)	1,866,538 (50.1%)
Gender				
	Male	1,841,326 (49.4%)	1,027,254 (55.8%)	861,295 (46.8%)
	Female	1,885,941 (50.6%)	1,176,198 (62.4%)	1,003,310 (53.2%)
	Unknown		3,040	1,933
Age group				
	5-11	376,571 (10.1%)	62,365 (16.6%)	49,534 (13.2%)
	12-17	323,433 (8.7%)	133,739 (41.3%)	113,868 (35.2%)
	18-24	381,974 (10.2%)	194,523 (50.9%)	158,247 (41.4%)
	25-34	545,036 (14.6%)	285,765 (52.4%)	235,577 (43.2%)
	35-44	505,948 (13.6%)	308,607 (61.0%)	260,450 (51.5%)
	45-54	451,176 (12.1%)	303,419 (67.3%)	258,184 (57.2%)
	55-64	489,970 (13.1%)	365,843 (74.7%)	313,417 (64.0%)
	65-74	380,547 (10.2%)	326,146 (85.7%)	282,020 (74.1%)
	75-84	197,625 (5.3%)	166,234 (84.1%)	144,045 (72.9%)
	85+	74,987 (2.0%)	59,696 (79.6%)	51,172 (68.2%)
Race				
	White	2,889,695 (77.5%)	1,353,420 (46.8%)	1,216,901 (42.1%)
	Black	330,151 (8.9%)	126,156 (38.2%)	109,867 (33.3%)
	Asian/PI	107,435 (2.9%)	75,857 (70.6%)	65,996 (61.4%)
	American Indian	399,986 (10.7%)	139,980 (35.0%)	112,716 (28.2%)
	Other	-	97,993	78,958
	Unknown	-	413,086	282,100
Ethnicity				
_	Hispanic or Latino	403,212 (10.8%)	209,506 (52.0%)	179,422 (44.5%)
	Not Hispanic or Latino	3,324,055 (89.2%)	1,387,690 (41.7%)	1,270,565 (38.2%)
	Unknown	<u>-</u>	609,296	416,551

Note: Fully vaccinated refers to individuals (ages 5 years+) completing series after receiving either Pfizer and/or Moderna COVID-19 vaccines (both doses) and/or receiving single shot of J&J/Janssen Vaccine. Data Source: 1. Vintage 2020 bridged-race postcensal population estimates files contain estimates of the resident population of the United States as of April 1, 2010 - July 1, 2020 (based on the 2010 census). Released by the National Center for Health Statistics (NCHS) 2. Vaccination Reporting Specification (CVRS) Dataset - Oklahoma State Immunization Information System (OSIIS); Data reflect information entered as of 11:59PM 03/29/2022. \*Data does not include doses administered by federal entities in Oklahoma.

#### OKLAHOMA COVID-19 AT LEAST 1 DOSE COUNTY LEVEL VACCINE ADMINISTRATION FOR AGES 5+ AND 65+

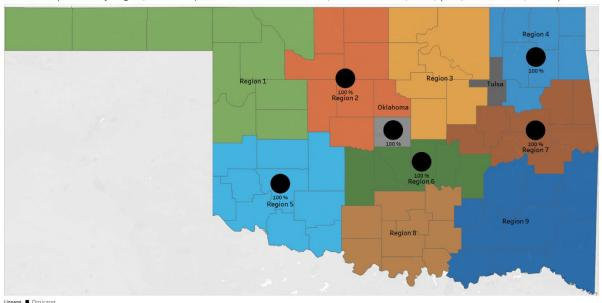


#### OKLAHOMA COVID-19 FULLY VACCINATED COUNTY LEVEL VACCINE ADMINISTRATION FOR AGES 5+ AND 65+



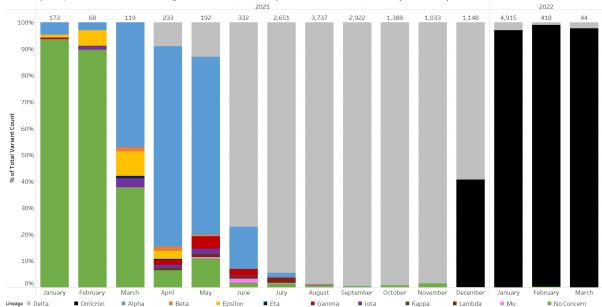
### **COVID-19 VARIANT STRAINS SEQUENCED\***

Variant Proportions by Region, Dates of Specimen Collection: March 11, 2022 - March 20, 2022, (N=8; Omicron n=8, 100 %):



\*No results for sequenced specimens collected between 3/11-3/20 were available at the time of this report for regions 1, 3, 8, 9 and Tulsa.





Note: Data presented represent samples sequenced by the Oklahoma Public Health Lab (PHL) or other Reference Labs that reported the results to the OSDH. The PHL sequences all samples which are received and that meet necessary sample collection and specimen quality requirements. As additional samples are sequenced, these percentages may change.

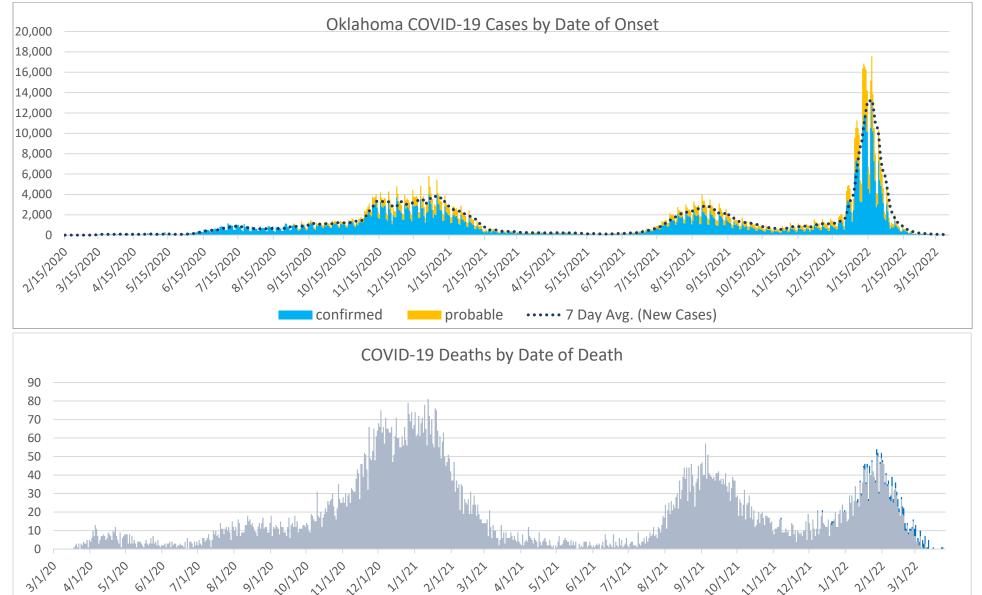
# DISTRIBUTION OF RECENT COVID-19 HOSPITAL ADMISSIONS BY VACCINATION STATUS AND AGE GROUP AS OF MARCH 28, 2022<sup>+</sup>

		,		
		Hospital Admissions	Percentage within	Percentage of
Vaccination Status	Age Group	in the last 30 days***	Vaccination Status Category	Total Hospitalizations
Non-Vaccinated	Under 1- 4	0	0%	0.00%
	5 to 17	1	1%	0.97%
	18-35	9	9%	8.74%
	36-49	9	9%	8.74%
	50-64	27	26%	26.21%
	65+	56	54%	54.37%
	UNKNOWN	1	1%	0.97%
	Total	103	100%	73.57%
Fully Vaccinated*	5 to 17	1	4%	3.57%
	18-35	4	14%	14.29%
	36-49	0	0%	0.00%
	50-64	8	29%	28.57%
	65+	15	54%	53.57%
	UNKNOWN	0	0%	0.00%
	Total	28	100%	20.00%
Partially Vaccinated**	Under 1- 4	0	0%	0.00%
	5 to 17	0	0%	0.00%
	18-35	1	11%	11.11%
	36-49	2	22%	22.22%
	50-64	6	67%	66.67%
	65+	0	0%	0.00%
	UNKNOWN	0	0%	0.00%
	Total	9	100%	6.43%
Total Hospitalizations			140	

<sup>\*</sup>Data are preliminary and subject to change as more information is gathered, reviewed and quality assurance procedures are applied. The information presented in the table above (hospital admissions by vaccination status) will be limited to cases reported two (2) weeks prior allowing for additional review and quality assurance checks to be applied. \*Fully Vaccinated Vaccine breakthrough cases are defined as an individual with a COVID-19 positive laboratory results (PCR/Antigen) and documentation of COVID-19 vaccination that meets the definition of fully vaccinated. (Individuals are considered fully vaccinated ≥2 weeks after receiving the last dose in the COVID-19 vaccine series.) \*\*Partially Vaccinated Vaccine breakthrough cases is defined as an individual with a COVID-19 the first dose in a 2-dose COVID-19 vaccine series.) \*\*Numbers based on hospital admission date within the past 30 days as reported in the OSDH PHIDDO system.

### CASES AND DEATHS

New cases (by date of onset) and new deaths (by date of death) of COVID-19 in Oklahoma, February 2020–March 2022



Please note the different axes for new cases (top—from 0 to 20,000 for new cases) and new deaths (bottom—from 0 to 90 for new deaths). Additionally, a 7-day lag has been applied to the COVID-19 case trend line based on information.

■ Newly Reported

■ Previously Reported

## **DEMOGRAPHIC INFORMATION FOR 2022 CASES AS OF MARCH 30, 2022**

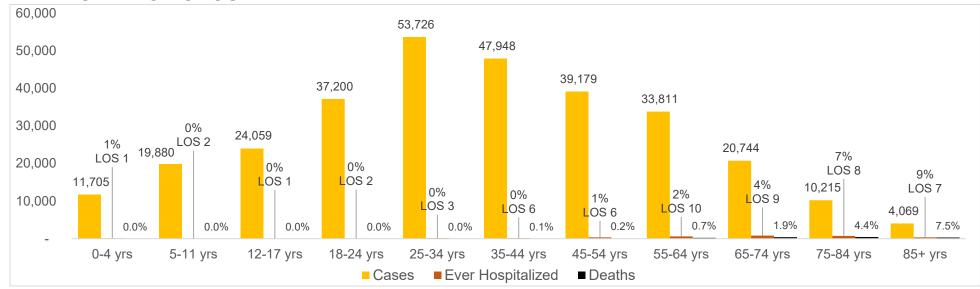
	Case			eaths	2022 Incidence Rate <sup>2</sup>	2022 Mortality Rate
			count (%) <sup>1</sup>			
Oklahoma			7,602.0	38.3		
Gender						
Male	134,021	(44.3)	839	(55.1)	6,799.0	42.6
Female	168,597	(55.7)	684	(44.9)	8,389.6	34.0
Unknown	0	(0.0)	0	(0.0)		
Age group						
Under 1- 4	11,705	(3.9)	2	(0.1)	4,617.1	8.0
5-11	19,880	(6.6)	0	(0.0)	5,279.2	0.0
12-17	24,059	(8.0)	0	(0.0)	7,438.6	0.0
18-24	37,200	(12.3)	2	(0.1)	9,738.9	0.5
25-34	53,726	(17.8)	12	(8.0)	9,857.3	2.2
35-44	47,948	(15.8)	35	(2.3)	9,476.9	6.9
45-54	39,179	(12.9)	92	(6.0)	8,683.8	20.4
55-64	33,811	(11.2)	229	(15.0)	6,900.6	46.7
65-74	20,744	(6.9)	395	(25.9)	5,451.1	103.8
75-84	10,215	(3.4)	450	(29.5)	5,168.9	227.7
85+	4,069	(1.3)	306	(20.1)	5,426.3	408.1
Unknown	82	(0.0)	0	(0.0)		
Race						
American Indian or Alaska Native	34,081	(11.3)	73	(4.8)	8,918.1	19.1
Asian or Pacific Islander	3,835	(1.3)	10	(0.7)	3,644.8	9.5
Black or African American	16,720	(5.5)	57	(3.7)	5,389.9	18.4
At Least 2 or More Races	926	(0.3)	1	(0.1)	359.7	0.4
White	138,525	(45.8)	881	(57.8)	4,734.6	30.1
Unknown/Other	108,531	(35.9)	501	(32.9)	,	
Ethnicity	•	. ,		` ,		
Hispanic or Latino	17,860	(5.9)	28	(1.8)	3,947.1	6.2
Not Hispanic or Latino	152,916	(50.5)	799	(52.5)	4,334.0	22.6
Unknown/Other	131,842	(43.6)	696	(45.7)	,	-

<sup>1.</sup> Percentages may not add up to 100 due to rounding. 2. Rate per 100,000 population based on 2020 Census Population data.

## NEW CASES, HOSPITALIZATIONS, AND DEATHS BY AGE GROUP FOR WEEK OF MAR 20-26

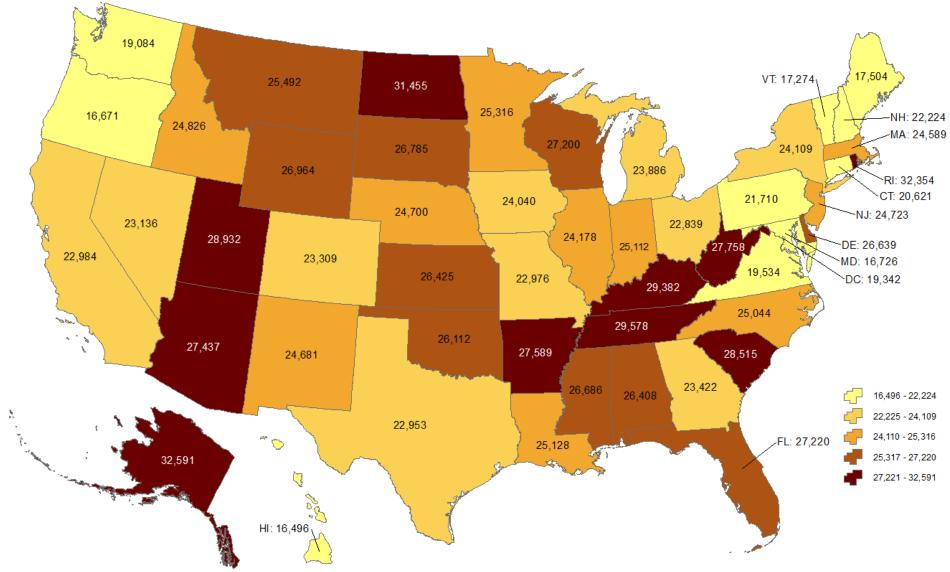
Age group	Percentage of Population Fully Vaccinated	New Cases (%)	New Hospitalizations Reported (%)	New Deaths Confirmed (%)
Under 1- 4	-	20 (5.0%)	-1	1 (0.8%)
5-11	13.2%	12 (3.0%)	0 (0.0%)	0 (0.0%)
12-17	35.2%	15 (3.7%)	1 (4.5%)	0 (0.0%)
18-24	41.4%	45 (11.2%)	1 (4.5%)	0 (0.0%)
25-34	43.2%	60 (14.9%)	-1	2 (1.7%)
35-44	51.5%	59 (14.6%)	2 (9.1%)	0 (0.0%)
45-54	57.2%	45 (11.2%)	3 (13.6%)	9 (7.4%)
55-64	64.0%	63 (15.6%)	1 (4.5%)	19 (15.7%)
65-74	74.1%	46 (11.4%)	-2	27 (22.3%)
75-84	72.9%	27 (6.7%)	11 (50.0%)	34 (28.1%)
85+	68.2%	11 (2.7%)	3 (13.6%)	29 (24.0%)
Unknown	-	0	0 (0.0%)	0

# 2022 CASES, PERCENT HOSPITALIZED, AVERAGE LENGTH OF STAY (JANUARY 2022 CASES) AND DEATHS BY AGE GROUP



# OKLAHOMA IN COMPARISON Cumulative incidence of reported COVID-19 cases

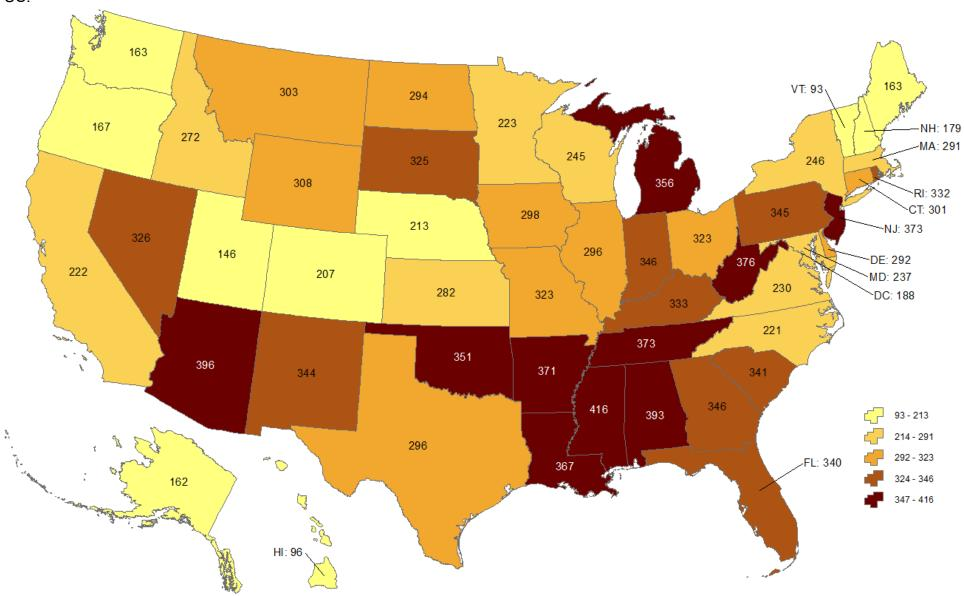
Oklahoma ranks 19 (out of all States and DC) in the cumulative incidence (per 100,000 persons) of reported COVID-19 cases in the US.



Data from CDC. Available at <a href="https://www.cdc.gov/covid-data-tracker/index.html">https://www.cdc.gov/covid-data-tracker/index.html</a> Data as of March 29, 2022

## **Cumulative death rate of reported COVID-19 cases**

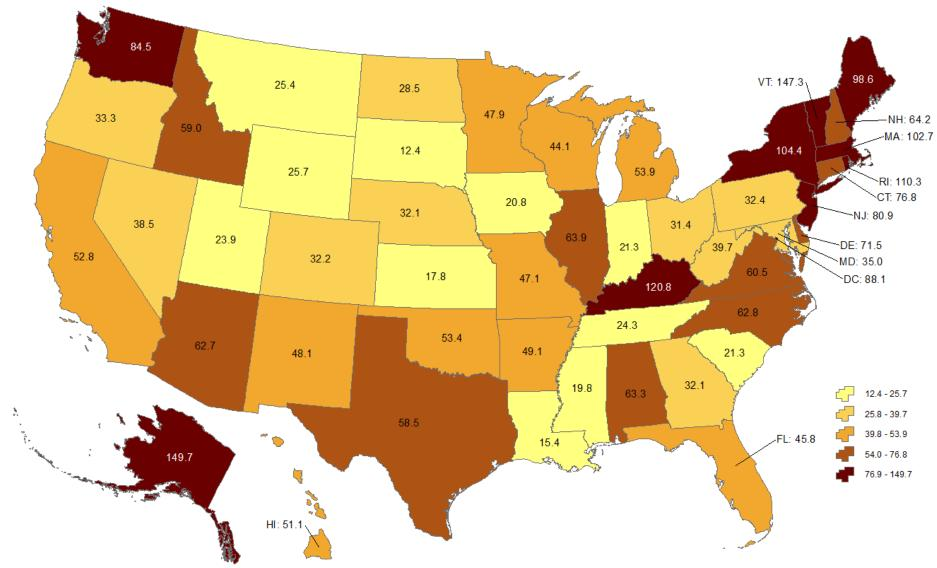
Oklahoma ranks 10 (out of all States and DC) in the cumulative death rate (per 100,000 persons) of reported COVID-19 cases in the US.



Data from CDC. Available at <a href="https://www.cdc.gov/covid-data-tracker/index.html">https://www.cdc.gov/covid-data-tracker/index.html</a> Data as of March 29, 2022

## **Cumulative incidence of reported COVID-19 cases in last 7 days**

Oklahoma ranks **22** (out of all States and DC) in the cumulative incidence (per 100,000 persons) of reported COVID-19 cases in the last 7 days.

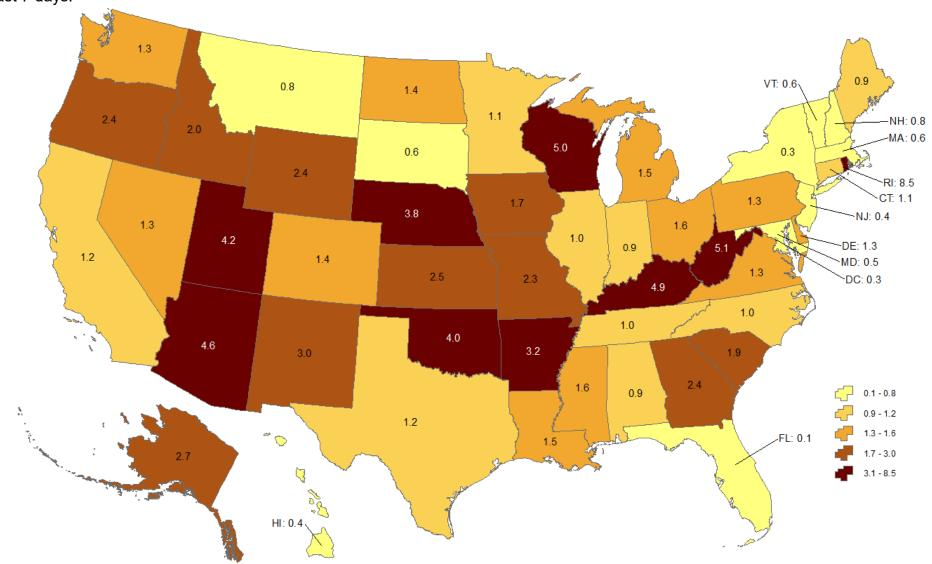


Data from CDC. Available at <a href="https://www.cdc.gov/covid-data-tracker/index.html">https://www.cdc.gov/covid-data-tracker/index.html</a> Data as of March 29, 2022

NOTE: Totals per 100,000 people in the last 7 days are calculated as the 7-day moving average of new cases or deaths (March 29, 2022 + 6 preceding days divided by 7) per 100,000 people using the U.S. Census Bureau, 2019.

## Cumulative death rate of reported COVID-19 cases in last 7 days

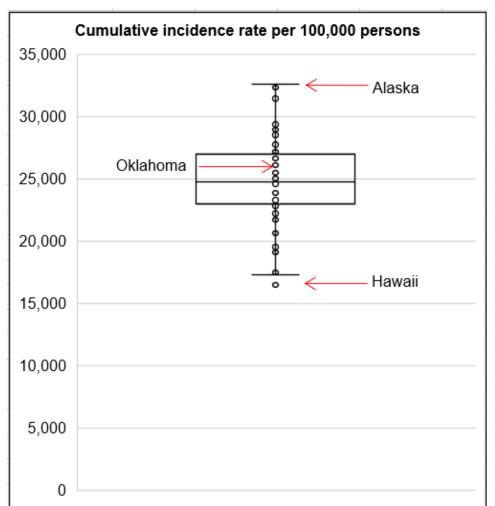
Oklahoma ranks 7 (out of all States and DC) in the cumulative death rate (per 100,000 persons) of reported COVID-19 cases in the last 7 days.

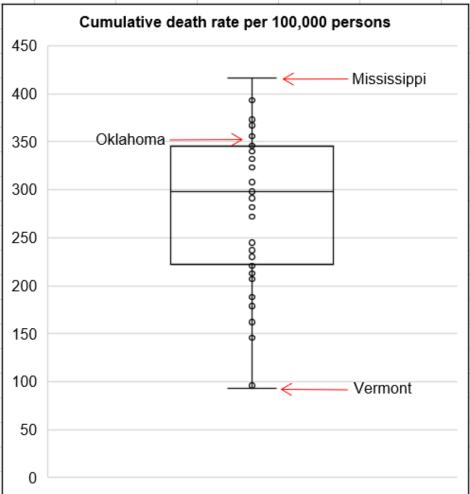


Data from CDC. Available at <a href="https://www.cdc.gov/covid-data-tracker/index.html">https://www.cdc.gov/covid-data-tracker/index.html</a>: Data as of March 29, 2022

NOTE: Totals per 100,000 people in the last 7 days are calculated as the 7-day moving average of new cases or deaths (March 29, 2022 + 6 preceding days divided by 7) per 100,000 people using the U.S. Census Bureau, 2019.

## Cumulative incidence and cumulative death rate of reported COVID-19 cases





**Interpretation**: Oklahoma has cumulative incidence rate that is **below the 75**<sup>th</sup> **percentile** of the US and cumulative death rate that is **above the 75**<sup>th</sup> **percentile** for the US.

Data from CDC. Available at <a href="https://www.cdc.gov/covid-data-tracker/index.html">https://www.cdc.gov/covid-data-tracker/index.html</a> Data as of March 29, 2022

.....

## **OKLAHOMA EXCESS DEATH ANALYSIS**

- + indicates observed count above threshold
- g Predicted number of deaths from all causes
- average expected number of deaths
- upper bound threshold for excess deaths

## Weekly number of deaths (from all causes)

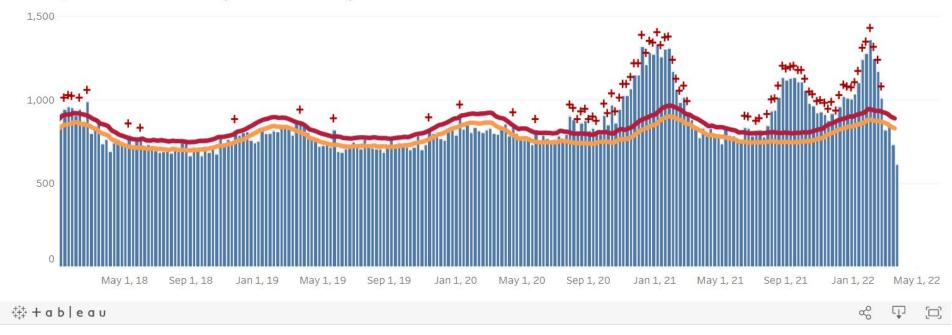


Figure notes: Contains data up to the week-ending date of March 19, 2022. Data in recent weeks are incomplete. Only 60% of the death records are submitted to NCHS within 10 days of the date of death, and completeness varies by jurisdiction.

Source: CDC, National Center for Health Statistics, <a href="https://www.cdc.gov/nchs/nvss/vsrr/covid19/excess\_deaths.htm#dashboard">https://www.cdc.gov/nchs/nvss/vsrr/covid19/excess\_deaths.htm#dashboard</a>, March 30, 2022 2:00 PM

## **COVID-19 LONG TERM CARE FACILITY CASES, Week Ending 3/13/22**

Provider Name	County	<b>Current Census</b>	Resident Cases	Staff Cases
ACCEL AT CRYSTAL PARK	Oklahoma			
ADA CARE CENTER	Pontotoc	45	0	0
AMBASSADOR MANOR NURSING CENTER	Tulsa	107	0	0
ANADARKO NURSING & REHAB	Caddo	62	0	0
ANTLERS MANOR	Pushmataha	34	0	0
ARBOR VILLAGE	Creek	61	0	0
ARTESIAN HOME	Murray	32	0	0
ASCENSION LIVING VIA CHRISTI VILLAGE PONCA CITY	Kay	52	0	0
ASPEN HEALTH AND REHAB	Tulsa	86	0	0
ATOKA MANOR	Atoka	35	0	0
AYERS NURSING HOME	Kiowa	*	*	*
BALLARD NURSING CENTER	Pontotoc	45	0	0
BAPTIST VILLAGE OF HUGO	Choctaw	45	0	0
BAPTIST VILLAGE OF OKLAHOMA CITY	Oklahoma	83	0	0
BAPTIST VILLAGE OF OWASSO	Tulsa	66	0	0
BARNSDALL NURSING HOME	Osage	24	0	0
BARTLESVILLE HEALTH AND REHABILITATION COMMUNITY	Washington	61	0	0
BEACON RIDGE	Creek	54	0	0
BEADLES NURSING HOME	Woods	48	0	0
BEARE MANOR	Pittsburg	30	0	0
BEAVER COUNTY NURSING HOME	Beaver	36	0	0
BELL AVENUE NURSING CENTER	Beckham	45	0	0
BELLEVUE HEALTH & REHABILITATION CENTER	Oklahoma	130	0	0
BETTY ANN NURSING CENTER	Delaware	52	0	0
BINGER NURSING AND REHABILITATION	Caddo	41	0	0
BLUE RIVER HEALTHCARE, INC	Johnston	42	0	0
BOYCE MANOR NURSING HOME	Hughes	44	0	0
BRADFORD VILLAGE HEALTHCARE CENTER	Oklahoma	92	0	0
BRENTWOOD EXTENDED CARE & REHAB	Muskogee	57	0	0
BROADWAY LIVING CENTER	Cleveland	85	0	0
BROADWAY MANOR NURSING HOME	Muskogee	60	0	0
BROKEN ARROW NURSING HOME, INC	Tulsa	61	0	0
BROKEN BOW NURSING HOME	McCurtain	51*	0*	0*
BROOKSIDE NURSING CENTER	Marshall	55	0	0
BROOKWOOD SKILLED NURSING AND THERAPY	Oklahoma	100	0	0

Provider Name	County	Current Census	Resident Cases	Staff Cases
BURFORD MANOR	Murray	47	0	0
CALERA MANOR	Bryan	67	0	0
CALLAWAY NURSING HOME	Murray	44*	0*	0*
CAPITOL HILL SKILLED NURSING AND THERAPY	Oklahoma	51	0	0
CARNEGIE NURSING HOME, INC.	Caddo	27	0	0
CEARU MEDICAL RESORT	Tulsa	45	0	0
CEDAR CREST MANOR	Comanche	68	0	0
CEDARCREST CARE CENTER	Tulsa	56	0	0
CHANDLER THERAPY & LIVING CENTER LLC	Lincoln	32	1	1
CHECOTAH NURSING CENTER	McIntosh	30	0	0
CHEROKEE COUNTY NURSING CENTER	Cherokee	99	0	0
CHICKASHA NURSING CENTER, INC	Grady	35	0	0
CHOCTAW NATION NURSING HOME	Pushmataha	24	0	0
CIMARRON NURSING CENTER	Kingfisher	60	0	0
CIMARRON POINTE CARE CENTER	Creek	35	0	0
CLAREMORE SKILLED NURSING AND THERAPY	Rogers	73	0	0
CLEVELAND MANOR NURSING HOME	Pawnee	44	0	0
CLINTON THERAPY & LIVING CENTER	Custer	35	0	0
COLONIAL MANOR II	Harmon	39	0	0
COLONIAL MANOR NURSING HOME, INC	Tulsa	48	0	0
COLONIAL PARK MANOR	Okfuskee	64	0	0
COLONIAL TERRACE CARE CENTER	Mayes		0	0
COMMUNITY HEALTH CARE OF GORE	Sequoyah	45	2	0
COMMUNITY HEALTH CENTER	Grant	33	0	0
CORDELL CHRISTIAN HOME	Washita	37	0	0
CORN HERITAGE VILLAGE AND REHAB	Washita	74	0	0
CORN HERITAGE VILLAGE AND REHAB OF WEATHERFORD	Custer	*	0*	0*
COTTONWOOD CREEK SKILLED NURSING & THERAPY	Grady	69	0	0
COUNTRY CLUB CARE NURSING AND REHABILITATION	Stephens	56	0	0
COUNTRYSIDE ESTATES	Muskogee	63	0	1
COVENANT LIVING AT INVERNESS	Creek	25	0	0
COWETA MANOR NURSING HOME	Wagoner	56	0	0
CROSS TIMBERS NURSING AND REHABILITATION	Oklahoma	85	0	0
DR W F & MADA DUNAWAY MANOR	Texas	42	0	0
DRUMRIGHT NURSING HOME	Creek	37	0	0
EASTGATE VILLAGE RETIREMENT CENTER	Muskogee	70	0	1
EASTWOOD MANOR	Ottawa	39	0	0
EDMOND HEALTH CARE CENTER	Oklahoma	66	0	0

Provider Name	County	Current Census	Resident Cases	Staff Cases
EL RENO POST-ACUTE REHABILITATION CENTER	Canadian	34	0	0
ELK CITY NURSING AND REHABILITATION CENTER	Beckham	48	3	0
ELK CROSSING	Stephens	75	0	0
ELMBROOK HOME	Carter	56	0	0
ELMWOOD MANOR NURSING HOME	Seminole	37	0	0
EMERALD CARE CENTER CLAREMORE	Rogers	109	0	0
EMERALD CARE CENTER MIDWEST	Oklahoma			
EMERALD CARE CENTER SOUTHWEST LLC	Oklahoma	55*	0*	0*
EMERALD CARE CENTER TULSA	Tulsa	61	0	0
ENGLISH VILLAGE SKILLED NURSING AND THERAPY	Jackson	61	0	0
ENID SENIOR CARE	Garfield	54	0	0
EPWORTH VILLA HEALTH SERVICES	Oklahoma	71	0	0
EUFAULA MANOR NURSING AND REHABILITATION CENTER	McIntosh	52	0	1
FAIRFAX MANOR	Osage	230	0	0
FAIRMONT SKILLED NURSING AND THERAPY	Oklahoma	98	0	0
FAIRVIEW FELLOWSHIP HOME FOR SENIOR CITIZENS, INC	Major	55	0	0
FAMILY CARE CENTER OF KINGSTON	Marshall			
FIRST SHAMROCK CARE CENTER	Kingfisher	35	0	0
FOREST HILLS CARE AND REHABILITATION CENTER	Tulsa	98*	0*	0*
FORREST MANOR NURSING CENTER	Washington	58*	0*	0*
FORT GIBSON NURSING HOME	Muskogee	43	0	0
FOUNTAIN VIEW MANOR, INC	Okmulgee	72	0	0
FOUR SEASONS REHABILITATION & CARE	Bryan	50	0	0
FRANCISCAN VILLA	Tulsa	71	0	0
GARLAND ROAD NURSING & REHAB CENTER	Garfield	96	0	0
GLENHAVEN RETIREMENT VILLAGE	Grady	51	0	0
GLENWOOD SKILLED NURSING AND THERAPY	Tulsa	70	0	0
GOLDEN AGE NURSING HOME OF GUTHRIE, LLC	Logan	91	0	0
GOLDEN OAKS VILLAGE	Garfield	65	0	0
GRACE SKILLED AND NURSING THERAPY NORMAN	Cleveland	85	2	0
GRACE SKILLED NURSING AND THERAPY JENKS	Tulsa	114	6	2
GRACEWOOD HEALTH & REHAB	Tulsa	56	0	0
GRAN GRANS PLACE	Canadian	31	0	0
GRAND LAKE VILLA	Delaware	57	0	0
GREEN COUNTRY CARE CENTER	Tulsa	77	0	0
GREENBRIER NURSING HOME	Garfield	100	0	0
GREGSTON NURSING HOME, INC.	Stephens	54	0	0
GROVE NURSING CENTER	Delaware	47	0	0

Provider Name	County	Current Census	Resident Cases	Staff Cases
HARRAH NURSING CENTER	Oklahoma	59	0	0
HASKELL CARE CENTER	Muskogee	38	0	0
HASKELL COUNTY NURSING CENTER, INC	Haskell	57	0	0
HEARTSWORTH CENTER FOR NURSING & REHABILITATION	Craig	71	0	0
HEAVENER NURSING & REHAB	Le Flore	63	0	0
HENNESSEY NURSING & REHAB	Kingfisher	31	0	0
HENRYETTA COMMUNITY SKILLED HEALTHCARE & REHAB	Okmulgee	31	0	0
HENSLEY NURSING & REHAB	Beckham	34	1	0
HERITAGE AT BRANDON PLACE HEALTH & REHABILITATION	Oklahoma	63	0	0
HERITAGE HILLS LIVING & REHABILITATION CENTER	Pittsburg	57	0	0
HERITAGE MANOR	Oklahoma	52	0	0
HERITAGE PARK	Oklahoma	48	0	0
HERITAGE SKILLED NURSING AND THERAPY	Pottawatomie	65	1	1
HERITAGE VILLA NURSING CENTER	Washington	65	0	0
HERITAGE VILLAGE NURSING HOME	Hughes	60	0	0
HIGHER CALL NURSING CENTER	Ottawa	*	*	*
HIGHLAND PARK HEALTH CARE	Okmulgee	65	0	0
HILL NURSING HOME, INC.	McCurtain	33	0	0
HILLCREST MANOR NURSING CENTER	Kay	40	0	1
HOBART NURSING & REHAB	Kiowa	33	0	0
HOLIDAY HEIGHTS HEALTHCARE	Cleveland	39	0	0
HOMESTEAD OF HUGO	Choctaw	48	0	0
IGNITE MEDICAL RESORT ADAMS PARC	Washington	46	0	0
IGNITE MEDICAL RESORT NORMAN, LLC	Cleveland	35	0	0
IGNITE MEDICAL RESORT OKC, LLC	Oklahoma	71	0	0
JAN FRANCES CARE CENTER	Pontotoc	40	0	0
KINGWOOD SKILLED NURSING AND THERAPY	Oklahoma	56	0	0
LAKE COUNTRY NURSING CENTER	Love	50	0	0
LAKELAND MANOR, INC	Carter	37	0	0
LAKEVIEW NURSING & REHAB	McIntosh	48	0	0
LANDMARK OF MIDWEST CITY REHABILITATION AND NURSIN	Oklahoma	63	0	0
LANE NURSING & VENTILATOR CARE	Rogers	37	0	0
LATIMER NURSING HOME	Latimer	27	0	0
LEISURE VILLAGE HEALTH CARE CENTER	Tulsa	74*	0*	0*
LEXINGTON NURSING HOME, INC.	Cleveland	45	0	0
LINDSAY NURSING & REHAB	Garvin	38	0	0
LINWOOD VILLAGE NURSING & RETIREMENT APTS	Payne	36	0	0
MAGNOLIA CREEK SKILLED NURSING AND THERAPY	Jackson	82	0	0

Provider Name	County	Current Census	Resident Cases	Staff Cases
MANGUM SKILLED NURSING AND THERAPY	Greer	39	0	0
MAPLE HEALTHCARE AND REHAB	Ottawa	13	0	0
MAPLE LAWN NURSING AND REHABILITATION	Blaine	35	0	0
MAPLEWOOD CARE CENTER	Tulsa	119	1	0
MARLOW NURSING & REHAB	Stephens	26	0	0
MCALESTER NURSING & REHAB	Pittsburg	41	0	0
MCLOUD NURSING CENTER	Pottawatomie	48	6	1
MCMAHON-TOMLINSON NURSING CENTER	Comanche	80	0	0
MEADOWBROOK NURSING CENTER	Mayes	28	0	0
MEADOWLAKE ESTATES	Cleveland	111	0	0
MEDICAL PARK WEST REHABILITATION & SKILLED CARE	Cleveland	97	0	0
MEDICALODGES DEWEY	Washington	37	0	0
MEEKER NURSING CENTER	Lincoln	37	0	0
MEMORIAL HEIGHTS NURSING CENTER	McCurtain	50	0	0
MEMORIAL NURSING CENTER	Tillman	22	0	0
MEMORY CARE CENTER AT EMERALD	Rogers	60	0	0
MERIDIAN NURSING HOME	Stephens	34	0	0
MIAMI NURSING CENTER, LLC	Ottawa	57	0	0
MID-DEL SKILLED NURSING AND THERAPY	Oklahoma	40	0	0
MITCHELL MANOR	Pittsburg	67	0	0
MONROE MANOR	Delaware	40	0	0
MONTEREAU, INC	Tulsa	68	0	0
MONTEVISTA REHABILITATION AND SKILLED	Comanche	100	0	0
MOORELAND HERITAGE MANOR	Woodward	29	0	0
MUSCOGEE (CREEK) NATION SKILLED NURSING FACILITY	Okmulgee	*	*	*
MUSKOGEE NURSING CENTER	Muskogee	35	0	0
NEW HOPE RETIREMENT & CARE CENTER	Pittsburg	*	0*	0*
NOBLE HEALTH CARE CENTER	Cleveland	80	0	0
NORTH COUNTY CENTER FOR NURSING AND REHABILITATION	Tulsa	38	0	0
NORTH WINDS LIVING CENTER	Oklahoma	21	0	0
NORTHWEST NURSING CENTER	Oklahoma	55	0	0
NOWATA NURSING CENTER	Nowata	29	0	0
OAK HILLS LIVING CENTER	Oklahoma	95	0	0
OAKRIDGE NURSING CENTER	Bryan	50	0	3
OK VETERANS CENTER, TALIHINA	Latimer	*	*	*
OKEMAH CARE CENTER	Okfuskee	40	0	0
OKLAHOMA MEMORY CARE INSTITUTE	Tulsa	13	3	3
OSAGE NURSING HOME, LLC	Nowata	27	0	0

Provider Name	County	Current Census	Resident Cases	Staff Cases
PARK PLACE HEALTHCARE AND REHAB	Oklahoma	28	0	0
PARKHILL NORTH NURSING HOME	Mayes	35	2	0
PARKLAND MANOR LIVING CENTER	Lincoln	20	0	0
PAULS VALLEY CARE CENTER	Garvin	23	0	0
PERRY GREEN VALLEY NURSING CENTER, LLC	Noble	49	0	0
PLEASANT VALLEY HEALTH CARE CENTER	Muskogee	67	0	0
POCOLA HEALTH AND REHAB	Le Flore	40	0	0
PONCA CITY NURSING & REHABILITATION CENTER	Kay	73	1	0
PURCELL CARE CENTER	McClain	29	0	0
QUAIL RIDGE LIVING CENTER, INC	Delaware	69	0	0
QUINTON MANOR	Pittsburg	*	0*	0*
RAINBOW HEALTH CARE COMMUNITY AND RAINBOW ASSISTED	Creek	71	0	0
RAINBOW TERRACE CARE CENTER	Okfuskee	26	0	0
RANCH TERRACE NURSING HOME	Creek	36	0	0
RANCHWOOD NURSING CENTER	Canadian	116	0	0
RIVER OAKS SKILLED NURSING AND THERAPY	Canadian	70	0	0
RIVER VALLEY SKILLED NURSING AND THERAPY	Custer	59	0	0
RIVERSIDE HEALTH SERVICES	Le Flore	34	0	0
ROLLING HILLS CARE CENTER	Rogers	50	0	0
RUTH WILSON HURLEY MANOR	Coal	39	0	0
SAINT SIMEONS EPISCOPAL HOME	Tulsa		0	0
SAND SPRINGS NURSING AND REHABILITATION	Tulsa	48	0	0
SEILING NURSING CENTER	Dewey	23	0	0
SEMINOLE CARE AND REHABILITATION CENTER	Seminole	88	0	0
SEMINOLE PIONEER NURSING HOME	Seminole	42	0	0
SENIOR SUITES HEALTHCARE	Tulsa	80*	0*	0*
SENIOR VILLAGE HEALTHCARE	McClain	37	0	0
SEQUOYAH EAST NURSING CENTER, LLC	Sequoyah	46	0	0
SEQUOYAH MANOR, LLC	Sequoyah	63	0	1
SEQUOYAH POINTE LIVING CENTER	Tulsa	52	0	0
SEQUOYAH POINTE SKILLED NURSING AND THERAPY	Cherokee	57	0	0
SHADY REST CARE CENTER	Mayes	28	0	0
SHANOAN SPRINGS NURSING AND REHABILITATION	Grady	51	0	0
SHARE MEDICAL CENTER	Woods	39	0	0
SHATTUCK NURSING CENTER	Ellis	40	0	0
SHAWN MANOR NURSING HOME	Kay	30	0	0
SHAWNEE CARE CENTER	Pottawatomie	54	0	0
SHAWNEE COLONIAL ESTATES NURSING HOME	Pottawatomie	77	0	0

Provider Name	County	Current Census	Resident Cases	Staff Cases
SHERWOOD MANOR NURSING HOME	Tulsa	59	0	0
SIENNA EXTENDED CARE & REHAB	Oklahoma	83	0	0
SKIATOOK NURSING HOME,LLC	Osage	35	0	0
SKYVIEW NURSING CENTER	Oklahoma	31	0	0
SOUTH PARK EAST	Oklahoma	29	0	0
SOUTH POINTE REHABILITATION AND CARE CENTER	Oklahoma	153	0	0
SOUTHBROOK HEALTHCARE, INC	Carter	44	0	0
SOUTHERN HILLS REHABILITATION CENTER	Tulsa	60	0	0
SOUTHERN OAKS CARE CENTER	Pawnee	31	0	0
SOUTHERN POINTE LIVING CENTER	Bryan	43	0	0
SPANISH COVE HOUSING AUTHORITY	Canadian	39	0	0
SPIRO NURSING HOME, INC.	Le Flore	53	0	0
ST. ANN'S SKILLED NURSING AND THERAPY	Oklahoma	99	0	0
STILLWATER CREEK SKILLED NURSING AND THERAPY	Payne	71	0	0
STILWELL NURSING HOME, LLC	Adair	56	0	0
STROUD HEALTH CARE CENTER SOUTH	Lincoln	52	0	0
SUMMERS HEALTHCARE, LLC	Blaine	24	0	0
SUNSET ESTATES OF PURCELL	McClain	45	0	0
TALIHINA MANOR	Le Flore	26	1	0
TEMPLE MANOR NURSING HOME	Cotton	33	0	0
THE COMMONS	Garfield	77	0	0
THE COTTAGE EXTENDED CARE	Tulsa	77	0	0
THE FOUNTAINS AT CANTERBURY	Oklahoma	33	0	0
THE GARDENS	Creek	43	0	0
THE GOLDEN RULE HOME	Pottawatomie	51	0	0
THE GRAND AT BETHANY SKILLED NURSING AND THERAPY	Oklahoma	101	0	0
THE HEALTH CENTER AT CONCORDIA	Oklahoma	27	0	1
THE HIGHLANDS AT OWASSO	Tulsa	86	0	0
THE KING'S DAUGHTERS & SONS NURSING HOME	Bryan	47	0	0
THE LAKES	Oklahoma	52	0	0
THE LIVING CENTER	Garfield	21	0	0
THE LODGE AT BROOKLINE	Oklahoma	38	0	0
THE OAKS HEALTHCARE CENTER	Le Flore	86	0	0
THE REGENCY SKILLED NURSING AND THERAPY	Pottawatomie	94	0	0
THE SPRINGS SKILLED NURSING AND THERAPY	Muskogee	91	0	0
THE TIMBERS SKILLED NURSING AND THERAPY	Oklahoma	94	2	0
THE VILLAGES AT SOUTHERN HILLS	Tulsa	103	0	0
THE WILSHIRE SKILLED NURSING AND THERAPY	Oklahoma	28	0	0

Provider Name	County	Current Census	Resident Cases	Staff Cases
THE WOLFE LIVING CENTER AT SUMMIT RIDGE	Oklahoma	37	0	0
THUNDER CARE AND REHABILITATION	Cleveland	78	0	0
TIDWELL LIVING CENTER	Latimer	33	0	0
TOWN OF VICI NURSING HOME	Dewey	41	0	0
TRINITY WOODS, INC.	Tulsa	55	0	0
TULSA NURSING CENTER	Tulsa	98	0	0
TUSCANY VILLAGE NURSING CENTER	Oklahoma	108	0	0
TUTTLE CARE CENTER	Grady	37	0	0
24TH PLACE	Cleveland	51	0	0
UNIVERSITY PARK SKILLED NURSING AND THERAPY MEMORY	Cherokee	64	0	0
UNIVERSITY VILLAGE RETIREMENT COMMUNITY	Tulsa	67	0	0
VIAN NURSING & REHAB, LLC	Sequoyah	43	0	0
VILLAGE HEALTH CARE CENTER	Tulsa	47	0	0
WAGONER HEALTH & REHAB	Wagoner	54	0	0
WALNUT GROVE LIVING CENTER	Pittsburg	66	0	0
WARR ACRES NURSING CENTER	Oklahoma	41	0	0
WASHITA VALLEY LIVING CENTER	Garvin	42	0	0
WESTBROOK HEALTHCARE, INC	Jefferson	30	0	0
WESTERN SKILLED NURSING AND THERAPY	Harper	27	0	0
WESTHAVEN NURSING HOME	Payne	63	0	0
WEWOKA HEALTHCARE CENTER	Seminole	36	0	0
WHISPERING OAKS	Carter	0	0	0
WILDEWOOD SKILLED NURSING AND THERAPY	Oklahoma	65	0	0
WILKINS HEALTH & REHABILITATION COMMUNITY	Stephens	105	0	1
WILLOW CREEK HEALTH CARE	Logan	50	0	0
WILLOW HAVEN NURSING HOME	Kay	30	0	0
WILLOW PARK HEALTH CARE CENTER	Comanche	65	0	0
WILSON NURSING CENTER	Carter	26	0	0
WINDRIDGE NURSING AND REHABILITATION CENTER	Ottawa	31	0	0
WINDSOR HILLS NURSING CENTER	Oklahoma	63	0	0
WOODLANDS SKILLED NURSING AND THERAPY	Okmulgee	58	0	0
WOODVIEW HOME, INC.	Carter	36	0	0
WOODWARD SKILLED NURSING AND THERAPY	Woodward	58	0	0
YORK MANOR NURSING HOME	Muskogee	43	0	0
ZARROW POINTE	Tulsa	59	0	0

Source: Data from COVID-19 Nursing Home Data Week ending 3/13/2022

Notes: \*Facility did not report data/had missing data for 1 or more weeks.

Additional data can be found at <a href="https://data.cms.gov/covid-19/covid-19-nursing-home-data">https://data.cms.gov/covid-19/covid-19-nursing-home-data</a>

### **ACKNOWLEDGEMENT**

The weekly report is made by possible through the efforts of county and city public health and healthcare professionals.

.....

### **NOTES**

Every effort is made to ensure accuracy and the data is up-to-date for the time period reported.

### **DISCLAIMER**

The purpose of publishing aggregated statistical COVID-19 data through the OSDH Dashboard, the Executive Order Report, and the Weekly Epidemiology and Surveillance Report is to support the needs of the general public in receiving important and necessary information regarding the state of the health and safety of the citizens of Oklahoma. These resources may be used only for statistical purposes and may not be used in any way that would determine the identity of any reported cases.