OKLAHOMA COVID-19 WEEKLY REPORT

Weekly Epidemiology and Surveillance Report January 30 – February 5, 2022



PURPOSE To provide up-to-date weekly epidemiological data on COVID-19 in Oklahoma.

SNAPSHOT

	Jan 30-Feb 5	Change ¹	Total
Cases	20,869	-66.8%	997,783
Recovered cases ²	72,300	-15.1%	935,003
Deaths	232	n/a	12,425

1. Change from the week of January 23-29, 2022.

2. Not deceased and 14 days after symptom onset/specimen collection. Please note that the definition for recovered was changed starting May 4, 2021 due to incomplete data on hospitalization which may result in an inaccurate estimation of the active cases.

KEY POINTS

- **20,289** cases were reported in the last week, 66.8% decrease from the week before (Jan 23-29).
- 232 deaths were reported in the past week.
- The cumulative crude case-fatality risk is 1.2%

- 41,172 (4.1%) cases have been hospitalized. The cumulative hospitalization rate is 1040.5 per 100,000 persons.
- *65,798 specimens have been reported over the last 7 days according to the CDC COVID data tracker. * Counts reflect the tests reported since Feb 1.
- 4,594,778 vaccine doses have been administered in total

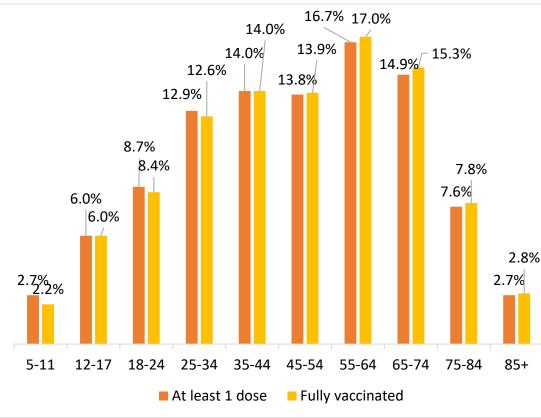
COVID- 19 VACCINE DATA BY TOTAL AND KEY METRICS¹

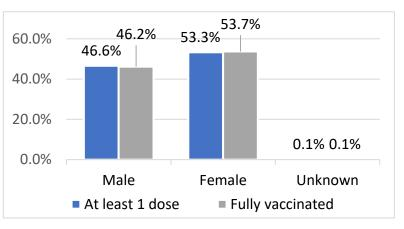
	Feb 1 – Feb 7	Total Number
Doses Administered	19,025	4,594,778
At least 1 dose ²	4,949	2,175,803
Fully vaccinated ³	6,232	1,830,098

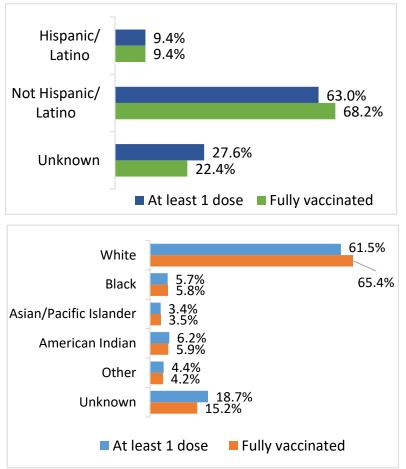
1. Doses administered amount does not include doses administered by federal entities in Oklahoma.

2. At least one does refers to individuals (ages 5 years+) receiving Pfizer and Moderna COVID-19 vaccines and/or receiving single shot of J&J/Janssen Vaccine.

3. Fully vaccinated refers to individuals (ages 5 years+) fully vaccinated after receiving either Pfizer and/or Moderna COVID-19 vaccines (both doses) and/or receiving single shot of J&J/Janssen Vaccine.







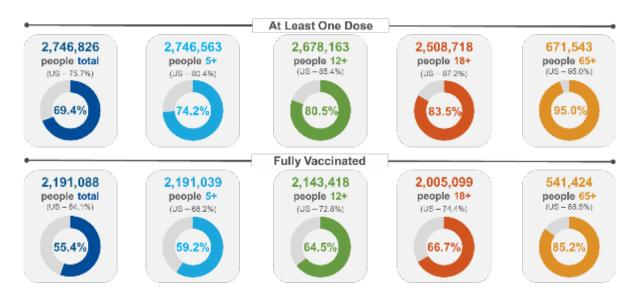
Source: COVID-19 Vaccination Reporting Specification Dataset Oklahoma State Immunization

Information System (OSIIS). Data reflect information entered as of 11:59PM 2/7/2022. Data does not include doses administered by federal entities in Oklahoma

COVID-19 VACCINATIONS IN OKLAHOMA - FEDERAL AND STATE, AS OF FEBRUARY 7, 2022

	Count*	Adult Rate per 100K
Total Doses Administered	5,631,283	172,826
Additional doses (booster/3rd) Administered	778,172	na

*Includes state and federal administered doses.



Percent of 5+ Population with At Least 1 Dose- Oklahoma Counties

County	At Least 1 Dose (%)	County	At Least 1 Dose (%)	County	At Least 1 Dose (%)	County	At Least 1 Dose (%)	County	At Least 1 Dose (%)
Adair	56.5%	Cotton	61.9%	Jackson	66.3%	McIntosh	64.5%	Roger Mills	43.2%
Alfalfa	52.7%	Craig	69.7%	Jefferson	52.0%	Murray	54.4%	Rogers	57.7%
Atoka	42.7%	Creek	53.6%	Johnston	53.0%	Muskogee	69.2%	Seminole	65.0%
Beaver	39.3%	Custer	60.2%	Kay	53.0%	Noble	76.8%	Sequoyah	55.3%
Beckham	49.8%	Delaware	56.2%	Kingfisher	57.6%	Nowata	60.3%	Stephens	59.6%
Blaine	56.7%	Dewey	29.8%	Kiowa	62.8%	Okfuskee	55.2%	Texas	57.9%
Bryan	53.6%	Ellis	41.9%	Latimer	40.7%	Oklahoma	86.9%	Tillman	61.6%
Caddo	79.8%	Garfield	62.5%	LeFlore	48.0%	Okmulgee	51.4%	Tulsa	80.5%
Canadian	76.2%	Garvin	57.4%	Lincoln	50.3%	Osage	43.7%	Wagoner	59.3%
Carter	57.2%	Grady	48.6%	Logan	43.8%	Ottawa	49.9%	Washington	59.0%
Cherokee	68.8%	Grant	52.1%	Love	54.2%	Pawnee	61.0%	Washita	48.3%
Choctaw	43.8%	Greer	43.9%	Major	58.6%	Payne	61.7%	Woods	50.5%
Cimarron	41.4%	Harmon	60.3%	Marshall	57.9%	Pittsburg	56.4%	Woodward	45.8%
Cleveland	73.0%	Harper	53.1%	Mayes	56.2%	Pontotoc	64.7%		
Coal	48.8%	Haskell	50.1%	McClain	60.3%	Pottawatomie	63.2%		
Comanche	77.7%	Hughes	56.0%	McCurtain	45.3%	Pushmataha	42.6%		

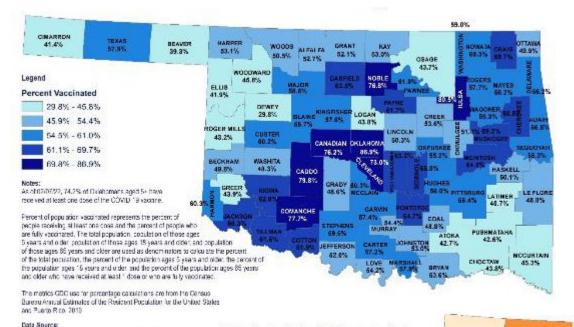
Source: CDC COVID Data Tracker – COVID-19 Vaccinations in the United States and COVID-19 Integrated County View. Posted: 2/7/2022

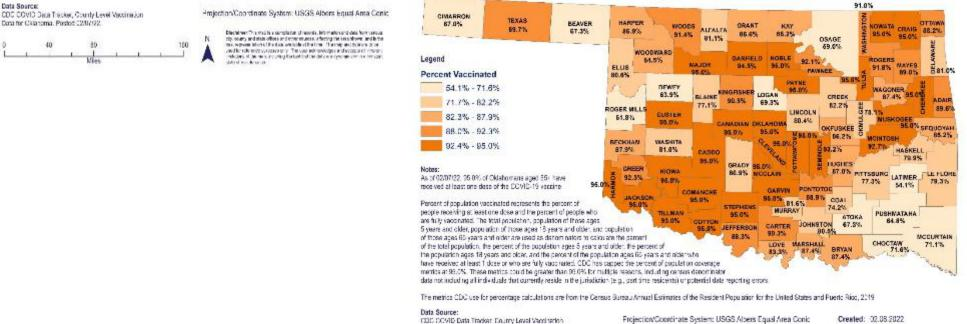
		Total Population >12 years of age	People who received at least 1 dose	People who are fully vaccinated
Oklahoma		3,325,223	2,175,803 (65.4%)	1,830,098 (55.0%)
Gender				
	Male	1,637,286 (49.2%)	1,013,209 (61.9%)	844,820 (51.6%)
	Female	1,687,937 (50.8%)	1,159,571 (68.7%)	983,366 (58.3%)
	Unknown		3,023	1,912
Age group				
	5-11	376,215 (11.3%)	57,979 (15.4%)	41,122 (10.9%)
	12-17	320,490 (9.6%)	130,980 (40.9%)	110,287 (34.4%)
	18-24	380,905 (11.5%)	189,814 (49.8%)	153,318 (40.3%)
	25-34	543,593 (16.3%)	280,114 (51.5%)	229,694 (42.3%)
	35-44	497,873 (15.0%)	304,358 (61.1%)	255,776 (51.4%)
	45-54	453,536 (13.6%)	300,082 (66.2%)	254,663 (56.2%)
	55-64	493,694 (14.8%)	362,884 (73.5%)	310,395 (62.9%)
	65-74	368,050 (11.1%)	324,447 (88.2%)	280,423 (76.2%)
	75-84	192,919 (5.8%)	165,553 (85.8%)	143,450 (74.4%)
	85+	74,163 (2.2%)	59,443 (80.2%)	50,948 (68.7%)
Race				
	White	2,610,851 (78.5%)	1,338,094 (51.3%)	1,196,141 (45.8%)
	Black	282,592 (8.5%)	123,319 (43.6%)	106,269 (37.6%)
	Asian/PI	94,874 (2.9%)	74,709 (78.7%)	64,682 (68.2%)
	American Indian	336,906 (10.1%)	135,460 (40.2%)	107,801 (32.0%)
	Other	-	96,514	77,150
	Unknown	-	407,707	278,055
Ethnicity				
	Hispanic or Latino	323,153 (9.7%)	204,857 (63.4%)	172,820 (53.5%)
	Not Hispanic or Latino	3,002,070 (90.3%)	1,369,890 (45.6%)	1,247,960 (41.6%)
	Unknown	-	601,056	409,318

STATE ADMINISTERED COVID- 19 VACCINATION DEMOGRAPHICS*

Note: Fully vaccinated refers to individuals (ages 5 years+) completing series after receiving either Pfizer and/or Moderna COVID-19 vaccines (both doses) and/or receiving single shot of J&J/Janssen Vaccine. Data Source: 1.Single-race Population Estimates, United States, 2010-2019. July 1st resident population by state, age, sex, single-race, and Hispanic origin, on CDC WONDER Online Database. Vintage 2019 estimates released by U.S. Census Bureau on June 25, 2020 COVID-19. 2. Vaccination Reporting Specification (CVRS) Dataset - Oklahoma State Immunization Information System (OSIIS); Data reflect information entered as of 11:59PM 02/07/2022. *Data does not include doses administered by federal entities in Oklahoma.

OKLAHOMA COVID-19 AT LEAST 1 DOSE COUNTY LEVEL VACCINE ADMINISTRATION FOR AGES 5+ AND 65+





Data for Oklahoms, Posted 02/07/22,

40

COVID-19 Weekly Epidemiology Report / January 30 - February 5, 2022 / Updated February 8, 2022

State Department of Health

OKLAHOMA

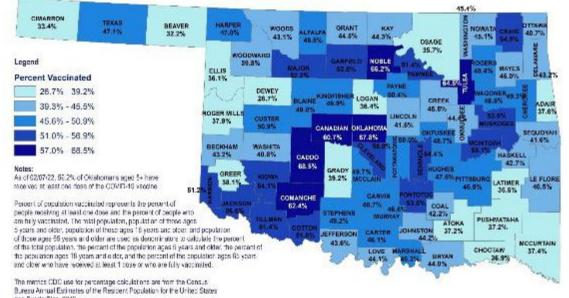
105

Discloting of this map to a completion of remote, nic matter, and date from various algorithm prove which of one and of an economic in taking the own algorithm and in the local sproporticity of the call an algorithm of the time. The map are defined to be

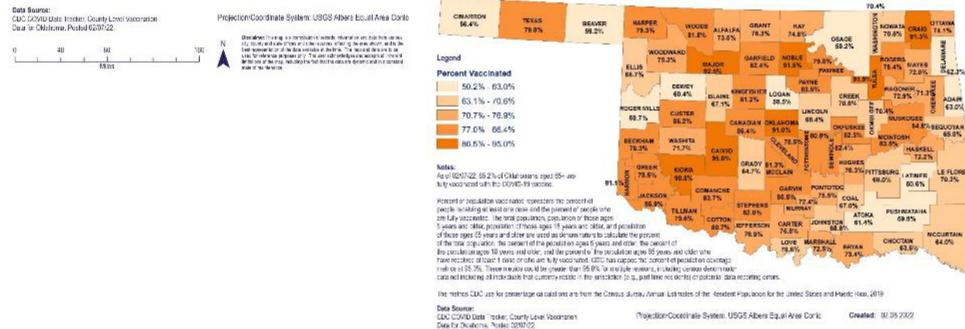
tend to whereas puppers only. To use advantation and reacts of interval builds will have a publicley to be the first the datation you must be the first of test of edimension.

160

OKLAHOMA COVID-19 FULLY VACCINATED COUNTY LEVEL VACCINE ADMINISTRATION FOR AGES 5+ AND 65+



and Puerto Rico, 2019



40

93

OKLAHOMA

It substantiated has map is a completion of movies information and sensitive status, by taking and other offices and order socioes, affecting the area shown, and is the part representator of the cost available to the time. The propletion costs are to be

use to whence proposed by The use admonistication could all interest induces of the max, including the fail had the data are dynamic and the donated of the dynamic moment.

160

щ

062 3%

ADAIS

63.0%

65.8%

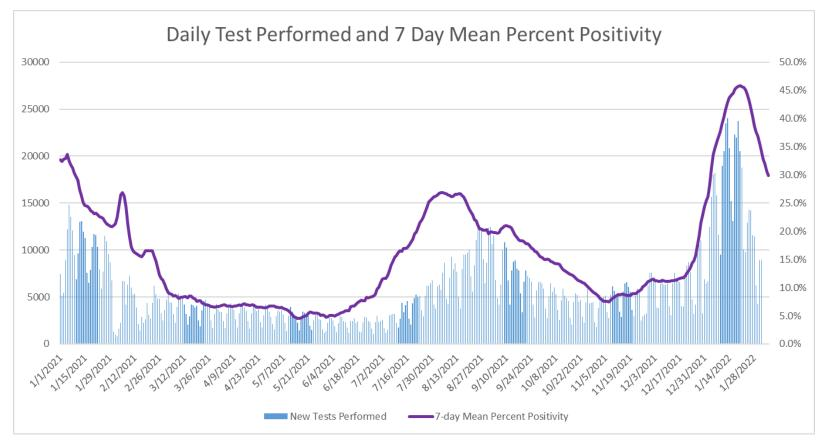
70.2%

DISEASE TESTING

	Jan 30 – Feb 5
Specimens tested, count	65,798*
Specimens positive, count	31,891
Percent positive	29.9%

Source: CDC COVID Data Tracker CDC | Data as of: Tuesday, February 8, 2022 1:02 PM ET. Posted: Tuesday, February 8, 2022 2:37 PM ET *(Counts reflect the tests and specimens reported since Feb 1.)

COVID-19 DAILY TESTS PERFORMED AND 7 DAY MEAN PERCENT POSITIVITY

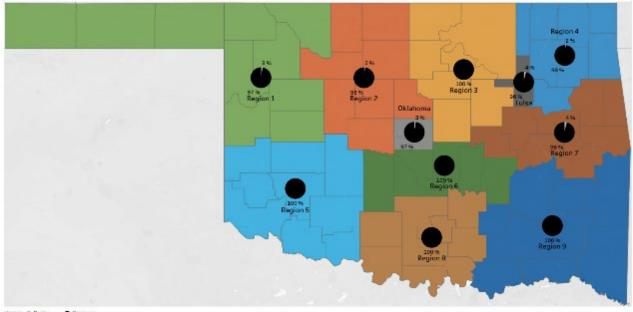


Oklahoma, February 8, 2022

Source: CDC COVID Data Tracker CDC | Data as of: Tuesday, February 8, 2022 1:02 PM ET. Posted: Tuesday, February 8, 2022 2:37 PM ET

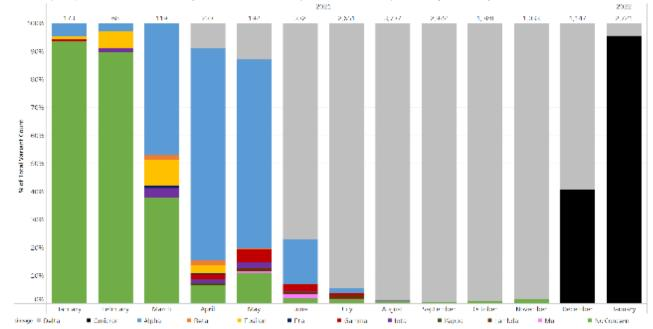
COVID-19 VARIANT STRAINS SEQUENCED

Variant Proportions by Region, Dates of Specimen Collection: January 17, 2022 - January 26, 2022, (N=952; Omicron n=935, 98 %):



Unsage = Delta = Omicron

Monthly Proportion of Variant Lineages, Oklahoma, January 1, 2021 - February 8, 2022 (N=16,716)



<u>Note</u>: Data presented represent samples sequenced by the Oklahoma Public Health Lab (PHL) or other Reference Labs that reported the results to the OSDH. The PHL sequences all samples which are received and that meet necessary sample collection and specimen quality requirements. As additional samples are sequenced, these percentages may change.

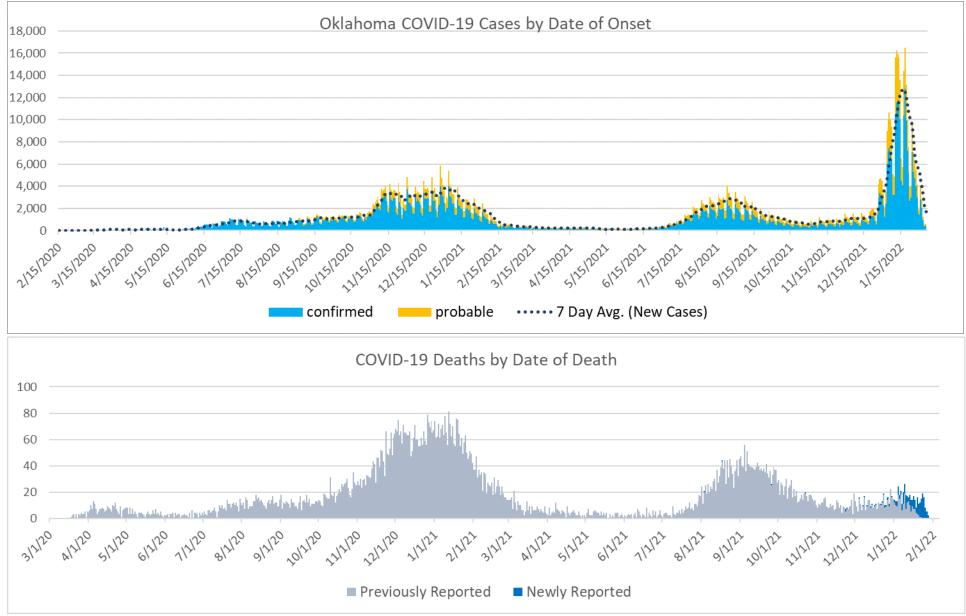
DISTRIBUTION OF RECENT COVID-19 HOSPITAL ADMISSIONS BY VACCINATION STATUS AND AGE GROUP AS OF JANUARY 31, 2022⁺

		Hospital Admissions	Percentage within	Percentage of
Vaccination Status	Age Group	in the last 30 days***	Vaccination Status Category	Total Hospitalizations
Non-Vaccinated	Under 1- 4	26	1.8%	1.2%
	5-17	22	1.5%	1.0%
	18-35	119	8.1%	5.6%
	36-49	156	10.6%	7.3%
	50-64	389	26.5%	18.3%
	65+	705	48.1%	33.1%
	Unknown	50	3.4%	2.4%
	Total	1,467	100.0%	69.0%
Fully Vaccinated*	5-17	2	0.4%	0.1%
	18-35	24	4.4%	1.1%
	36-49	37	6.8%	1.7%
	50-64	119	22.0%	5.6%
	65+	360	66.4%	16.9%
	Unknown	0	0.0%	0.0%
	Total	542	100.0%	25.5%
Partially Vaccinated**	5-17	1	0.8%	0.0%
	18-35	5	4.2%	0.2%
	36-49	2	1.7%	0.1%
	50-64	36	30.5%	1.7%
	65+	74	62.7%	3.5%
	Unknown	0	0.0%	0.0%
	Total	118	100.0%	5.5%
Total Hospitalizations			2,127	

* Data are preliminary and subject to change as more information is gathered, reviewed and quality assurance procedures are applied. The information presented in the table above (hospital admissions by vaccination status) will be limited to cases reported two (2) weeks prior allowing for additional review and quality assurance checks to be applied. *Fully Vaccinated Vaccine breakthrough cases are defined as an individual with a COVID-19 positive laboratory results (PCR/Antigen) and documentation of COVID-19 vaccination that meets the definition of fully vaccinated. (Individuals are considered fully vaccinated ≥2 weeks after receiving the last dose in the COVID-19 vaccine series.) **Partially Vaccinated Vaccine breakthrough cases is defined as an individual with a COVID-19 positive laboratory result (PCR/Antigen) and documentation of one COVID-19 vaccination. (Individuals are considered partially vaccinated ≥2 weeks after receiving the first dose in a 2-dose COVID-19 vaccine series.) **Numbers based on hospital admission date within the past 30 days as reported in the OSDH PHIDDO system.

CASES AND DEATHS

New cases (by date of onset) and new deaths (by date of death) of COVID-19 in Oklahoma, February 2020–February 2022



Please note the different axes for new cases (top—from 0 to 18,000 for new cases) and new deaths (bottom—from 0 to 100 for new deaths). Additionally, a 7-day lag has been applied to the COVID-19 case trend line based on information.

	Cases			aths	Cumulative	Cumulative
	count	(%) ¹	count (%) ¹		Incidence Rate ²	Mortality Rate ²
Oklahoma	997,7	83	12,	425	25,215.8	314.0
Gender						
Male	460,030	(46.1)	6,858	(55.2)	23,554.5	351.1
Female	537,753	(53.9)	5,567	(44.8)	27,022.3	279.7
Unknown	0	(0.0)	0	(0.0)		
Age group						
Under 1- 4	26,780	(2.7)	3	(0.0)	10,480.1	1.2
5-11	55,811	(5.6)	2	(0.0)	14,834.9	0.5
12-17	75,204	(7.5)	8	(0.1)	23,465.3	2.5
18-24	127,217	(12.7)	26	(0.2)	33,398.6	6.8
25-34	171,730	(17.2)	108	(0.9)	31,591.7	19.9
35-44	159,485	(16.0)	364	(2.9)	32,033.3	73.1
45-54	133,310	(13.4)	863	(6.9)	29,393.5	190.3
55-64	116,648	(11.7)	1,825	(14.7)	23,627.6	369.7
65-74	75,277	(7.5)	2,898	(23.3)	20,452.9	787.4
75-84	38,902	(3.9)	3,211	(25.8)	20,164.9	1,664.4
85+	16,880	(1.7)	3,116	(25.1)	22,760.7	4,201.6
Unknown	539	(0.1)	1	(0.0)		
Race						
American Indian or Alaska Native	119,458	(12.0)	1,249	(10.1)	38,888.2	406.6
Asian or Pacific Islander	14,279	(1.4)	115	(0.9)	16,124.8	129.9
Black or African American	58,497	(5.9)	809	(6.5)	20,334.1	281.2
Multiracial/Other	4,158	(0.4)	42	(0.3)	1,004.9	10.2
White	527,210	(52.8)	8,805	(70.9)	18,525.2	309.4
Unknown	274,181	(27.5)	1,405	(11.3)		
Ethnicity						
Hispanic or Latino	80,104	(8.0)	670	(5.4)	18,668.9	156.1
Not Hispanic or Latino	565,952	(56.7)	10,012	(80.6)	16,105.6	284.9
Unknown/Other	351,727	(35.3)	1,743	(14.0)		

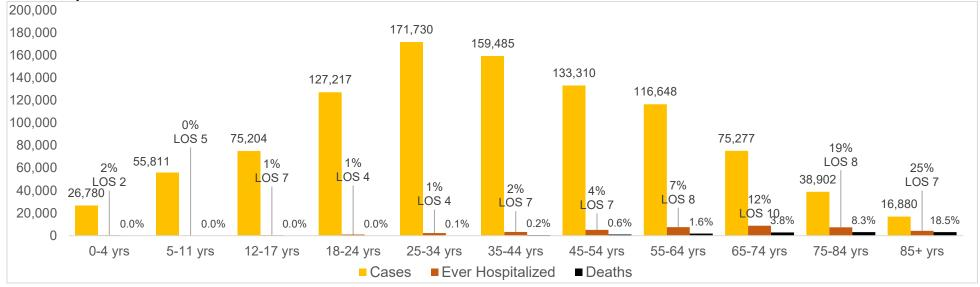
DEMOGRAPHIC INFORMATION AS OF FEBRUARY 8, 2022

1. Percentages may not add up to 100 due to rounding. 2. Rate per 100,000 population based on 2019 Census Population data. "A number of corrections, and updates, to previously reported cases occurred with the December 30, 2021 data release. As a result, some counties saw an increased number of cases, while others decreased. Data has since stabilized and future, significant, corrections are not expected."

Age group	Percentage of Population Fully Vaccinated	New Cases (%)	New Hospitalizations (%)	New Deaths (%)
Under 1-4	-	897 (4.3%)	10 (1.8%)	0 (0.0%)
5-11	10.9%	1,053 (5.0%)	3 (0.5%)	0 (0.0%)
12-17	34.4%	1,003 (4.8%)	-1 (-0.2%)	0 (0.0%)
18-24	40.3%	1,993 (9.6%)	3 (0.5%)	0 (0.0%)
25-34	42.3%	3,407 (16.3%)	15 (2.7%)	5 (2.2%)
35-44	51.4%	2,992 (14.3%)	22 (3.9%)	8 (3.4%)
45-54	56.2%	2,876 (13.8%)	64 (11.4%)	19 (8.2%)
55-64	62.9%	2,749 (13.2%)	111 (19.8%)	39 (16.8%)
65-74	76.2%	2,088 (10.0%)	161 (28.6%)	63 (27.2%)
75-84	74.4%	1,221 (5.9%)	113 (20.1%)	46 (19.8%)
85+	68.7%	588 (2.8%)	61 (10.9%)	52 (22.4%)
Unknown	-	2	0	0

NEW CASES, HOSPITALIZATIONS, AND DEATHS BY AGE GROUP FOR WEEK OF JAN 30-FEB 5

CUMULATIVE CASES, PERCENT HOSPITALIZED, AVERAGE LENGTH OF STAY (DECEMBER 2021 CASES) AND DEATHS BY AGE GROUP



AT-RISK SETTINGS

HEALTHCARE & NON-HEALTHCARE*

Status	Non-Healthcare Worker count (%)	Healthcare Worker count (%)
Active	7,959 (1.3)	2 (0.0)
Deceased	10,999 (1.7)	88 (0.5)
Recovered	616,932 (97.0)	19,531 (99.5)
Total	635,890	19,621

*data as of November 16, 2021

CORRECTIONAL FACILITIES¹

	Cases (%)	Deaths (%)
Inmates	5,549 (74.2%)	58 (92.1%)
Staff	1,925 (25.8%)	5 (7.9%)
Total	7,474	63

¹Correctional facilities include prisons, jails, and juvenile detention center

LONG TERM CARE (LTC) FACILITIES²

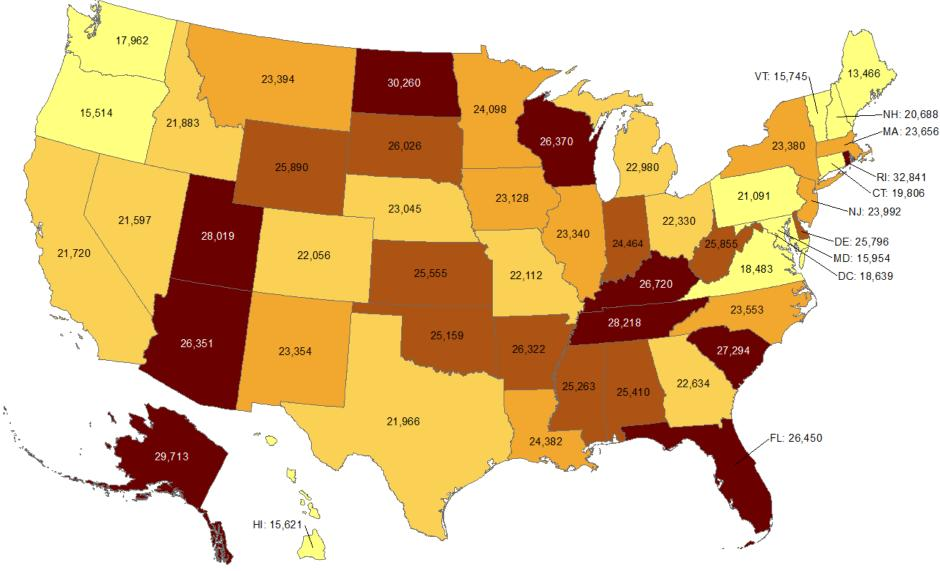
	Cases (%)	Deaths (%)
Residents	10,579 (61.0)	1,838 (98.8)
Staff	6,767 (39.0)	23 (1.2)
Total	17,346	1,861

²Long term care facility or nursing home.

Detailed counts of LTC Cases by County and Facility can be found at the end of this report.

OKLAHOMA IN COMPARISON Cumulative incidence of reported COVID-19 cases

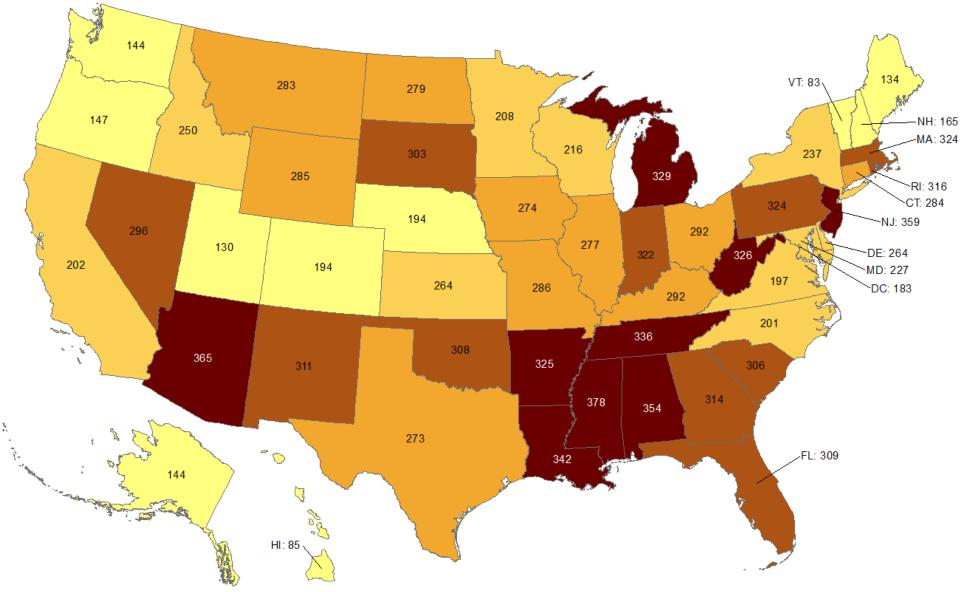
Oklahoma ranks **19** (out of all States and DC) in the cumulative incidence (per 100,000 persons) of reported COVID-19 cases in the US.



Data from CDC. Available at <u>https://www.cdc.gov/covid-data-tracker/index.html</u> Data as of February 7, 2022

Cumulative death rate of reported COVID-19 cases

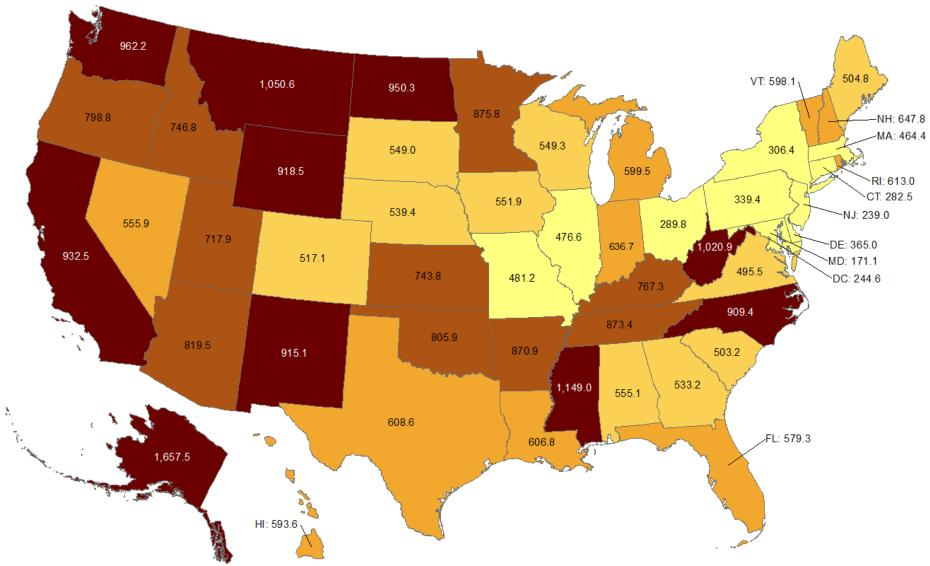
Oklahoma ranks **17** (out of all States and DC) in the cumulative death rate (per 100,000 persons) of reported COVID-19 cases in the US.



Data from CDC. Available at <u>https://www.cdc.gov/covid-data-tracker/index.html</u> Data as of February 7, 2022

Cumulative incidence of reported COVID-19 cases in last 7 days

Oklahoma ranks **15** (out of all States and DC) in the cumulative incidence (per 100,000 persons) of reported COVID-19 cases in the last 7 days.

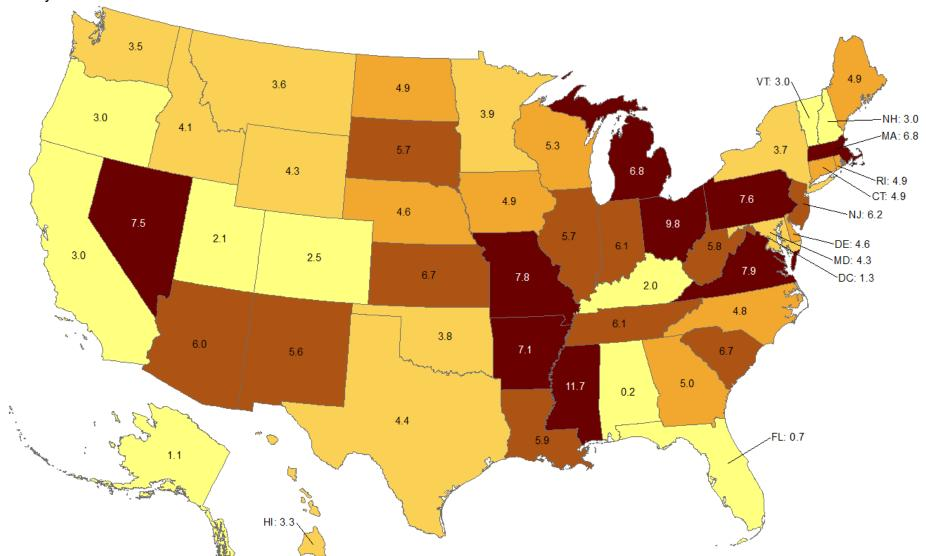


Data from CDC. Available at <u>https://www.cdc.gov/covid-data-tracker/index.html</u> Data as of February 7, 2022

NOTE: Totals per 100,000 people in the last 7 days are calculated as the 7-day moving average of new cases or deaths (February 7, 2022 + 6 preceding days divided by 7) per 100,000 people using the U.S. Census Bureau, 2019.

Cumulative death rate of reported COVID-19 cases in last 7 days

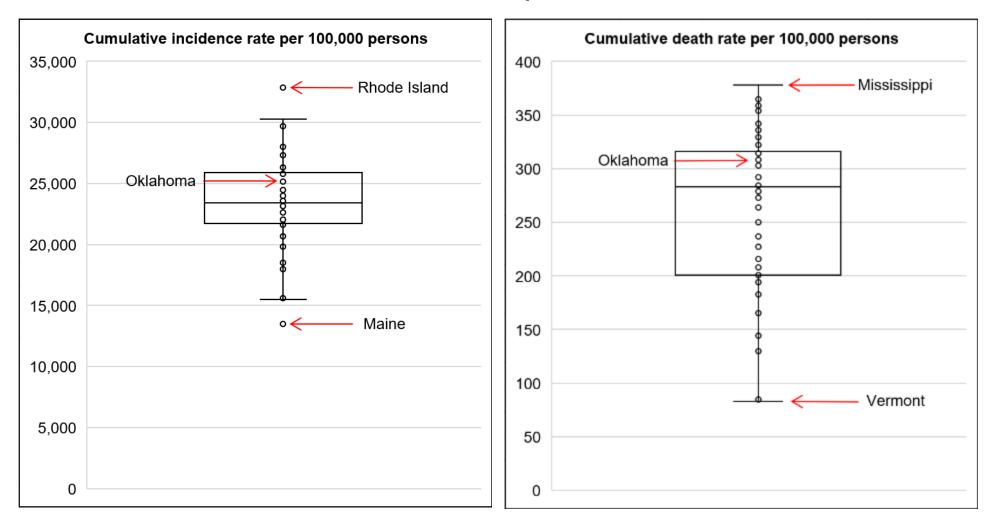
Oklahoma ranks **36** (out of all States and DC) in the cumulative death rate (per 100,000 persons) of reported COVID-19 cases in the last 7 days.



Data from CDC. Available at <u>https://www.cdc.gov/covid-data-tracker/index.html</u> Data as of February 7, 2022

NOTE: Totals per 100,000 people in the last 7 days are calculated as the 7-day moving average of new cases or deaths (February 7, 2022 + 6 preceding days divided by 7) per 100,000 people using the U.S. Census Bureau, 2019.

Cumulative incidence and cumulative death rate of reported COVID-19 cases



Interpretation: Oklahoma has cumulative incidence rate that is **below the 75th percentile** of the US and cumulative death rate that is **below the 75th percentile** for the US.

Data from CDC. Available at <u>https://www.cdc.gov/covid-data-tracker/index.html</u> Data as of February 7, 2022

OKLAHOMA EXCESS DEATH ANALYSIS

- + indicates observed count above threshold
- g Predicted number of deaths from all causes
- average expected number of deaths
- upper bound threshold for excess deaths

Weekly number of deaths (from all causes)

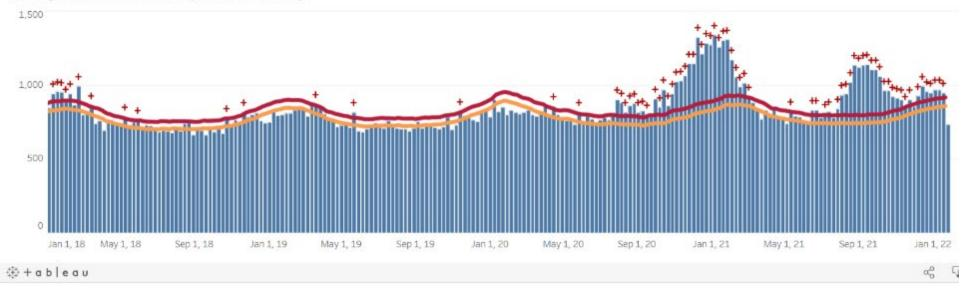


Figure notes: Contains data up to the week-ending date of January 22, 2022. Data in recent weeks are incomplete. Only 60% of the death records are submitted to NCHS within 10 days of the date of death, and completeness varies by jurisdiction.

Source: CDC, National Center for Health Statistics, https://www.cdc.gov/nchs/nvss/vsrr/covid19/excess_deaths.htm#dashboard, February 8, 2022 8 AM

COVID-19 LTC OR NURSING HOME ASSOCIATED CASES BY COUNTY

Status as of 7:00 AM February 8, 2022

Data are preliminary and are subject to change as cases are processed.

County of Residence	Cases	Recovered**	Deaths
Adair	66	53	8
Alfalfa	12	12	0
Atoka	107	100	6
Beaver	27	24	3
Beckham	196	174	18
Blaine	52	48	3
Bryan	317	282	29
Caddo	192	164	21
Canadian	367	320	24
Carter	272	200	35
Cherokee	192	158	27
Choctaw	144	116	12
Cleveland	915	752	128
Coal	76	67	8
Comanche	338	293	37
Cotton	66	57	9
Craig	76	63	4
Creek	356	305	32
Custer	298	236	48

County of Residence	Cases	Recovered**	Deaths
Delaware	349	278	47
Dewey	25	24	1
Ellis	17	13	0
Garfield	404	334	41
Garvin	118	106	7
Grady	258	218	36
Grant	16	14	2
Greer	74	59	8
Harmon	58	55	3
Harper	4	3	1
Haskell	82	72	5
Hughes	43	41	1
Jackson	142	121	20
Jefferson	32	26	3
Johnston	61	37	6
Кау	284	245	29
Kingfisher	163	127	15
Kiowa	70	51	9
Latimer	57	46	6
Le Flore	336	296	18
Lincoln	157	131	25
Logan	198	168	26
Love	40	31	3

County of Residence	Cases	Recovered**	Deaths
Major	100	84	12
Marshall	50	43	1
Mayes	186	170	9
McClain	193	170	15
McCurtain	122	99	21
McIntosh	159	143	14
Murray	116	94	8
Muskogee	520	451	49
Noble	167	161	3
Nowata	103	98	2
Okfuskee	59	49	1
Oklahoma	2,475	2,125	275
Okmulgee	156	145	4
Osage	149	123	14
Ottawa	284	259	23
Pawnee	135	108	20
Payne	228	179	9
Pittsburg	386	333	37
Pontotoc	108	96	9
Pottawatomie	268	235	27
Pushmataha	84	73	5
Roger Mills	4	3	1
Rogers	641	519	90

County of Residence	Cases	Recovered**	Deaths
Seminole	228	209	9
Sequoyah	128	113	14
Stephens	429	378	21
Texas	72	62	10
Tillman	34	32	2
Tulsa	1,868	1,480	307
Wagoner	215	191	20
Washington	404	342	50
Washita	74	67	2
Woods	68	52	6
Woodward	76	67	7
Total	17,346	14,673	1,861

** Recovered case: is not deceased and 14 days after symptom onset/specimen collection. Please note that the definition for recovered was changed starting May 4, 2021 due to incomplete data on hospitalizations which may result in an inaccurate estimation of the active cases.

COVID-19 LTC OR NURSING HOME ASSOCIATED CASES BY FACILITY

Status as of 7:00 AM February 8, 2022

Data are preliminary and are subject to change as cases are processed.

Facility	Cases	Recovered**	Deaths
Aberdeen Heights Assisted Living Community	16	13	3
Aberdeen Memory Care of Tulsa	8	4	4
Accel at Crystal Park	66	52	10
Ada Care Center	16	15	0
Adams PARC Post Acute Recovery Center	112	92	20
Albert Hall	7	7	0
Alcis Place	1	1	0
Ambassador Manor Nursing Center	47	33	11
Anadarko Nursing & Rehab	49	47	2
Angelwood Assisted Living and Memory Care	1	1	0
Antlers Manor	31	31	0
Arbor House Assisted Living Center - Norman	24	16	8
Arbor House Assisted Living Center of Mustang	37	30	7
Arbor House Assisted Living of Midwest City	4	3	1
Arbor House Reminisce	36	28	8
Arbor Village	56	46	2
Artesian Home	35	28	4
Ash Street Place	7	7	0
Ashbrook Village	6	6	0
Aspen Health and Rehab	15	15	0

Facility	Cases	Recovered**	Deaths
Atoka Manor	98	91	6
Autumn Leaves of Edmond	34	30	4
Autumn Leaves of Southwest Oklahoma City	3	2	1
Autumn Leaves of Tulsa	6	5	1
Avondale Cottage of Pryor	1	1	0
Avonlea Cottage of Seminole	27	25	2
Avonlea Cottage of Shawnee, LLC	11	11	0
Ayers Nursing Home	23	15	7
Ballard Nursing Center	31	26	5
Baptist Village of Hugo	85	75	6
Baptist Village of Oklahoma City	126	113	6
Baptist Village of Owasso	59	47	12
Baptist Village of Owasso AL	30	28	1
Barnsdall Nursing Home	29	16	1
Bartlesville Assisted Living	41	41	0
Bartlesville Health and Rehabilitation Community	116	91	22
Beacon Ridge	28	27	0
Beadles Nursing Home	48	35	5
Beare Manor	33	24	9
Beaver County Nursing Home	26	23	3
Beehive Homes of Broken Arrow	1	1	0
Beehive Homes of Glenpool	4	4	0
Belfair of McAlester	14	12	2

Facility	Cases	Recovered**	Deaths
Belfair of Shawnee	7	7	0
Bell Avenue Nursing Center	47	41	5
Bellarose Senior Living	8	5	3
Bellevue Health and Rehabilitation	127	104	21
Betty Ann Nursing Center	47	41	2
Beverly Place	1	1	0
Billings Fairchild Center, Inc	130	128	1
Binger Nursing and Rehabilitation	63	51	12
Blue Ridge Place	3	3	0
Blue River Healthcare, Inc	42	22	5
Boyce Manor Nursing Home	15	14	1
Bradford Village Healthcare Center: Nursing Home	24	20	4
Brentwood Extended Care & Rehab	35	31	3
Britni's Bungalow	2	0	0
Broadway Living Center	9	8	1
Broadway Manor Nursing Home	53	44	8
Broken Arrow Assisted Living	7	5	2
Broken Arrow Nursing Home, Inc.	40	32	6
Broken Bow Nursing Home	59	47	12
Brookdale Ada	5	5	0
Brookdale Bartlesville North	24	19	4
Brookdale Bartlesville South	16	14	2
Brookdale Broken Arrow	14	12	2

Facility	Cases	Recovered**	Deaths
Brookdale Cedar Ridge	18	16	2
Brookdale Chickasha	23	17	6
Brookdale Claremore	7	6	1
Brookdale Durant	28	26	2
Brookdale Edmond Danforth	20	16	4
Brookdale Edmond Santa Fe	6	6	0
Brookdale Enid	4	4	0
Brookdale Muskogee	22	16	6
Brookdale Norman	2	2	0
Brookdale Owasso	3	3	0
Brookdale Shawnee	2	1	1
Brookdale Stillwater	5	4	1
Brookdale Tulsa 71st and Sheridan	72	58	14
Brookdale Tulsa Midtown	12	8	3
Brookdale Tulsa South	8	7	1
Brookdale Village	3	2	1
Brookdale Weatherford	14	12	2
Brookridge Retirement Community	9	8	0
Brookside Nursing Center	22	15	0
Brookwood Skilled Nursing and Therapy	35	16	3
Burford Manor	25	23	2
Calera Manor, LLC	49	45	4
Callaway Nursing Home	16	14	0

Facility	Cases	Recovered**	Deaths
Canoe Brook Ardmore	7	7	0
Capitol Hill Skilled Nursing and Therapy	55	46	9
Carnegie Nursing Home, Inc.	43	35	6
Cearu Medical Resort	5	3	0
Cedar Creek Nursing Center	83	77	6
Cedar Crest Manor	47	46	0
Cedarcrest Care Center	56	45	9
Center of Family Love	19	19	0
Chandler Therapy & Living Center, LLC	61	51	9
Checotah Nursing Center	8	6	2
Cherokee County Nursing Center	76	66	10
Chickasha Nursing Center, Inc	13	9	4
Chisholm Trail Assisted Living	25	24	1
Choctaw Nation Nursing Home	43	33	5
Cimarron Nursing Center	27	23	4
Cimarron Pointe Care Center	31	27	3
Claremore Skilled Nursing and Therapy	54	35	5
Cleveland Manor Nursing & Rehab	82	67	10
Clinton Therapy & Living Center	17	17	0
Colonial Manor II	60	57	3
Colonial Manor Nursing Home	30	26	4
Colonial Park Manor, LLC	6	6	0
Colonial Terrace Care Center	33	33	0

Facility	Cases	Recovered**	Deaths
Community Health Care of Gore	22	19	0
Community Health Center	11	9	2
Copp's Residential Care, Inc	4	4	0
Cordell Christian	27	25	0
Corn Heritage Village and Rehab	32	31	1
Corn Heritage Village and Rehab of Weatherford	68	57	11
Cottonwood Creek Skilled Nursing & Therapy	43	35	6
Country Club Care	98	90	7
Country Club at Woodland Hills	11	10	0
Country Gardens Assisted Living Community	2	2	0
Country Lane	4	4	0
Country Place	1	1	0
Countryside Estates	26	22	2
Countrywood Assisted Living and Memory Care	12	8	4
Covenant Living at Inverness	33	30	3
Covenant Living of Bixby	6	6	0
Coweta Manor Nursing Home	78	65	12
Creek Place	3	3	0
Creekside Village	14	13	1
Cross Place	1	1	0
Cross Timbers Nursing and Rehabilitation	63	58	3
Crossroads Residential Care	17	14	2
Crystal Place, LLC	1	1	0

Facility	Cases	Recovered**	Deaths
Dogwood Creek Retirement Center	12	12	0
Dorset Place - Assisted Living	4	4	0
Dr W F & Mada Dunaway Manor	42	37	5
Drumright Nursing Home	70	62	2
Duncan Assisted Living	21	20	1
Duncan Community Residence	1	1	0
EastOK Cottage 1	4	4	0
Eastgate Village Retirement Center	107	98	9
Eastwood Manor	97	91	5
Eden Care - The Greens	1	1	0
Edith Kassanavoid Gordon Assisted Living Center	6	6	0
Edmond Healthcare Center	54	43	11
Edna Lee's Residential Care	5	4	0
El Reno Post-Acute Rehabilitation Center	13	11	2
Elk City Nursing Center	72	61	9
Elk Crossing	68	54	7
Elkwood Assisted Living and Memory Care	26	23	3
Elmbrook Home	48	26	2
Elmwood Manor Nursing Home	28	27	0
Emerald Care Center Claremore	148	130	17
Emerald Care Center Midwest	74	67	7
Emerald Care Center Southwest LLC	61	59	2
Emerald Care Center Tulsa	42	35	7

Facility	Cases	Recovered**	Deaths
Emerald Square Assisted Living Community	4	3	0
English Village Manor	54	43	11
Enid Senior Care	19	16	3
Epworth Villa Health Services	84	79	2
Eufaula Manor Nursing and Rehabilitation Center	95	85	8
Fairfax Manor	39	31	5
Fairmont Skilled Nursing and Therapy	101	92	7
Fairview Fellowship Home for Senior Citizens, Inc	110	95	10
Family Care Center of Fairland	3	3	0
Family Care Center of Kingston	22	21	1
Faye's Place	7	7	0
Featherstone Assisted Living Community of Ada	8	7	0
Featherstone Assisted Living Community of Durant	6	6	0
Featherstone Assisted Living Community of Moore	40	33	5
Featherstone of Miami	12	12	0
First Shamrock Care Center	36	17	0
Forest Hills Care and Rehabilitation Center	38	29	6
Forrest Manor Nursing Center	54	49	4
Fort Gibson Nursing Home	24	19	4
Fountain View Manor, Inc	13	12	1
FountainBrook Assisted Living and Memory Support	13	12	0
Four Seasons Rehabilitation & Care	56	51	2
Franciscan Villa	146	117	23

Facility	Cases	Recovered**	Deaths
Garland Road Nursing and Rehab Center	18	12	2
Gatesway Foundation, Inc	9	9	0
Glade Avenue Assisted Living	11	11	0
Glade Avenue South	6	3	3
Glenhaven Retirement Village	78	70	8
Glenwood Healthcare	29	19	9
Go Ye Village Continuum of Care Retirement Community	10	5	5
Golden Age Nursing Home of Guthrie, LLC	93	74	19
Golden Life Residential	1	1	0
Golden Oaks Assisted Living	1	1	0
Golden Oaks Village	58	46	11
Grace Living Center - Buffalo	2	1	1
Grace Living Center - Clinton	24	19	3
Grace Living Center - Jenks	47	36	9
Grace Living Center - Norman	105	80	17
Grace Living Center - Stillwater	52	24	1
Grace Living Center - Tahlequah East Shawnee	14	7	2
Gracewood Health and Rehab	45	37	8
Gran Grans Place	18	11	0
Grand Lake Villa	50	34	9
Grandwood Assisted Living, LC	50	43	6
Green Country Care Center	117	92	12
Green Country Village Assisted Living Center	8	8	0

Facility	Cases	Recovered**	Deaths
Green Tree at Sand Springs	30	24	6
Greenbrier Nursing Home	58	53	3
Greenbrier Village Residential Living, LLC	15	15	0
Gregston Nursing Home, Inc.	34	25	1
Grove Nursing Center	119	92	19
Harborchase of Oklahoma City	3	3	0
Harrah Nursing Center	59	52	6
Haskell Care Center	31	31	0
Haskell County Nursing Center, Inc	71	64	5
Hays House	38	38	0
Heartsworth Center for Nursing and Rehabilitation	63	52	3
Heartsworth House Assisted Living	3	3	0
Heatheridge Residential Care Center	22	16	6
Heavener Nursing & Rehab	56	48	8
Hennessey Nursing & Rehab	85	76	7
Henryetta Community Skilled Healthcare & Rehab	10	9	1
Hensley Nursing & Rehab	47	40	5
Heritage Assisted Living	12	12	0
Heritage Community	32	27	5
Heritage Grove at Tahlequah	5	5	0
Heritage Hills Living & Rehabilitation Center	81	67	3
Heritage Manor	30	29	1
Heritage Park	7	4	3

Facility	Cases	Recovered**	Deaths
Heritage Point of Oklahoma City	2	2	0
Heritage Point of Tulsa	16	15	1
Heritage Skilled Nursing & Therapy	11	10	1
Heritage Villa Nursing Center	23	19	4
Heritage Village Nursing Home	15	15	0
Heritage at Brandon Place Health and Rehabilitation	66	60	6
High Cedar Residential Care	1	1	0
Higher Call Nursing Center	45	37	7
Highland Park Health Care	17	10	1
Hill Nursing Home, Inc	18	17	1
Hillcrest Manor Nursing Center	9	4	5
Hillcrest Nursing Center	31	29	2
Hobart Nursing & Rehab	41	29	3
Holiday Heights Nursing Home	24	15	2
Home of Hope Elmwood House	1	1	0
Home of Hope Scraper House	1	1	0
Homestead Residential Care	2	2	0
Homestead of Bethany, LLC	9	8	1
Homestead of Hugo	59	40	6
Homestead of Owasso	16	16	0
Ignite Medical Resort Norman, LLC	56	47	9
Ignite Medical Resort OKC	128	113	15
Iris Memory Care of Edmond	10	7	3

Facility	Cases	Recovered**	Deaths
Jacquelyn House	2	2	0
Jan Frances Care Center	26	22	2
John H. Johnson Care Suites	11	11	0
Kenwood Manor	22	21	1
Kingwood Skilled Nursing and Therapy	51	40	3
Lake Country Nursing Center	40	32	3
Lake Drive Care and Rehabilitation Center	59	59	0
Lakeland Manor, Inc	15	12	3
Lakeview Nursing & Rehab	34	32	2
Landmark of Midwest City Rehabilitation and Nursing	44	38	6
Lane Nursing & Ventilator Care	6	5	0
Latimer Nursing Home	27	23	4
Legacy Village of Stillwater	18	18	0
Legend at 71st St	16	13	3
Legend at Council Road	7	7	0
Legend at Mingo Road	4	4	0
Legend at Rivendell	70	57	13
Leisure Village Health Care Center	53	41	12
Lexington Nursing Home	33	25	2
Lexington Place	1	1	0
Liberty Place	2	2	0
Lindsay Nursing & Rehab	46	39	3
Linwood Village Nursing & Retirement Apts	29	18	0

Facility	Cases	Recovered**	Deaths
Lyndale at Edmond	2	2	0
Magnolia Creek Skilled Nursing and Therapy	51	41	9
Mangum Skilled Nursing and Therapy	81	66	7
Maple Lawn Nursing and Rehabilitation	30	21	4
Maplewood Care Center	40	34	5
Marlow Nursing & Rehab	35	27	1
Mattox Hall	1	1	0
McAlester Nursing & Rehab	57	51	4
McCall's Chapel School, Inc #11	2	2	0
McCall's Chapel School, Inc #13	1	1	0
McCall's Chapel School, Inc #4	1	1	0
McCall's Chapel School, Inc #7	1	1	0
McCall's Chapel School, Inc #8	1	1	0
McCall's Chapel School, Inc #9	1	1	0
McLoud Nursing Center	8	8	0
McMahon-Tomlinson Nursing Center	58	53	4
Meadow Brook Residential Care	43	35	0
Meadowbrook Nursing Center	48	43	3
Meadowlake Estates	85	68	17
Meadowlakes Retirement Village	4	3	1
Medical Park West Rehabilitation	11	9	2
Medicallodges Dewey	18	17	0
Meeker Nursing Center	51	36	15

Facility	Cases	Recovered**	Deaths
Memorial Heights Nursing Center	39	31	8
Memorial Nursing Center	27	26	1
Memory Care Center at Emerald	15	14	1
Meridian Nursing Home	31	26	1
Miami Nursing Center, LLC	91	84	7
Mid-Del Skilled Nursing and Therapy	29	26	2
Miller's Residential Care, LLC	2	2	0
Mitchell Manor	92	83	5
Monroe Manor	18	11	6
Montereau, Inc Assisted Living	28	23	5
Montereau, Inc LTC/SNF	32	31	1
Montevista Rehabilitation and Skilled Care	24	20	4
Mooreland Heritage Manor	27	25	2
Muscogee (Creek) Nation Skilled Nursing Facility	1	1	0
Muskogee Nursing Center	27	22	1
New Hope Retirement & Care Center	20	18	1
Noble Health Care Center	81	76	5
North County Assisted Living	17	6	1
North County Center for Nursing and Rehabilitation	41	36	4
North Winds Living Center	5	5	0
Northhaven Place	10	9	1
Northwest Nursing Center	3	3	0
Nowata Nursing Center	11	8	1

Facility	Cases	Recovered**	Deaths
Oak Hills Living Center	25	21	1
Oakridge Home	14	12	2
Oakridge Nursing Center	78	69	8
Okemah Care Center	39	28	2
Oklahoma Methodist Manor AL	14	11	1
Oklahoma Methodist Manor NH	41	34	3
Oklahoma Veterans Center, Ardmore Division	60	34	13
Oklahoma Veterans Center, Claremore Division	354	287	54
Oklahoma Veterans Center, Clinton Division	191	148	33
Oklahoma Veterans Center, Lawton-Ft. Sill Division	75	64	11
Oklahoma Veterans Center, Norman Division	118	83	27
Oklahoma Veterans Center, Sulfur Division	78	65	2
Oklahoma Veterans Center, Talihina Division	44	33	4
Okmulgee Terrace	5	5	0
Osage Nursing Home, LLC	45	42	2
Oxford Glen at Owasso	25	20	5
Parkhill North Nursing Home	33	28	2
Parkland Manor	7	6	0
Parkview Pointe Senior Living	1	1	0
Pauls Valley Care Center	4	4	0
Perry Green Valley Nursing Center, LLC	42	38	2
Pleasant Valley Health Care Center	96	88	4
Pocola Health & Rehab	71	63	4

Facility	Cases	Recovered**	Deaths
Ponca City Nursing and Rehabilitation	76	66	8
Prairie House Assisted Living & Memory Care	11	7	3
Prairie Pointe at Stroud	11	11	0
Primrose Retirement Community of Shawnee	15	15	0
Primrose Retirement Community of Stillwater	3	3	0
Providence House	9	9	0
Providence Place	4	4	0
Purcell Care Center, LLC	43	36	7
Quail Creek Senior Living	23	19	4
Quail Ridge Living Center, Inc (Colcord, OK)	75	68	2
Quail Ridge Senior Living	28	22	6
Quinton Manor Nursing Home	19	19	0
RT 66 Residential Care Home, LLC	7	7	0
Rainbow Health Care Community: Nursing Home	84	75	9
Rainbow Terrace Care Center	1	1	0
Rambling Oaks (Norman)	29	26	3
Rambling Oaks Courtyard Assisted Living & Memory Care	12	12	0
Ranch Terrace Nursing Home	25	20	4
Ranchwood Nursing Center	65	59	5
Reliant Living Center	22	21	1
Reliant Living Center of Del City	3	3	0
River Oaks Skilled Nursing	69	49	9
Riverside Health Services LLC	18	18	0

Facility	Cases	Recovered**	Deaths
Robert M Greer Center	1	1	0
Rolling Hills Care Center	37	26	11
Ruth Wilson Hurley Manor	77	67	8
Saint Simeons Episcopal Home	47	44	3
Sand Plum Assisted Living Community	14	13	1
Sand Springs Nursing and Rehabilitation	22	19	3
Seiling Nursing Center	7	5	2
Seminole Care and Rehabilitation Center	124	111	6
Seminole Pioneer Nursing Home	26	25	0
Seminole Place	2	2	0
Senior Star The Brook	3	3	0
Senior Suites Healthcare	25	20	4
Senior Village	20	13	2
Sequoyah East Nursing Center, LLC	17	16	1
Sequoyah Manor	56	45	11
Sequoyah Pointe Living Center	32	27	4
Shady Rest Care Center	42	38	3
Shanoan Springs Nursing and Rehabilitation	63	56	7
Share Medical Center	19	16	1
Shattuck Nursing Center	15	11	0
Shawn Manor Nursing Home	24	24	0
Shawnee Care Center	39	30	9
Shawnee Colonial Estates Nursing Home	75	65	10

Facility	Cases	Recovered**	Deaths
Sherwood Manor Nursing Home	39	26	6
Shiloh Manor	14	14	0
Sienna Extended Care & Rehab	42	39	3
Skiatook Nursing Home	49	42	6
Skyview Nursing Center	12	11	1
Sommerset Neighborhood	23	22	1
South Park East	47	43	4
South Pointe Rehabilitation and Care Center	231	201	28
Southbrook Healthcare, Inc.	46	38	6
Southern Hills Rehabilitation Center	106	85	13
Southern Oaks Care Center	58	46	11
Southern Plaza Assisted Living and Memory Care	30	28	2
Southern Pointe Living Center	49	41	8
Southridge Place	2	1	0
Spanish Cove Housing Authority	43	40	0
Spiro Nursing Home, Inc.	62	58	1
St. Ann's Skilled Nursing and Therapy	105	74	28
St. Katharine Drexel Retirement Center	10	10	0
Stilwell Nursing Home, LLC	55	42	8
Stonecreek Assisted Living and Memory Care	6	4	2
Storey Oaks	48	43	5
Stroud Health Care Center South	10	10	0
Summers Healthcare, LLC	31	29	1

Facility	Cases	Recovered**	Deaths
Sunset Estates of Purcell	96	89	6
Superior Care Homes of Oklahoma, LLC	1	1	0
Talihina Manor	23	20	1
Tamarack Retirement Center	19	17	2
Teal Creek Assisted Living & Memory Care	13	13	0
Tealridge Assisted Living	14	13	1
Temple Manor Nursing Home	59	52	7
Ten Oaks Place	13	9	4
The Arbors Assisted Living Center	11	10	1
The Brentwood Senior Living	22	20	2
The Chateau	12	8	2
The Commons	146	129	14
The Commons - AL	20	4	0
The Cottage Extended Care	33	23	10
The Courtyards at Claremore Assisted Living	9	6	2
The Courtyards at Magnolia Creek	11	11	0
The Fountains at Canterbury Health Center	37	31	6
The Gardens	25	21	4
The Gardens at Rivermont	5	4	0
The Golden Rule Home	58	55	3
The Grand at Bethany Skilled Nursing and Therapy	26	23	2
The Health Center at Concordia	41	38	3
The Health Center at Concordia ALC	10	10	0

Facility	Cases	Recovered**	Deaths
The Heaven House Elmwood	1	1	0
The Highlands at Owasso	39	29	10
The King's Daughters & Sons Nursing Home	72	65	5
The Lakes	16	15	1
The Legend at Jefferson's Garden	2	2	0
The Linden at Stonehaven Square	30	20	9
The Living Centre	37	30	7
The Lodge at Brookline	20	17	2
The Mansion at Waterford	24	19	4
The Neighborhoods at Baptist Village of Ada	9	9	0
The Neighborhoods at Baptist Village of Elk City	16	16	0
The Neighborhoods at Baptist Village of Okmulgee	1	1	0
The Nova Center	1	1	0
The Oaks Healthcare Center	43	41	2
The Parke Assisted Living	18	15	2
The Regency Skilled Nursing and Therapy	35	26	3
The Renaissance of Ponca City	2	2	0
The Renaissance of Stillwater - Assisted Living	5	5	0
The Springs Skilled Nursing and Therapy	59	44	9
The Timbers Skilled Nursing and Therapy	74	61	12
The Veraden	12	12	0
The Villages at Southern Hills	106	73	20
The Willows	1	1	0

Facility	Cases	Recovered**	Deaths
The Wilshire Skilled Nursing and Therapy	9	8	0
The Wolfe Living Center at Summit Ridge	38	35	1
Tidwell Living Center	8	6	0
Timberwood Assisted Living & Memory Care	1	1	0
Touchmark at Coffee Creek	26	25	1
Town Village Assisted Living	2	2	0
Town of Vici Nursing Home	24	23	1
Tulsa Assisted Living and Memory Care	5	4	1
Tulsa Nursing Center	41	36	4
Tuscany Village Nursing Center	30	25	2
Tuttle Care Center	44	39	3
University Park Skilled Nursing & Therapy	67	61	6
University Village	89	73	16
Van Buren House Assisted Living	4	4	0
Via Christi Village Ponca City	115	103	8
Vian Nursing & Rehab, LLC	29	27	2
Victorian Estates	9	7	1
Village Health Care Center	24	22	2
Village Lodge of Ardmore Village	12	10	1
Village at Oakwood	8	7	1
Village on the Park	48	40	8
Villagio of Oklahoma City	4	3	1
Wagoner Health & Rehab	47	43	4

Facility	Cases	Recovered**	Deaths
Wagoner Health & Rehab Res Care	12	12	0
Walnut Grove Living Center	71	57	13
Warr Acres Nursing Center	57	40	1
Washita Valley Living Center	38	35	3
Weatherwood Assisted Living and Memory Care	12	12	0
Wellington Parke, LLC	5	5	0
West Wind Assisted Living	26	24	2
Westbrook Gardens	6	5	1
Westbrook Healthcare, Inc	24	18	2
Westhaven Nursing Home	92	87	4
Westview Cottages	41	37	0
Wewoka Healthcare Center	19	17	0
Whispering Oaks	3	3	0
Wildewood Skilled Nursing and Therapy	33	32	1
Wildwood Care Center, Inc	37	34	3
Wilkins Health and Rehabilitation Community	89	87	0
Willow Creek Health Care	24	16	6
Willow Haven Nursing Home	37	28	6
Willow Park Health Care Center	80	66	11
Willow Place	5	5	0
Willowood at Mustang Assisted Living and Memory Care	7	7	0
Wilson Nursing Center	49	41	8
Windridge Nursing and Rehabilitation Center	32	28	4

Facility	Cases	Recovered**	Deaths
Windsor Hills Nursing Center	8	7	1
Woodland Park Home, Inc	6	5	1
Woodlands Skilled Nursing & Therapy	11	11	0
Woodview Home, Inc.	24	23	0
Woodward Skilled Nursing and Therapy	40	35	4
York Manor Nursing Home	54	48	2
Zarrow Pointe	24	20	3
Total	17,346	14,673	1,861

** Recovered case: is not deceased and 14 days after symptom onset/specimen collection. Please note that the definition for recovered was changed starting May 4, 2021 due to incomplete data on hospitalizations which may result in an inaccurate estimation of the active cases.

ACKNOWLEDGEMENT

The weekly report is made by possible through the efforts of county and city public health and healthcare professionals.

NOTES

Every effort is made to ensure accuracy and the data is up-to-date for the time period reported.

DISCLAIMER

The purpose of publishing aggregated statistical COVID-19 data through the OSDH Dashboard, the Executive Order Report, and the Weekly Epidemiology and Surveillance Report is to support the needs of the general public in receiving important and necessary information regarding the state of the health and safety of the citizens of Oklahoma. These resources may be used only for statistical purposes and may not be used in any way that would determine the identity of any reported cases.