OKLAHOMA COVID-19 WEEKLY REPORT

Weekly Epidemiology and Surveillance Report October 24 - 29, 2021



PURPOSE To provide up-to-date weekly epidemiological data on COVID-19 in Oklahoma.

SNAPSHOT

	Oct 24 - 29	Change ¹	Total
Cases	4,301	n/a	645,352
Recovered cases ²	5,599	n/a	628,075
Deaths	169	n/a	10,879

KEY POINTS

- **4,301** cases were reported in the last week
- 169 deaths were reported in the past week.
- 36,654 (5.7%) cases have been hospitalized
- *12,172 specimens have been tested over the last 7 days according to the CDC COVID data tracker. *Recent testing data was not available within the most current CDC data.

- 3,705, 264 vaccine doses have been administered in total
- The average age of cases was 39 years and average age of individuals who died was 73 years
- The youngest case was less than a year old and the oldest case was 100+ years
- The youngest individual to die from COVID-19 was less than 15 years and the oldest was 100+ years

CASES DEATHS Persons Females Persons Males aged 50 aged 50 and over and over 93% **55% 53%** of cases of deaths of deaths of cases

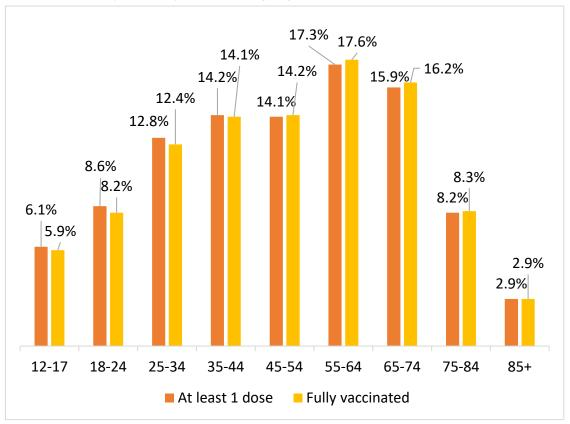
^{1.} Due to a change in data processing, this week's report only includes 6 days worth of data. As such, the percent change was not calculated for this week.

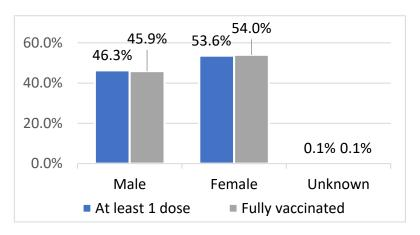
^{2.} Not deceased and 14 days after symptom onset/specimen collection. Please note that the definition for recovered was changed starting May 4, 2021 due to incomplete data on hospitalization which may result in an inaccurate estimation of the active cases.

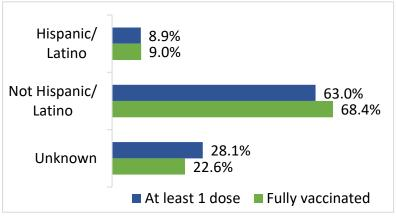
COVID- 19 VACCINE DATA BY TOTAL AND KEY METRICS

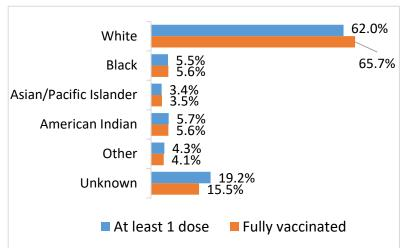
	Oct 26 – Nov 1	Total Number
Doses Administered ¹	83,119	3,705,264
At least 1 dose ²	17,299	1,936,251
Fully vaccinated ³	15,433	1,671,324

- 1. Doses administered amount does not include doses administered by federal entities in Oklahoma.
- 2. At least one does refers to individuals receiving Pfizer and Moderna COVID-19 vaccines and/or receiving single shot of J&J/Janssen Vaccine.
- 3. Fully vaccinated refers to individuals fully vaccinated after receiving either Pfizer and/or Moderna COVID-19 vaccines (both doses) and/or receiving single shot of J&J/Janssen Vaccine.







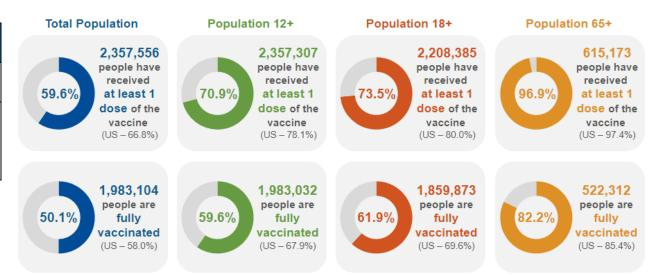


Source: COVID-19 Vaccination Reporting Specification Dataset Oklahoma State Immunization
Information System (OSIIS). Data reflect information entered as of 11:59PM 11/1/2021. Data does not include doses administered by federal entities in Oklahoma

COVID-19 VACCINATIONS IN OKLAHOMA - FEDERAL AND STATE, AS OF NOVEMBER 1, 2021

	Count*	Adult Rate per 100K
Total Doses Administered	4,509,104	140,943
Additional doses (booster/3rd) Administered	211,223	na

^{*}Includes state and federal administered doses.



Percent of 12+ Population with At Least 1 Dose-Oklahoma Counties

County	At Least 1 Dose (%)	County	At Least 1 Dose (%)	County	At Least 1 Dose (%)	County	At Least 1 Dose (%)	County	At Least 1 Dose (%)
Adair	50.6%	Cotton	61.3%	Jackson	67.3%	McIntosh	64.9%	Roger Mills	42.7%
Alfalfa	52.8%	Craig	66.4%	Jefferson	52.3%	Murray	54.2%	Rogers	56.3%
Atoka	42.1%	Creek	53.0%	Johnston	52.2%	Muskogee	66.9%	Seminole	65.2%
Beaver	38.9%	Custer	60.8%	Kay	53.0%	Noble	76.0%	Sequoyah	50.2%
Beckham	51.2%	Delaware	49.9%	Kingfisher	59.8%	Nowata	55.8%	Stephens	58.9%
Blaine	58.5%	Dewey	31.7%	Kiowa	64.5%	Okfuskee	55.6%	Texas	56.8%
Bryan	52.6%	Ellis	42.8%	Latimer	39.9%	Oklahoma	82.5%	Tillman	60.7%
Caddo	77.3%	Garfield	62.9%	LeFlore	47.2%	Okmulgee	52.2%	Tulsa	76.8%
Canadian	72.6%	Garvin	58.1%	Lincoln	49.3%	Osage	43.0%	Wagoner	57.9%
Carter	56.4%	Grady	46.3%	Logan	41.2%	Ottawa	48.9%	Washington	55.9%
Cherokee	60.8%	Grant	53.7%	Love	54.4%	Pawnee	60.7%	Washita	49.6%
Choctaw	43.9%	Greer	43.3%	Major	60.4%	Payne	58.3%	Woods	49.3%
Cimarron	40.1%	Harmon	60.9%	Marshall	57.7%	Pittsburg	55.6%	Woodward	46.9%
Cleveland	65.1%	Harper	54.1%	Mayes	55.4%	Pontotoc	65.1%		
Coal	47.8%	Haskell	49.5%	McClain	60.3%	Pottawatomie	59.7%		
Comanche	76.8%	Hughes	55.4%	McCurtain	46.0%	Pushmataha	42.2%		

Source: CDC COVID Data Tracker - COVID-19 Vaccinations in the United States and COVID-19 Integrated County View. Posted: 11/1/2021

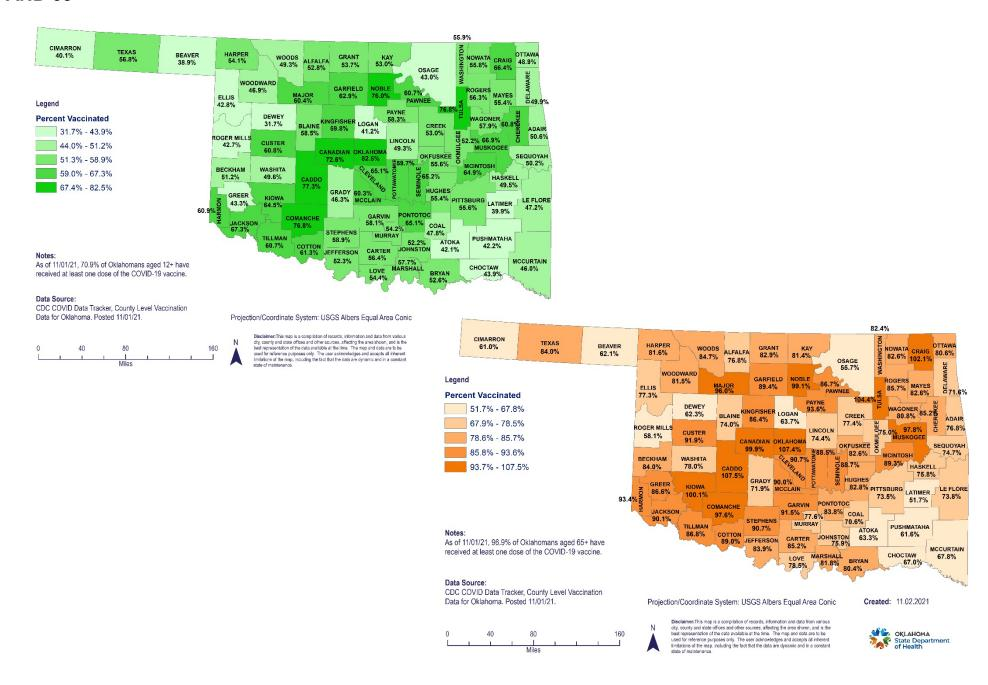
COVID- 19 VACCINE DATA

		Total Population	People who received	People who are fully
		>12 years of age	at least 1 dose	vaccinated
Oklahoma		3,325,223	1,936,251 (58.2%)	1,671,324 (50.3%)
Gender				
	Male	1,637,286 (49.2%)	895,973 (54.7%)	767,328 (46.9%)
	Female	1,687,937 (50.8%)	1,037,446 (61.5%)	902,169 (53.4%)
	Unknown		2,832	1,827
Age group				
	12-17	320,490 (9.6%)	117,184 (36.6%)	98,583 (30.8%)
	18-24	380,905 (11.5%)	166,411 (43.7%)	137,338 (36.1%)
	25-34	543,593 (16.3%)	247,723 (45.6%)	207,192 (38.1%)
	35-44	497,873 (15.0%)	274,829 (55.2%)	235,779 (47.4%)
	45-54	453,536 (13.6%)	273,822 (60.4%)	237,834 (52.4%)
	55-64	493,694 (14.8%)	334,292 (67.7%)	294,639 (59.7%)
	65-74	368,050 (11.1%)	307,423 (83.5%)	271,388 (73.7%)
	75-84	192,919 (5.8%)	157,811 (81.8%)	139,267 (72.2%)
	85+	74,163 (2.2%)	56,640 (76.4%)	49,277 (66.4%)
Race				
	White	2,610,851 (78.5%)	1,200,289 (46.0%)	1,097,584 (42.0%)
	Black	282,592 (8.5%)	105,992 (37.5%)	93,343 (33.0%)
	Asian/PI	94,874 (2.9%)	65,255 (68.8%)	58,728 (61.9%)
	American Indian	336,906 (10.1%)	109,623 (32.5%)	93,111 (27.6%)
	Other	-	82,731	68,754
	Unknown	-	372,361	259,804
Ethnicity				
-	Hispanic or Latino	323,153 (9.7%)	172,026 (53.2%)	150,994 (46.7%)
	Not Hispanic or Latino	3,002,070 (90.3%)	1,220,262 (40.6%)	1,141,928 (38.0%)
	Unknown	-	543,963	378,402

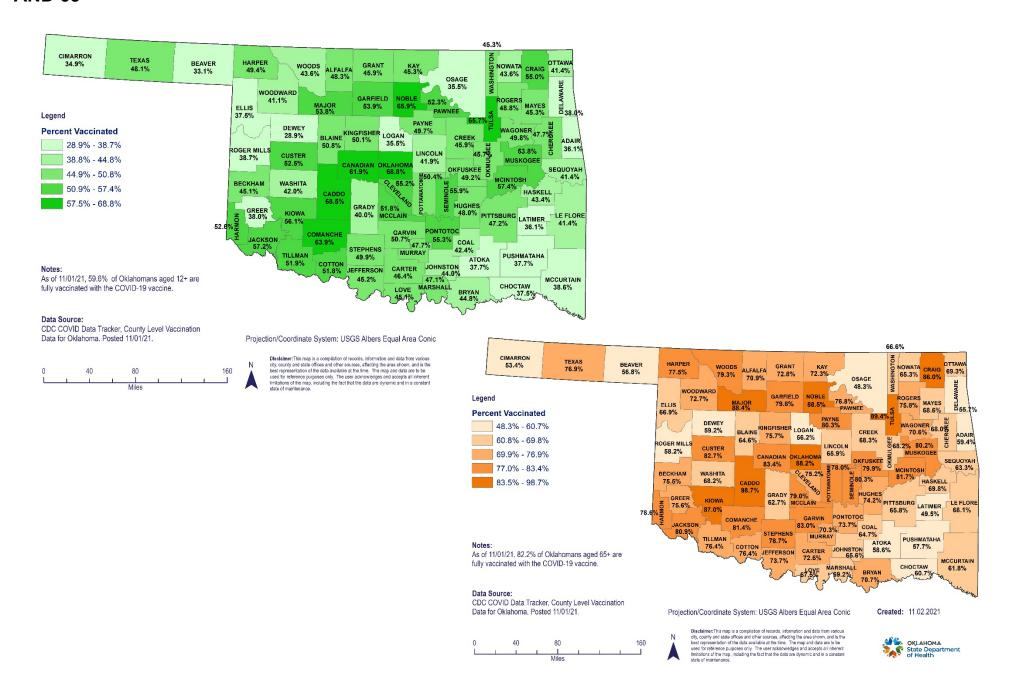
Note: Fully vaccinated refers to individuals completing series after receiving either Pfizer and/or Moderna COVID-19 vaccines (both doses) and/or receiving single shot of J&J/Janssen Vaccine

Data Source: 1.Single-race Population Estimates, United States, 2010-2019. July 1st resident population by state, age, sex, single-race, and Hispanic origin, on CDC WONDER Online Database. Vintage
2019 estimates released by U.S. Census Bureau on June 25, 2020 COVID-19. 2. Vaccination Reporting Specification (CVRS) Dataset - Oklahoma State Immunization Information System (OSIIS); Data
reflect information entered as of 11:59PM 11/1/2021. Data does not include doses administered by federal entities in Oklahoma

OKLAHOMA COVID-19 AT LEAST 1 DOSE COUNTY LEVEL VACCINE ADMINISTRATION FOR AGES 12+ AND 65+



OKLAHOMA COVID-19 FULLY VACCINATED COUNTY LEVEL VACCINE ADMINISTRATION FOR AGES 12+ AND 65+

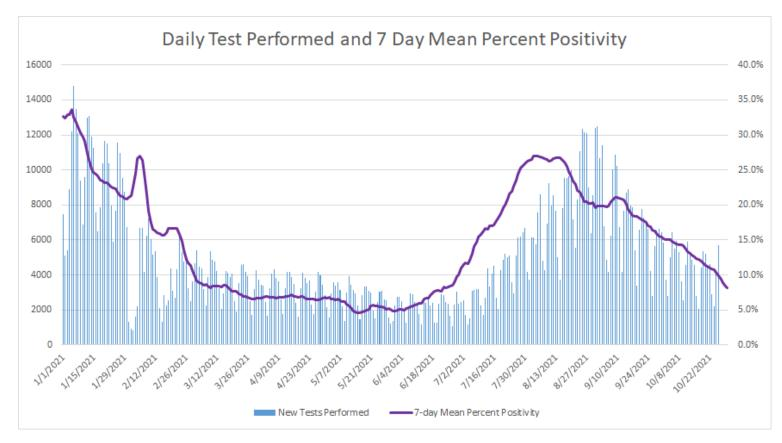


DISEASE TESTING

	Oct 24 – Oct 30
Specimens tested, count	12,172*
Specimens positive, count	4,964
Percent positive	8.2%

Source: CDC COVID Data Tracker CDC | Data as of: Tuesday, November 2, 2021 12:35 PM ET. Posted: Tuesday, November 2, 2021 1:47 PM ET *(Recent testing data was not available within the most current CDC data.)

COVID-19 DAILY TESTS PERFORMED AND 7 DAY MEAN PERCENT POSITIVITY



Oklahoma, November 2, 2021

Source: CDC COVID Data Tracker CDC | Data as of: Tuesday, November 2, 2021 12:35 PM ET. Posted: Tuesday, November 2, 2021 1:47 PM ET (Recent testing data was not available within the most current CDC data.)

COVID-19 VARIANT STRAINS

Genetic variants of SARS-CoV-2 have been emerging and circulating around the world throughout the COVID-19 pandemic.

• A variant has one or more mutations that differentiate it from other variants in circulation. As expected, multiple variants of SARS-CoV-2 have been documented in the <u>United States</u> and <u>globally</u> throughout this pandemic.

SARS-CoV-2 Sequencing Data, Oklahoma, January 1, 2021-October 23, 2021					
Variant Designation and Strain	SARS-CoV-2 Strain	SARS-CoV-2 Strain			
Name	Count	Percentage			
No Concern	382	5.3%			
Variants of Concern	6,255	86.2%			
B.1.617.2 (Delta)	6,255	100.0%			
Variants to Watch	47	0.6%			
C.37 (Lambda)	47	100.0%			
Variants Being Monitored	570	7.9%			
B.1.1.7 (Alpha)	471	82.6%			
B.1.351 (Beta)	7	1.2%			
B.1.427/429 (Epsilon)	24	4.2%			
B.1.525 (Eta)	2	0.4%			
P.1 (Gamma)	35	6.1%			
B.1.526/526.1 (lota)	15	2.6%			
B.1.617.1 (Kappa)	1	0.2%			
B.1.621 (Mu)	15	2.6%			
Grand Total	6,928	100.0%			

Additional information on variant classifications and definitions can be found here.

DISTRIBUTION OF RECENT COVID-19 HOSPITAL ADMISSIONS BY VACCINATION STATUS AND AGE GROUP AS OF OCTOBER 23, 2021*

Vaccination Status	Age Group	Hospital Admissions in the last 30 days***	Percentage within Vaccination Status Category	Percentage of Total Hospitalizations
Non-Vaccinated	Under 1- 4	34	2.7%	2.1%
	5-17	39	3.1%	2.4%
	18-35	183	14.4%	11.3%
	36-49	235	18.5%	14.6%
	50-64	319	25.2%	19.8%
	65+	457	36.0%	28.3%
	Unknown	1	0.1%	0.1%
	Total	1,268	100.0%	78.6%
Fully Vaccinated*	5-17	1	0.4%	0.1%
	18-35	13	4.8%	0.8%
	36-49	18	6.7%	1.1%
	50-64	56	20.7%	3.5%
	65+	182	67.4%	11.3%
	Total	270	100.0%	16.7%
Partially Vaccinated**	5-17	0	0.0%	0.0%
·	18-35	4	5.3%	0.2%
	36-49	4	5.3%	0.2%
	50-64	30	40.0%	1.9%
	65+	37	49.3%	2.3%
	Total	75	100.0%	4.6%
Total Hospitalizations			1,613	

⁺ Data are preliminary and subject to change as more information is gathered, reviewed and quality assurance procedures are applied. The information presented in the table above (hospital admissions by vaccination status) will be limited to cases reported two (2) weeks prior allowing for additional review and quality assurance checks to be applied.

^{*}Fully Vaccinated Vaccine breakthrough cases are defined as an individual with a COVID-19 positive laboratory results (PCR/Antigen) and documentation of COVID-19 vaccination that meets the definition of fully vaccinated. (Individuals are considered fully vaccinated ≥2 weeks after receiving the last dose in the COVID-19 vaccine series.)

^{**}Partially Vaccinated Vaccine breakthrough cases is defined as an individual with a COVID-19 positive laboratory result (PCR/Antigen) and documentation of one COVID-19 vaccination. (Individuals are considered partially vaccinated ≥2 weeks after receiving the first dose in a 2-dose COVID-19 vaccine series.)

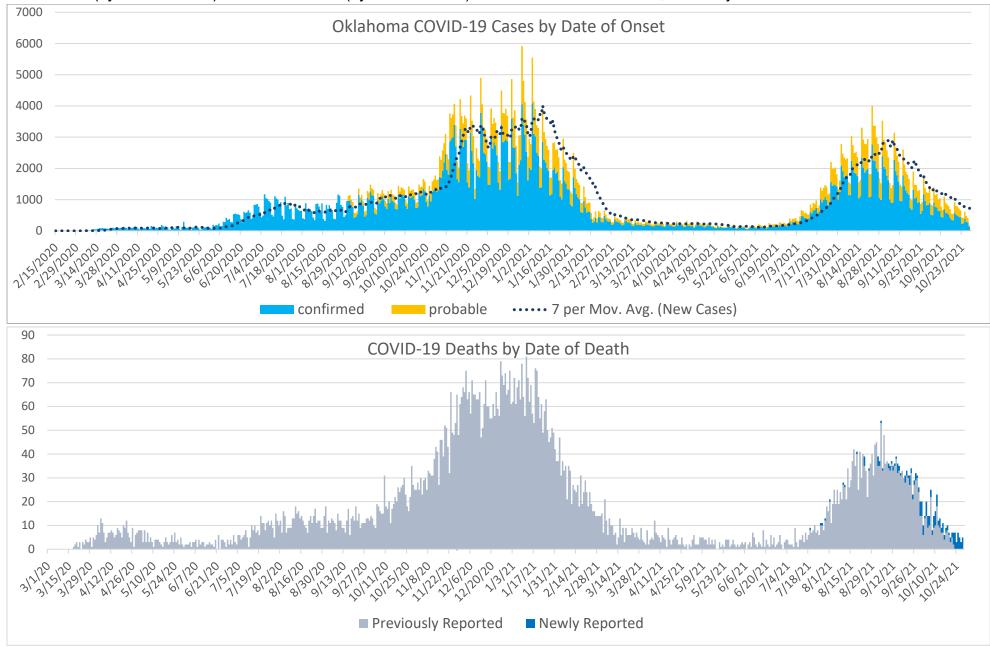
^{***}Numbers based on hospital admission date within the past 30 days.

EPIDEMIOLOGICAL ESTIMATES

	Estimate	Notes / Interpretation
Cases		
Cumulative incidence	16,309.2 (per 100,000 persons)	From March 7, 2020 to October 29, 2021 there were about 16,309 (per 100,000) new cases of COVID-19 in Oklahoma.
Absolute change in cumulative incidence from previous week	N/A	Due to a change in data processing, this week's report only includes 6 days worth of data. As such, the absolute change was not calculated for this week.
Disease Severity		
Case-fatality risk (crude)	1.7%	The estimate is not adjusted for the lag time from reporting to death (i.e., delay between the time someone dies and the time their death is reported). The fatality estimate could be lower due to cases that were undiagnosed or had milder symptoms.
Cumulative Hospitalization rate (overall)	926.3 (per 100,000 persons)	About 926 people per 100,000 have ever been hospitalized for COVID-19 during this outbreak.

CASES AND DEATHS

New cases (by date of onset) and new deaths (by date of death) of COVID-19 in Oklahoma, February 2020–October 2021



Please note the different axes for new cases (top—from 0 to 7,000 for new cases) and new deaths (bottom—from 0 to 90 for new deaths). Additionally, a 7-day lag has been applied to the COVID-19 case trend line based on information.

DEMOGRAPHIC INFORMATION AS OF OCTOBER 29, 2021

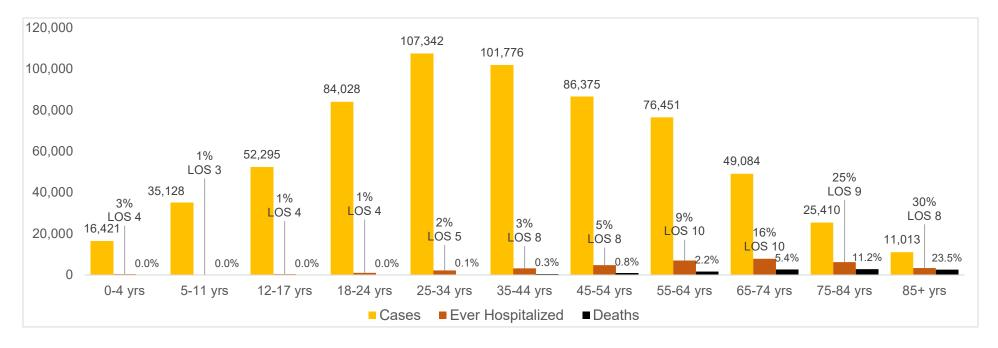
	Case			aths	Cumulative Incidence Rate ²	Cumulative Mortality Rate
	count		count (%) ¹			wortailty Kate
Oklahoma	645,3	52	10,	,879	16,309.2	274.9
Gender						
Male	303,758	(47.1)	4,860	(44.7)	15,553.0	248.8
Female	341,594	(52.9)	6,019	(55.3)	17,165.2	302.5
Unknown	0	(0.0)	0	(0.0)		
Age group						
Under 1- 4	16,421	(2.5)	1	(0.0)	6,426.2	0.4
5-11	35,128	(5.4)	0	(0.0)	9,337.2	0.0
12-17	52,295	(8.1)	5	(0.0)	16,317.2	1.6
18-24	84,028	(13.0)	21	(0.2)	22,060.1	5.5
25-34	107,342	(16.6)	102	(0.9)	19,746.8	18.8
35-44	101,776	(15.8)	294	(2.7)	20,442.2	59.1
45-54	86,375	(13.4)	733	(6.7)	19,044.8	161.6
55-64	76,451	(11.8)	1,645	(15.1)	15,485.5	333.2
65-74	49,084	(7.6)	2,637	(24.2)	13,336.2	716.5
75-84	25,410	(3.9)	2,850	(26.2)	13,171.3	1,477.3
85+	11,013	(1.7)	2,591	(23.8)	14,849.7	3,493.7
Unknown	29	(0.0)				
Race						
American Indian or Alaska Native	65,483	(10.1)	940	(8.6)	21,317.3	306.0
Asian or Pacific Islander	10,754	(1.7)	109	(1.0)	12,144.1	123.1
Black or African American	38,059	(5.9)	699	(6.4)	13,229.6	243.0
Multiracial/Other	22,657	(3.5)	282	(2.6)	5,475.9	68.2
White	365,619	(56.7)	7,879	(72.4)	12,847.2	276.9
Unknown	142,780	(22.1)	970	(8.9)		
Ethnicity		-		-		
Hispanic or Latino	61,311	(9.5)	599	(5.5)	14,289.0	139.6
Not Hispanic or Latino	412,113	(63.9)	9,145	(84.1)	11,727.7	260.2
Unknown/Other	171,928	(26.6)	1,135	(10.4)		

^{1.} Percentages may not add up to 100 due to rounding. 2. Rate per 100,000 population based on 2019 Census Population data.

NEW CASES, HOSPITALIZATIONS, AND DEATHS BY AGE GROUP FOR WEEK OF OCT 24-29

Age group	Percentage of Population Fully Vaccinated	New Cases (%)	New Hospitalizations (%)	New Deaths (%)
Under 1-4	-	202 (4.7%)	6 (2.6%)	0 (0.0%)
5-11	-	415 (9.6%)	3 (1.3%)	0 (0.0%)
12-17	30.8%	323 (7.5%)	6 (2.6%)	0 (0.0%)
18-24	36.1%	476 (11.1%)	8 (3.4%)	1 (0.6%)
25-34	38.1%	681 (15.8%)	25 (10.8%)	3 (1.8%)
35-44	47.4%	672 (15.6%)	25 (10.8%)	10 (5.9%)
45-54	52.4%	501 (11.6%)	27 (11.6%)	21 (12.4%)
55-64	59.7%	461 (10.7%)	33 (14.2%)	40 (23.7%)
65-74	73.7%	334 (7.8%)	44 (19.0%)	33 (19.5%)
75-84	72.2%	171 (4.0%)	35 (15.1%)	34 (20.1%)
85+	66.4%	67 (1.6%)	20 (8.6%)	27 (16.0%)
Unknown	-	-2 (0.0%)	0 (0.0%)	0 (0.0%)

CUMULATIVE CASES, PERCENT HOSPITALIZED, AVERAGE LENGTH OF STAY (AUGUST 2021 CASES) AND DEATHS BY AGE GROUP



AT-RISK SETTINGS

HEALTHCARE & NON-HEALTHCARE

Status	Non-Healthcare Worker count (%)	Healthcare Worker count (%)
Active	6,261 (1.0)	137 (0.7)
Deceased	10,791 (1.7)	88 (0.5)
Recovered	608,758 (97.3)	19,317 (98.9)
Total	625,810	19,542

CORRECTIONAL FACILITIES¹

	Cases (%)	Deaths (%)
Inmates	5,427 (75.1%)	57 (91.9%)
Staff	1,795 (24.9%)	5 (8.1%)
Total	7,222	62

¹Correctional facilities include prisons, jails, and juvenile detention center

LONG TERM CARE (LTC) FACILITIES²

	Cases (%)	Deaths (%)
Residents	9,201 (61.8)	1,787 (98.8)
Staff	5,689 (38.2)	22 (1.2)
Total	14,890	1,809

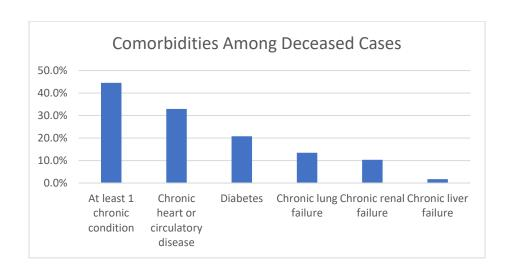
²Long term care facility or nursing home.

Detailed counts of LTC Cases by County and Facility can be found at the end of this report.

COMORBIDITIES AMONG DECEASED CASES

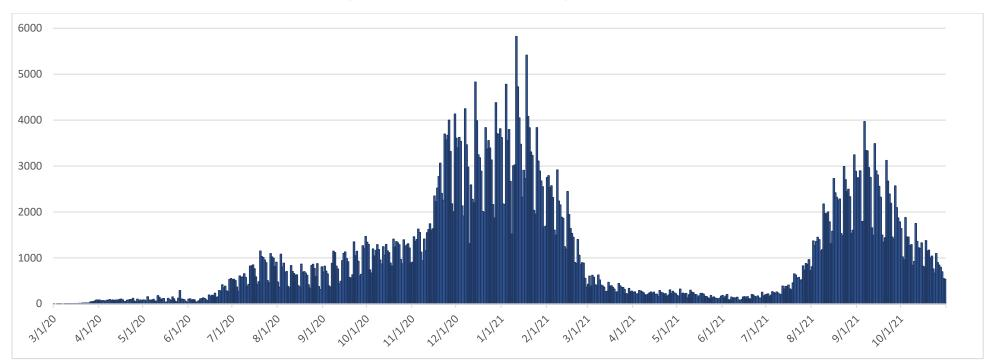
Comorbidities	Number (%)
At least 1 chronic condition ⁴	4,844 (44.5%)
Chronic heart or circulatory disease	3,588 (33.0%)
Diabetes	2,263 (20.8%)
Chronic lung failure	1,465 (13.5%)
Chronic renal failure	1,127 (10.4%)
Chronic liver failure	186 (1.7%)

⁴Chronic conditions include chronic heart or circulatory disease, diabetes, chronic lung failure, chronic liver failure and renal failure.



RECOVERED CASES

Distribution of recovered cases of COVID-19, March 2020 - October 2021, Oklahoma

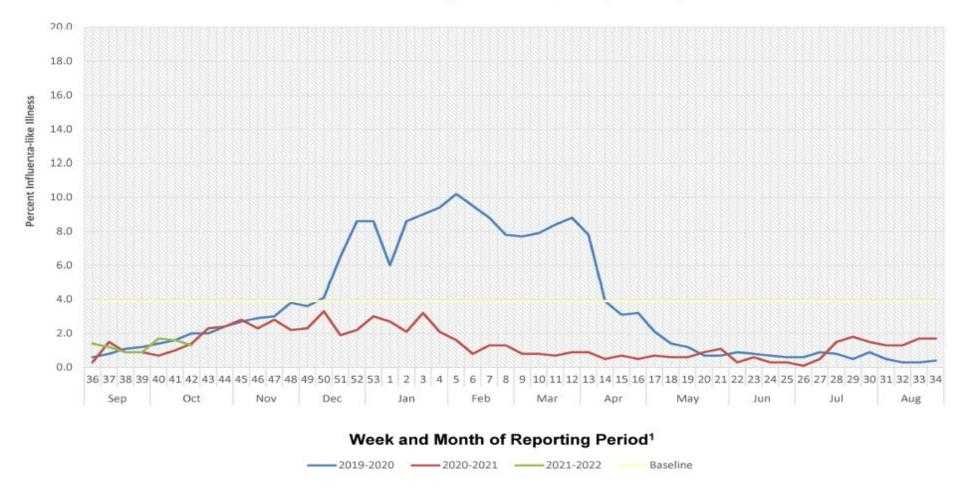


Recovered case: is not deceased and 14 days after symptom onset/specimen collection. Please note that the definition for recovered was changed starting May 4, 2021 due to incomplete data on hospitalizations which may result in an inaccurate estimation of the active cases.

SYMPTOMS CRITERIA

WEEKLY PERCENT OF INFLUENZA-LIKE ILLNESS BASED ON TOTAL PATIENT VISITS TO SENTINEL CLINICIANS, OKLAHOMA VIRAL RESPIRATORY ILLNESS SURVEILLANCE SYSTEM, 2019-2021

Week ending October 23, 2021 (Week 42)



¹These units correspond to the number of weeks in a year and allow for a comparison between multiple seasons.

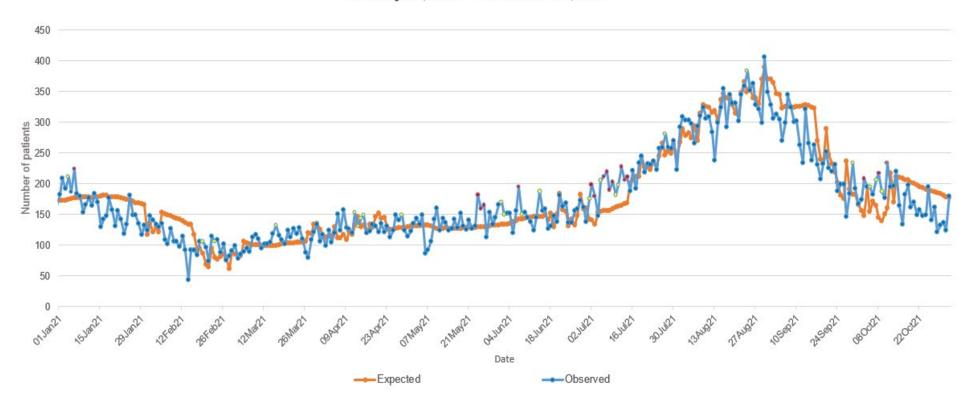
Interpretation: Data on Influenza-Like Illness (ILI) accounted for 1.5% of outpatient visits exhibiting fever with cough or sore throat. The most current week's value of 1.5% is below Oklahoma's baseline ILI of 3.9%.

Note: Data current up to week ending October 23, 2021 (Week 42).

Source: https://oklahoma.gov/content/dam/ok/en/health/health2/aem-documents/prevention-and-preparedness/acute-disease-service/disease-information/flu-view

COVID-19 RELATED EMERGENCY DEPARTMENT VISITS

Oklahoma State Syndromic Surveillance of COVID-19 related ED Visits January 01, 2021 – November 01, 2021

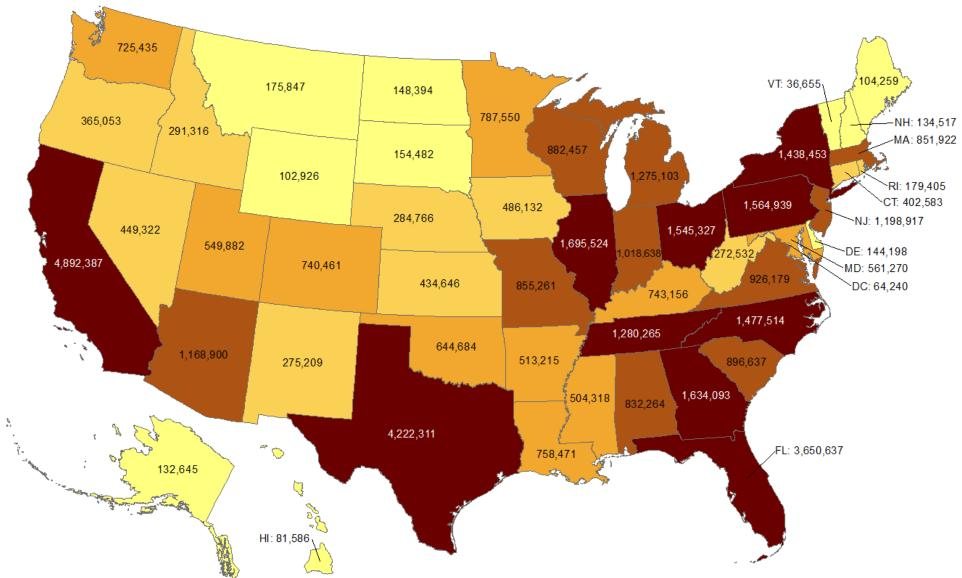


Interpretation: Data from syndromic surveillance shows that the number of COVID-19 related emergency department visits were within the expected range in the past 2 weeks as indicated by no red dots on the observed line.

OKLAHOMA IN COMPARISON

Total number of reported COVID-19 cases

Oklahoma ranks 26 (out of all States and DC) in the total number of reported COVID-19 cases in the US.

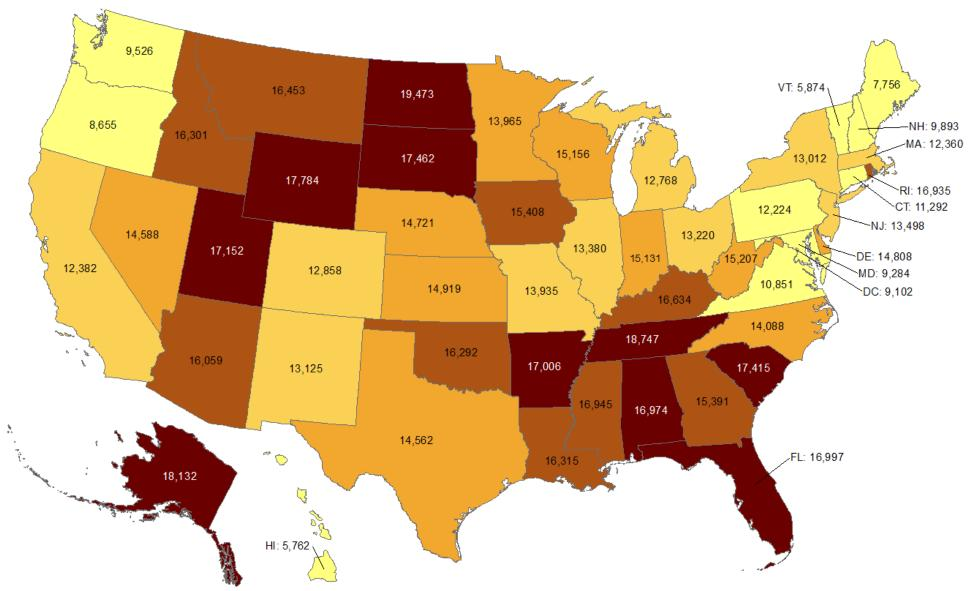


Data from CDC. Available at https://www.cdc.gov/covid-data-tracker/index.html Data as of November 1, 2021

NOTE: CDC numbers include both Confirmed and Probable cases.

Cumulative incidence of reported COVID-19 cases

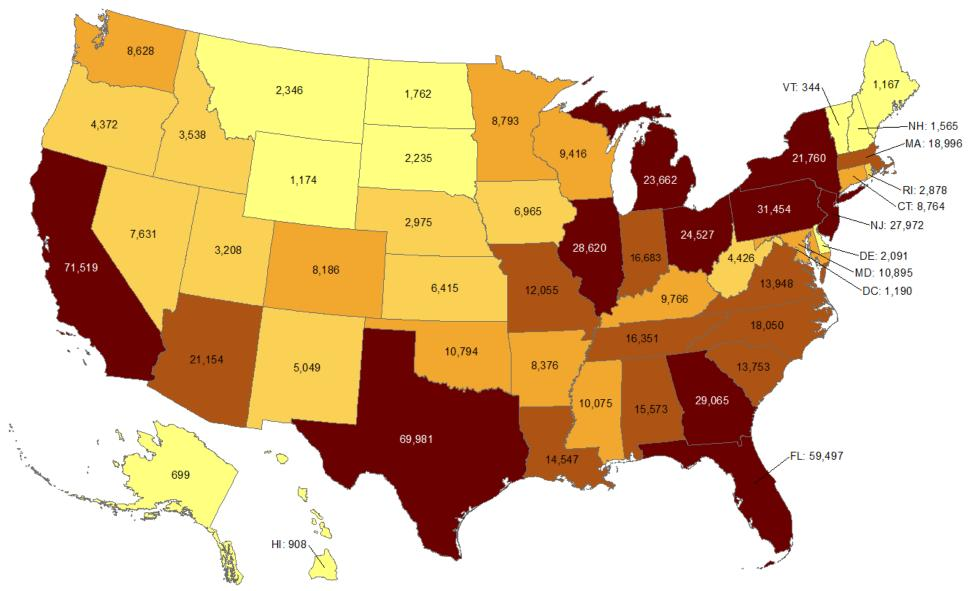
Oklahoma ranks 17 (out of all States and DC) in the cumulative incidence (per 100,000 persons) of reported COVID-19 cases in the US.



Data from CDC. Available at https://www.cdc.gov/covid-data-tracker/index.html Data as of November 1, 2021

Total number of reported COVID-19 deaths

Oklahoma ranks 22 (out of all States and DC) in the total number of reported COVID-19 deaths in the US.

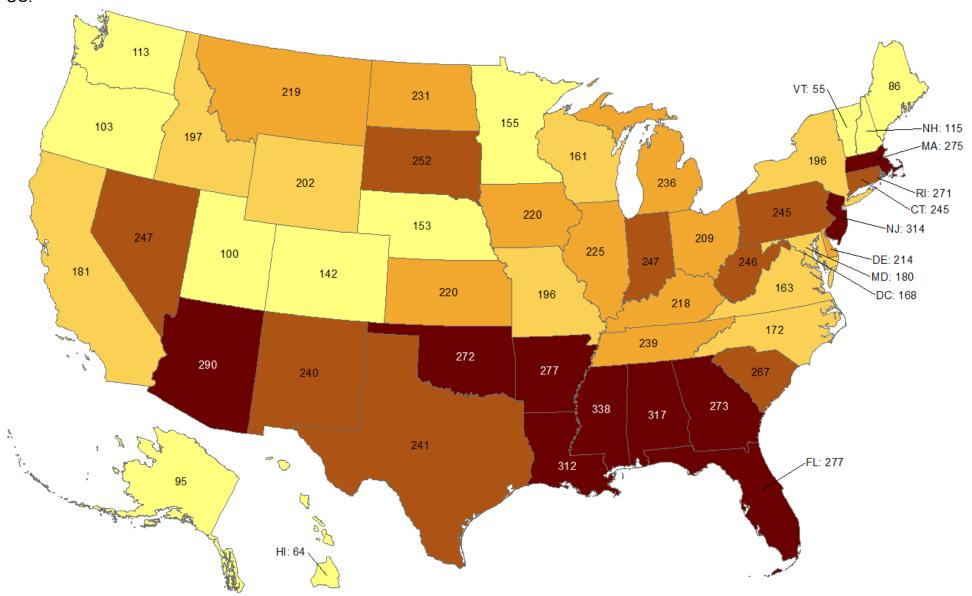


Data from CDC. Available at https://www.cdc.gov/covid-data-tracker/index.html Data as of November 1, 2021

NOTE: CDC numbers include both Confirmed and Probable cases.

Cumulative death rate of reported COVID-19 cases

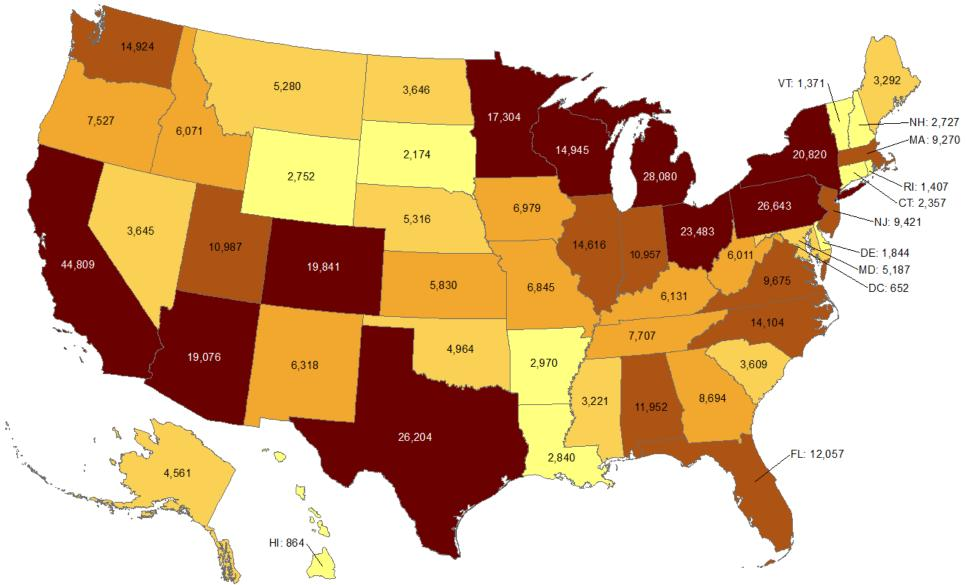
Oklahoma ranks 10 (out of all States and DC) in the cumulative death rate (per 100,000 persons) of reported COVID-19 cases in the US.



Data from CDC. Available at https://www.cdc.gov/covid-data-tracker/index.html Data as of November 1, 2021

Total number of reported COVID-19 cases in last 7 days

Oklahoma ranks **34** (out of all States and DC) in the total number of reported COVID-19 cases in the last 7 days.



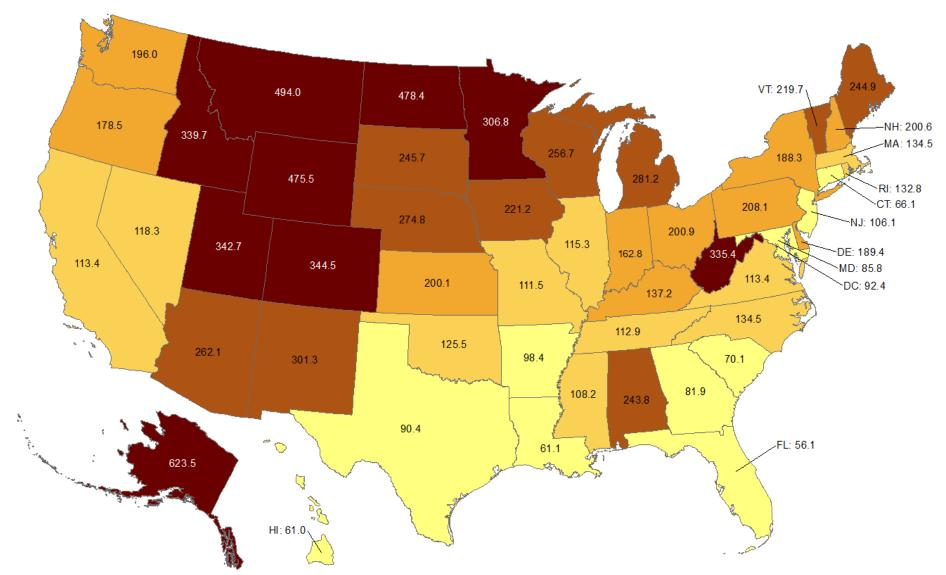
Data from CDC. Available at https://www.cdc.gov/covid-data-tracker/index.html

Data as of November 1, 2021

NOTE: CDC numbers include both Confirmed and Probable cases. Total new cases reported October 26, 2021 – November 1, 2021.

Cumulative incidence of reported COVID-19 cases in last 7 days

Oklahoma ranks 33 (out of all States and DC) in the cumulative incidence (per 100,000 persons) of reported COVID-19 cases in the last 7 days.

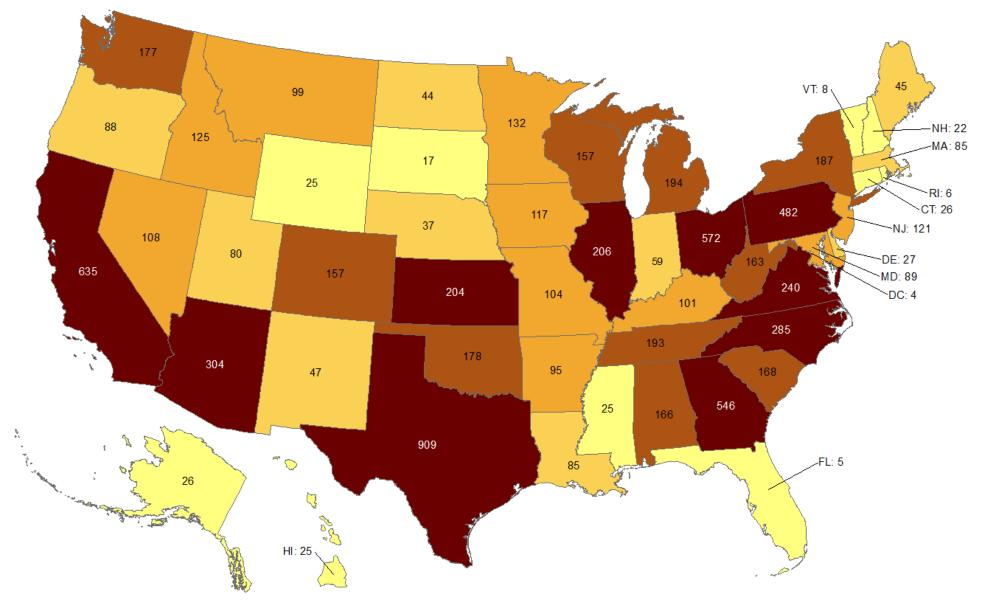


Data from CDC. Available at https://www.cdc.gov/covid-data-tracker/index.html Data as of November 1, 2021

NOTE: Totals per 100,000 people in the last 7 days are calculated as the 7-day moving average of new cases or deaths (November 1, 2021 + 6 preceding days divided by 7) per 100,000 people using the U.S. Census Bureau, 2019.

Total number of reported COVID-19 deaths in last 7 days

Oklahoma ranks 14 (out of all States and DC) in the total number of reported COVID-19 deaths in the last 7 days.

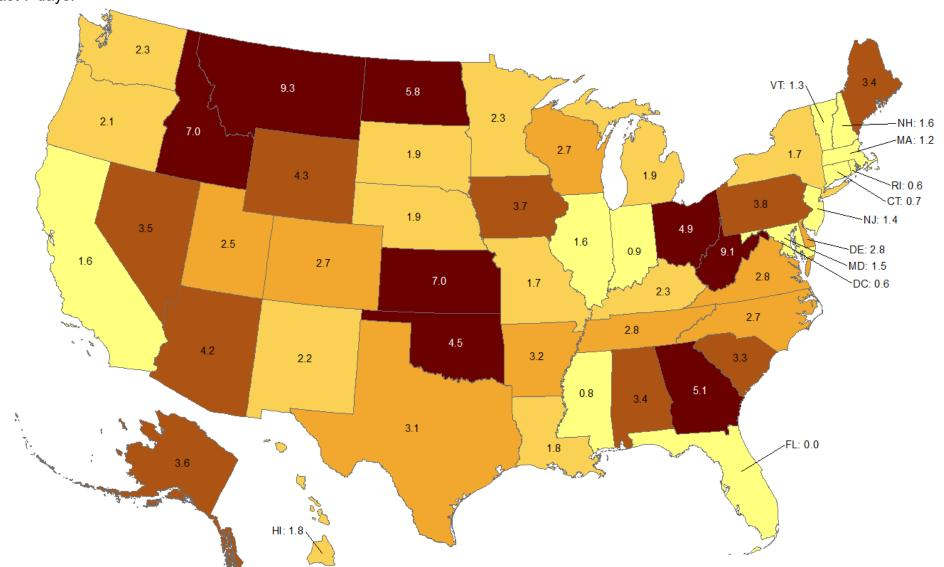


Data from CDC. Available at https://www.cdc.gov/covid-data-tracker/index.html Data as of November 1, 2021

NOTE: CDC numbers include both Confirmed and Probable cases. Total new cases reported October 26, 2021 - November 1, 2021.

Cumulative death rate of reported COVID-19 cases in last 7 days

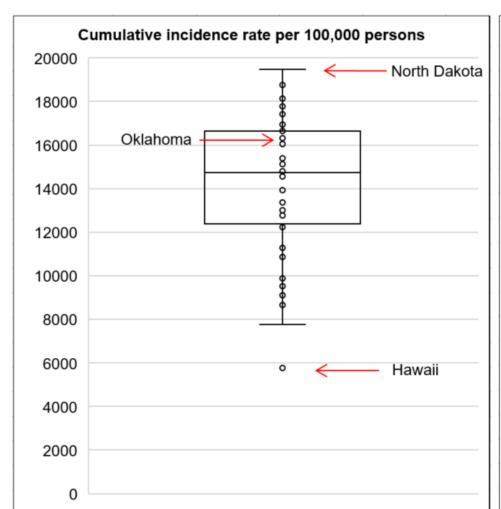
Oklahoma ranks **8** (out of all States and DC) in the cumulative death rate (per 100,000 persons) of reported COVID-19 cases in the last 7 days.

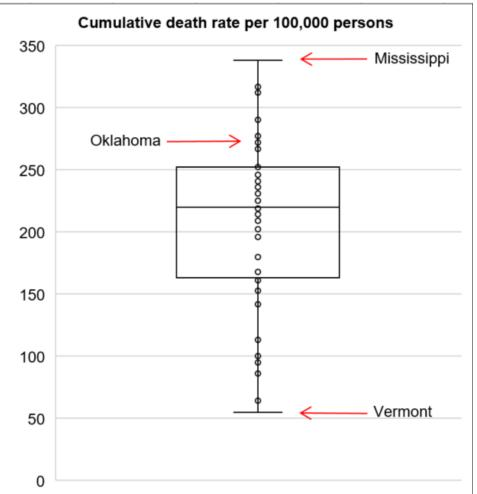


Data from CDC. Available at https://www.cdc.gov/covid-data-tracker/index.html Data as of November 1, 2021

NOTE: Totals per 100,000 people in the last 7 days are calculated as the 7-day moving average of new cases or deaths (November 1, 2021 + 6 preceding days divided by 7) per 100,000 people using the U.S. Census Bureau, 2019.

Cumulative incidence and cumulative death rate of reported COVID-19 cases





Interpretation: Oklahoma has cumulative incidence rate that is **below the 75**th **percentile** of the US and cumulative death rate that is **above the 75**th **percentile** of the US.

Data from CDC. Available at https://www.cdc.gov/covid-data-tracker/index.html Data as of November 1, 2021

......

OKLAHOMA EXCESS DEATH ANALYSIS

- + indicates observed count above threshold
- Predicted number of deaths from all causes
- upper bound threshold for excess deaths

Weekly number of deaths (from all causes)



Figure notes: Contains data up to the week-ending date of October 16, 2021. Data in recent weeks are incomplete. Only 60% of the death records are submitted to NCHS within 10 days of the date of death, and completeness varies by jurisdiction.

Source: CDC, National Center for Health Statistics, https://www.cdc.gov/nchs/nvss/vsrr/covid19/excess deaths.htm#dashboard, November 2, 2021 9:30AM

.....

COVID-19 LTC OR NURSING HOME ASSOCIATED CASES BY COUNTY

Status as of 7:00 AM November 2, 2021

Data are preliminary and are subject to change as cases are processed.

County of Residence	Cases	Recovered**	Deaths
Adair	43	35	8
Alfalfa	12	12	0
Atoka	104	98	6
Beaver	25	22	3
Beckham	177	160	17
Blaine	55	52	3
Bryan	289	260	27
Caddo	178	156	22
Canadian	287	263	21
Carter	205	169	35
Cherokee	165	139	26
Choctaw	122	111	11
Cleveland	808	684	124
Coal	73	65	8
Comanche	289	256	33
Cotton	55	46	9
Craig	61	55	3
Creek	264	233	26
Custer	250	203	47

County of Residence	Cases	Recovered**	Deaths
Delaware	267	221	46
Dewey	20	19	1
Ellis	11	8	0
Garfield	353	309	41
Garvin	96	88	7
Grady	234	199	34
Grant	15	13	2
Greer	69	60	7
Harmon	57	55	2
Harper	3	2	1
Haskell	71	66	5
Hughes	44	43	1
Jackson	130	108	20
Jefferson	28	25	3
Johnston	37	30	6
Kay	243	213	27
Kingfisher	126	111	15
Kiowa	52	43	9
Latimer	49	43	6
Le Flore	269	252	17
Lincoln	145	121	24
Logan	184	159	25
Love	31	28	3

County of Residence	Cases	Recovered**	Deaths
Major	90	78	12
Marshall	37	36	1
Mayes	147	138	9
McClain	174	155	16
McCurtain	107	85	20
McIntosh	143	125	13
Murray	84	78	6
Muskogee	462	407	49
Noble	158	153	4
Nowata	88	87	1
Okfuskee	45	43	1
Oklahoma	2,109	1,827	272
Okmulgee	121	116	3
Osage	125	111	14
Ottawa	279	253	24
Pawnee	118	98	20
Payne	166	153	9
Pittsburg	333	297	36
Pontotoc	81	73	8
Pottawatomie	253	227	24
Pushmataha	71	66	5
Roger Mills	3	2	1
Rogers	547	454	88

County of Residence	Cases	Recovered**	Deaths
Seminole	206	196	10
Sequoyah	109	95	14
Stephens	293	273	19
Texas	72	62	10
Tillman	34	32	2
Tulsa	1,707	1,389	304
Wagoner	197	178	19
Washington	370	320	50
Washita	50	46	2
Woods	49	44	5
Woodward	66	59	7
Total	14,890	12,991	1,809

^{**} Recovered case: is not deceased and 14 days after symptom onset/specimen collection. Please note that the definition for recovered was changed starting May 4, 2021 due to incomplete data on hospitalizations which may result in an inaccurate estimation of the active cases.

COVID-19 LTC OR NURSING HOME ASSOCIATED CASES BY FACILITY

Status as of 7:00 AM November 2, 2021

Data are preliminary and are subject to change as cases are processed.

Facility	Cases	Recovered**	Deaths
Aberdeen Heights Assisted Living Community	16	13	3
Aberdeen Memory Care of Tulsa	7	3	4
Accel at Crystal Park	55	45	10
Ada Care Center	7	7	0
Adams PARC Post Acute Recovery Center	111	91	20
Albert Hall	7	7	0
Alcis Place	1	1	0
Ambassador Manor Nursing Center	39	28	11
Anadarko Nursing & Rehab	45	43	2
Angelwood Assisted Living and Memory Care	1	1	0
Antlers Manor	29	29	0
Arbor House Assisted Living Center - Norman	23	15	8
Arbor House Assisted Living Center of Mustang	37	30	7
Arbor House Assisted Living of Midwest City	4	3	1
Arbor House Reminisce	36	28	8
Arbor Village	12	11	1
Artesian Home	28	25	3
Ash Street Place	7	7	0
Ashbrook Village	6	6	0
Aspen Health and Rehab	15	15	0

Facility	Cases	Recovered**	Deaths
Atoka Manor	94	88	6
Autumn Leaves of Edmond	34	30	4
Autumn Leaves of Southwest Oklahoma City	3	2	1
Autumn Leaves of Tulsa	6	5	1
Avondale Cottage of Pryor	1	1	0
Avonlea Cottage of Seminole	27	25	2
Avonlea Cottage of Shawnee, LLC	10	10	0
Ayers Nursing Home	20	13	7
Ballard Nursing Center	27	22	5
Baptist Village of Hugo	74	69	5
Baptist Village of Oklahoma City	70	65	5
Baptist Village of Owasso	59	46	12
Baptist Village of Owasso AL	27	26	1
Barnsdall Nursing Home	14	13	1
Bartlesville Assisted Living	34	34	0
Bartlesville Health and Rehabilitation Community	110	88	22
Beacon Ridge	16	16	0
Beadles Nursing Home	34	29	5
Beare Manor	32	23	9
Beaver County Nursing Home	24	21	3
Beehive Homes of Broken Arrow	1	1	0
Beehive Homes of Glenpool	2	2	0
Belfair of McAlester	12	10	2

Facility	Cases	Recovered**	Deaths
Belfair of Shawnee	4	4	0
Bell Avenue Nursing Center	44	39	5
Bellarose Senior Living	8	5	3
Bellevue Health and Rehabilitation	109	88	21
Betty Ann Nursing Center	31	29	2
Beverly Place	1	1	0
Billings Fairchild Center, Inc	133	131	2
Binger Nursing and Rehabilitation	63	51	12
Blue Ridge Place	3	3	0
Blue River Healthcare, Inc	26	21	5
Boyce Manor Nursing Home	15	14	1
Bradford Village Healthcare Center: Nursing Home	24	20	4
Brentwood Extended Care & Rehab	24	22	2
Broadway Living Center	7	6	1
Broadway Manor Nursing Home	51	43	8
Broken Arrow Assisted Living	7	5	2
Broken Arrow Nursing Home, Inc.	38	32	6
Broken Bow Nursing Home	59	47	12
Brookdale Ada	5	5	0
Brookdale Bartlesville North	23	19	4
Brookdale Bartlesville South	16	14	2
Brookdale Broken Arrow	14	12	2
Brookdale Cedar Ridge	17	15	2

Facility	Cases	Recovered**	Deaths
Brookdale Chickasha	23	17	6
Brookdale Claremore	7	6	1
Brookdale Durant	27	25	2
Brookdale Edmond Danforth	20	16	4
Brookdale Edmond Santa Fe	6	6	0
Brookdale Enid	4	4	0
Brookdale Muskogee	23	17	6
Brookdale Norman	1	1	0
Brookdale Owasso	2	2	0
Brookdale Shawnee	2	1	1
Brookdale Stillwater	5	4	1
Brookdale Tulsa 71st and Sheridan	72	58	14
Brookdale Tulsa Midtown	11	8	3
Brookdale Tulsa South	8	7	1
Brookdale Village	3	2	1
Brookdale Weatherford	14	12	2
Brookridge Retirement Community	8	8	0
Brookside Nursing Center	8	8	0
Brookwood Skilled Nursing and Therapy	11	8	3
Burford Manor	17	16	1
Calera Manor, LLC	46	42	4
Callaway Nursing Home	14	14	0
Canoe Brook Ardmore	7	7	0

Facility	Cases	Recovered**	Deaths
Capitol Hill Skilled Nursing and Therapy	51	43	7
Carnegie Nursing Home, Inc.	40	34	6
Cearu Medical Resort	2	2	0
Cedar Creek Nursing Center	80	75	5
Cedar Crest Manor	29	29	0
Cedarcrest Care Center	53	44	9
Center of Family Love	18	18	0
Chandler Therapy & Living Center, LLC	60	51	9
Checotah Nursing Center	8	6	2
Cherokee County Nursing Center	66	57	9
Chickasha Nursing Center, Inc	13	9	4
Chisholm Trail Assisted Living	24	23	1
Choctaw Nation Nursing Home	37	32	5
Cimarron Nursing Center	23	19	4
Cimarron Pointe Care Center	28	25	3
Claremore Skilled Nursing and Therapy	36	31	5
Cleveland Manor Nursing & Rehab	69	59	10
Clinton Therapy & Living Center	7	7	0
Colonial Manor II	60	58	2
Colonial Manor Nursing Home	25	21	4
Colonial Park Manor, LLC	6	6	0
Colonial Terrace Care Center	28	28	0
Community Health Care of Gore	12	12	0

Facility	Cases	Recovered**	Deaths
Community Health Center	11	9	2
Copp's Residential Care, Inc	4	3	0
Cordell Christian	12	12	0
Corn Heritage Village and Rehab	27	26	1
Corn Heritage Village and Rehab of Weatherford	66	55	11
Cottonwood Creek Skilled Nursing & Therapy	36	30	6
Country Club Care	95	90	5
Country Club at Woodland Hills	10	10	0
Country Gardens Assisted Living Community	1	1	0
Country Lane	4	4	0
Country Place	1	1	0
Countryside Estates	19	17	2
Countrywood Assisted Living and Memory Care	12	8	4
Covenant Living at Inverness	30	27	3
Covenant Living of Bixby	6	6	0
Coweta Manor Nursing Home	76	64	12
Creek Place	3	3	0
Creekside Village	14	13	1
Cross Place	1	1	0
Cross Timbers Nursing and Rehabilitation	59	56	3
Crossroads Residential Care	16	14	2
Crystal Place, LLC	1	1	0
Dogwood Creek Retirement Center	8	8	0

Facility	Cases	Recovered**	Deaths
Dorset Place - Assisted Living	2	2	0
Dr W F & Mada Dunaway Manor	41	36	5
Drumright Nursing Home	58	47	2
Duncan Assisted Living	19	18	1
Duncan Community Residence	1	1	0
EastOK Cottage 1	3	3	0
Eastgate Village Retirement Center	105	96	9
Eastwood Manor	96	91	5
Eden Care - The Greens	1	1	0
Edith Kassanavoid Gordon Assisted Living Center	4	4	0
Edmond Healthcare Center	54	45	9
Edna Lee's Residential Care	4	4	0
El Reno Post-Acute Rehabilitation Center	13	11	2
Elk City Nursing Center	61	53	8
Elk Crossing	45	38	7
Elkwood Assisted Living and Memory Care	25	22	3
Elmbrook Home	21	19	2
Elmwood Manor Nursing Home	27	27	0
Emerald Care Center Claremore	125	109	16
Emerald Care Center Midwest	73	66	7
Emerald Care Center Southwest LLC	59	57	2
Emerald Care Center Tulsa	41	34	7
Emerald Square Assisted Living Community	3	3	0

Facility	Cases	Recovered**	Deaths
English Village Manor	54	42	11
Enid Senior Care	18	15	3
Epworth Villa Health Services	35	33	2
Eufaula Manor Nursing and Rehabilitation Center	88	75	8
Fairfax Manor	31	26	5
Fairmont Skilled Nursing and Therapy	79	72	7
Fairview Fellowship Home for Senior Citizens, Inc	100	90	10
Family Care Center of Fairland	3	2	0
Family Care Center of Kingston	20	19	1
Faye's Place	7	7	0
Featherstone Assisted Living Community of Ada	5	4	0
Featherstone Assisted Living Community of Durant	5	5	0
Featherstone Assisted Living Community of Moore	38	33	5
Featherstone of Miami	1	1	0
First Shamrock Care Center	5	5	0
Forest Hills Care and Rehabilitation Center	34	26	6
Forrest Manor Nursing Center	53	49	4
Fort Gibson Nursing Home	22	18	4
Fountain View Manor, Inc	11	10	1
FountainBrook Assisted Living and Memory Support	12	12	0
Four Seasons Rehabilitation & Care	44	43	1
Franciscan Villa	135	112	23
Garland Road Nursing and Rehab Center	13	11	2

Facility	Cases	Recovered**	Deaths
Gatesway Foundation, Inc	9	9	0
Glade Avenue Assisted Living	6	6	0
Glade Avenue South	6	3	3
Glenhaven Retirement Village	77	69	8
Glenwood Healthcare	27	18	9
Go Ye Village Continuum of Care Retirement Community	9	4	5
Golden Age Nursing Home of Guthrie, LLC	89	70	19
Golden Oaks Village	51	40	11
Grace Living Center - Buffalo	1	0	1
Grace Living Center - Clinton	19	16	3
Grace Living Center - Jenks	41	32	9
Grace Living Center - Norman	92	75	17
Grace Living Center - Stillwater	16	15	1
Grace Living Center - Tahlequah East Shawnee	6	4	2
Gracewood Health and Rehab	45	37	8
Gran Grans Place	2	2	0
Grand Lake Villa	38	29	9
Grandwood Assisted Living, LC	41	35	6
Green Country Care Center	103	91	12
Green Country Village Assisted Living Center	6	6	0
Green Tree at Sand Springs	29	23	6
Greenbrier Nursing Home	51	47	3
Greenbrier Village Residential Living, LLC	15	15	0

Facility	Cases	Recovered**	Deaths
Gregston Nursing Home, Inc.	13	12	1
Grove Nursing Center	98	79	19
Harborchase of Oklahoma City	1	1	0
Harrah Nursing Center	48	42	6
Haskell Care Center	31	27	0
Haskell County Nursing Center, Inc	67	62	5
Hays House	38	38	0
Heartsworth Center for Nursing and Rehabilitation	53	47	3
Heartsworth House Assisted Living	2	1	0
Heatheridge Residential Care Center	22	16	6
Heavener Nursing & Rehab	56	48	8
Hennessey Nursing & Rehab	81	74	7
Henryetta Community Skilled Healthcare & Rehab	10	9	1
Hensley Nursing & Rehab	40	35	5
Heritage Assisted Living	12	12	0
Heritage Community	32	27	5
Heritage Grove at Tahlequah	3	3	0
Heritage Hills Living & Rehabilitation Center	70	67	3
Heritage Manor	30	29	1
Heritage Park	7	4	3
Heritage Point of Oklahoma City	2	2	0
Heritage Point of Tulsa	12	7	0
Heritage Skilled Nursing & Therapy	10	9	1

Facility	Cases	Recovered**	Deaths
Heritage Villa Nursing Center	22	18	4
Heritage Village Nursing Home	15	15	0
Heritage at Brandon Place Health and Rehabilitation	57	51	6
High Cedar Residential Care	1	1	0
Higher Call Nursing Center	38	31	7
Highland Park Health Care	10	9	1
Hill Nursing Home, Inc	16	15	1
Hillcrest Manor Nursing Center	9	4	5
Hillcrest Nursing Center	22	21	1
Hobart Nursing & Rehab	26	23	3
Holiday Heights Nursing Home	13	11	2
Home of Hope Elmwood House	1	1	0
Home of Hope Scraper House	1	1	0
Homestead Residential Care	2	2	0
Homestead of Bethany, LLC	9	8	1
Homestead of Hugo	45	39	6
Homestead of Owasso	16	16	0
Ignite Medical Resort Norman, LLC	53	44	9
Ignite Medical Resort OKC	125	111	14
Iris Memory Care of Edmond	10	7	3
Jacquelyn House	2	2	0
Jan Frances Care Center	14	12	2
John H. Johnson Care Suites	10	10	0

Facility	Cases	Recovered**	Deaths
Kenwood Manor	23	22	1
Kingwood Skilled Nursing and Therapy	33	26	3
Lake Country Nursing Center	30	27	3
Lake Drive Care and Rehabilitation Center	46	45	0
Lakeland Manor, Inc	14	11	3
Lakeview Nursing & Rehab	26	24	2
Landmark of Midwest City Rehabilitation and Nursing	44	38	6
Lane Nursing & Ventilator Care	3	3	0
Latimer Nursing Home	26	22	4
Legacy Village of Stillwater	18	18	0
Legend at 71st St	16	13	3
Legend at Council Road	7	7	0
Legend at Mingo Road	4	4	0
Legend at Rivendell	61	48	13
Leisure Village Health Care Center	52	39	12
Lexington Nursing Home	17	15	2
Lexington Place	1	1	0
Liberty Place	2	2	0
Lindsay Nursing & Rehab	34	31	3
Linwood Village Nursing & Retirement Apts	16	16	0
Lyndale at Edmond	2	2	0
Magnolia Creek Skilled Nursing and Therapy	44	35	9
Mangum Skilled Nursing and Therapy	70	62	6

Facility	Cases	Recovered**	Deaths
Maple Lawn Nursing and Rehabilitation	20	16	4
Maplewood Care Center	37	32	5
Marlow Nursing & Rehab	16	15	1
Mattox Hall	1	1	0
McAlester Nursing & Rehab	52	48	4
McCall's Chapel School, Inc #11	2	2	0
McCall's Chapel School, Inc #13	1	1	0
McCall's Chapel School, Inc #4	1	1	0
McCall's Chapel School, Inc #7	1	1	0
McCall's Chapel School, Inc #8	1	1	0
McCall's Chapel School, Inc #9	1	1	0
McLoud Nursing Center	8	8	0
McMahon-Tomlinson Nursing Center	47	43	4
Meadow Brook Residential Care	29	29	0
Meadowbrook Nursing Center	42	39	3
Meadowlake Estates	85	68	17
Meadowlakes Retirement Village	4	3	1
Medical Park West Rehabilitation	10	8	2
Medicallodges Dewey	6	6	0
Meeker Nursing Center	51	36	15
Memorial Heights Nursing Center	28	20	7
Memorial Nursing Center	28	27	1
Memory Care Center at Emerald	13	12	1

Facility	Cases	Recovered**	Deaths
Meridian Nursing Home	17	16	1
Miami Nursing Center, LLC	88	81	7
Mid-Del Skilled Nursing and Therapy	28	26	2
Miller's Residential Care, LLC	2	2	0
Mitchell Manor	86	81	5
Monroe Manor	17	11	6
Montereau, Inc Assisted Living	28	22	5
Montereau, Inc LTC/SNF	31	28	1
Montevista Rehabilitation and Skilled Care	23	19	4
Mooreland Heritage Manor	26	24	2
Muscogee (Creek) Nation Skilled Nursing Facility	1	1	0
Muskogee Nursing Center	20	19	1
New Hope Retirement & Care Center	4	4	0
Noble Health Care Center	81	76	5
North County Assisted Living	6	5	1
North County Center for Nursing and Rehabilitation	36	32	4
North Winds Living Center	2	2	0
Northhaven Place	10	9	1
Northwest Nursing Center	3	3	0
Nowata Nursing Center	7	6	1
Oak Hills Living Center	20	19	1
Oakridge Home	14	12	2
Oakridge Nursing Center	69	59	7

Facility	Cases	Recovered**	Deaths
Okemah Care Center	28	25	2
Oklahoma Methodist Manor AL	5	4	1
Oklahoma Methodist Manor NH	37	34	3
Oklahoma Veterans Center, Ardmore Division	36	23	13
Oklahoma Veterans Center, Claremore Division	322	268	53
Oklahoma Veterans Center, Clinton Division	166	130	33
Oklahoma Veterans Center, Lawton-Ft. Sill Division	69	60	9
Oklahoma Veterans Center, Norman Division	100	72	27
Oklahoma Veterans Center, Sulfur Division	55	53	2
Oklahoma Veterans Center, Talihina Division	34	30	4
Okmulgee Terrace	5	4	0
Osage Nursing Home, LLC	34	33	1
Oxford Glen at Owasso	25	20	5
Parkhill North Nursing Home	25	23	2
Parkland Manor	1	1	0
Parkview Pointe Senior Living	1	1	0
Pauls Valley Care Center	3	3	0
Perry Green Valley Nursing Center, LLC	30	27	2
Pleasant Valley Health Care Center	81	77	4
Pocola Health & Rehab	64	60	4
Ponca City Nursing and Rehabilitation	69	61	8
Prairie House Assisted Living & Memory Care	9	5	3
Prairie Pointe at Stroud	11	11	0

Facility	Cases	Recovered**	Deaths
Primrose Retirement Community of Shawnee	14	13	0
Primrose Retirement Community of Stillwater	3	3	0
Providence House	9	9	0
Providence Place	2	2	0
Purcell Care Center, LLC	43	36	7
Quail Creek Senior Living	23	19	4
Quail Ridge Living Center, Inc (Colcord, OK)	38	36	2
Quail Ridge Senior Living	27	21	6
Quinton Manor Nursing Home	10	10	0
RT 66 Residential Care Home, LLC	7	7	0
Rainbow Health Care Community: Nursing Home	84	75	9
Rainbow Terrace Care Center	1	1	0
Rambling Oaks (Norman)	29	26	3
Rambling Oaks Courtyard Assisted Living & Memory Care	9	9	0
Ranch Terrace Nursing Home	23	19	3
Ranchwood Nursing Center	51	45	4
Reliant Living Center	22	21	1
Reliant Living Center of Del City	3	3	0
River Oaks Skilled Nursing	52	43	8
Riverside Health Services LLC	18	18	0
Robert M Greer Center	1	1	0
Rolling Hills Care Center	30	19	11
Ruth Wilson Hurley Manor	75	67	8

Facility	Cases	Recovered**	Deaths
Saint Simeons Episcopal Home	42	37	3
Sand Plum Assisted Living Community	13	12	1
Sand Springs Nursing and Rehabilitation	20	20	0
Seiling Nursing Center	7	5	2
Seminole Care and Rehabilitation Center	113	107	6
Seminole Pioneer Nursing Home	22	22	0
Seminole Place	2	2	0
Senior Star The Brook	3	3	0
Senior Suites Healthcare	17	14	3
Senior Village	12	10	2
Sequoyah East Nursing Center, LLC	17	16	1
Sequoyah Manor	55	44	11
Sequoyah Pointe Living Center	27	23	4
Shady Rest Care Center	34	31	3
Shanoan Springs Nursing and Rehabilitation	62	55	7
Share Medical Center	13	13	0
Shattuck Nursing Center	10	7	0
Shawn Manor Nursing Home	4	3	0
Shawnee Care Center	39	32	7
Shawnee Colonial Estates Nursing Home	74	64	10
Sherwood Manor Nursing Home	19	14	5
Shiloh Manor	14	14	0
Sienna Extended Care & Rehab	40	37	3

Facility	Cases	Recovered**	Deaths
Skiatook Nursing Home	47	41	6
Skyview Nursing Center	9	8	1
Sommerset Neighborhood	23	22	1
South Park East	46	42	4
South Pointe Rehabilitation and Care Center	209	180	28
Southbrook Healthcare, Inc.	37	31	6
Southern Hills Rehabilitation Center	91	77	12
Southern Oaks Care Center	56	45	11
Southern Plaza Assisted Living and Memory Care	30	28	2
Southern Pointe Living Center	49	41	8
Southridge Place	1	1	0
Spanish Cove Housing Authority	28	27	0
Spiro Nursing Home, Inc.	56	55	1
St. Ann's Skilled Nursing and Therapy	97	66	28
St. Katharine Drexel Retirement Center	10	10	0
Stilwell Nursing Home, LLC	34	26	8
Stonecreek Assisted Living and Memory Care	6	4	2
Storey Oaks	48	43	5
Stroud Health Care Center South	8	8	0
Summers Healthcare, LLC	30	29	1
Sunset Estates of Purcell	89	81	6
Talihina Manor	1	1	0
Tamarack Retirement Center	19	16	2

Facility	Cases	Recovered**	Deaths
Teal Creek Assisted Living & Memory Care	13	13	0
Tealridge Assisted Living	14	14	0
Temple Manor Nursing Home	47	40	7
Ten Oaks Place	12	8	4
The Arbors Assisted Living Center	11	10	1
The Brentwood Senior Living	22	20	2
The Chateau	10	8	2
The Commons	133	119	14
The Commons - AL	3	3	0
The Cottage Extended Care	32	23	8
The Courtyards at Claremore Assisted Living	7	5	2
The Courtyards at Magnolia Creek	9	9	0
The Fountains at Canterbury Health Center	37	31	6
The Gardens	20	16	4
The Gardens at Rivermont	3	3	0
The Golden Rule Home	58	55	3
The Grand at Bethany Skilled Nursing and Therapy	24	23	1
The Health Center at Concordia	36	33	3
The Health Center at Concordia ALC	8	8	0
The Heaven House Elmwood	1	1	0
The Highlands at Owasso	39	29	10
The King's Daughters & Sons Nursing Home	69	64	5
The Lakes	12	11	1

Facility	Cases	Recovered**	Deaths
The Legend at Jefferson's Garden	2	2	0
The Linden at Stonehaven Square	29	20	9
The Living Centre	36	29	7
The Lodge at Brookline	16	14	2
The Mansion at Waterford	21	17	4
The Neighborhoods at Baptist Village of Ada	8	8	0
The Neighborhoods at Baptist Village of Elk City	15	15	0
The Neighborhoods at Baptist Village of Okmulgee	1	1	0
The Nova Center	1	1	0
The Oaks Healthcare Center	32	30	2
The Parke Assisted Living	17	15	2
The Regency Skilled Nursing and Therapy	29	26	3
The Renaissance of Stillwater - Assisted Living	5	5	0
The Springs Skilled Nursing and Therapy	52	42	9
The Timbers Skilled Nursing and Therapy	72	60	12
The Veraden	12	12	0
The Villages at Southern Hills	86	66	20
The Willows	1	1	0
The Wilshire Skilled Nursing and Therapy	5	5	0
The Wolfe Living Center at Summit Ridge	18	17	1
Tidwell Living Center	1	1	0
Timberwood Assisted Living & Memory Care	1	1	0
Touchmark at Coffee Creek	26	25	1

Facility	Cases	Recovered**	Deaths
Town Village Assisted Living	2	2	0
Town of Vici Nursing Home	20	19	1
Tulsa Assisted Living and Memory Care	4	3	1
Tulsa Nursing Center	38	34	4
Tuscany Village Nursing Center	26	24	2
Tuttle Care Center	38	35	2
University Park Skilled Nursing & Therapy	66	60	6
University Village	81	66	15
Van Buren House Assisted Living	2	2	0
Via Christi Village Ponca City	107	99	6
Vian Nursing & Rehab, LLC	22	20	2
Victorian Estates	8	7	1
Village Health Care Center	15	13	2
Village Lodge of Ardmore Village	11	10	1
Village at Oakwood	8	7	1
Village on the Park	47	39	8
Villagio of Oklahoma City	1	0	1
Wagoner Health & Rehab	44	41	3
Wagoner Health & Rehab Res Care	12	11	0
Walnut Grove Living Center	70	57	13
Warr Acres Nursing Center	22	21	1
Washita Valley Living Center	37	33	3
Weatherwood Assisted Living and Memory Care	10	10	0

Facility	Cases	Recovered**	Deaths
Wellington Parke, LLC	5	5	0
West Wind Assisted Living	26	24	2
Westbrook Gardens	6	5	1
Westbrook Healthcare, Inc	19	17	2
Westhaven Nursing Home	81	77	4
Westview Cottages	36	36	0
Wewoka Healthcare Center	13	13	0
Whispering Oaks	3	3	0
Wildewood Skilled Nursing and Therapy	26	25	1
Wildwood Care Center, Inc	37	34	3
Wilkins Health and Rehabilitation Community	36	35	0
Willow Creek Health Care	20	15	5
Willow Haven Nursing Home	33	27	6
Willow Park Health Care Center	73	63	10
Willow Place	5	5	0
Willowood at Mustang Assisted Living and Memory Care	7	7	0
Wilson Nursing Center	48	40	8
Windridge Nursing and Rehabilitation Center	32	28	4
Windsor Hills Nursing Center	8	7	1
Woodland Park Home, Inc	6	5	1
Woodlands Skilled Nursing & Therapy	3	3	0
Woodview Home, Inc.	22	21	0
Woodward Skilled Nursing and Therapy	33	29	4

Facility	Cases	Recovered**	Deaths
York Manor Nursing Home	43	41	2
Zarrow Pointe	20	17	3
Total	14,890	12,991	1,809

^{**} Recovered case: is not deceased and 14 days after symptom onset/specimen collection. Please note that the definition for recovered was changed starting May 4, 2021 due to incomplete data on hospitalizations which may result in an inaccurate estimation of the active cases.

ACKNOWLEDGEMENT

The weekly report is made by possible through the efforts of county and city public health and healthcare professionals.

NOTES

Every effort is made to ensure accuracy and the data is up-to-date for the time period reported.

DISCLAIMER

The purpose of publishing aggregated statistical COVID-19 data through the OSDH Dashboard, the Executive Order Report, and the Weekly Epidemiology and Surveillance Report is to support the needs of the general public in receiving important and necessary information regarding the state of the health and safety of the citizens of Oklahoma. These resources may be used only for statistical purposes and may not be used in any way that would determine the identity of any reported cases.