OKLAHOMA COVID-19 WEEKLY REPORT

Weekly Epidemiology and Surveillance Report September 12-18, 2021



PURPOSE To provide up-to-date weekly epidemiological data on COVID-19 in Oklahoma.

SNAPSHOT

	Sept 12-18	Change ¹	Total
Cases	13,380	-15.4%	598,072
Recovered cases ²	16,545	-14.7%	569,264
Deaths	275	n/a	8,715

CAS	SES	<u>DEA</u>	THS
Persons aged 50 and over	Females	Persons aged 50 and over	Males
32%	53%	94%	56%
of <u>cases</u>	of <u>cases</u>	of <u>deaths</u>	of <u>deaths</u>

KEY POINTS

- **13,380** cases were reported in the last week 15.4% decrease from the week before (Sept 5-11)
- 275 deaths were reported in the past week
- 34,134 (5.7%) cases have been hospitalized
- 46,488 specimens have been tested over the last 7 days according to the CDC COVID data tracker.

- 3,339,974 vaccine doses have been administered in total
- The average age of cases was 39 years and average age of individuals who died was 73 years
- The youngest case was less than a year old and the oldest case was 100+ years
- The youngest individual to die from COVID-19 was less than 15 years and the oldest was 100+ years

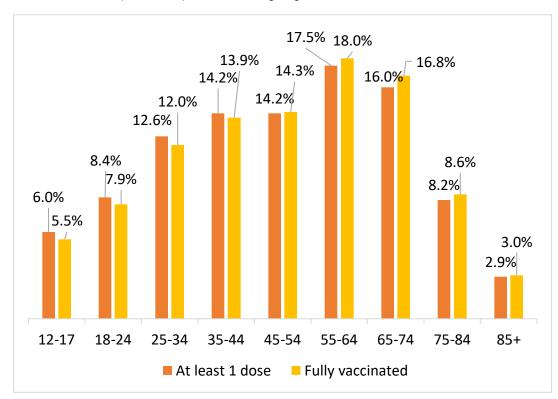
^{1.} Change from the week of September 5-11, 2021.

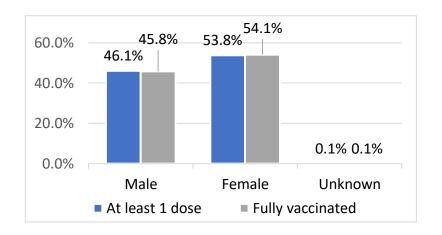
^{2.} Not deceased and 14 days after symptom onset/specimen collection. Please note that the definition for recovered was changed starting May 4, 2021 due to incomplete data on hospitalization which may result in an inaccurate estimation of the active cases.

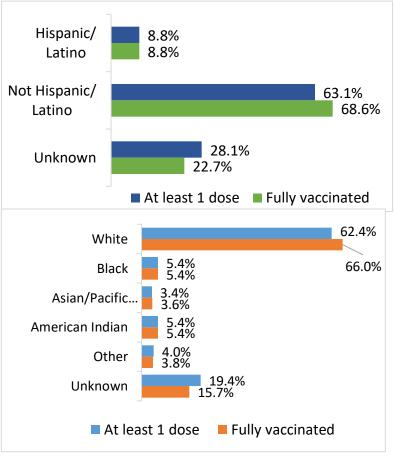
COVID- 19 VACCINE DATA BY TOTAL AND KEY METRICS

	Sep 14 – Sep 20	Total Number
Doses Administered ¹	53,416	3,339,974
At least 1 dose ²	19,862	1,842,507
Fully vaccinated ³	29,292	1,566,197

- 1. Doses administered amount does not include doses administered by federal entities in Oklahoma.
- 2. At least one does refers to individuals receiving Pfizer and Moderna COVID-19 vaccines and/or receiving single shot of J&J/Janssen Vaccine
- 3. Fully vaccinated refers to individuals fully vaccinated after receiving either Pfizer and/or Moderna COVID-19 vaccines (both doses) and/or receiving single shot of J&J/Janssen Vaccine





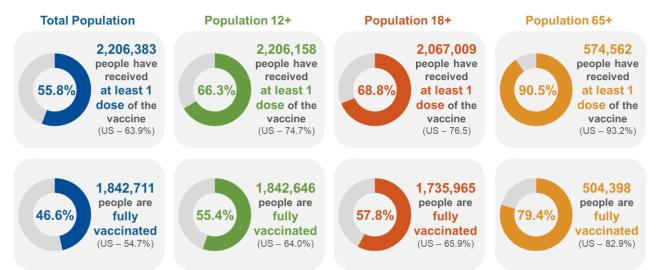


Source: COVID-19 Vaccination Reporting Specification Dataset Oklahoma State Immunization
Information System (OSIIS). Data reflect information entered as of 11:59PM 9/20/2021. Data does not include doses administered by federal entities in Oklahoma

COVID-19 VACCINATIONS IN OKLAHOMA - FEDERAL AND STATE, AS OF SEPTEMBER 20, 2021

	Count*	Adult Rate per 100K
Total Doses Administered	4,056,358	126,728

*Includes state and federal administered doses.



Percent of 12+ Population with At Least 1 Dose-Oklahoma Counties

County	At Least 1 Dose (%)	County	At Least 1 Dose (%)	County	At Least 1 Dose (%)	County	At Least 1 Dose (%)	County	At Least 1 Dose (%)
Adair	44.9%	Cotton	54.0%	Jackson	62.3%	McIntosh	62.6%	Roger Mills	40.5%
Alfalfa	50.6%	Craig	62.9%	Jefferson	48.8%	Murray	51.9%	Rogers	53.1%
Atoka	39.7%	Creek	50.3%	Johnston	49.4%	Muskogee	62.4%	Seminole	61.6%
Beaver	35.5%	Custer	58.1%	Kay	50.6%	Noble	72.9%	Sequoyah	45.7%
Beckham	49.0%	Delaware	46.1%	Kingfisher	55.5%	Nowata	51.6%	Stephens	56.4%
Blaine	55.5%	Dewey	30.3%	Kiowa	62.0%	Okfuskee	53.6%	Texas	52.5%
Bryan	44.1%	Ellis	40.5%	Latimer	38.1%	Oklahoma	76.6%	Tillman	55.5%
Caddo	74.0%	Garfield	58.7%	LeFlore	45.1%	Okmulgee	50.0%	Tulsa	72.2%
Canadian	67.6%	Garvin	55.8%	Lincoln	47.1%	Osage	40.6%	Wagoner	54.7%
Carter	53.6%	Grady	43.6%	Logan	39.1%	Ottawa	46.3%	Washington	52.2%
Cherokee	54.3%	Grant	51.9%	Love	49.6%	Pawnee	57.9%	Washita	47.8%
Choctaw	39.0%	Greer	41.6%	Major	57.6%	Payne	55.5%	Woods	47.6%
Cimarron	33.6%	Harmon	57.4%	Marshall	54.0%	Pittsburg	52.7%	Woodward	44.9%
Cleveland	60.5%	Harper	51.9%	Mayes	52.1%	Pontotoc	62.1%		
Coal	45.7%	Haskell	47.3%	McClain	57.0%	Pottawatomie	55.5%		
Comanche	70.1%	Hughes	52.4%	McCurtain	42.2%	Pushmataha	39.2%		

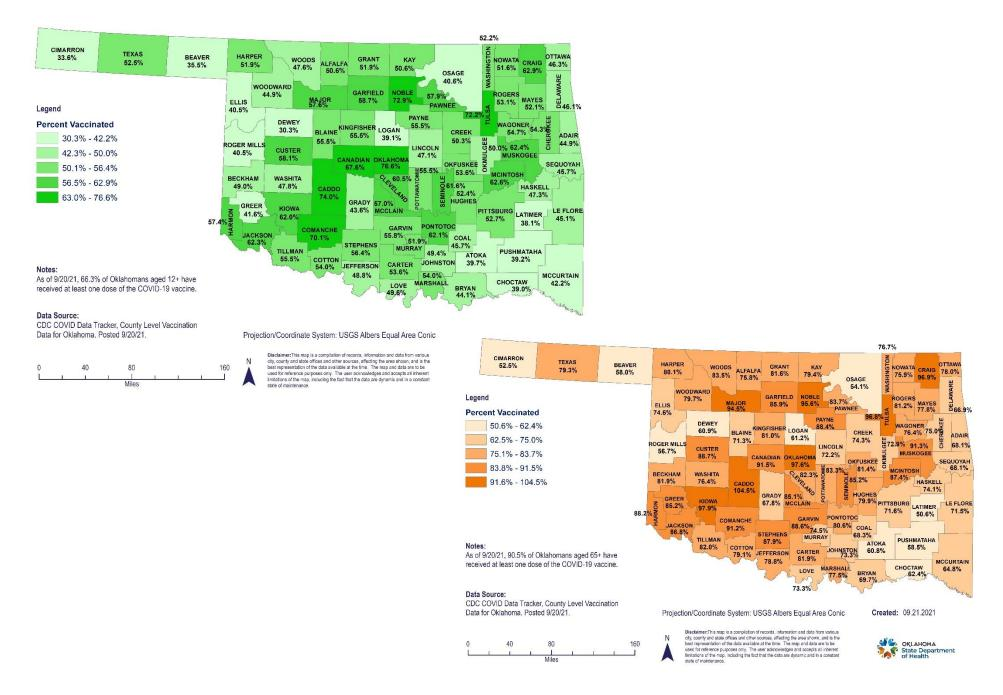
Source: CDC COVID Data Tracker - COVID-19 Vaccinations in the United States and COVID-19 Integrated County View. Posted: 9/20/2021

COVID- 19 VACCINE DATA

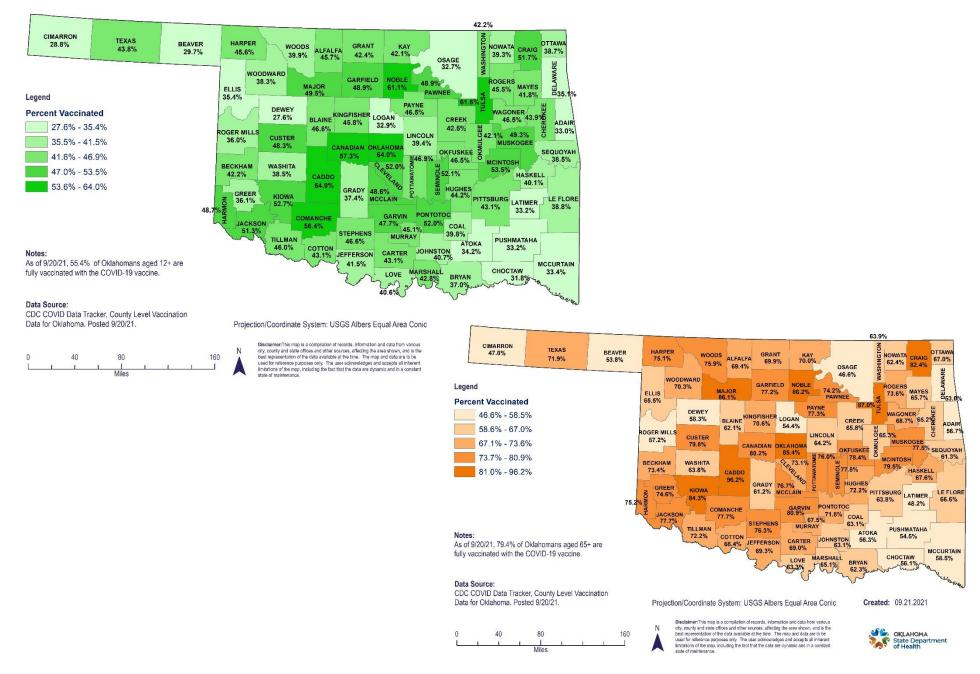
		Total Population >12 years of age	People who received at least 1 dose	People who are fully vaccinated
Oklahoma		3,325,223	1,842,507 (55.4%)	1,566,197 (47.1%)
Gender		, ,		, , , , , ,
	Male	1,637,286 (49.2%)	848,502 (51.8%)	716,725 (43.8%)
	Female	1,687,937 (50.8%)	991,266 (58.7%)	847,682 (50.2%)
	Unknown	, , , , , ,	2,739	1,790
Age group				
	12-17	320,490 (9.6%)	110,039 (34.3%)	85,858 (26.8%)
	18-24	380,905 (11.5%)	155,637 (40.9%)	123,751 (32.5%)
	25-34	543,593 (16.3%)	231,332 (42.6%)	187,491 (34.5%)
	35-44	497,873 (15.0%)	260,786 (52.4%)	218,261 (43.8%)
	45-54	453,536 (13.6%)	261,941 (57.8%)	223,704 (49.3%)
	55-64	493,694 (14.8%)	321,995 (65.2%)	281,952 (57.1%)
	65-74	368,050 (11.1%)	295,202 (80.2%)	262,849 (71.4%)
	75-84	192,919 (5.8%)	151,287 (78.4%)	134,961 (70.0%)
	85+	74,163 (2.2%)	54,184 (73.1%)	47,348 (63.8%)
Race				
	White	2,610,851 (78.5%)	1,148,897 (44.0%)	1,034,251 (39.6%)
	Black	282,592 (8.5%)	99,224 (35.1%)	84,842 (30.0%)
	Asian/PI	94,874 (2.9%)	62,831 (66.2%)	55,952 (59.0%)
	American Indian	336,906 (10.1%)	99,539 (29.5%)	84,714 (25.1%)
	Other	-	74,214	60,242
	Unknown	-	357,802	246,196
Ethnicity				
-	Hispanic or Latino	323,153 (9.7%)	162,135 (50.2%)	137,234 (42.5%)
	Not Hispanic or Latino	3,002,070 (90.3%)	1,162,663 (38.7%)	1,074,069 (35.8%)
	Unknown	-	517,709	354,894

Note: Fully vaccinated refers to individuals completing series after receiving either Pfizer and/or Moderna COVID-19 vaccines (both doses) and/or receiving single shot of J&J/Janssen Vaccine Data Source: 1.Single-race Population Estimates, United States, 2010-2019. July 1st resident population by state, age, sex, single-race, and Hispanic origin, on CDC WONDER Online Database. Vintage 2019 estimates released by U.S. Census Bureau on June 25, 2020 COVID-19. 2. Vaccination Reporting Specification (CVRS) Dataset - Oklahoma State Immunization Information System (OSIIS); Data reflect information entered as of 11:59PM 9/20/2021. Data does not include doses administered by federal entities in Oklahoma

OKLAHOMA COVID-19 AT LEAST 1 DOSE COUNTY LEVEL VACCINE ADMINISTRATION FOR AGES 12+ AND 65+



OKLAHOMA COVID-19 FULLY VACCINATED COUNTY LEVEL VACCINE ADMINISTRATION FOR AGES 12+ AND 65+

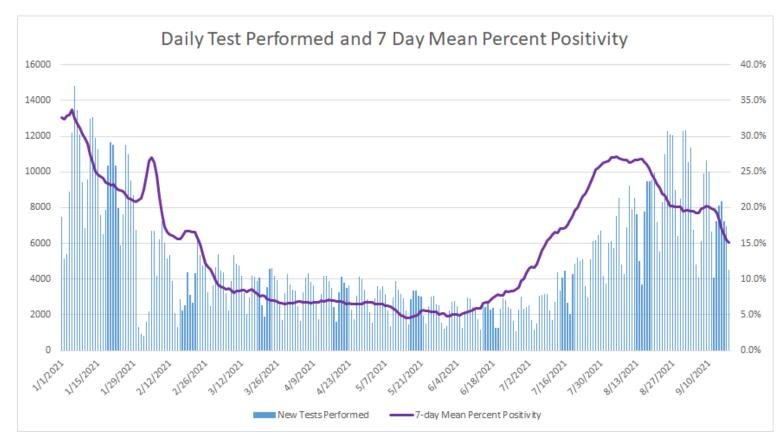


DISEASE TESTING

	Sept 12 - Sept 18
Specimens tested, count	46,488
Specimens positive, count	13,610
Percent positive	15.1%

Source: CDC COVID Data Tracker CDC | Data as of: Tuesday, September 21, 2021 3:32 PM ET. Posted: Tuesday, September 21, 2021 4:55 PM ET

COVID-19 DAILY TESTS PERFORMED AND 7 DAY MEAN PERCENT POSITIVITY



Oklahoma, September 21, 2021

Source: CDC COVID Data Tracker CDC | Data as of: Tuesday, September 21, 2021 3:32 PM ET. Posted: Tuesday, September 21, 2021 4:55 PM ET

COVID-19 VARIANT STRAINS

Genetic variants of SARS-CoV-2 have been emerging and circulating around the world throughout the COVID-19 pandemic.

• A variant has one or more mutations that differentiate it from other variants in circulation. As expected, multiple variants of SARS-CoV-2 have been documented in the United States and globally throughout this pandemic.

Three classes of variants:

- Variant of Interest
 - A variant with specific genetic markers that have been associated with changes to receptor binding, reduced neutralization by antibodies generated against previous infection or vaccination, reduced efficacy of treatments, potential diagnostic impact, or predicted increase in transmissibility or disease severity.
- Variant of Concern
 - A variant for which there is evidence of an increase in transmissibility, more severe disease (increased hospitalizations or deaths), significant reduction in neutralization by antibodies generated during previous infection or vaccination, reduced effectiveness of treatments or vaccines, or diagnostic detection failures.
- Variant of High Consequence
 - A variant of high consequence has clear evidence that prevention measures or medical countermeasures (MCMs) have significantly reduced effectiveness relative to previously circulating variants.

SARS-CoV-2 Sequencing Data, Oklahoma, January 1, 2021-September 19, 2021								
Variant Designation and Strain								
Name	Count	Percentage						
No Concern	405	7.7%						
Variant of Concern	4,750	90.6%						
B.1.1.7 (Alpha)	471	9.9%						
B.1.351 (Beta)	7	0.1%						
B.1.617.2 (Delta)	4,248	89.4%						
P.1 (Gamma)	24	0.5%						
Variant of Interest	18	0.3%						
B.1.525 (Eta)	2	11.1%						
B.1.526/526.1 (lota)	15	83.3%						
B.1.617.1 (Kappa)	1	5.6%						
Variant to Watch	60	1.1%						
C.37 (Lambda)	45	75.0%						
B.1.621 (Mu)	15	25.0%						
Grand Total	5,243	100.0%						

Additional information on variant classifications and definitions can be found here.

COVID-19 VACCINE BREAKTHROUGH INFECTIONS IN OKLAHOMA

Total Number Reported Vaccine Breakthrough Cases: 9,447

VACCINE BREAKTHROUGH CASES, HOSPITALIZATIONS AND DEATHS BY VACCINE TYPE AS OF SEPT 20, 2021

			Cumulative Breakthrough		
	Number of Fully		Incidence Rate Per		
	Vaccinated OK	Number of Vaccine	100,000 Fully Vaccinated		
Vaccine Brand	Residents*	Breakthrough Cases**	OK Residents	Hospitalizations	Deaths
Johnson and Johnson	117,238	953	812.88	68	11
Moderna	743,367	3,087	415.27	179	36
Pfizer	971,397	5,407	556.62	338	67
Total	1,832,002	9,447	515.67	585	114

^{*}Vaccine Denominator: Represents the number of people who have received the second dose in a two-dose COVID-19 vaccine series or one dose of the single-shot Johnson and Johnson's Janssen COVID-19 vaccine.

Source: CDC COVID Data Tracker—COVID-19 Vaccinations in the United States. Accessed: 09/20/21

^{**}Vaccine breakthrough cases is defined as an individual with a COVID-19 positive laboratory results (PCR/Antigen) and documentation of COVID-19 vaccination that meets the definition of fully vaccinated. (Individuals are considered fully vaccinated ≥2 weeks after receiving the last dose in the COVID-19 vaccine series.)

PROPORTION OF BREAKTHROUGH CASES BY MONTH OF ONSET AS OF SEPTEMBER 20, 2021

Month	Breakthrough Cases**	Unvaccinated Cases	Total	Percent of Cases Vaccinated	Percent of Cases Unvaccinated
February 2021	7	23,336	23,343	0.03%	99.97%
March 2021	41	9,126	9,167	0.45%	99.55%
April 2021	195	6,610	6,805	2.87%	97.13%
May 2021	260	4,220	4,480	5.80%	94.20%
June 2021	447	5,688	6,135	7.29%	92.71%
July 2021	2,623	29,203	31,826	8.24%	91.76%
August 2021	4,085	71,489	75,574	5.41%	94.59%
September 2021	1,777	22,765	24,542	7.24%	92.76%

^{**}Vaccine breakthrough case is defined as an individual with a COVID-19 positive laboratory results (PCR/Antigen) and documentation of COVID-19 vaccination that meets the definition of fully vaccinated. (Individuals are considered fully vaccinated ≥2 weeks after receiving the last dose in the COVID-19 vaccine series.)

COVID-19 REINFECTIONS* AND BREAKTHROUGH CASES** BY MONTH AS OF SEPTEMBER 20, 2021

Month	Approximate Number of Cases Eligible for Reinfection	Reinfection Cases to Date by Month	Reinfection Rate per 100,000 eligible cases	Oklahoma's Fully Vaccinated Population Eligible for a Breakthrough Case	Breakthrough Cases to Date by Month	Breakthrough Rate per 100,000 Fully Vaccinated	Reinfection to Breakthrough Rate Ratio
May 2021	410,214	1,471	358.6	1,335,445	503	37.7	9.52
June 2021	433,570	1,600	369.0	1,518,992	950	62.5	5.90
July 2021	442,638	2,270	512.8	1,593,194	3,573	224.3	2.29
August 2021	449,448	3,994	888.6	1,734,367	7,658	441.5	2.01
September 2021	453,927	4,699	1,035.2	1,842,711	9,435	512.0	2.02

^{*}For a case to be a reinfection, the cases must have happened at least 90 days apart.

^{**}Vaccine breakthrough case is defined as an individual with a COVID-19 positive laboratory results (PCR/Antigen) and documentation of COVID-19 vaccination that meets the definition of fully vaccinated. (Individuals are considered fully vaccinated ≥2 weeks after receiving the last dose in the COVID-19 vaccine series.)

DISTRIBUTION OF RECENT COVID-19 HOSPITAL ADMISSIONS BY VACCINATION STATUS AND AGE GROUP AS OF SEPTEMBER 20, 2021

		I la suital A dusianiana	Danasata as suithin	Denomination
		Hospital Admissions	Percentage within	Percentage of
Vaccination Status	Age Group	in the last 30 days***	Vaccination Status Category	Total Hospitalizations
Non-Vaccinated	Under 1- 4	37	1.6%	1.4%
	5-17	43	1.9%	1.7%
	18-35	304	13.2%	11.9%
	36-49	416	18.1%	16.3%
	50-64	721	31.4%	28.2%
	65+	772	33.6%	30.2%
	Unknown	2	0.1%	0.1%
	Total	2,295	100%	89.7%
Fully Vaccinated*	5-17	1	0.5%	0.0%
	18-35	1	0.5%	0.0%
	36-49	13	6.8%	0.5%
	50-64	42	21.9%	1.6%
	65+	135	70.3%	5.3%
	Total	192	100%	7.5%
Partially Vaccinated**	5-17	2	2.7%	0.1%
	18-35	9	12.3%	0.4%
	36-49	13	17.8%	0.5%
	50-64	22	30.1%	0.9%
	65+	27	37.0%	1.1%
	Total	73	100%	2.9%
Total Hospitalizations			2,560	

^{*}Fully Vaccinated Vaccine breakthrough cases are defined as an individual with a COVID-19 positive laboratory results (PCR/Antigen) and documentation of COVID-19 vaccination that meets the definition of fully vaccinated. (Individuals are considered fully vaccinated ≥2 weeks after receiving the last dose in the COVID-19 vaccine series.)

^{**}Partially Vaccinated Vaccine breakthrough cases is defined as an individual with a COVID-19 positive laboratory result (PCR/Antigen) and documentation of one COVID-19 vaccination. (Individuals are considered partially vaccinated ≥2 weeks after receiving the first dose in a 2-dose COVID-19 vaccine series.)

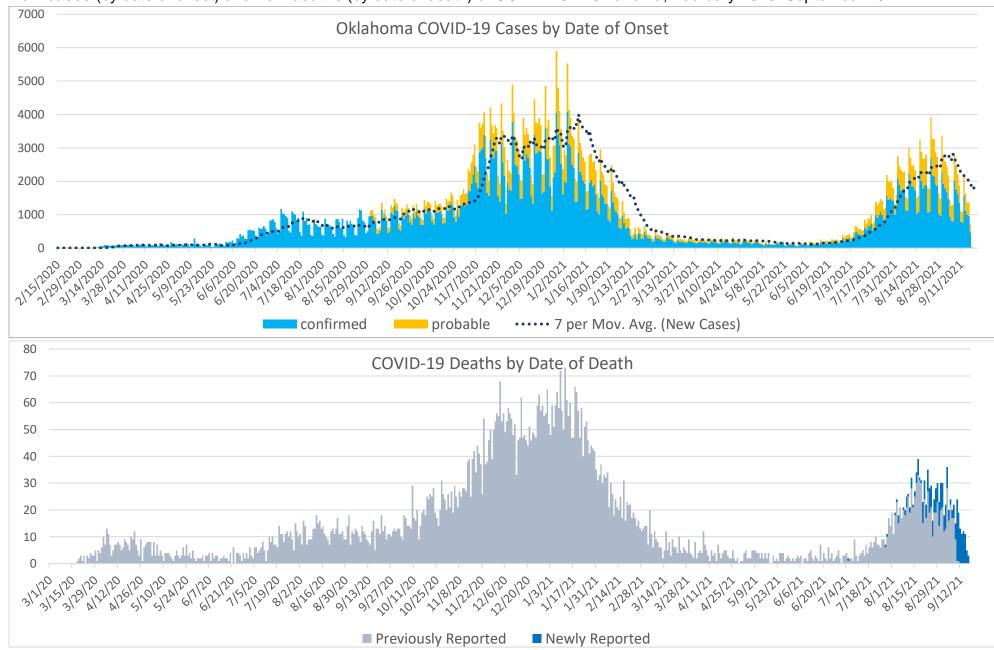
***Numbers based on hospital admission date within the past 30 days.

EPIDEMIOLOGICAL ESTIMATES

	Estimate	Notes / Interpretation
Cases		
Cumulative incidence	15,114.4 (per 100,000 persons)	From March 7, 2020 to September 18, 2021 there were about 15,114 (per 100,000) new cases of COVID-19 in Oklahoma.
Absolute change in cumulative incidence from previous week	-61.6 (per 100,000 persons)	Compared to September 5 - September 11 there were 61.6 (per 100,000) less cases of COVID-19 reported in Oklahoma during the past week (September 12 - September 18).
Disease Severity		
Case-fatality risk (crude)	1.5%	The estimate is not adjusted for the lag time from reporting to death (i.e., delay between the time someone dies and the time their death is reported). The fatality estimate could be lower due to cases that were undiagnosed or had milder symptoms.
Cumulative Hospitalization rate (overall)	862.6 (per 100,000 persons)	About 862 people per 100,000 have ever been hospitalized for COVID-19 during this outbreak.

CASES AND DEATHS

New cases (by date of onset) and new deaths (by date of death) of COVID-19 in Oklahoma, February 2020–September 2021



Please note the different axes for new cases (top—from 0 to 7,000 for new cases) and new deaths (bottom—from 0 to 80 for new deaths). Additionally, a 7-day lag has been applied to the COVID-19 case trend line based on information.

DEMOGRAPHIC INFORMATION AS OF SEPTEMBER 21, 2021

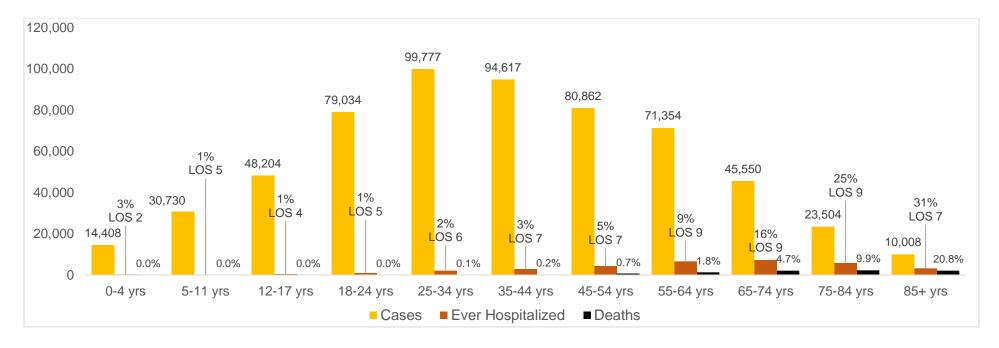
	Case			aths	Cumulative	Cumulative
	count	count (%) ¹		nt (%) ¹	Incidence Rate ²	Mortality Rate
Oklahoma	598,0	72	8,	715	15,114.4	220.2
Gender						
Male	281,765	(47.1)	4,922	(56.5)	14,427.0	252.0
Female	316,307	(52.9)	3,793	(43.5)	15,894.6	190.6
Unknown	0	(0.0)	0	(0.0)		
Age group						
Under 1- 4	14,408	(2.4)	0	(0.0)	5,638.4	0.0
5-11	30,730	(5.1)	0	(0.0)	8,168.2	0.0
12-17	48,204	(8.1)	4	(0.0)	15,040.7	1.2
18-24	79,034	(13.2)	15	(0.2)	20,749.0	3.9
25-34	99,777	(16.7)	79	(0.9)	18,355.1	14.5
35-44	94,617	(15.8)	204	(2.3)	19,004.2	41.0
45-54	80,862	(13.5)	553	(6.3)	17,829.2	121.9
55-64	71,354	(11.9)	1,288	(14.8)	14,453.1	260.9
65-74	45,550	(7.6)	2,159	(24.8)	12,376.0	586.6
75-84	23,504	(3.9)	2,331	(26.7)	12,183.4	1,208.3
85+	10,008	(1.7)	2,082	(23.9)	13,494.6	2,807.3
Unknown	24	(0.0)				
Race		•				
American Indian or Alaska Native	60,636	(10.1)	759	(8.7)	19,739.4	247.1
Asian or Pacific Islander	10,032	(1.7)	95	(1.1)	11,328.8	107.3
Black or African American	35,012	(5.9)	571	(6.6)	12,170.5	198.5
Multiracial/Other	20,884	(3.5)	239	(2.7)	5,047.4	57.8
White	336,087	(56.2)	6,326	(72.6)	11,809.5	222.3
Unknown	135,421	(22.6)	725	(8.3)	·	
Ethnicity	*			- ·		
Hispanic or Latino	56,678	(9.5)	441	(5.1)	13,209.3	102.8
Not Hispanic or Latino	378,211	(63.2)	7,242	(83.1)	10,763.0	206.1
Unknown/Other	163,183	(27.3)	1,032	(11.8)		

^{1.} Percentages may not add up to 100 due to rounding. 2. Rate per 100,000 population based on 2019 Census Population data.

NEW CASES, HOSPITALIZATIONS, AND DEATHS BY AGE GROUP FOR WEEK OF SEPT 12-18

Age group	Percentage of Population Fully Vaccinated	New Cases (%)	New Hospitalizations (%)	New Deaths (%)
Under 1- 4	-	522 (3.9%)	16 (2.4%)	0 (0.0%)
5-11	-	1287 (9.6%)	5 (0.7%)	0 (0.0%)
12-17	26.8%	1469 (11.0%)	7 (1.0%)	0 (0.0%)
18-24	32.5%	1597 (11.9%)	21 (3.1%)	2 (0.7%)
25-34	34.5%	2239 (16.7%)	58 (8.6%)	7 (2.5%)
35-44	43.8%	2158 (16.1%)	63 (9.3%)	12 (4.4%)
45-54	49.3%	1383 (10.3%)	100 (14.8%)	33 (12.0%)
55-64	57.1%	1353 (10.1%)	161 (23.8%)	56 (20.4%)
65-74	71.4%	835 (6.2%)	117 (17.3%)	76 (27.6%)
75-84	70.0%	402 (3.0%)	81 (12.0%)	56 (20.4%)
85+	63.8%	133 (1.0%)	47 (7.0%)	33 (12.0%)
Unknown	-	2 (0.0%)	0 (0.0%)	0 (0.0%)

CUMULATIVE CASES, PERCENT HOSPITALIZED, AVERAGE LENGTH OF STAY (JULY 2021 CASES) AND DEATHS BY AGE GROUP



AT-RISK SETTINGS

HEALTHCARE & NON-HEALTHCARE

Status	Non-Healthcare Worker count (%)	Healthcare Worker count (%)
Active	19,844 (3.4)	249 (1.4)
Deceased	8,630 (1.5)	85 (0.5)
Recovered	551,234 (95.1)	18,030 (98.2)
Total	579,708	18,364

CORRECTIONAL FACILITIES¹

	Cases (%)	Deaths (%)
Inmates	5,333 (75.7%)	55 (91.7%)
Staff	1,711 (24.3%)	5 (8.3%)
Total	7,044	60

¹Correctional facilities include prisons, jails, and juvenile detention center

LONG TERM CARE (LTC) FACILITIES²

	Cases (%)	Deaths (%)
Residents	8,826 (62.3)	1,736 (98.7)
Staff	5,340 (37.7)	22 (1.3)
Total	14,166	1,758

²Long term care facility or nursing home.

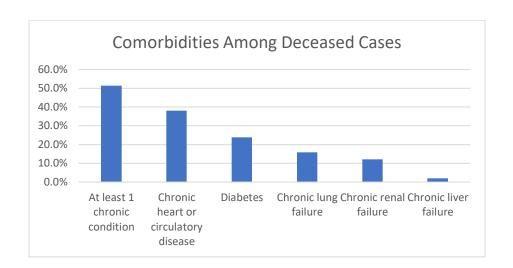
Detailed counts of LTC Cases by County and Facility can be found at the end of this report.

.....

COMORBIDITIES AMONG DECEASED CASES

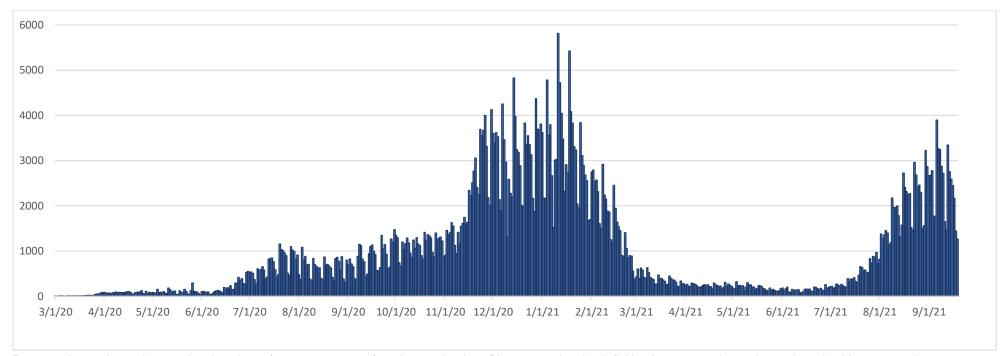
Comorbidities	Number (%)
At least 1 chronic condition ⁴	4,477 (51.4%)
Chronic heart or circulatory disease	3,313 (38.0%)
Diabetes	2,080 (23.9%)
Chronic lung failure	1,376 (15.8%)
Chronic renal failure	1,062 (12.2%)
Chronic liver failure	177 (2.0%)

⁴Chronic conditions include chronic heart or circulatory disease, diabetes, chronic lung failure, chronic liver failure and renal failure.



RECOVERED CASES

Distribution of recovered cases of COVID-19, March 2020 - September 2021, Oklahoma

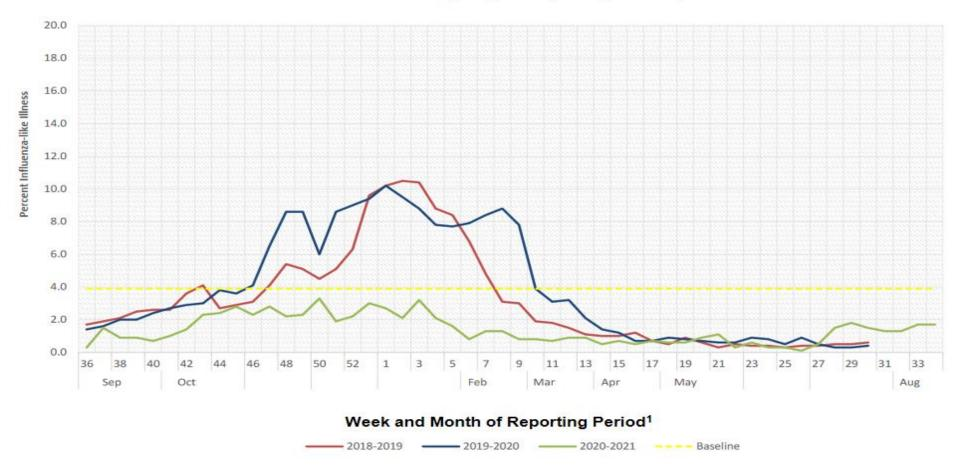


Recovered case: is not deceased and 14 days after symptom onset/specimen collection. Please note that the definition for recovered was changed starting May 4, 2021 due to incomplete data on hospitalizations which may result in an inaccurate estimation of the active cases.

SYMPTOMS CRITERIA

WEEKLY PERCENT OF INFLUENZA-LIKE ILLNESS BASED ON TOTAL PATIENT VISITS TO SENTINEL CLINICIANS, OKLAHOMA VIRAL RESPIRATORY ILLNESS SURVEILLANCE SYSTEM, 2018-2021





¹These units correspond to the number of weeks in a year and allow for a comparison between multiple seasons.

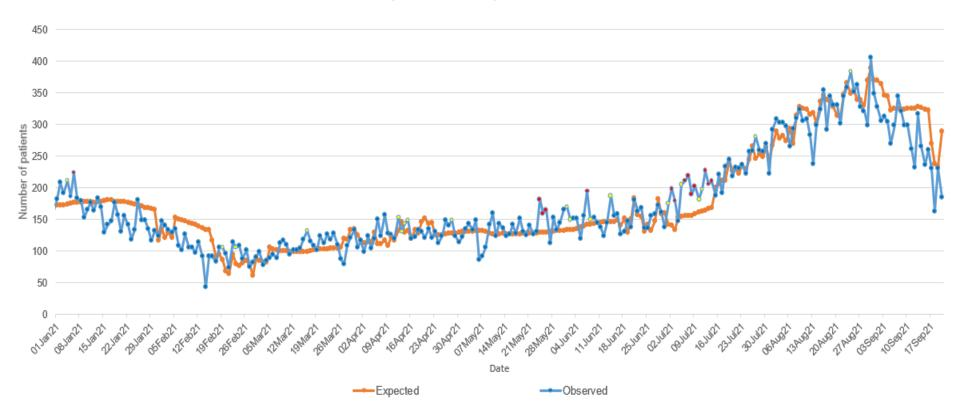
Interpretation: Data on Influenza-Like Illness (ILI) increased to 1.5% of outpatient visits exhibiting fever with cough or sore throat. The most current week's value of 1.5% was below Oklahoma's baseline ILI of 3.9%.

Note: Data current up to week ending August 28, 2021 (Week 34). ILI graph will be updated monthly between Week 21 through Week 39

Source: https://oklahoma.gov/content/dam/ok/en/health/health2/aem-documents/prevention-and-preparedness/acute-disease-service/disease-information/flu-view

COVID-19 RELATED EMERGENCY DEPARTMENT VISITS

Oklahoma State Syndromic Surveillance of COVID-19 related ED Visits January 01, 2021 – September 20, 2021



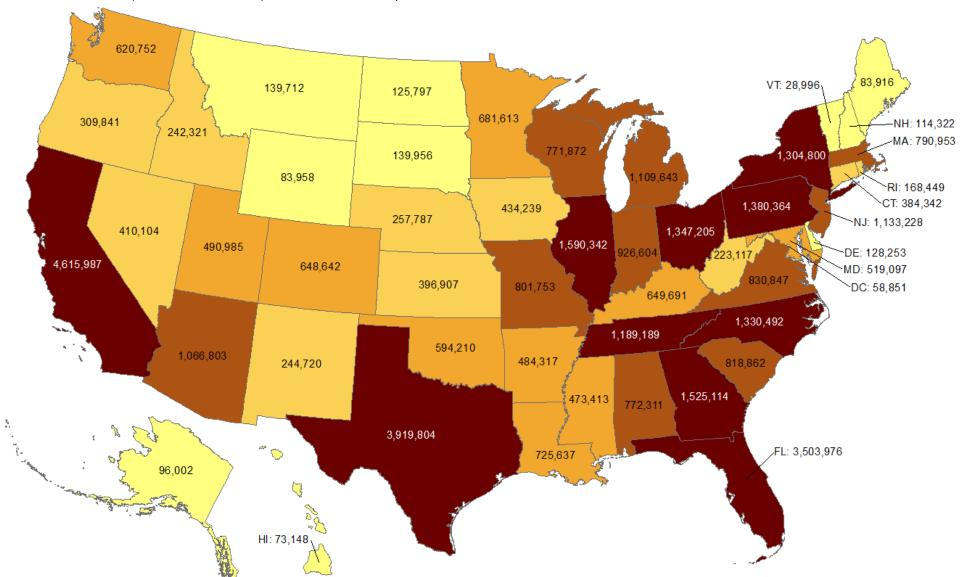
Interpretation: Data from syndromic surveillance shows that the number of COVID-19 related emergency department visits were within the expected range for the past 2 weeks as indicated by no red dots on the observed line.

.....

OKLAHOMA IN COMPARISON

Total number of reported COVID-19 cases

Oklahoma ranks 26 (out of all States and DC) in the total number of reported COVID-19 cases in the US.

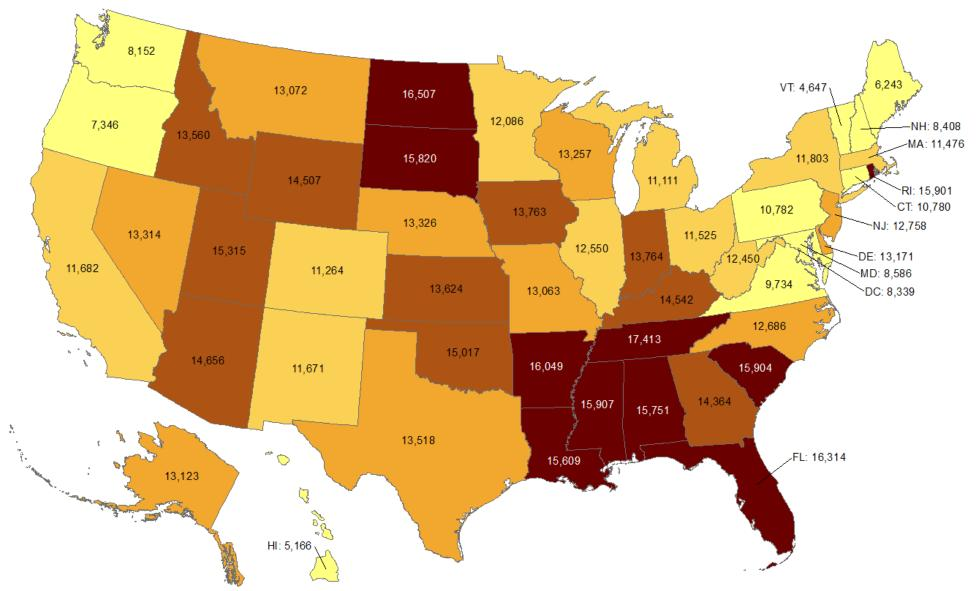


Data from CDC. Available at https://www.cdc.gov/covid-data-tracker/index.html Data as of September 20, 2021

NOTE: CDC numbers include both Confirmed and Probable cases.

Cumulative incidence of reported COVID-19 cases

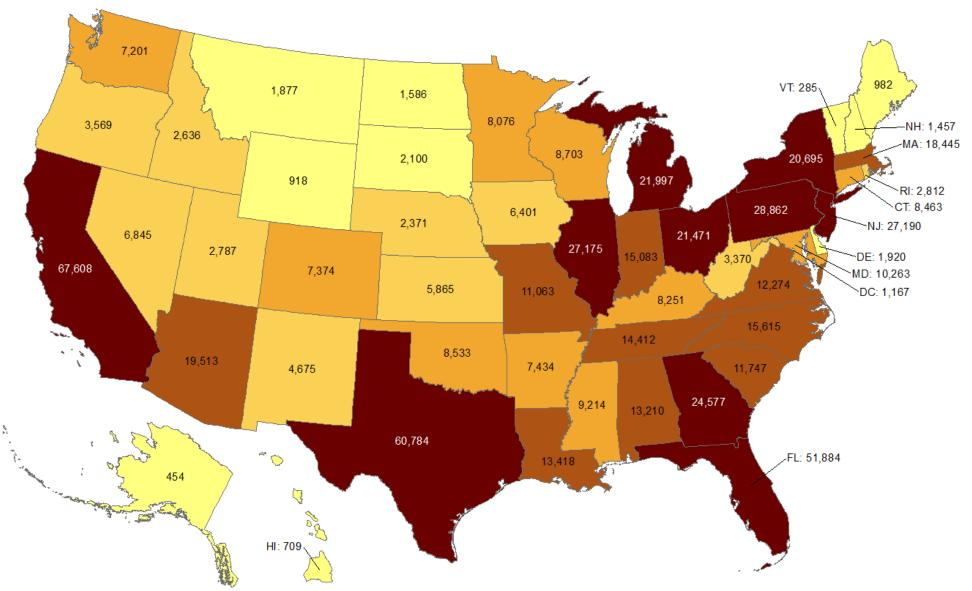
Oklahoma ranks 12 (out of all States and DC) in the cumulative incidence (per 100,000 persons) of reported COVID-19 cases in the US.



Data from CDC. Available at https://www.cdc.gov/covid-data-tracker/index.html
Data as of September 20, 2021

Total number of reported COVID-19 deaths

Oklahoma ranks **24** (out of all States and DC) in the total number of reported COVID-19 deaths in the US.

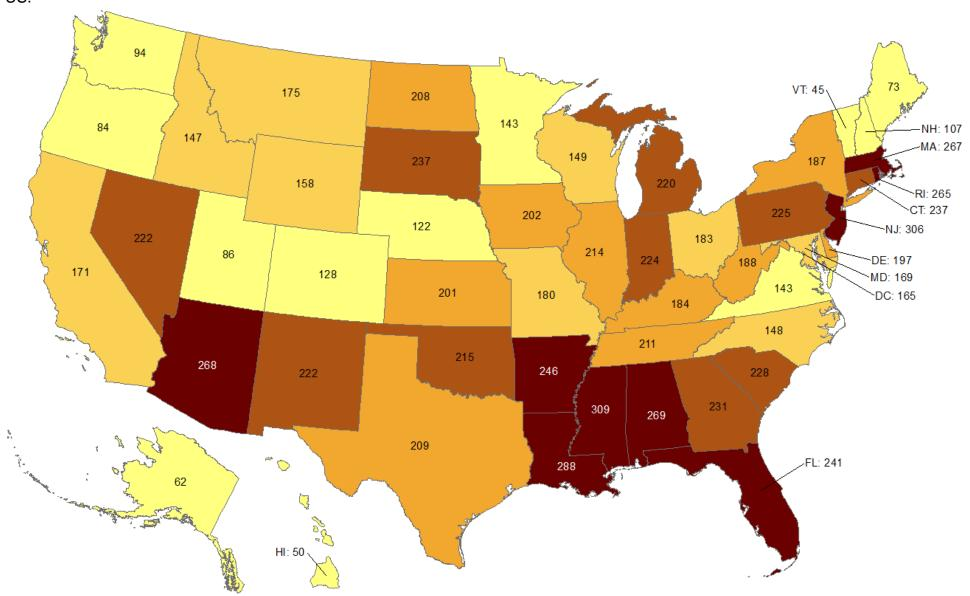


Data from CDC. Available at https://www.cdc.gov/covid-data-tracker/index.html Data as of September 20, 2021

NOTE: CDC numbers include both Confirmed and Probable cases.

Cumulative death rate of reported COVID-19 cases

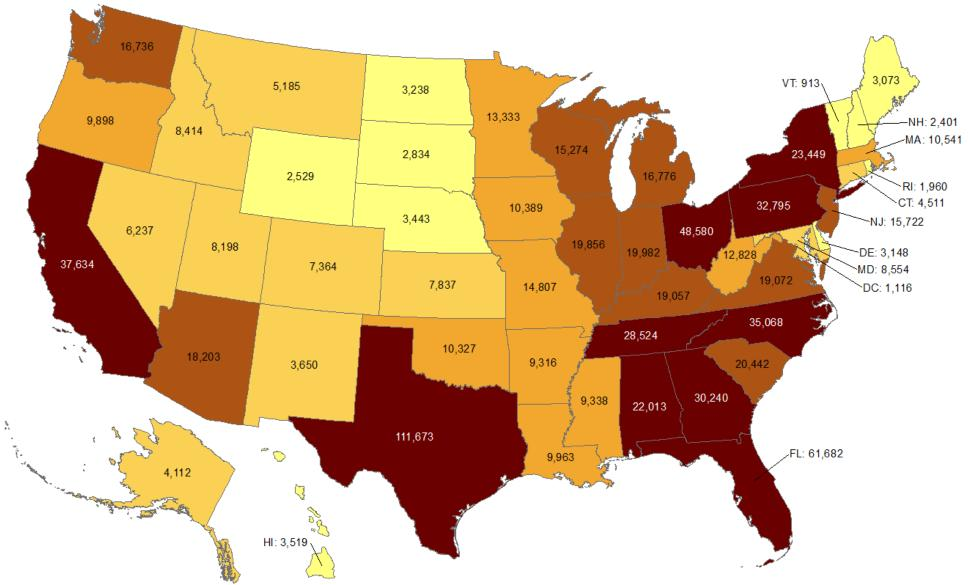
Oklahoma ranks 19 (out of all States and DC) in the cumulative death rate (per 100,000 persons) of reported COVID-19 cases in the US.



Data from CDC. Available at https://www.cdc.gov/covid-data-tracker/index.html Data as of September 20, 2021

Total number of reported COVID-19 cases in last 7 days

Oklahoma ranks **26** (out of all States and DC) in the total number of reported COVID-19 cases in the last 7 days.



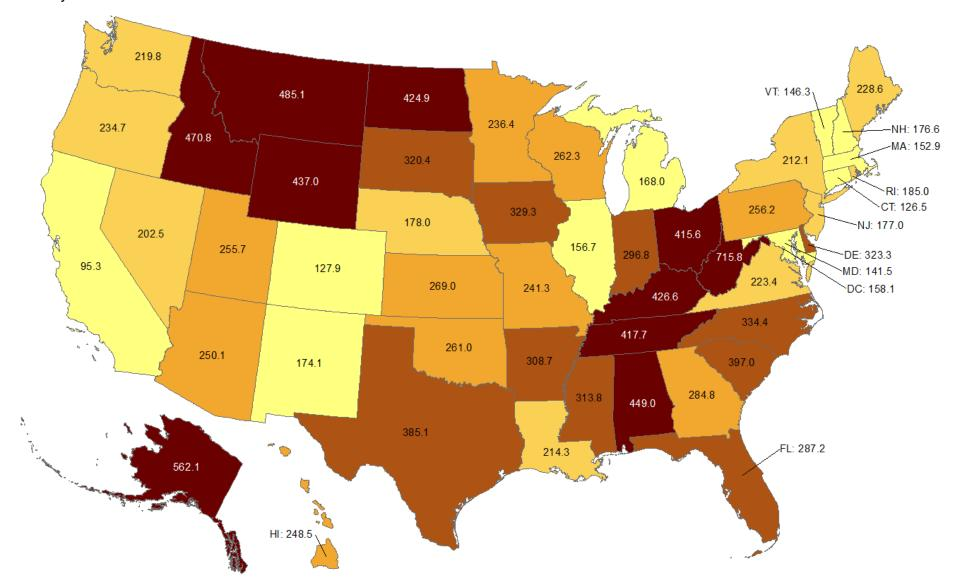
Data from CDC. Available at https://www.cdc.gov/covid-data-tracker/index.html

Data as of September 20, 2021

NOTE: CDC numbers include both Confirmed and Probable cases. Total new cases reported September 14, 2021 - September 20, 2021.

Cumulative incidence of reported COVID-19 cases in last 7 days

Oklahoma ranks **24** (out of all States and DC) in the cumulative incidence (per 100,000 persons) of reported COVID-19 cases in the last 7 days.

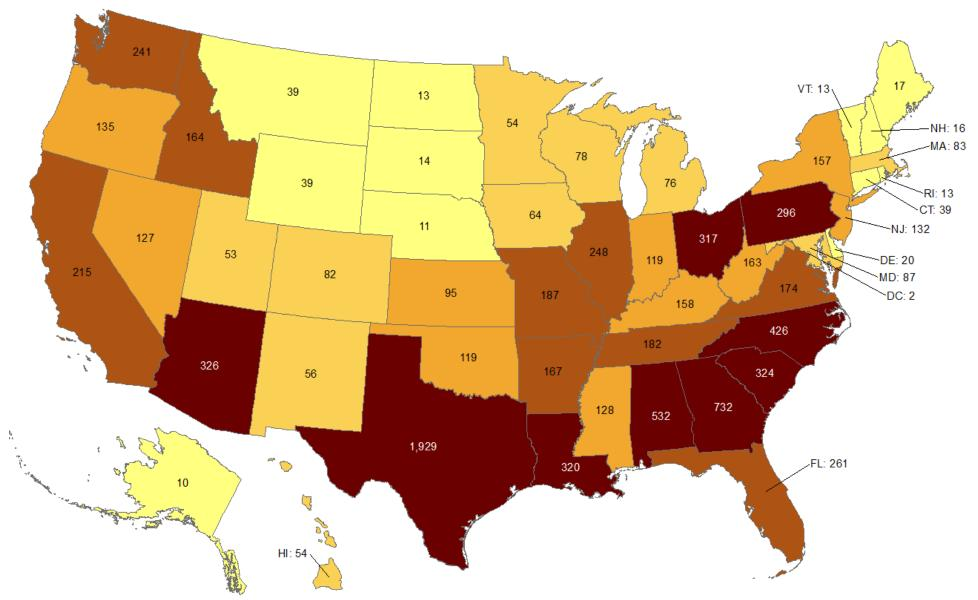


Data from CDC. Available at https://www.cdc.gov/covid-data-tracker/index.html Data as of September 20, 2021

NOTE: Totals per 100,000 people in the last 7 days are calculated as the 7-day moving average of new cases or deaths (September 20, 2021 + 6 preceding days divided by 7) per 100,000 people using the U.S. Census Bureau, 2019.

Total number of reported COVID-19 deaths in last 7 days

Oklahoma ranks 26 (out of all States and DC) in the total number of reported COVID-19 deaths in the last 7 days.



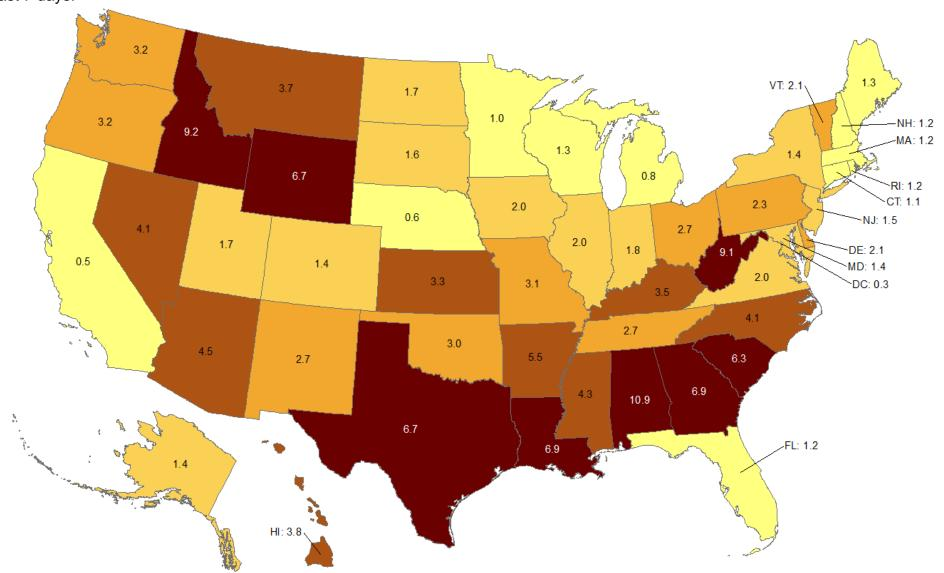
Data from CDC. Available at https://www.cdc.gov/covid-data-tracker/index.html

Data as of September 20, 2021

NOTE: CDC numbers include both Confirmed and Probable cases. Total new cases reported September 14, 2021 – September 20, 2021.

Cumulative death rate of reported COVID-19 cases in last 7 days

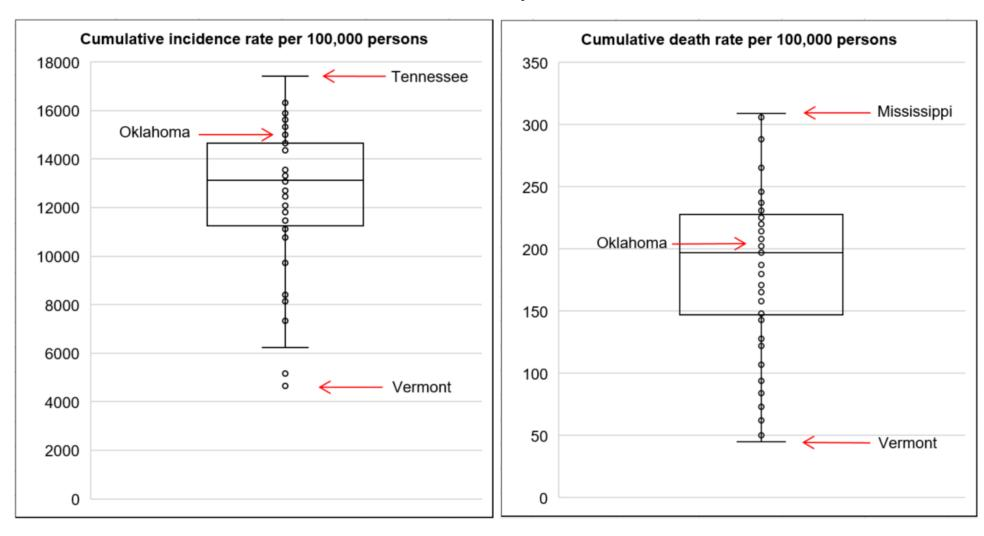
Oklahoma ranks **21** (out of all States and DC) in the cumulative death rate (per 100,000 persons) of reported COVID-19 cases in the last 7 days.



Data from CDC. Available at https://www.cdc.gov/covid-data-tracker/index.html Data as of September 20, 2021

NOTE: Totals per 100,000 people in the last 7 days are calculated as the 7-day moving average of new cases or deaths (September 20, 2021 + 6 preceding days divided by 7) per 100,000 people using the U.S. Census Bureau, 2019.

Cumulative incidence and cumulative death rate of reported COVID-19 cases



Interpretation: Oklahoma has cumulative incidence rate that is **above the 75**th **percentile** of the US and cumulative death rate that is between 50th and 75th percentile of the US.

Data from CDC. Available at https://www.cdc.gov/covid-data-tracker/index.html Data as of September 20, 2021

.....

OKLAHOMA EXCESS DEATH ANALYSIS

- + indicates observed count above threshold
- Predicted number of deaths from all causes
- upper bound threshold for excess deaths

Weekly number of deaths (from all causes)

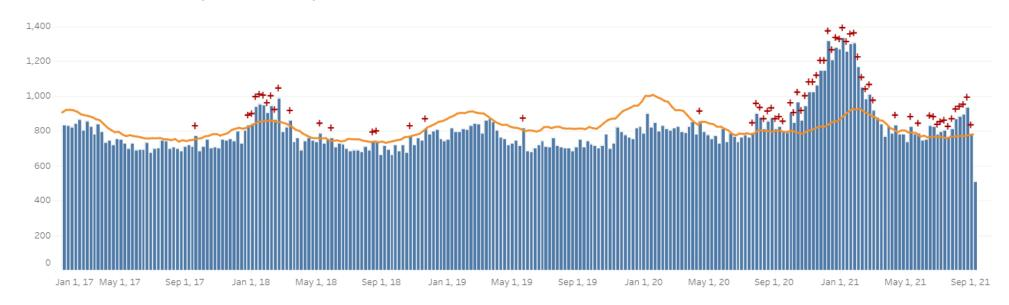


Figure notes: Contains data up to the week-ending date of September 4, 2021. Data in recent weeks are incomplete. Only 60% of the death records are submitted to NCHS within 10 days of the date of death, and completeness varies by jurisdiction.

Source: CDC, National Center for Health Statistics, https://www.cdc.gov/nchs/nvss/vsrr/covid19/excess_deaths.htm#dashboard, September 21, 2021 12PM

COVID-19 LTC OR NURSING HOME ASSOCIATED CASES BY COUNTY

Status as of 7:00 AM September 21, 2021

Data are preliminary and are subject to change as cases are processed.

County of Residence	Cases	Recovered**	Deaths
Adair	40	32	8
Alfalfa	12	12	0
Atoka	104	96	6
Beaver	24	21	3
Beckham	168	151	16
Blaine	54	51	3
Bryan	272	211	22
Caddo	176	153	22
Canadian	256	234	19
Carter	194	159	35
Cherokee	162	137	25
Choctaw	109	100	9
Cleveland	779	655	123
Coal	73	64	8
Comanche	259	228	30
Cotton	53	43	9
Craig	55	52	3
Creek	256	229	26
Custer	245	198	47

County of Residence	Cases	Recovered**	Deaths
Delaware	263	215	45
Dewey	19	18	1
Ellis	7	7	0
Garfield	330	280	35
Garvin	92	84	7
Grady	227	193	34
Grant	15	13	2
Greer	60	53	7
Harmon	57	56	1
Harper	3	2	1
Haskell	70	64	5
Hughes	39	36	1
Jackson	125	104	20
Jefferson	28	25	3
Johnston	35	29	6
Kay	237	210	27
Kingfisher	124	109	15
Kiowa	48	39	9
Latimer	48	41	6
Le Flore	265	246	17
Lincoln	146	121	24
Logan	180	159	20
Love	31	28	3

County of Residence	Cases	Recovered**	Deaths
Major	83	71	12
Marshall	34	33	1
Mayes	144	133	9
McClain	163	146	16
McCurtain	101	81	20
McIntosh	135	122	12
Murray	81	76	5
Muskogee	432	382	48
Noble	157	153	4
Nowata	84	81	1
Okfuskee	43	42	1
Oklahoma	1,984	1,705	270
Okmulgee	108	105	3
Osage	118	104	14
Ottawa	273	248	24
Pawnee	117	97	20
Payne	157	149	8
Pittsburg	332	296	36
Pontotoc	79	71	8
Pottawatomie	238	216	22
Pushmataha	71	66	5
Roger Mills	3	2	1
Rogers	520	427	84

County of Residence	Cases	Recovered**	Deaths
Seminole	167	157	9
Sequoyah	107	93	14
Stephens	271	248	19
Texas	72	62	10
Tillman	32	30	2
Tulsa	1,611	1,314	295
Wagoner	190	171	19
Washington	367	316	49
Washita	46	43	2
Woods	43	38	5
Woodward	63	55	7
Total	14,166	12,291	1,758

^{**} Recovered case: is not deceased and 14 days after symptom onset/specimen collection. Please note that the definition for recovered was changed starting May 4, 2021 due to incomplete data on hospitalizations which may result in an inaccurate estimation of the active cases.

COVID-19 LTC OR NURSING HOME ASSOCIATED CASES BY FACILITY

Status as of 7:00 AM September 21, 2021

Data are preliminary and are subject to change as cases are processed.

Facility	Cases	Recovered**	Deaths
Aberdeen Heights Assisted Living Community	15	12	3
Aberdeen Memory Care of Tulsa	6	2	4
Accel at Crystal Park	53	42	10
Ada Care Center	7	7	0
Adams PARC Post Acute Recovery Center	110	91	19
Albert Hall	7	7	0
Alcis Place	1	1	0
Ambassador Manor Nursing Center	37	27	10
Anadarko Nursing & Rehab	44	41	2
Angelwood Assisted Living and Memory Care	1	1	0
Antlers Manor	29	29	0
Arbor House Assisted Living Center - Norman	22	14	8
Arbor House Assisted Living Center of Mustang	37	30	7
Arbor House Assisted Living of Midwest City	4	3	1
Arbor House Reminisce	36	28	8
Arbor Village	12	11	1
Artesian Home	27	24	3
Ash Street Place	6	6	0
Ashbrook Village	5	5	0
Aspen Health and Rehab	15	15	0

Facility	Cases	Recovered**	Deaths
Atoka Manor	93	85	6
Autumn Leaves of Edmond	34	30	4
Autumn Leaves of Southwest Oklahoma City	3	2	1
Autumn Leaves of Tulsa	6	5	1
Avondale Cottage of Pryor	1	1	0
Avonlea Cottage of Seminole	21	20	1
Avonlea Cottage of Shawnee, LLC	10	10	0
Ayers Nursing Home	19	12	7
Ballard Nursing Center	27	22	5
Baptist Village of Hugo	61	57	4
Baptist Village of Oklahoma City	64	59	5
Baptist Village of Owasso	57	46	11
Baptist Village of Owasso AL	26	25	1
Barnsdall Nursing Home	14	13	1
Bartlesville Assisted Living	34	34	0
Bartlesville Health and Rehabilitation Community	109	86	22
Beacon Ridge	14	13	0
Beadles Nursing Home	34	29	5
Beare Manor	32	23	9
Beaver County Nursing Home	23	20	3
Beehive Homes of Broken Arrow	1	1	0
Beehive Homes of Glenpool	2	2	0
Belfair of McAlester	12	10	2

Facility	Cases	Recovered**	Deaths
Belfair of Shawnee	4	3	0
Bell Avenue Nursing Center	44	40	4
Bellarose Senior Living	8	5	3
Bellevue Health and Rehabilitation	107	85	21
Betty Ann Nursing Center	30	27	2
Beverly Place	1	1	0
Billings Fairchild Center, Inc	132	130	2
Binger Nursing and Rehabilitation	63	51	12
Blue Ridge Place	1	1	0
Blue River Healthcare, Inc	26	21	5
Boyce Manor Nursing Home	14	13	1
Bradford Village Healthcare Center: Nursing Home	23	19	4
Brentwood Extended Care & Rehab	24	22	2
Broadway Living Center	7	5	1
Broadway Manor Nursing Home	49	41	8
Broken Arrow Assisted Living	7	5	2
Broken Arrow Nursing Home, Inc.	37	31	6
Broken Bow Nursing Home	57	45	12
Brookdale Ada	5	5	0
Brookdale Bartlesville North	23	19	4
Brookdale Bartlesville South	16	14	2
Brookdale Broken Arrow	13	11	2
Brookdale Cedar Ridge	17	15	2

Facility	Cases	Recovered**	Deaths
Brookdale Chickasha	23	17	6
Brookdale Claremore	7	6	1
Brookdale Durant	27	25	2
Brookdale Edmond Danforth	20	16	4
Brookdale Edmond Santa Fe	6	6	0
Brookdale Enid	4	4	0
Brookdale Muskogee	23	17	6
Brookdale Norman	1	1	0
Brookdale Owasso	2	2	0
Brookdale Shawnee	1	0	1
Brookdale Stillwater	5	4	1
Brookdale Tulsa 71st and Sheridan	67	53	14
Brookdale Tulsa Midtown	11	8	3
Brookdale Tulsa South	8	7	1
Brookdale Village	3	2	1
Brookdale Weatherford	14	12	2
Brookridge Retirement Community	8	8	0
Brookside Nursing Center	7	7	0
Brookwood Skilled Nursing and Therapy	11	8	3
Burford Manor	17	16	1
Calera Manor, LLC	38	20	2
Callaway Nursing Home	14	14	0
Canoe Brook Ardmore	5	5	0

Facility	Cases	Recovered**	Deaths
Capitol Hill Skilled Nursing and Therapy	48	41	7
Carnegie Nursing Home, Inc.	39	33	6
Cedar Creek Nursing Center	80	75	5
Cedar Crest Manor	28	28	0
Cedarcrest Care Center	53	44	9
Center of Family Love	17	17	0
Chandler Therapy & Living Center, LLC	60	51	9
Checotah Nursing Center	8	6	2
Cherokee County Nursing Center	65	56	9
Chickasha Nursing Center, Inc	13	9	4
Chisholm Trail Assisted Living	20	19	1
Choctaw Nation Nursing Home	37	32	5
Cimarron Nursing Center	23	19	4
Cimarron Pointe Care Center	27	24	3
Claremore Skilled Nursing and Therapy	22	13	3
Cleveland Manor Nursing & Rehab	68	58	10
Clinton Therapy & Living Center	6	6	0
Colonial Manor II	60	59	1
Colonial Manor Nursing Home	25	21	4
Colonial Park Manor, LLC	6	6	0
Colonial Terrace Care Center	28	28	0
Community Health Care of Gore	12	12	0
Community Health Center	11	9	2

Facility	Cases	Recovered**	Deaths
Copp's Residential Care, Inc	3	3	0
Cordell Christian	12	11	0
Corn Heritage Village and Rehab	27	26	1
Corn Heritage Village and Rehab of Weatherford	65	54	11
Cottonwood Creek Skilled Nursing & Therapy	35	29	6
Country Club Care	92	86	5
Country Club at Woodland Hills	8	8	0
Country Lane	4	4	0
Country Place	1	1	0
Countryside Estates	18	15	2
Countrywood Assisted Living and Memory Care	12	8	4
Covenant Living at Inverness	30	27	3
Covenant Living of Bixby	6	6	0
Coweta Manor Nursing Home	75	63	12
Creek Place	3	3	0
Creekside Village	14	13	1
Cross Place	1	1	0
Cross Timbers Nursing and Rehabilitation	59	56	3
Crossroads Residential Care	16	14	2
Crystal Place, LLC	1	1	0
Dogwood Creek Retirement Center	8	8	0
Dorset Place - Assisted Living	1	1	0
Dr W F & Mada Dunaway Manor	41	36	5

Facility	Cases	Recovered**	Deaths
Drumright Nursing Home	46	44	2
Duncan Assisted Living	19	18	1
Duncan Community Residence	1	1	0
EastOK Cottage 1	3	2	0
Eastgate Village Retirement Center	105	96	8
Eastwood Manor	95	90	5
Eden Care - The Greens	1	1	0
Edith Kassanavoid Gordon Assisted Living Center	2	2	0
Edmond Healthcare Center	53	37	9
Edna Lee's Residential Care	1	1	0
El Reno Post-Acute Rehabilitation Center	12	10	2
Elk City Nursing Center	60	51	8
Elk Crossing	41	33	7
Elkwood Assisted Living and Memory Care	25	22	3
Elmbrook Home	17	15	2
Elmwood Manor Nursing Home	14	14	0
Emerald Care Center Claremore	124	108	16
Emerald Care Center Midwest	72	65	7
Emerald Care Center Southwest LLC	59	57	2
Emerald Care Center Tulsa	39	32	7
Emerald Square Assisted Living Community	3	3	0
English Village Manor	52	40	11
Enid Senior Care	18	16	2

Facility	Cases	Recovered**	Deaths
Epworth Villa Health Services	31	29	2
Eufaula Manor Nursing and Rehabilitation Center	81	73	7
Fairfax Manor	31	26	5
Fairmont Skilled Nursing and Therapy	78	71	7
Fairview Fellowship Home for Senior Citizens, Inc	92	82	10
Family Care Center of Fairland	2	2	0
Family Care Center of Kingston	20	19	1
Faye's Place	7	7	0
Featherstone Assisted Living Community of Ada	4	4	0
Featherstone Assisted Living Community of Durant	5	5	0
Featherstone Assisted Living Community of Moore	38	33	5
First Shamrock Care Center	5	5	0
Forest Hills Care and Rehabilitation Center	32	26	6
Forrest Manor Nursing Center	53	48	4
Fort Gibson Nursing Home	21	17	4
Fountain View Manor, Inc	11	10	1
FountainBrook Assisted Living and Memory Support	12	12	0
Four Seasons Rehabilitation & Care	43	41	1
Franciscan Villa	129	106	22
Garland Road Nursing and Rehab Center	13	11	2
Gatesway Foundation, Inc	3	3	0
Glade Avenue Assisted Living	5	5	0
Glade Avenue South	6	3	3

Facility	Cases	Recovered**	Deaths
Glenhaven Retirement Village	77	69	8
Glenwood Healthcare	25	16	9
Go Ye Village Continuum of Care Retirement Community	9	4	5
Golden Age Nursing Home of Guthrie, LLC	87	68	19
Golden Oaks Village	47	35	11
Grace Living Center - Buffalo	1	0	1
Grace Living Center - Clinton	19	16	3
Grace Living Center - Jenks	41	32	9
Grace Living Center - Norman	88	71	17
Grace Living Center - Stillwater	16	15	1
Grace Living Center - Tahlequah East Shawnee	5	2	2
Gracewood Health and Rehab	45	37	8
Gran Grans Place	1	1	0
Grand Lake Villa	37	27	9
Grandwood Assisted Living, LC	41	34	6
Green Country Care Center	103	91	12
Green Country Village Assisted Living Center	6	6	0
Green Tree at Sand Springs	29	23	6
Greenbrier Nursing Home	48	45	3
Greenbrier Village Residential Living, LLC	15	14	0
Gregston Nursing Home, Inc.	13	12	1
Grove Nursing Center	96	77	19
Harborchase of Oklahoma City	1	1	0

Facility	Cases	Recovered**	Deaths
Harrah Nursing Center	48	42	6
Haskell Care Center	8	8	0
Haskell County Nursing Center, Inc	67	62	5
Hays House	37	37	0
Heartsworth Center for Nursing and Rehabilitation	49	46	3
Heartsworth House Assisted Living	1	1	0
Heatheridge Residential Care Center	22	16	6
Heavener Nursing & Rehab	55	47	8
Hennessey Nursing & Rehab	79	72	7
Henryetta Community Skilled Healthcare & Rehab	10	9	1
Hensley Nursing & Rehab	36	31	5
Heritage Assisted Living	7	7	0
Heritage Community	32	27	5
Heritage Grove at Tahlequah	3	3	0
Heritage Hills Living & Rehabilitation Center	70	67	3
Heritage Manor	30	29	1
Heritage Park	7	4	3
Heritage Point of Oklahoma City	2	2	0
Heritage Point of Tulsa	7	7	0
Heritage Skilled Nursing & Therapy	7	7	0
Heritage Villa Nursing Center	21	17	4
Heritage Village Nursing Home	15	14	0
Heritage at Brandon Place Health and Rehabilitation	57	51	6

Facility	Cases	Recovered**	Deaths
High Cedar Residential Care	1	1	0
Higher Call Nursing Center	38	31	7
Highland Park Health Care	10	9	1
Hill Nursing Home, Inc	16	15	1
Hillcrest Manor Nursing Center	7	2	5
Hillcrest Nursing Center	21	20	1
Hobart Nursing & Rehab	24	21	3
Holiday Heights Nursing Home	13	11	2
Home of Hope Elmwood House	1	1	0
Home of Hope Scraper House	1	1	0
Homestead Residential Care	2	2	0
Homestead of Bethany, LLC	9	8	1
Homestead of Hugo	45	40	5
Homestead of Owasso	15	15	0
Ignite Medical Resort Norman, LLC	46	37	9
Ignite Medical Resort OKC	110	95	14
Iris Memory Care of Edmond	10	7	3
Jacquelyn House	2	2	0
Jan Frances Care Center	14	12	2
John H. Johnson Care Suites	10	10	0
Kenwood Manor	23	22	1
Kingwood Skilled Nursing and Therapy	29	26	3
Lake Country Nursing Center	30	27	3

Facility	Cases	Recovered**	Deaths
Lake Drive Care and Rehabilitation Center	41	41	0
Lakeland Manor, Inc	14	11	3
Lakeview Nursing & Rehab	26	24	2
Landmark of Midwest City Rehabilitation and Nursing	43	37	6
Lane Nursing & Ventilator Care	3	3	0
Latimer Nursing Home	26	21	4
Legacy Village of Stillwater	16	16	0
Legend at 71st St	16	13	3
Legend at Council Road	7	7	0
Legend at Mingo Road	4	4	0
Legend at Rivendell	61	48	13
Leisure Village Health Care Center	51	39	12
Lexington Nursing Home	15	13	2
Liberty Place	2	2	0
Lindsay Nursing & Rehab	34	31	3
Linwood Village Nursing & Retirement Apts	16	16	0
Lyndale at Edmond	2	2	0
Magnolia Creek Skilled Nursing and Therapy	43	34	9
Mangum Skilled Nursing and Therapy	62	56	6
Maple Lawn Nursing and Rehabilitation	20	16	4
Maplewood Care Center	37	32	5
Marlow Nursing & Rehab	16	15	1
McAlester Nursing & Rehab	51	47	4

Facility	Cases	Recovered**	Deaths
McCall's Chapel School, Inc #11	2	2	0
McCall's Chapel School, Inc #13	1	1	0
McCall's Chapel School, Inc #4	1	1	0
McCall's Chapel School, Inc #7	1	1	0
McCall's Chapel School, Inc #8	1	1	0
McCall's Chapel School, Inc #9	1	1	0
McLoud Nursing Center	8	8	0
McMahon-Tomlinson Nursing Center	46	42	4
Meadow Brook Residential Care	29	29	0
Meadowbrook Nursing Center	42	39	3
Meadowlake Estates	85	68	17
Meadowlakes Retirement Village	1	1	0
Medical Park West Rehabilitation	9	7	2
Medicallodges Dewey	6	6	0
Meeker Nursing Center	51	36	15
Memorial Heights Nursing Center	27	20	7
Memorial Nursing Center	27	26	1
Memory Care Center at Emerald	13	12	1
Meridian Nursing Home	16	15	1
Miami Nursing Center, LLC	87	80	7
Mid-Del Skilled Nursing and Therapy	25	24	1
Miller's Residential Care, LLC	2	2	0
Mitchell Manor	84	79	5

Facility	Cases	Recovered**	Deaths
Monroe Manor	17	12	5
Montereau, Inc Assisted Living	25	20	5
Montereau, Inc LTC/SNF	9	9	0
Montevista Rehabilitation and Skilled Care	22	19	3
Mooreland Heritage Manor	26	24	2
Muscogee (Creek) Nation Skilled Nursing Facility	1	1	0
Muskogee Nursing Center	20	19	1
New Hope Retirement & Care Center	4	4	0
Noble Health Care Center	81	76	5
North County Assisted Living	6	5	1
North County Center for Nursing and Rehabilitation	36	32	4
North Winds Living Center	2	2	0
Northhaven Place	10	9	1
Northwest Nursing Center	3	3	0
Nowata Nursing Center	6	4	1
Oak Hills Living Center	20	19	1
Oakridge Home	14	11	2
Oakridge Nursing Center	62	53	7
Okemah Care Center	27	25	2
Oklahoma Methodist Manor AL	5	4	1
Oklahoma Methodist Manor NH	36	33	3
Oklahoma Veterans Center, Ardmore Division	35	22	13
Oklahoma Veterans Center, Claremore Division	317	265	50

Facility	Cases	Recovered**	Deaths
Oklahoma Veterans Center, Clinton Division	157	124	33
Oklahoma Veterans Center, Lawton-Ft. Sill Division	45	37	7
Oklahoma Veterans Center, Norman Division	96	69	27
Oklahoma Veterans Center, Sulfur Division	50	49	1
Oklahoma Veterans Center, Talihina Division	33	29	4
Okmulgee Terrace	3	3	0
Osage Nursing Home, LLC	32	29	1
Oxford Glen at Owasso	25	20	5
Parkhill North Nursing Home	23	21	2
Parkland Manor	1	1	0
Parkview Pointe Senior Living	1	1	0
Pauls Valley Care Center	2	1	0
Perry Green Valley Nursing Center, LLC	29	27	2
Pleasant Valley Health Care Center	80	76	4
Pocola Health & Rehab	62	56	4
Ponca City Nursing and Rehabilitation	69	61	8
Prairie House Assisted Living & Memory Care	8	5	3
Prairie Pointe at Stroud	11	11	0
Primrose Retirement Community of Shawnee	12	12	0
Primrose Retirement Community of Stillwater	3	3	0
Providence House	8	8	0
Providence Place	1	1	0
Purcell Care Center, LLC	43	36	7

Facility	Cases	Recovered**	Deaths
Quail Creek Senior Living	23	19	4
Quail Ridge Living Center, Inc (Colcord, OK)	37	35	2
Quail Ridge Senior Living	27	21	6
Quinton Manor Nursing Home	10	10	0
RT 66 Residential Care Home, LLC	7	7	0
Rainbow Health Care Community: Nursing Home	84	75	9
Rainbow Terrace Care Center	1	0	0
Rambling Oaks (Norman)	29	26	3
Rambling Oaks Courtyard Assisted Living & Memory Care	9	9	0
Ranch Terrace Nursing Home	22	19	3
Ranchwood Nursing Center	37	35	2
Reliant Living Center	19	18	1
Reliant Living Center of Del City	3	3	0
River Oaks Skilled Nursing	50	43	7
Riverside Health Services LLC	18	18	0
Robert M Greer Center	1	1	0
Rolling Hills Care Center	27	16	11
Ruth Wilson Hurley Manor	75	66	8
Saint Simeons Episcopal Home	31	28	3
Sand Plum Assisted Living Community	12	11	1
Sand Springs Nursing and Rehabilitation	10	10	0
Seiling Nursing Center	7	5	2
Seminole Care and Rehabilitation Center	89	83	6

Facility	Cases	Recovered**	Deaths
Seminole Pioneer Nursing Home	21	21	0
Seminole Place	2	2	0
Senior Star The Brook	3	3	0
Senior Suites Healthcare	17	14	3
Senior Village	12	10	2
Sequoyah East Nursing Center, LLC	17	16	1
Sequoyah Manor	55	44	11
Sequoyah Pointe Living Center	26	22	4
Shady Rest Care Center	34	31	3
Shanoan Springs Nursing and Rehabilitation	62	55	7
Share Medical Center	7	7	0
Shattuck Nursing Center	5	5	0
Shawn Manor Nursing Home	2	2	0
Shawnee Care Center	38	31	7
Shawnee Colonial Estates Nursing Home	73	63	10
Sherwood Manor Nursing Home	18	13	5
Shiloh Manor	14	14	0
Sienna Extended Care & Rehab	40	37	3
Skiatook Nursing Home	47	41	6
Skyview Nursing Center	9	8	1
Sommerset Neighborhood	23	22	1
South Park East	46	42	4
South Pointe Rehabilitation and Care Center	194	166	28

Facility	Cases	Recovered**	Deaths
Southbrook Healthcare, Inc.	36	30	6
Southern Hills Rehabilitation Center	89	76	12
Southern Oaks Care Center	55	44	11
Southern Plaza Assisted Living and Memory Care	30	28	2
Southern Pointe Living Center	49	41	8
Southridge Place	1	1	0
Spanish Cove Housing Authority	21	19	0
Spiro Nursing Home, Inc.	54	52	1
St. Ann's Skilled Nursing and Therapy	88	60	28
St. Katharine Drexel Retirement Center	10	10	0
Stilwell Nursing Home, LLC	33	25	8
Stonecreek Assisted Living and Memory Care	6	4	2
Storey Oaks	48	43	5
Stroud Health Care Center South	8	8	0
Summers Healthcare, LLC	30	29	1
Sunset Estates of Purcell	85	79	6
Tamarack Retirement Center	18	16	2
Teal Creek Assisted Living & Memory Care	6	6	0
Tealridge Assisted Living	12	12	0
Temple Manor Nursing Home	46	38	7
Ten Oaks Place	12	8	4
The Arbors Assisted Living Center	10	9	0
The Brentwood Senior Living	22	20	2

Facility	Cases	Recovered**	Deaths
The Chateau	10	8	2
The Commons	124	102	10
The Commons - AL	3	3	0
The Cottage Extended Care	31	23	8
The Courtyards at Claremore Assisted Living	7	5	2
The Courtyards at Magnolia Creek	9	9	0
The Fountains at Canterbury Health Center	37	31	6
The Gardens	20	16	4
The Gardens at Rivermont	3	3	0
The Golden Rule Home	58	55	3
The Grand at Bethany Skilled Nursing and Therapy	8	8	0
The Health Center at Concordia	33	29	3
The Health Center at Concordia ALC	8	8	0
The Heaven House Elmwood	1	1	0
The Highlands at Owasso	38	28	10
The King's Daughters & Sons Nursing Home	65	43	2
The Lakes	12	11	1
The Legend at Jefferson's Garden	2	2	0
The Linden at Stonehaven Square	17	9	8
The Living Centre	36	29	7
The Lodge at Brookline	15	13	2
The Mansion at Waterford	21	17	4
The Neighborhoods at Baptist Village of Ada	7	7	0

Facility	Cases	Recovered**	Deaths
The Neighborhoods at Baptist Village of Elk City	10	10	0
The Neighborhoods at Baptist Village of Okmulgee	1	1	0
The Nova Center	1	1	0
The Oaks Healthcare Center	32	30	2
The Parke Assisted Living	17	15	2
The Regency Skilled Nursing and Therapy	25	23	2
The Renaissance of Stillwater - Assisted Living	5	5	0
The Springs Skilled Nursing and Therapy	49	40	9
The Timbers Skilled Nursing and Therapy	69	57	12
The Veraden	9	9	0
The Villages at Southern Hills	86	66	20
The Willows	1	1	0
The Wilshire Skilled Nursing and Therapy	5	5	0
The Wolfe Living Center at Summit Ridge	17	16	1
Tidwell Living Center	1	1	0
Timberwood Assisted Living & Memory Care	1	1	0
Touchmark at Coffee Creek	26	25	1
Town Village Assisted Living	2	2	0
Town of Vici Nursing Home	19	17	1
Tulsa Assisted Living and Memory Care	4	3	1
Tulsa Nursing Center	34	31	3
Tuscany Village Nursing Center	26	24	2
Tuttle Care Center	30	28	2

Facility	Cases	Recovered**	Deaths
University Park Skilled Nursing & Therapy	66	60	6
University Village	79	65	14
Van Buren House Assisted Living	2	2	0
Via Christi Village Ponca City	104	98	6
Vian Nursing & Rehab, LLC	22	20	2
Victorian Estates	8	7	1
Village Health Care Center	14	12	1
Village Lodge of Ardmore Village	11	10	1
Village at Oakwood	8	7	1
Village on the Park	40	32	8
Villagio of Oklahoma City	1	0	1
Wagoner Health & Rehab	44	41	3
Wagoner Health & Rehab Res Care	11	11	0
Walnut Grove Living Center	70	57	13
Warr Acres Nursing Center	20	19	1
Washita Valley Living Center	35	32	3
Weatherwood Assisted Living and Memory Care	10	10	0
Wellington Parke, LLC	4	4	0
West Wind Assisted Living	25	23	2
Westbrook Gardens	6	5	1
Westbrook Healthcare, Inc	19	17	2
Westhaven Nursing Home	81	78	3
Westview Cottages	35	35	0

Facility	Cases	Recovered**	Deaths
Wewoka Healthcare Center	13	13	0
Whispering Oaks	3	3	0
Wildewood Skilled Nursing and Therapy	6	5	1
Wildwood Care Center, Inc	37	34	3
Wilkins Health and Rehabilitation Community	26	24	0
Willow Creek Health Care	20	19	0
Willow Haven Nursing Home	33	27	6
Willow Park Health Care Center	72	62	10
Willow Place	5	5	0
Willowood at Mustang Assisted Living and Memory Care	7	7	0
Wilson Nursing Center	48	40	8
Windridge Nursing and Rehabilitation Center	32	28	4
Windsor Hills Nursing Center	7	6	1
Woodland Park Home, Inc	6	5	1
Woodlands Skilled Nursing & Therapy	3	3	0
Woodview Home, Inc.	21	21	0
Woodward Skilled Nursing and Therapy	33	29	4
York Manor Nursing Home	43	41	2
Zarrow Pointe	20	17	3
Total	14,166	12,291	1,758

^{**} Recovered case: is not deceased and 14 days after symptom onset/specimen collection. Please note that the definition for recovered was changed starting May 4, 2021 due to incomplete data on hospitalizations which may result in an inaccurate estimation of the active cases.

ACKNOWLEDGEMENT

The weekly report is made by possi	ble through the efforts of county	and city public nealth and nealth	care professionals.

NOTES

Every effort is made to ensure accuracy and the data is up-to-date for the time period reported. For daily updates on COVID-19, please visit https://coronavirus.health.ok.gov/

DISCLAIMER

The purpose of publishing aggregated statistical COVID-19 data through the OSDH Dashboard, the Executive Order Report, and the Weekly Epidemiology and Surveillance Report is to support the needs of the general public in receiving important and necessary information regarding the state of the health and safety of the citizens of Oklahoma. These resources may be used only for statistical purposes and may not be used in any way that would determine the identity of any reported cases.