#### **OKLAHOMA COVID-19 WEEKLY REPORT**

Weekly Epidemiology and Surveillance Report April 18 – April 24, 2021



PURPOSE To provide up-to-date weekly epidemiological data on COVID-19 in Oklahoma.

#### **SNAPSHOT**

	April 18 – 24	Change <sup>1</sup>	Total
Cases	1,630	-13.9%	447,279
Recovered cases <sup>2</sup>	1,284	-27.9%	430,095
Deaths <sup>3</sup>	72	N/A	6,788

<u>CASES</u>		DEA	THS
Persons aged 50 and over	Females	Persons aged 50 and over	Males
34%	53%	96%	56%
of <u>cases</u>	of <u>cases</u>	of <u>deaths</u>	of <u>deaths</u>

#### **KEY POINTS**

- **1,630** cases were reported in the past week 13.9% decrease from the week before (April 11-17)
- 72 deaths were reported in the past week
- 25,877 (5.8%) cases have been hospitalized
- 3,983,139 specimens have been tested in total
- 2,202,315 vaccine doses have been administered in total

- The average age of cases was **40** years and average age of individuals who died was **75** years
- The youngest case was less than a year old and the oldest case was 100+ years
- The youngest individual to die from COVID-19 was less than 15 years and the oldest was 100+ years

<sup>1.</sup> Change from the week of April 11-17, 2021.

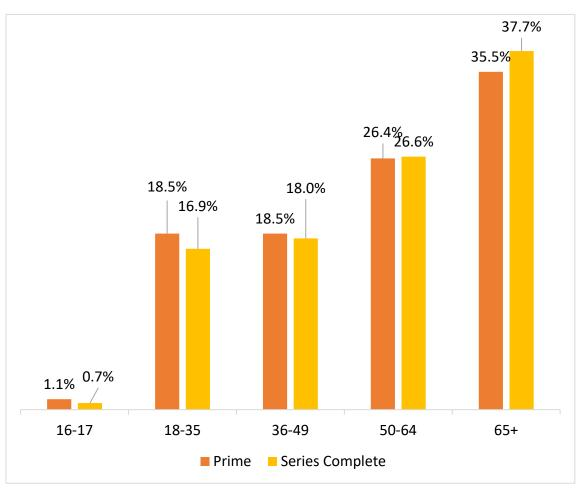
<sup>2.</sup> Currently not hospitalized or deceased and 14 days after onset/report.

<sup>3.</sup> Death count reported for the week April 11-17 included deaths identified through reconciliation efforts that have been undertaken to address the discrepancy in deaths reported in the state disease investigation system and those reported through Vital Records over the past year.

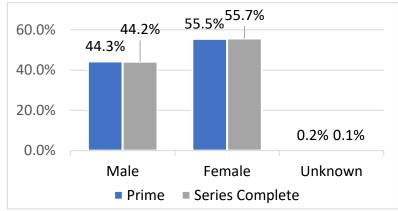
#### **COVID- 19 VACCINE DATA BY TOTAL AND KEY METRICS**

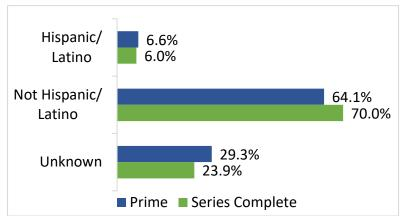
	April 20- April 26	Total Number
Doses Administered	97,852	2,202,315
- Prime	26,671	1,216,951
- Boost	71,181	985,364

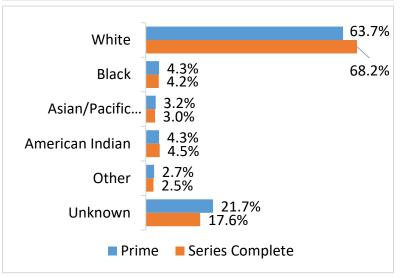
Doses administered amount does not include doses administered by federal entities in Oklahoma.



Source: COVID-19 Vaccination Reporting Specification Dataset Oklahoma State Immunization Information System (OSIIS). Data reflect information entered as of 11:59PM 4/26/2021





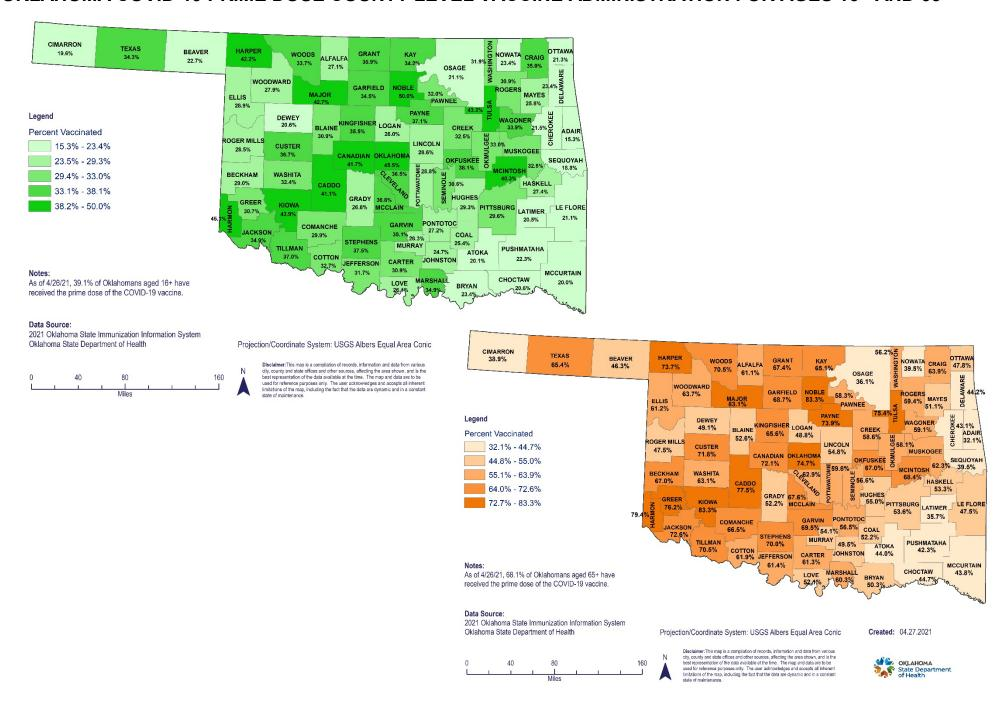


#### **COVID- 19 VACCINE DATA**

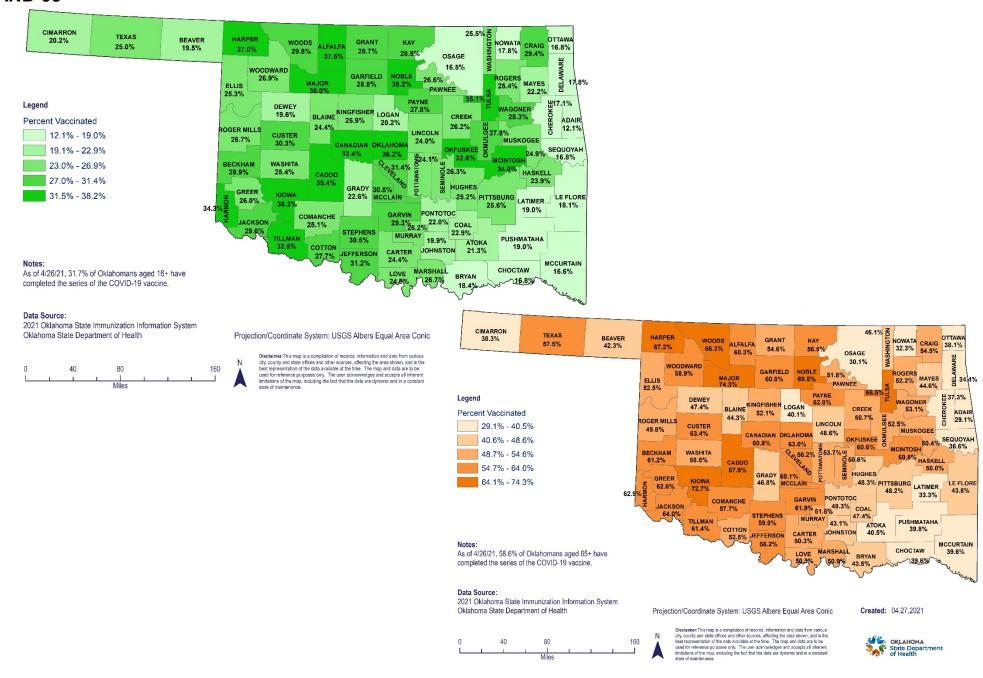
Demographic Summary	Total Population ≥16 years of age	People who received Prime Dose	People who have Completed the Series
Oklahoma	3,110,214	1,216,951 (39.1%)	985,364 (31.7%)
Gender			
Male	1,528,522 (49.1%)	538,606 (35.3%)	435,859 (28.5%)
Female	1,582,692 (50.9%)	675,933 (42.7%)	548,111 (34.6%)
Unknown	-	2,412	1,394
Age Group			
16-17	105,481 (3.4%)	13,412 (12.7%)	7,283 (6.9%)
18-35	976,999 (31.4%)	224,763 (23.0%)	166,787 (17.1%)
36-49	675,766 (21.7%)	224,809 (33.3%)	177,429 (26.3%)
50-64	716,836 (23%)	321,440 (44.8%)	261,884 (36.5%)
65+	635,132 (20.4%)	432,478 (68.1%)	371,970 (58.6%)
Race			
White	2,366,465 (76.1%)	775,486 (32.8%)	671,557 (28.4%)
Black	236,099 (7.6%)	52,455 (22.2%)	41,846 (17.7%)
Asian/PI	82,291 (2.6%)	39,235 (47.7%)	29,793 (36.2%)
American Indian	281,001 (8.7%)	51,754 (19.1%)	44,033 (16.2%)
Other	154,358 (5%)	33,402 (21.6%)	24,377 (15.8%)
Unknown	-	264,619	173,758
Ethnicity			
Hispanic	286,504 (9.2%)	80,179 (28.0%)	59,208 (20.7%)
Not Hispanic	2,823,710 (90.8%)	780,177 (27.6%)	690,162 (24.4%)
Unknown	-	356,595	235,994

Data Source: 1.Single-race Population Estimates, United States, 2010-2019. July 1st resident population by state, age, sex, single-race, and Hispanic origin, on CDC WONDER Online Database. Vintage 2019 estimates released by U.S. Census Bureau on June 25, 2020 COVID-19 2. Vaccination Reporting Specification (CVRS) Dataset - Oklahoma State Immunization Information System (OSIIS); Data reflect information entered as of 11:59PM 4/26/2021

#### OKLAHOMA COVID-19 PRIME DOSE COUNTY LEVEL VACCINE ADMINISTRATION FOR AGES 16+ AND 65+



# OKLAHOMA COVID-19 SERIES COMPLETE COUNTY LEVEL VACCINE ADMINISTRATION FOR AGES 16+ AND 65+

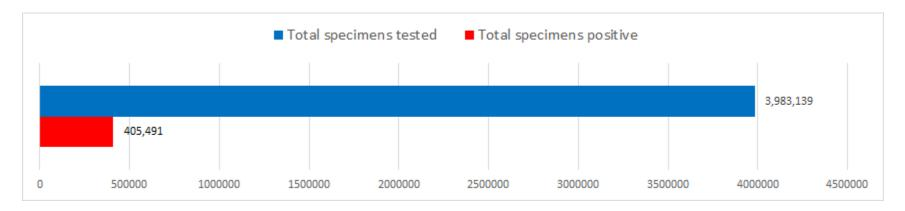


#### **DISEASE TESTING**

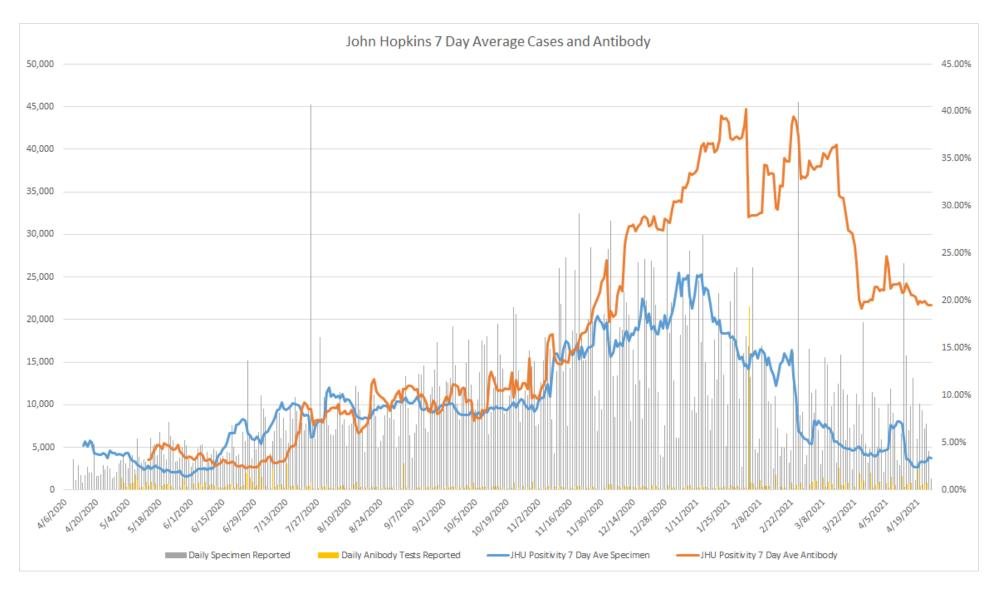
	Apr 18 – Apr 25	Total Number
Specimens tested, count	46,576	3,983,139
Specimens positive, count	1,211	405,491
Percent positive	2.6%	10.2%
Johns Hopkins positivity %	3.4%	11.1%
Antibody tested, count	5,028	186,095
Antibody positive, count	979	31,318
Antibody percent positive	19.5%	16.8%

Source: This data is obtained outside of individual case data reported to the OSDH Acute Disease Service and comes from a daily survey of state and private laboratories and facilities that are performing Covid-19 testing.

Note: Specimen counts may not reflect unique individuals.



#### JOHNS HOPKINS 7 DAY AVERAGE POSITIVITY RATE FOR SPECIMEN AND ANTIBODY CASES



Oklahoma, April 25, 2021

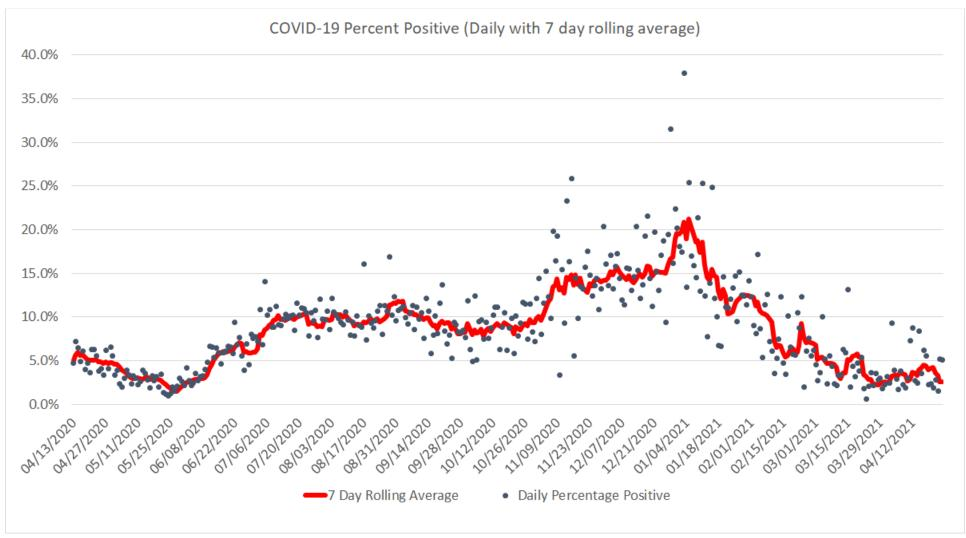
Source: This data is obtained outside of individual case data reported to the OSDH Acute Disease Service and comes from a daily survey of state and private laboratories and facilities that are performing Covid-19 testing.

Note: On July 24, 2020 fourteen labs began reporting to OSDH that had been testing since May 18, 2020.

Note: On February 3, 2021 a laboratory conducting a large amount of anti-body testing began reporting to OSDH.

Note: On February 3, 2021 fifteen labs halted reporting to OSDH; those same fifteen labs resumed reporting on February 24, 2021 aggregately.

#### COVID-19 TESTS DAILY PERCENT POSITIVE WITH 7 DAY ROLLING AVERAGE



Oklahoma, April 25, 2021

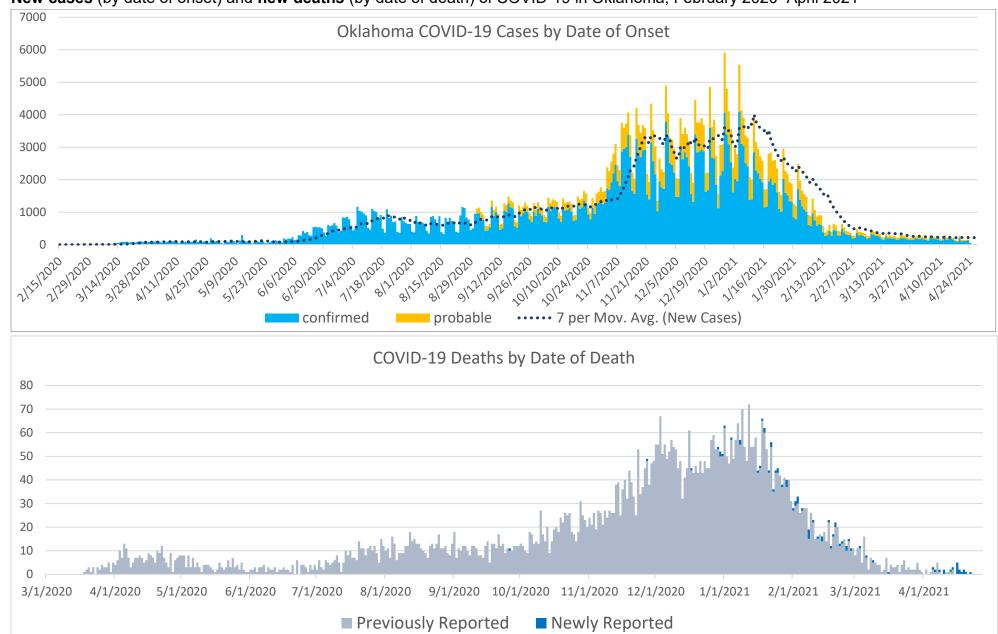
Source: This data is obtained outside of individual case data reported to the OSDH Acute Disease Service and comes from a daily survey of state and private laboratories and facilities that are performing Covid-19 testing.

## **EPIDEMIOLOGICAL ESTIMATES**

	Estimate	Notes / Interpretation
Cases		
Cumulative incidence*	11,343.4 (per 100,000 persons)	From March 7, 2020 to April 24, 2021 there were about 11,343 (per 100,000) new cases of COVID-19 in Oklahoma.
Absolute change in cumulative incidence from previous week	-6.7 (per 100,000 persons)	Compared to April 11 – April 17 there were 6.7 (per 100,000) less cases of COVID-19 reported in Oklahoma during the past week (April 18– April 24).
Disease Severity		
Case-fatality risk (crude)	1.5%	The estimate is not adjusted for the lag time from reporting to death (i.e., delay between the time someone dies and the time their death is reported). The fatality estimate could be lower due to cases that were undiagnosed or had milder symptoms.
Cumulative Hospitalization rate (overall)	656.3 (per 100,000 persons)	About 656 people per 100,000 have ever been hospitalized for COVID-19 during this outbreak.

#### **CASES AND DEATHS**

New cases (by date of onset) and new deaths (by date of death) of COVID-19 in Oklahoma, February 2020–April 2021



Please note the different axes for new cases (top—from 0 to 7,000 for new cases) and new deaths (bottom—from 0 to 80 for new deaths). Additionally, a 7-day lag has been applied to the COVID-19 case trend line based on information.

## **DEMOGRAPHIC INFORMATION AS OF APRIL 24, 2021**

	Cases		Deaths		Cumulative Incidence Rate <sup>2</sup>	Cumulative
	count	(%) <sup>1</sup> count (%) <sup>1</sup>			Mortality Rate <sup>2</sup>	
Oklahoma	447,2	79	6,	788	11,343.4	172.1
Gender						
Male	210,980	(47.2)	3,803	(56.0)	10,802.6	194.7
Female	236,299	(52.8)	2,985	(44.0)	11,874.1	150.0
Unknown	0	(0.0)	0	(0.0)		
Age group						
Under 1- 4	8,636	(1.9)	0	(0.0)	3,316.1	-
5-14	31,769	(7.1)	2	(0.0)	5,906.0	0.4
15-24	78,611	(17.6)	6	(0.1)	14,616.3	1.1
25-34	74,062	(16.6)	42	(0.6)	13,633.9	7.7
35-44	71,103	(15.9)	110	(1.6)	14,499.3	22.4
45-54	63,086	(14.1)	335	(4.9)	13,705.1	72.8
55-64	56,336	(12.6)	909	(13.4)	11,416.9	184.2
65-74	36,273	(8.1)	1,717	(25.3)	10,113.9	478.7
75-84	18,916	(4.2)	1,903	(28.0)	10,077.2	1,013.8
85+	8,482	(1.9)	1,764	(26.0)	11,588.1	2,410.0
Unknown	5	(0.0)				
Race						
American Indian or Alaska Native	43,175	(9.7)	591	(8.7)	14,055.1	192.4
Asian or Pacific Islander	8,304	(1.9)	79	(1.2)	9,377.4	89.2
Black or African American	24,765	(5.5)	433	(6.4)	8,608.5	150.5
Multiracial/Other	15,188	(3.4)	184	(2.7)	3,670.8	44.5
White	254,734	(57.0)	4,958	(73.0)	8,950.9	174.2
Unknown	101,113	(22.6)	543	(8.0)		
Ethnicity						
Hispanic or Latino	45,271	(10.1)	349	(5.1)	10,550.8	81.3
Not Hispanic or Latino	282,081	(63.1)	5,658	(83.4)	8,027.3	161.0
Unknown/Other	119,927	(26.8)	781	(11.5)		

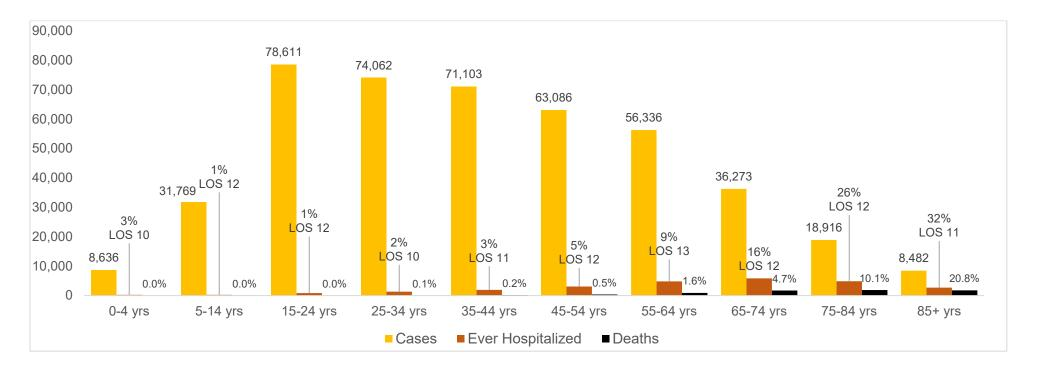
Percentages may not add up to 100 due to rounding.
 Rate per 100,000 population

#### AGE DISTRIBUTION OF NEW CASES/DEATHS FROM APRIL 18 - 24

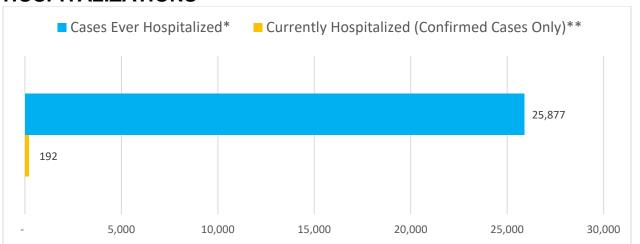
Age group	New Cases	Percentage	New Deaths	Percentage
Under 1- 4	28	1.7%	0	0.0%
5-14	189	11.6%	0	0.0%
15-24	312	19.1%	0	0.0%
25-34	289	17.7%	1	1.4%
35-44	264	16.2%	2	2.8%
45-54	206	12.6%	6	8.3%
55-64	176	10.8%	16	22.2%
65-74	103	6.3%	19	26.4%
75-84	48	2.9%	15	20.8%
85+	16	1.0%	13	18.1%

.....

# CUMULATIVE CASES, PERCENT HOSPITALIZED, AVERAGE LENGTH OF STAY (FEB CASES) AND DEATHS BY AGE GROUP



#### **HOSPITALIZATIONS**

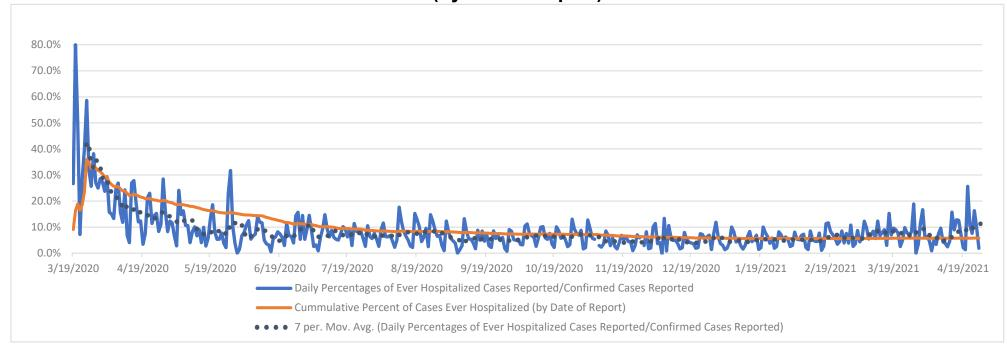


**25,877 Ever Hospitalized Cases** (includes discharged, deceased, currently hospitalized and recovered).

Average age of cases hospitalized: 62.2

Average age of cases not hospitalized: 39.1

### PERCENT OF CASES EVER HOSPITALIZED (by date of report)



Source: OSDH Acute Disease Registry

<sup>\*</sup>Ever hospitalized includes discharged, deceased, currently hospitalized and recovered as of 04/24/2021.

<sup>\*\*</sup>Source OSDH Beds Survey. Note, facility response rate of 85% on 04/27/2021. This total reflects all cases as reported by Acute, Focus, Rehabilitation and Tribal facilities that responded to the survey on this date.

#### **AT-RISK SETTINGS**

#### **HEALTHCARE & NON-HEALTHCARE**

Status	Non-Healthcare Worker count (%)	Healthcare Worker count (%)
Active	10,181 (2.4)	215 (1.4)
Deceased	6,736 (1.6)	52 (0.3)
Recovered	414,548 (96.1)	15,547 (98.3)
Total	431,465	15,814

### **CORRECTIONAL FACILITIES<sup>1</sup>**

	Cases (%)	Deaths (%)
Inmates	4,908 (76.7)	46 (90.2)
Staff	1,488 (23.3)	5 (9.8)
Total	6,396	51

<sup>&</sup>lt;sup>1</sup>Correctional facilities include prisons, jails, and juvenile detention center

## LONG TERM CARE (LTC) FACILITIES<sup>2</sup>

	Cases (%)	Deaths (%)
Residents	8,311 (62.7)	1,583 (98.9)
Staff	4,950 (37.3)	17 (1.1)
Total	13,261	1,600

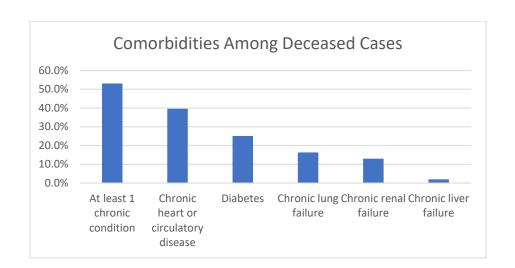
<sup>&</sup>lt;sup>2</sup>Long term care facility or nursing home.

Detailed counts of LTC Cases by County and Facility can be found at the end of this report.

#### **COMORBIDITIES AMONG DECEASED CASES**

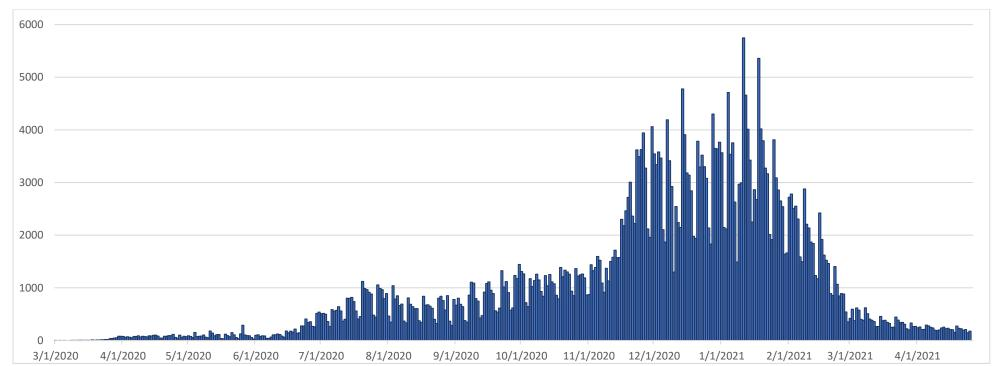
Comorbidities	Number (%)
At least 1 chronic condition <sup>4</sup>	3,604 (53.1)
Chronic heart or circulatory disease	2,688 (39.6)
Diabetes	1,703 (25.1)
Chronic lung failure	1,105 (16.3)
Chronic renal failure	881 (13.0)
Chronic liver failure	137 (2.0)

<sup>&</sup>lt;sup>4</sup>Chronic conditions include chronic heart or circulatory disease, diabetes, chronic lung failure, chronic liver failure and renal failure.



#### **RECOVERED CASES**

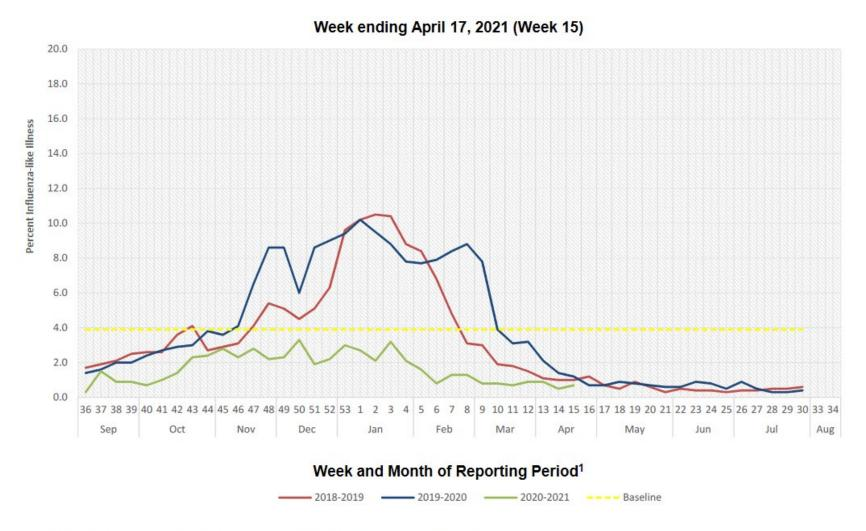
#### Distribution of recovered cases of COVID-19, March 2020 - April 2021, Oklahoma



Note: A recovered case is an individual currently not hospitalized or deceased AND 14 days after the onset of symptoms

#### **SYMPTOMS CRITERIA**

# WEEKLY PERCENT OF INFLUENZA-LIKE ILLNESS BASED ON TOTAL PATIENT VISITS TO SENTINEL CLINICIANS, OKLAHOMA VIRAL RESPIRATORY ILLNESS SURVEILLANCE SYSTEM, 2018-2021



<sup>1</sup>These units correspond to the number of weeks in a year and allow for a comparison between multiple seasons.

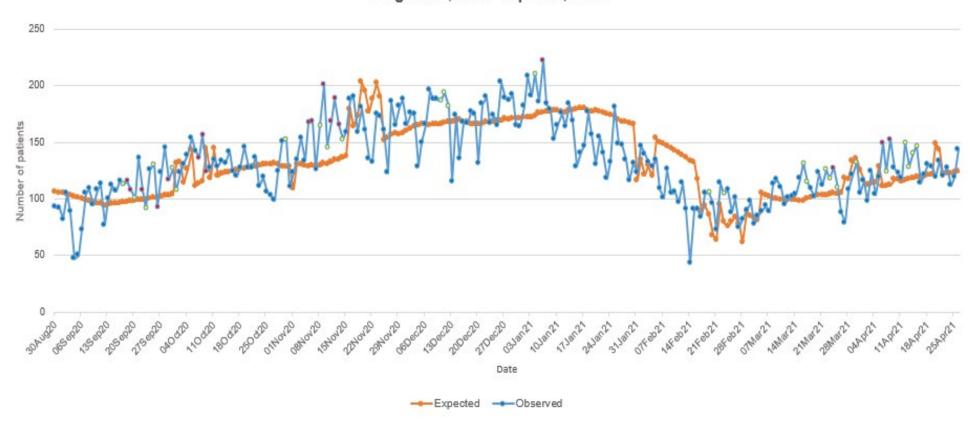
**Interpretation**: Data on Influenza-Like Illness (ILI) increased to 0.7% of outpatient visits exhibiting fever with cough or sore throat. This week's value of 0.7% is below Oklahoma's baseline ILI of 3.9%.

Note: Data current up to week ending April 17, 2021 (Week 15).

Source: https://oklahoma.gov/content/dam/ok/en/health/health2/aem-documents/prevention-and-preparedness/acute-disease-service/disease-information/flu-view

#### **COVID-19 RELATED EMERGENCY DEPARTMENT VISITS**

Oklahoma State Syndromic Surveillance of COVID-19 related ED Visits August 30, 2020 – April 26, 2021

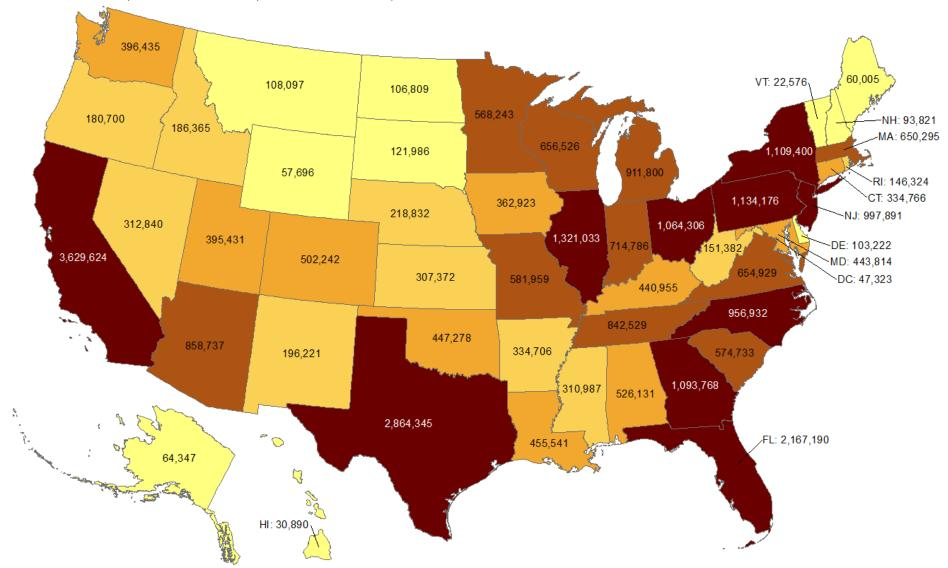


**Interpretation**: Data from syndromic surveillance shows that the number of COVID-19 related emergency department visits was within the expected range for the past 2 weeks as indicated by the lack of red dots on the observed line.

#### OKLAHOMA IN COMPARISON

## **Total number of reported COVID-19 cases**

Oklahoma ranks 24 (out of all States and DC) in the total number of reported COVID-19 cases in the US.

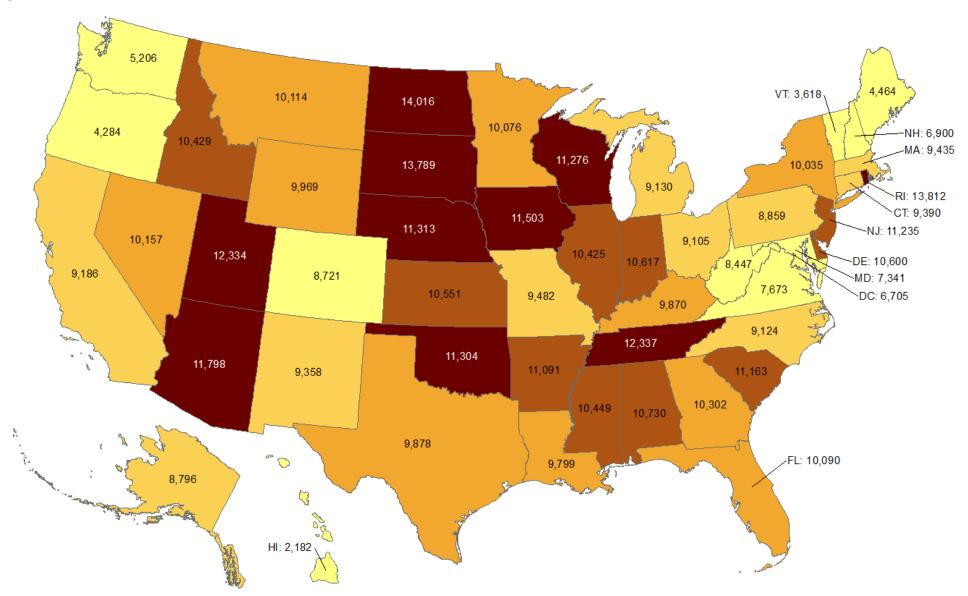


Data from CDC. Available at <a href="https://www.cdc.gov/covid-data-tracker/index.html">https://www.cdc.gov/covid-data-tracker/index.html</a> Data as of April 26, 2021

NOTE: CDC numbers include both Confirmed and Probable cases.

## **Cumulative incidence of reported COVID-19 cases**

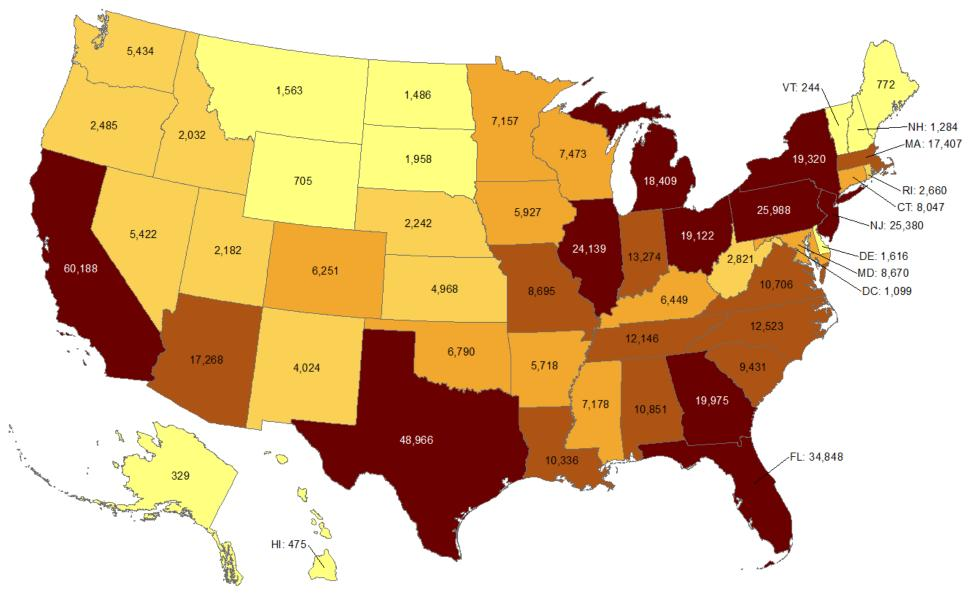
Oklahoma ranks **9** (out of all States and DC) in the cumulative incidence (per 100,000 persons) of reported COVID-19 cases in the US.



Data from CDC. Available at <a href="https://www.cdc.gov/covid-data-tracker/index.html">https://www.cdc.gov/covid-data-tracker/index.html</a> Data as of April 26, 2021

## **Total number of reported COVID-19 deaths**

Oklahoma ranks **26** (out of all States and DC) in the total number of reported COVID-19 deaths in the US.

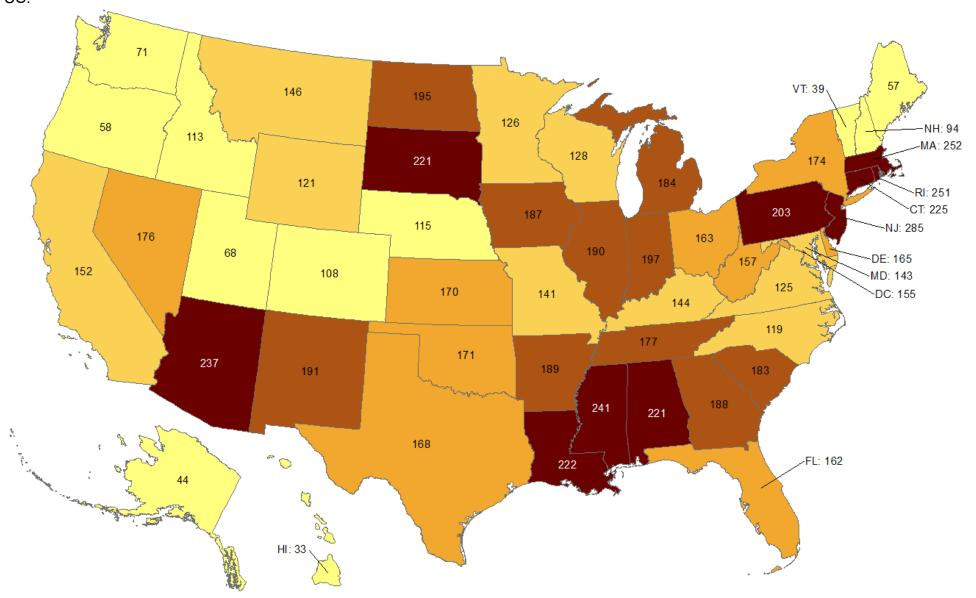


Data from CDC. Available at <a href="https://www.cdc.gov/covid-data-tracker/index.html">https://www.cdc.gov/covid-data-tracker/index.html</a>
Data as of April 26, 2021

NOTE: CDC numbers include both Confirmed and Probable cases.

## **Cumulative death rate of reported COVID-19 cases**

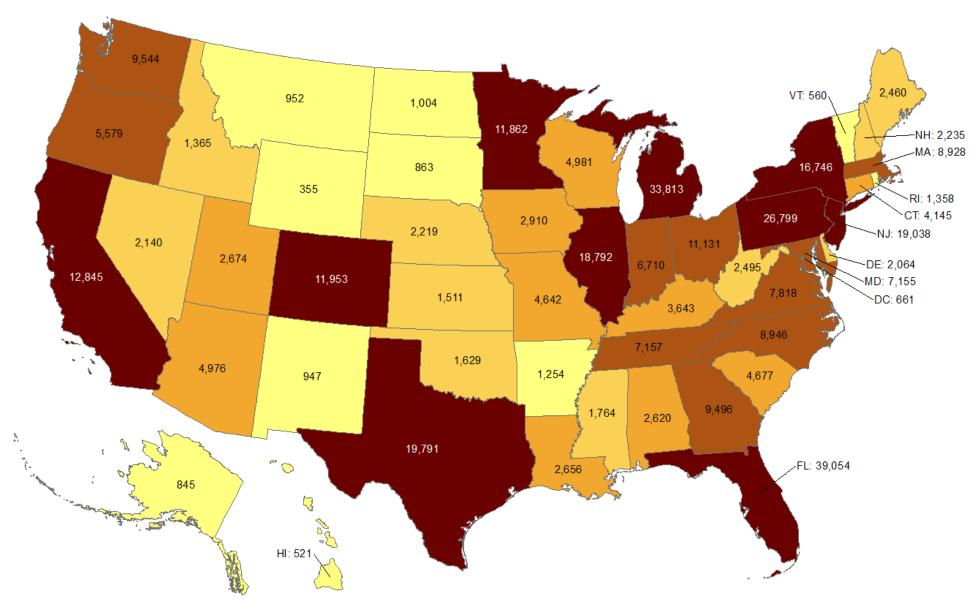
Oklahoma ranks 23 (out of all States and DC) in the cumulative death rate (per 100,000 persons) of reported COVID-19 cases in the US.



Data from CDC. Available at <a href="https://www.cdc.gov/covid-data-tracker/index.html">https://www.cdc.gov/covid-data-tracker/index.html</a> Data as of April 26, 2021

## Total number of reported COVID-19 cases in last 7 days

Oklahoma ranks **38** (out of all States and DC) in the total number of reported COVID-19 cases in the last 7 days.

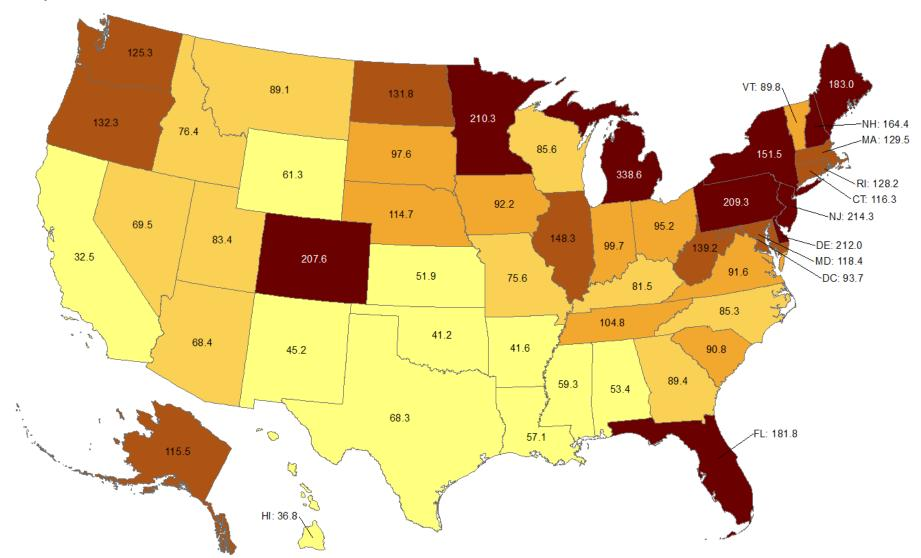


Data from CDC. Available at <a href="https://www.cdc.gov/covid-data-tracker/index.html">https://www.cdc.gov/covid-data-tracker/index.html</a>
Data as of April 26, 2021

NOTE: CDC numbers include both Confirmed and Probable cases. Total new cases reported April 20, 2021 – April 26, 2021.

## **Cumulative incidence of reported COVID-19 cases in last 7 days**

Oklahoma ranks 49 (out of all States and DC) in the cumulative incidence (per 100,000 persons) of reported COVID-19 cases in the last 7 days.

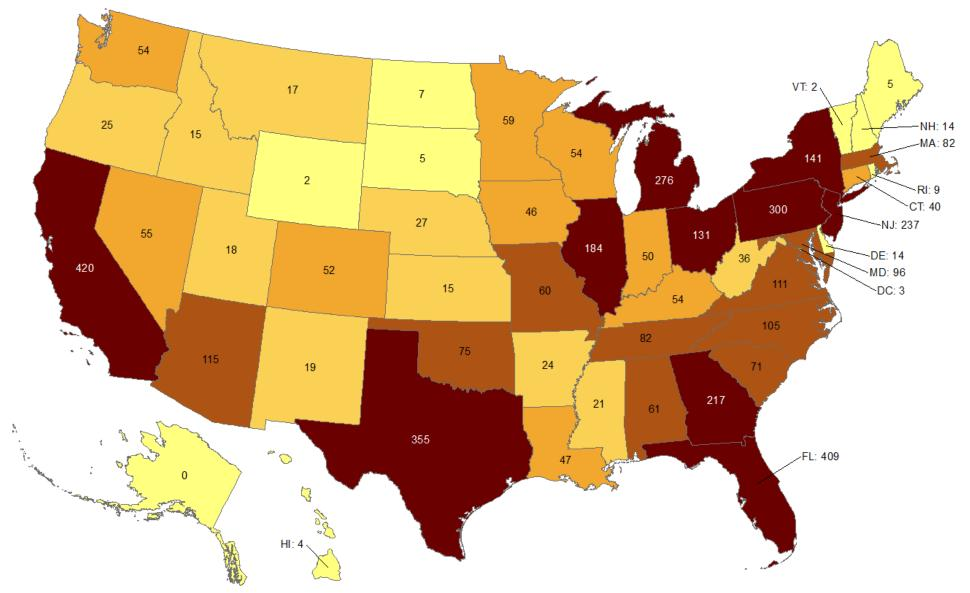


Data from CDC. Available at <a href="https://www.cdc.gov/covid-data-tracker/index.html">https://www.cdc.gov/covid-data-tracker/index.html</a> Data as of April 26, 2021

NOTE: Totals per 100,000 people in the last 7 days are calculated as the 7-day moving average of new cases or deaths (April 20 + 6 preceding days divided by 7) per 100,000 people using the U.S. Census Bureau, 2019.

## Total number of reported COVID-19 deaths in last 7 days

Oklahoma ranks 17 (out of all States and DC) in the total number of reported COVID-19 deaths in the last 7 days.

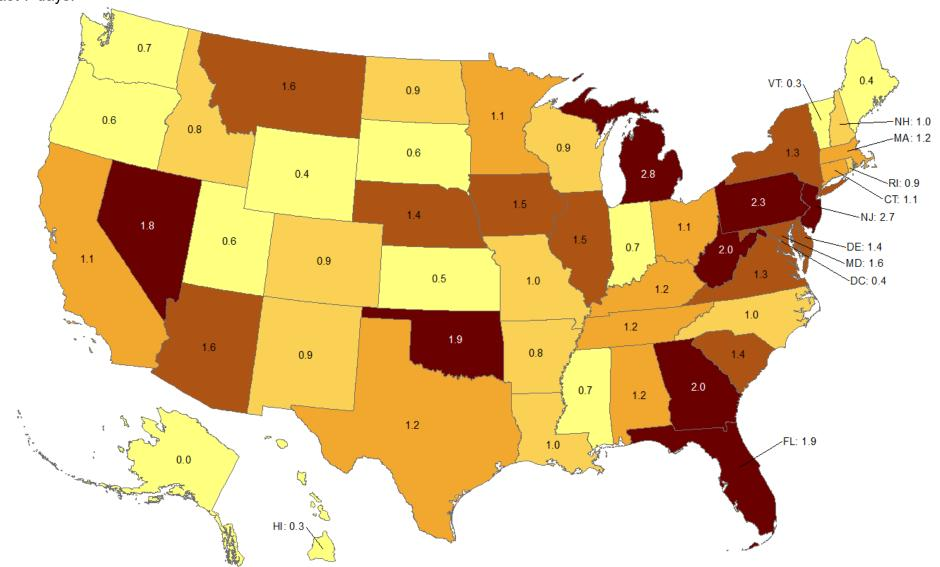


Data from CDC. Available at <a href="https://www.cdc.gov/covid-data-tracker/index.html">https://www.cdc.gov/covid-data-tracker/index.html</a> Data as of April 26, 2021

NOTE: CDC numbers include both Confirmed and Probable cases. Total new cases reported April 20, 2021 – April 26, 2021.

## Cumulative death rate of reported COVID-19 cases in last 7 days

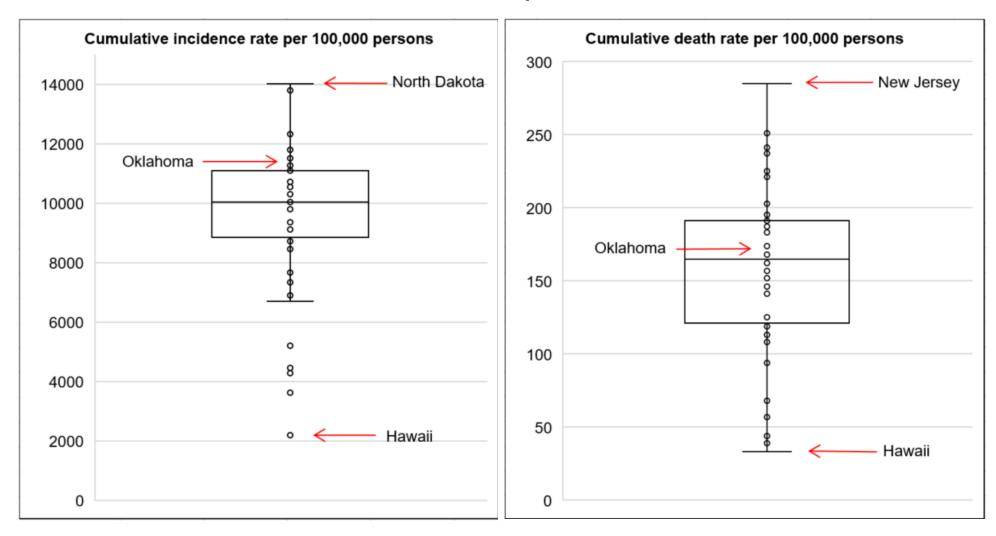
Oklahoma ranks 7 (out of all States and DC) in the cumulative death rate (per 100,000 persons) of reported COVID-19 cases in the last 7 days.



Data from CDC. Available at <a href="https://www.cdc.gov/covid-data-tracker/index.html">https://www.cdc.gov/covid-data-tracker/index.html</a> Data as of April 26, 2021

NOTE: Totals per 100,000 people in the last 7 days are calculated as the 7-day moving average of new cases or deaths (April 20, 2021 + 6 preceding days divided by 7) per 100,000 people using the U.S. Census Bureau, 2019.

## Cumulative incidence and cumulative death rate of reported COVID-19 cases



**Interpretation**: Oklahoma has cumulative incidence rate that is **above the 75**<sup>th</sup> **percentile** of the US and cumulative death rate that is between 50<sup>th</sup> and 75<sup>th</sup> percentile of the US.

.....

#### **OKLAHOMA EXCESS DEATH ANALYSIS**

- + indicates observed count above threshold
- Predicted number of deaths from all causes
- upper bound threshold for excess deaths

#### Weekly number of deaths (from all causes)

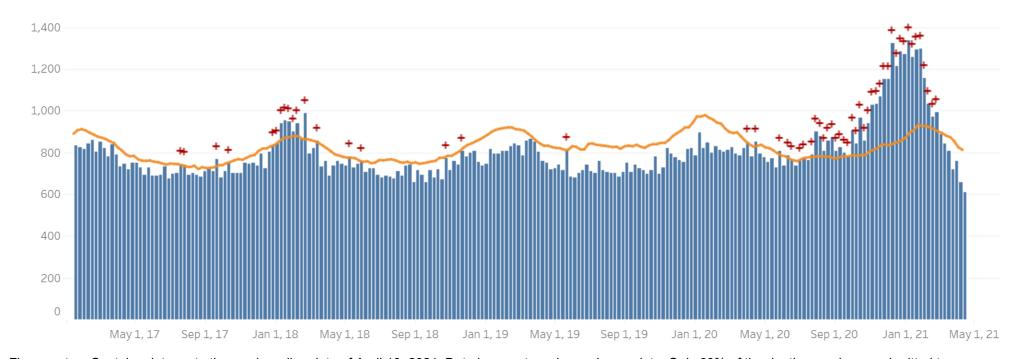


Figure notes: Contains data up to the week-ending date of April 10, 2021. Data in recent weeks are incomplete. Only 60% of the death records are submitted to NCHS within 1-days of the date of death, and completeness varies by jurisdiction.

Source: CDC, National Center for Health Statistics, <a href="https://www.cdc.gov/nchs/nvss/vsrr/covid19/excess">https://www.cdc.gov/nchs/nvss/vsrr/covid19/excess</a> deaths.htm#dashboard, April 27, 2021 10AM

## **COVID-19 LTC OR NURSING HOME ASSOCIATED CASES BY COUNTY**

Status as of 7:00 AM April 27, 2021

Data are preliminary and are subject to change as cases are processed.

County of Residence	Cases	Recovered**	Deaths
Adair	39	30	6
Alfalfa	11	11	0
Atoka	92	84	6
Beaver	21	17	3
Beckham	166	142	16
Blaine	53	48	3
Bryan	181	145	18
Caddo	172	142	21
Canadian	237	211	17
Carter	175	141	29
Cherokee	158	127	25
Choctaw	107	98	7
Cleveland	760	619	115
Coal	72	60	8
Comanche	244	189	27
Cotton	51	42	9
Craig	46	41	3
Creek	244	216	22
Custer	239	186	46

County of Residence	Cases	Recovered**	Deaths
Delaware	236	187	41
Dewey	18	17	1
Ellis	7	7	0
Garfield	286	248	29
Garvin	90	81	7
Grady	222	185	32
Grant	15	14	1
Greer	57	47	7
Harmon	56	55	1
Harper	3	2	1
Haskell	58	50	5
Hughes	35	32	1
Jackson	118	88	20
Jefferson	28	25	3
Johnston	34	28	6
Kay	207	177	25
Kingfisher	121	103	14
Kiowa	47	36	9
Latimer	45	36	6
Le Flore	257	236	16
Lincoln	142	116	24
Logan	155	128	18
Love	31	27	2

County of Residence	Cases	Recovered**	Deaths
Major	78	65	11
Marshall	32	30	1
Mayes	121	109	5
McClain	157	139	15
McCurtain	100	73	19
McIntosh	125	101	12
Murray	60	55	2
Muskogee	412	324	44
Noble	157	151	4
Nowata	80	78	1
Okfuskee	41	39	1
Oklahoma	1937	1615	244
Okmulgee	96	92	1
Osage	113	99	13
Ottawa	251	225	20
Pawnee	109	86	20
Payne	152	138	8
Pittsburg	326	286	32
Pontotoc	74	61	7
Pottawatomie	225	199	21
Pushmataha	44	39	5
Roger Mills	3	1	1
Rogers	450	335	70

County of Residence	Cases	Recovered**	Deaths
Seminole	163	149	7
Sequoyah	104	86	13
Stephens	250	230	17
Texas	70	60	9
Tillman	32	29	2
Tulsa	1499	1173	269
Wagoner	176	154	18
Washington	345	289	44
Washita	43	38	2
Woods	39	34	5
Woodward	61	54	7
Total	13261	11110	1600

<sup>\*\*</sup>Recovered: Currently not hospitalized or deceased and 14 days after onset/report.

#### COVID-19 LTC OR NURSING HOME ASSOCIATED CASES BY FACILITY

Status as of 7:00 AM April 27, 2021

Data are preliminary and are subject to change as cases are processed.

Facility	Cases	Recovered**	Deaths
Aberdeen Heights Assisted Living Community	14	7	4
Aberdeen Memory Care of Tulsa	6	2	4
Accel at Crystal Park	51	40	9
Ada Care Center	7	6	0
Adams PARC Post Acute Recovery Center	106	86	19
Albert Hall	7	7	0
Alcis Place	1	1	0
Ambassador Manor Nursing Center	32	16	11
Anadarko Nursing & Rehab	42	35	2
Angelwood Assisted Living and Memory Care	1	1	0
Antlers Manor	1	1	0
Arbor House Assisted Living Center - Norman	22	13	8
Arbor House Assisted Living Center of Mustang	37	27	7
Arbor House Assisted Living of Midwest City	4	3	1
Arbor House Reminisce	36	28	8
Arbor Village	10	10	0
Artesian Home	16	14	1
Ash Street Place	5	5	0
Ashbrook Village	5	5	0
Aspen Health and Rehab	14	14	0

Facility	Cases	Recovered**	Deaths
Atoka Manor	81	73	6
Autumn Leaves of Edmond	34	30	4
Autumn Leaves of Southwest Oklahoma City	3	2	1
Autumn Leaves of Tulsa	6	5	1
Avondale Cottage of Pryor	1	1	0
Avonlea Cottage of Seminole	21	20	1
Avonlea Cottage of Shawnee, LLC	10	9	0
Ayers Nursing Home	19	11	6
Ballard Nursing Center	27	19	5
Baptist Village of Hugo	61	56	3
Baptist Village of Oklahoma City	64	56	5
Baptist Village of Owasso	57	43	11
Baptist Village of Owasso AL	26	25	1
Barnsdall Nursing Home	13	12	1
Bartlesville Assisted Living	23	20	0
Bartlesville Health and Rehabilitation Community	107	84	21
Beacon Ridge	13	13	0
Beadles Nursing Home	32	27	5
Beare Manor	31	21	9
Beaver County Nursing Home	21	17	3
Beehive Homes of Broken Arrow	1	1	0
Belfair of McAlester	10	9	1
Belfair of Shawnee	2	2	0

Facility	Cases	Recovered**	Deaths
Bell Avenue Nursing Center	44	37	4
Bellarose Senior Living	8	5	3
Bellevue Health and Rehabilitation	106	85	17
Betty Ann Nursing Center	22	20	1
Beverly Place	1	1	0
Billings Fairchild Center, Inc	132	127	2
Binger Nursing and Rehabilitation	63	50	11
Blue Ridge Place	1	1	0
Blue River Healthcare, Inc	26	21	5
Boyce Manor Nursing Home	13	12	1
Bradford Village Healthcare Center: Nursing Home	22	14	4
Brentwood Extended Care & Rehab	23	18	2
Broadway Living Center	5	4	1
Broadway Manor Nursing Home	45	31	8
Broken Arrow Assisted Living	7	5	2
Broken Arrow Nursing Home, Inc.	37	31	6
Broken Bow Nursing Home	56	41	11
Brookdale Ada	4	4	0
Brookdale Bartlesville North	23	20	3
Brookdale Bartlesville South	16	14	2
Brookdale Broken Arrow	12	10	2
Brookdale Cedar Ridge	11	9	2
Brookdale Chickasha	23	17	6

Facility	Cases	Recovered**	Deaths
Brookdale Claremore	6	4	1
Brookdale Durant	27	21	2
Brookdale Edmond Danforth	20	16	4
Brookdale Edmond Santa Fe	5	5	0
Brookdale Enid	3	3	0
Brookdale Muskogee	23	12	6
Brookdale Norman	1	1	0
Brookdale Owasso	2	2	0
Brookdale Shawnee	1	0	1
Brookdale Stillwater	5	4	1
Brookdale Tulsa 71st and Sheridan	67	53	13
Brookdale Tulsa Midtown	12	6	3
Brookdale Tulsa South	5	4	1
Brookdale Village	3	2	1
Brookdale Weatherford	14	11	2
Brookridge Retirement Community	8	6	0
Brookside Nursing Center	7	7	0
Brookwood Skilled Nursing and Therapy	8	6	1
Burford Manor	16	15	0
Calera Manor, LLC	2	1	0
Callaway Nursing Home	13	13	0
Canoe Brook Ardmore	1	1	0
Capitol Hill Skilled Nursing and Therapy	48	41	7

Facility	Cases	Recovered**	Deaths
Carnegie Nursing Home, Inc.	39	30	6
Cedar Creek Nursing Center	78	72	4
Cedar Crest Manor	26	26	0
Cedarcrest Care Center	53	42	8
Center of Family Love	15	15	0
Chandler Therapy & Living Center, LLC	59	49	9
Checotah Nursing Center	8	5	2
Cherokee County Nursing Center	65	56	9
Chickasha Nursing Center, Inc	13	9	3
Chisholm Trail Assisted Living	20	17	1
Choctaw Nation Nursing Home	37	32	5
Cimarron Nursing Center	19	13	4
Cimarron Pointe Care Center	26	22	3
Claremore Skilled Nursing and Therapy	15	10	2
Cleveland Manor Nursing & Rehab	62	52	10
Clinton Therapy & Living Center	5	5	0
Colonial Manor II	59	58	1
Colonial Manor Nursing Home	24	18	4
Colonial Park Manor, LLC	5	4	0
Colonial Terrace Care Center	26	25	0
Community Health Care of Gore	11	10	0
Community Health Center	11	10	1
Copp's Residential Care, Inc	3	3	0

Facility	Cases	Recovered**	Deaths
Cordell Christian	11	10	0
Corn Heritage Village and Rehab	27	26	1
Corn Heritage Village and Rehab of Weatherford	63	52	11
Cottonwood Creek Skilled Nursing & Therapy	33	26	5
Country Club Care	89	85	4
Country Club at Woodland Hills	8	7	0
Country Lane	3	2	0
Country Place	1	1	0
Countryside Estates	16	12	2
Countrywood Assisted Living and Memory Care	12	7	4
Covenant Living at Inverness	29	25	2
Covenant Living of Bixby	5	5	0
Coweta Manor Nursing Home	70	59	11
Creek Place	3	3	0
Creekside Village	14	13	1
Cross Place	1	1	0
Cross Timbers Nursing and Rehabilitation	58	53	3
Crossroads Residential Care	16	12	2
Crystal Place, LLC	1	1	0
Dogwood Creek Retirement Center	8	5	0
Dorset Place - Assisted Living	1	1	0
Dr W F & Mada Dunaway Manor	40	35	5
Drumright Nursing Home	46	44	1

Facility	Cases	Recovered**	Deaths
Duncan Assisted Living	19	18	1
Duncan Community Residence	1	1	0
Eastgate Village Retirement Center	100	87	8
Eastwood Manor	93	89	4
Eden Care - The Greens	1	1	0
Edith Kassanavoid Gordon Assisted Living Center	2	2	0
Edmond Healthcare Center	46	36	9
El Reno Post-Acute Rehabilitation Center	10	8	2
Elk City Nursing Center	59	48	8
Elk Crossing	36	29	7
Elkwood Assisted Living and Memory Care	25	21	3
Elmbrook Home	14	12	1
Elmwood Manor Nursing Home	14	13	0
Emerald Care Center Claremore	124	105	15
Emerald Care Center Midwest	72	62	5
Emerald Care Center Southwest LLC	58	55	2
Emerald Care Center Tulsa	39	33	5
Emerald Square Assisted Living Community	3	3	0
English Village Manor	49	34	11
Enid Senior Care	14	13	1
Epworth Villa Health Services	31	29	2
Eufaula Manor Nursing and Rehabilitation Center	78	67	7
Fairfax Manor	31	26	5

Facility	Cases	Recovered**	Deaths
Fairmont Skilled Nursing and Therapy	78	72	6
Fairview Fellowship Home for Senior Citizens, Inc	86	75	9
Family Care Center of Fairland	2	2	0
Family Care Center of Kingston	19	17	1
Faye's Place	7	7	0
Featherstone Assisted Living Community of Ada	4	3	0
Featherstone Assisted Living Community of Moore	37	32	5
First Shamrock Care Center	4	4	0
Forest Hills Care and Rehabilitation Center	29	22	6
Forrest Manor Nursing Center	52	49	1
Fort Gibson Nursing Home	21	15	4
Fountain View Manor, Inc	9	9	0
FountainBrook Assisted Living and Memory Support	10	10	0
Four Seasons Rehabilitation & Care	37	30	1
Franciscan Villa	125	105	20
Garland Road Nursing and Rehab Center	10	8	1
Gatesway Foundation, Inc	3	3	0
Glade Avenue Assisted Living	4	4	0
Glade Avenue South	6	1	3
Glenhaven Retirement Village	77	69	8
Glenwood Healthcare	20	12	8
Go Ye Village Continuum of Care Retirement Community	9	4	5
Golden Age Nursing Home of Guthrie, LLC	84	60	18

Facility	Cases	Recovered**	Deaths
Golden Oaks Village	37	27	9
Grace Living Center - Buffalo	1	0	1
Grace Living Center - Clinton	19	12	4
Grace Living Center - Jenks	40	30	9
Grace Living Center - Norman	88	70	17
Grace Living Center - Stillwater	15	14	1
Grace Living Center - Tahlequah East Shawnee	4	1	2
Gracewood Health and Rehab	44	33	8
Gran Grans Place	1	1	0
Grand Lake Villa	33	20	9
Grandwood Assisted Living, LC	40	34	6
Green Country Care Center	101	88	12
Green Country Village Assisted Living Center	4	4	0
Green Tree at Sand Springs	15	14	1
Greenbrier Nursing Home	48	46	2
Greenbrier Village Residential Living, LLC	13	13	0
Gregston Nursing Home, Inc.	12	11	1
Grove Nursing Center	93	74	19
Harborchase of Oklahoma City	1	1	0
Harrah Nursing Center	48	40	6
Haskell Care Center	8	8	0
Haskell County Nursing Center, Inc	55	47	5
Hays House	37	37	0

Facility	Cases	Recovered**	Deaths
Heartsworth Center for Nursing and Rehabilitation	38	34	3
Heartsworth House Assisted Living	1	1	0
Heatheridge Residential Care Center	21	12	6
Heavener Nursing & Rehab	55	44	8
Hennessey Nursing & Rehab	79	73	6
Henryetta Community Skilled Healthcare & Rehab	6	6	0
Hensley Nursing & Rehab	36	30	5
Heritage Assisted Living	4	4	0
Heritage Community	31	26	4
Heritage Hills Living & Rehabilitation Center	70	66	2
Heritage Manor	30	29	1
Heritage Park	7	4	3
Heritage Point of Oklahoma City	2	2	0
Heritage Point of Tulsa	6	6	0
Heritage Skilled Nursing & Therapy	6	6	0
Heritage Villa Nursing Center	21	14	4
Heritage Village Nursing Home	14	12	0
Heritage at Brandon Place Health and Rehabilitation	56	47	5
High Cedar Residential Care	1	1	0
Higher Call Nursing Center	37	31	6
Highland Park Health Care	10	7	1
Hill Nursing Home, Inc	16	14	1
Hillcrest Manor Nursing Center	7	2	5

Facility	Cases	Recovered**	Deaths
Hillcrest Nursing Center	21	19	1
Hobart Nursing & Rehab	23	20	3
Holiday Heights Nursing Home	12	10	2
Home of Hope Elmwood House	1	1	0
Home of Hope Scraper House	1	0	0
Homestead Residential Care	2	2	0
Homestead of Bethany, LLC	9	7	1
Homestead of Hugo	44	40	4
Homestead of Owasso	14	14	0
Ignite Medical Resort Norman, LLC	46	33	9
Ignite Medical Resort OKC	107	92	14
Iris Memory Care of Edmond	10	6	4
Jacquelyn House	2	2	0
Jan Frances Care Center	14	12	1
John H. Johnson Care Suites	9	9	0
Kenwood Manor	23	21	1
Kingwood Skilled Nursing and Therapy	28	22	3
Lake Country Nursing Center	30	27	2
Lake Drive Care and Rehabilitation Center	41	41	0
Lakeland Manor, Inc	14	12	2
Lakeview Nursing & Rehab	20	15	2
Landmark of Midwest City Rehabilitation and Nursing	43	36	5
Lane Nursing & Ventilator Care	2	2	0

Facility	Cases	Recovered**	Deaths
Latimer Nursing Home	24	19	4
Legacy Village of Stillwater	16	16	0
Legend at 71st St	16	13	3
Legend at Council Road	7	7	0
Legend at Mingo Road	4	4	0
Legend at Rivendell	60	47	12
Leisure Village Health Care Center	49	35	12
Lexington Nursing Home	15	13	2
Liberty Place	2	2	0
Lindsay Nursing & Rehab	33	28	3
Linwood Village Nursing & Retirement Apts	14	14	0
Lyndale at Edmond	2	2	0
Magnolia Creek Skilled Nursing and Therapy	41	28	9
Mangum Skilled Nursing and Therapy	57	48	6
Maple Lawn Nursing and Rehabilitation	20	15	4
Maplewood Care Center	27	23	3
Marlow Nursing & Rehab	16	15	1
McAlester Nursing & Rehab	50	46	3
McCall's Chapel School, Inc #11	2	2	0
McCall's Chapel School, Inc #13	1	1	0
McCall's Chapel School, Inc #4	1	1	0
McCall's Chapel School, Inc #7	1	1	0
McCall's Chapel School, Inc #8	1	1	0

Facility	Cases	Recovered**	Deaths
McCall's Chapel School, Inc #9	1	1	0
McLoud Nursing Center	5	5	0
McMahon-Tomlinson Nursing Center	42	36	4
Meadow Brook Residential Care	29	28	0
Meadowbrook Nursing Center	34	28	2
Meadowlake Estates	84	70	13
Meadowlakes Retirement Village	1	1	0
Medical Park West Rehabilitation	8	5	2
Medicallodges Dewey	4	4	0
Meeker Nursing Center	51	36	15
Memorial Heights Nursing Center	27	17	7
Memorial Nursing Center	27	25	1
Memory Care Center at Emerald	13	11	1
Meridian Nursing Home	16	15	1
Miami Nursing Center, LLC	87	78	6
Mid-Del Skilled Nursing and Therapy	25	21	1
Miller's Residential Care, LLC	1	1	0
Mitchell Manor	83	79	4
Monroe Manor	11	7	2
Montereau, Inc Assisted Living	9	6	2
Montereau, Inc LTC/SNF	8	8	0
Montevista Rehabilitation and Skilled Care	21	13	3
Mooreland Heritage Manor	25	23	2

Facility	Cases	Recovered**	Deaths
Muscogee (Creek) Nation Skilled Nursing Facility	1	1	0
Muskogee Nursing Center	20	11	0
New Hope Retirement & Care Center	3	3	0
Noble Health Care Center	80	72	4
North County Assisted Living	6	4	1
North County Center for Nursing and Rehabilitation	33	30	3
North Winds Living Center	2	2	0
Northhaven Place	10	8	1
Northwest Nursing Center	3	3	0
Nowata Nursing Center	5	3	1
Oak Hills Living Center	19	17	1
Oakridge Home	11	10	1
Oakridge Nursing Center	59	47	7
Okemah Care Center	27	25	2
Oklahoma Methodist Manor AL	4	3	1
Oklahoma Methodist Manor NH	35	30	3
Oklahoma Veterans Center, Ardmore Division	30	16	12
Oklahoma Veterans Center, Claremore Division	256	182	41
Oklahoma Veterans Center, Clinton Division	151	113	30
Oklahoma Veterans Center, Lawton-Ft. Sill Division	41	30	6
Oklahoma Veterans Center, Norman Division	89	58	27
Oklahoma Veterans Center, Sulfur Division	40	38	1
Oklahoma Veterans Center, Talihina Division	32	26	4

Facility	Cases	Recovered**	Deaths
Okmulgee Terrace	1	1	0
Osage Nursing Home, LLC	30	29	1
Oxford Glen at Owasso	25	19	6
Parkhill North Nursing Home	21	18	2
Parkland Manor	1	1	0
Parkview Pointe Senior Living	1	1	0
Pauls Valley Care Center	1	1	0
Perry Green Valley Nursing Center, LLC	29	27	2
Pleasant Valley Health Care Center	77	69	4
Pocola Health & Rehab	60	56	4
Ponca City Nursing and Rehabilitation	67	59	7
Prairie House Assisted Living & Memory Care	8	5	2
Prairie Pointe at Stroud	10	9	0
Primrose Retirement Community of Shawnee	13	12	0
Primrose Retirement Community of Stillwater	3	3	0
Providence House	8	8	0
Providence Place	1	1	0
Purcell Care Center, LLC	41	33	6
Quail Creek Senior Living	23	18	4
Quail Ridge Living Center, Inc (Colcord, OK)	36	33	2
Quail Ridge Senior Living	27	20	6
Quinton Manor Nursing Home	10	10	0
RT 66 Residential Care Home, LLC	7	4	0

Facility	Cases	Recovered**	Deaths
Rainbow Health Care Community: Nursing Home	82	70	8
Rambling Oaks (Norman)	29	23	3
Rambling Oaks Courtyard Assisted Living & Memory Care	9	9	0
Ranch Terrace Nursing Home	22	19	3
Ranchwood Nursing Center	35	33	2
Reliant Living Center	19	17	1
Reliant Living Center of Del City	3	3	0
River Oaks Skilled Nursing	46	40	5
Riverside Health Services LLC	17	17	0
Robert M Greer Center	1	1	0
Rolling Hills Care Center	26	15	9
Ruth Wilson Hurley Manor	74	62	8
Saint Simeons Episcopal Home	28	24	3
Sand Plum Assisted Living Community	12	11	1
Sand Springs Nursing and Rehabilitation	6	6	0
Seiling Nursing Center	7	5	2
Seminole Care and Rehabilitation Center	89	79	5
Seminole Pioneer Nursing Home	20	20	0
Seminole Place	2	2	0
Senior Star The Brook	3	3	0
Senior Suites Healthcare	16	13	3
Senior Village	12	8	2
Sequoyah East Nursing Center, LLC	15	14	1

Facility	Cases	Recovered**	Deaths
Sequoyah Manor	55	43	10
Sequoyah Pointe Living Center	24	19	3
Shady Rest Care Center	27	27	0
Shanoan Springs Nursing and Rehabilitation	62	54	7
Share Medical Center	5	5	0
Shattuck Nursing Center	5	5	0
Shawn Manor Nursing Home	2	2	0
Shawnee Care Center	38	31	7
Shawnee Colonial Estates Nursing Home	73	63	10
Sherwood Manor Nursing Home	16	11	5
Shiloh Manor	14	14	0
Sienna Extended Care & Rehab	40	36	2
Skiatook Nursing Home	43	37	6
Skyview Nursing Center	3	2	0
Sommerset Neighborhood	23	22	1
South Park East	46	37	4
South Pointe Rehabilitation and Care Center	193	160	24
Southbrook Healthcare, Inc.	35	29	4
Southern Hills Rehabilitation Center	84	70	12
Southern Oaks Care Center	55	40	11
Southern Plaza Assisted Living and Memory Care	30	29	0
Southern Pointe Living Center	49	40	7
Southridge Place	1	1	0

Facility	Cases	Recovered**	Deaths
Spanish Cove Housing Authority	17	15	0
Spiro Nursing Home, Inc.	52	51	1
St. Ann's Skilled Nursing and Therapy	85	56	28
St. Katharine Drexel Retirement Center	10	10	0
Stilwell Nursing Home, LLC	33	26	6
Stonecreek Assisted Living and Memory Care	6	4	2
Storey Oaks	48	42	5
Stroud Health Care Center South	8	8	0
Summers Healthcare, LLC	30	28	1
Sunset Estates of Purcell	84	79	5
Tamarack Retirement Center	18	14	2
Teal Creek Assisted Living & Memory Care	6	6	0
Tealridge Assisted Living	11	11	0
Temple Manor Nursing Home	44	36	7
Ten Oaks Place	12	7	4
The Arbors Assisted Living Center	8	7	0
The Brentwood Senior Living	21	14	2
The Chateau	10	6	2
The Commons	104	94	9
The Commons - AL	2	2	0
The Cottage Extended Care	29	17	8
The Courtyards at Claremore Assisted Living	7	5	1
The Courtyards at Magnolia Creek	9	9	0

Facility	Cases	Recovered**	Deaths
The Fountains at Canterbury Health Center	36	30	3
The Gardens	17	13	4
The Gardens at Rivermont	3	3	0
The Golden Rule Home	56	51	3
The Grand at Bethany Skilled Nursing and Therapy	7	7	0
The Health Center at Concordia	30	27	2
The Health Center at Concordia ALC	8	8	0
The Heaven House Elmwood	1	1	0
The Highlands at Owasso	35	22	8
The King's Daughters & Sons Nursing Home	23	22	1
The Lakes	12	10	1
The Legend at Jefferson's Garden	1	1	0
The Linden at Stonehaven Square	17	10	7
The Living Centre	35	25	7
The Lodge at Brookline	14	12	2
The Mansion at Waterford	21	17	4
The Neighborhoods at Baptist Village of Ada	3	3	0
The Neighborhoods at Baptist Village of Elk City	9	9	0
The Neighborhoods at Baptist Village of Okmulgee	1	1	0
The Nova Center	1	1	0
The Oaks Healthcare Center	28	25	1
The Parke Assisted Living	17	15	2
The Regency Skilled Nursing and Therapy	15	13	1

Facility	Cases	Recovered**	Deaths
The Renaissance of Stillwater - Assisted Living	4	4	0
The Springs Skilled Nursing and Therapy	47	30	9
The Timbers Skilled Nursing and Therapy	67	56	8
The Veraden	9	9	0
The Villages at Southern Hills	82	61	19
The Willows	1	1	0
The Wilshire Skilled Nursing and Therapy	5	5	0
The Wolfe Living Center at Summit Ridge	16	13	1
Tidwell Living Center	1	1	0
Timberwood Assisted Living & Memory Care	1	1	0
Touchmark at Coffee Creek	26	25	1
Town Village Assisted Living	2	2	0
Town of Vici Nursing Home	18	17	1
Tulsa Assisted Living and Memory Care	3	3	0
Tulsa Nursing Center	32	26	3
Tuscany Village Nursing Center	24	21	1
Tuttle Care Center	27	25	2
University Park Skilled Nursing & Therapy	64	55	6
University Village	70	60	9
Van Buren House Assisted Living	2	1	0
Via Christi Village Ponca City	77	71	5
Vian Nursing & Rehab, LLC	22	18	2
Victorian Estates	8	7	1

Facility	Cases	Recovered**	Deaths
Village Health Care Center	11	10	1
Village Lodge of Ardmore Village	11	10	1
Village at Oakwood	8	7	1
Village on the Park	40	31	8
Villagio of Oklahoma City	1	0	1
Wagoner Health & Rehab	42	39	2
Wagoner Health & Rehab Res Care	8	7	0
Walnut Grove Living Center	70	55	13
Warr Acres Nursing Center	20	18	1
Washita Valley Living Center	35	32	3
Weatherwood Assisted Living and Memory Care	10	10	0
Wellington Parke, LLC	4	4	0
West Wind Assisted Living	21	20	1
Westbrook Gardens	6	5	1
Westbrook Healthcare, Inc	19	17	2
Westhaven Nursing Home	77	69	3
Westview Cottages	34	31	0
Wewoka Healthcare Center	13	13	0
Whispering Oaks	3	3	0
Wildewood Skilled Nursing and Therapy	6	5	1
Wildwood Care Center, Inc	37	34	3
Wilkins Health and Rehabilitation Community	20	19	0
Willow Creek Health Care	2	1	0

Facility	Cases	Recovered**	Deaths				
Willow Haven Nursing Home	32	24	6				
Willow Park Health Care Center	66	52	9				
Willow Place	5	4	0				
Willowood at Mustang Assisted Living and Memory Care	7	7	0				
Wilson Nursing Center	46	38	7				
Windridge Nursing and Rehabilitation Center Windsor Hills Nursing Center Woodland Park Home, Inc Woodlands Skilled Nursing & Therapy		13	3 1 1 0				
		5 4 3					
				Woodview Home, Inc.	18	18	0
				Woodward Skilled Nursing and Therapy  York Manor Nursing Home  Zarrow Pointe		28	
39							
11	3						
Total	13261	11110	1600				

<sup>\*\*</sup>Recovered: Currently not hospitalized or deceased and 14 days after onset/report.

## **ACKNOWLEDGEMENT**

The weekly report is made	by possible through	the efforts of county an	d city public health and	healthcare professionals.	

## **NOTES**

Every effort is made to ensure accuracy and the data is up-to-date for the time period reported. For daily updates on COVID-19, please visit https://coronavirus.health.ok.gov/

## **DISCLAIMER**

The purpose of publishing aggregated statistical COVID-19 data through the OSDH Dashboard, the Executive Order Report, and the Weekly Epidemiology and Surveillance Report is to support the needs of the general public in receiving important and necessary information regarding the state of the health and safety of the citizens of Oklahoma. These resources may be used only for statistical purposes and may not be used in any way that would determine the identity of any reported cases.