OKLAHOMA COVID-19 WEEKLY REPORT

Weekly Epidemiology and Surveillance Report March 28 – April 3, 2021



PURPOSE To provide up-to-date weekly epidemiological data on COVID-19 in Oklahoma.

SNAPSHOT

	March 28 - April 3	Change ¹	Total
Cases	2,170	-9.7%	440,023
Recovered cases ²	1,042	-60.9%	423,402
Deaths ³	1,716	N/A	6,669

^{1.} Change from the week of March 21- March 27, 2021.

<u>CASES</u>		DEA	<u>THS</u>
Persons aged 50 and over	Females	Persons aged 50 and over	Males
34%	53%	96%	56%
of <u>cases</u>	of <u>cases</u>	of <u>deaths</u>	of <u>deaths</u>

KEY POINTS

- **2,170** cases were reported in the past week 9.7% decrease from the week before (Mar 21– Mar 27)
- **1,716** deaths were reported, this total includes deaths that occurred as far back as April of 2020.
- 25,320 (5.8%) cases have been hospitalized
- **3,806,432** specimens have been tested in total (as of April 3)

- 1,791,071 vaccine doses have been administered in total
- The average age of cases was 41 years and average age of individuals who died was 75 years
- The youngest case was less than a year old and the oldest case was 100+ years
- The youngest individual to die from COVID-19 was less than 15 years and the oldest was 100+ years

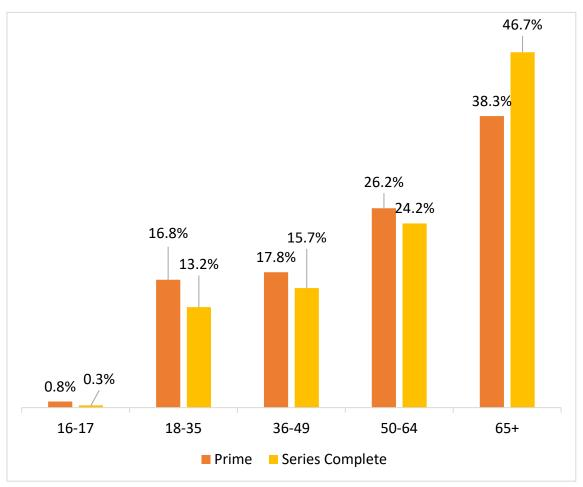
^{2.} Currently not hospitalized or deceased and 14 days after onset/report.

^{3.} Death count reported for the week March 28-April 3 includes a large increase due to reconciliation efforts that have been undertaken to resolve the discrepancy in deaths reported in the state disease investigation system and those reported through Vital Records over the past year. Page 10 shows a graphic representation of when these deaths occurred.

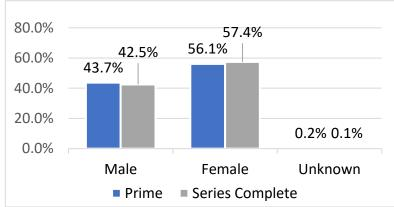
COVID- 19 VACCINE DATA BY TOTAL AND KEY METRICS

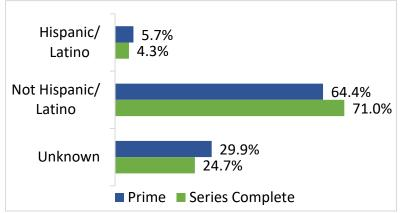
	Mar 30- April 5	Total Number
Doses Administered	191,058	1,791,071
- Prime	80,211	1,085,194
- Boost	110,847	705,877

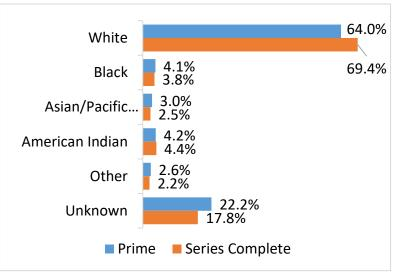
Doses administered amount does not include doses administered by federal entities in Oklahoma.



Source: COVID-19 Vaccination Reporting Specification Dataset Oklahoma State Immunization Information System (OSIIS). Data reflect information entered as of 11:59PM 4/5/2021





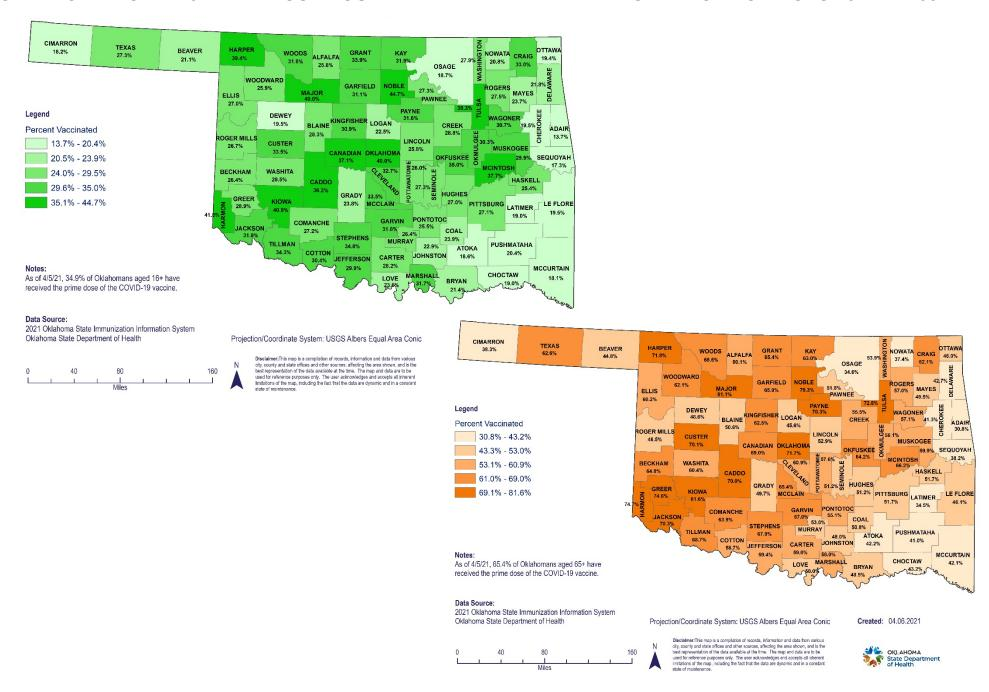


COVID- 19 VACCINE DATA

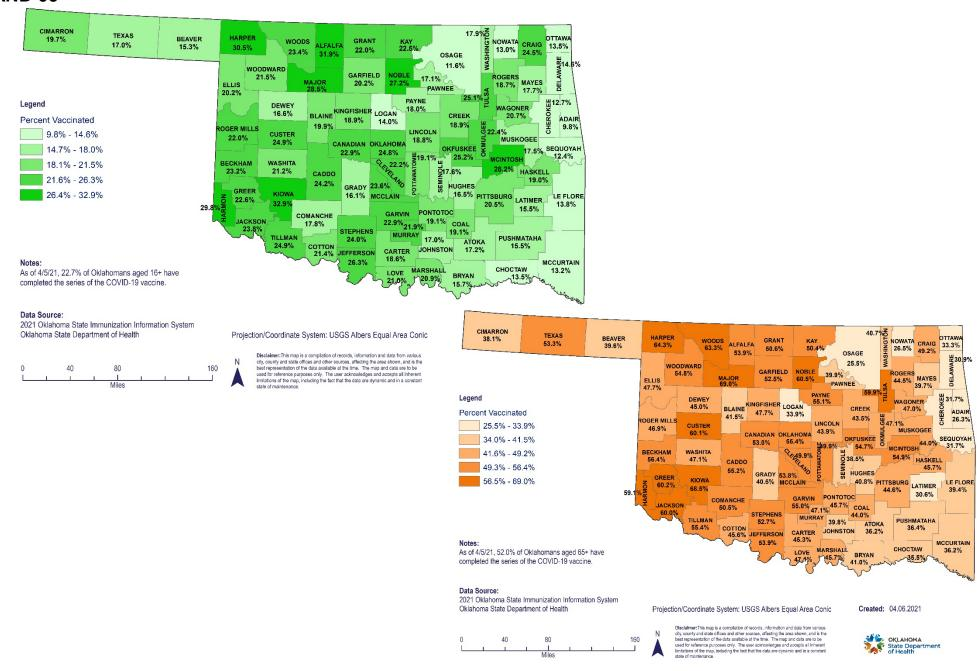
Demographic Summary	Total Population ≥16 years of age	People who received Prime Dose	People who have Completed the Series
Oklahoma	3,110,214	1,085,194 (34.9%)	705,877 (22.7%)
Gender			
Male	1,528,522 (49.1%)	473,928 (31.0%)	299,903 (19.6%)
Female	1,582,692 (50.9%)	609,123 (38.5%)	405,109 (25.6%)
Unknown	-	2,142	865
Age Group			
16-17	105,481 (3.4%)	8,720 (8.3%)	1,879 (1.8%)
18-35	976,999 (31.4%)	182,956 (18.7%)	92,888 (9.5%)
36-49	675,766 (21.7%)	193,433 (28.6%)	110,603 (16.4%)
50-64	716,836 (23%)	284,568 (39.7%)	170,546 (23.8%)
65+	635,132 (20.4%)	415,484 (65.4%)	329,956 (52%)
Race			
White	2,366,465 (76.1%)	694,512 (29.3%)	489,866 (20.7%)
Black	236,099 (7.6%)	44,225 (18.7%)	26,835 (11.4%)
Asian/PI	82,291 (2.6%)	32,205 (39.1%)	17,483 (21.2%)
American Indian	281,001 (8.7%)	45,361 (16.7%)	30,925 (11.4%)
Other	154,358 (5%)	27,777 (18.0%)	15,397 (10.0%)
Unknown	-	241,113	125,371
Ethnicity			
Hispanic	286,504 (9.2%)	62,128 (21.7%)	30,118 (10.5%)
Not Hispanic	2,823,710 (90.8%)	698,463 (24.7%)	501,330 (17.8%)
Unknown	-	324,602	174,429

Data Source: 1.Single-race Population Estimates, United States, 2010-2019. July 1st resident population by state, age, sex, single-race, and Hispanic origin, on CDC WONDER Online Database. Vintage 2019 estimates released by U.S. Census Bureau on June 25, 2020 COVID-19 2. Vaccination Reporting Specification (CVRS) Dataset - Oklahoma State Immunization Information System (OSIIS); Data reflect information entered as of 11:59PM 4/5//2021

OKLAHOMA COVID-19 PRIME DOSE COUNTY LEVEL VACCINE ADMINISTRATION FOR AGES 16+ AND 65+



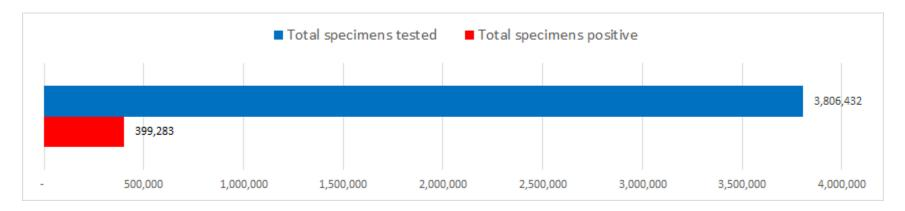
OKLAHOMA COVID-19 SERIES COMPLETE COUNTY LEVEL VACCINE ADMINISTRATION FOR AGES 16+ AND 65+



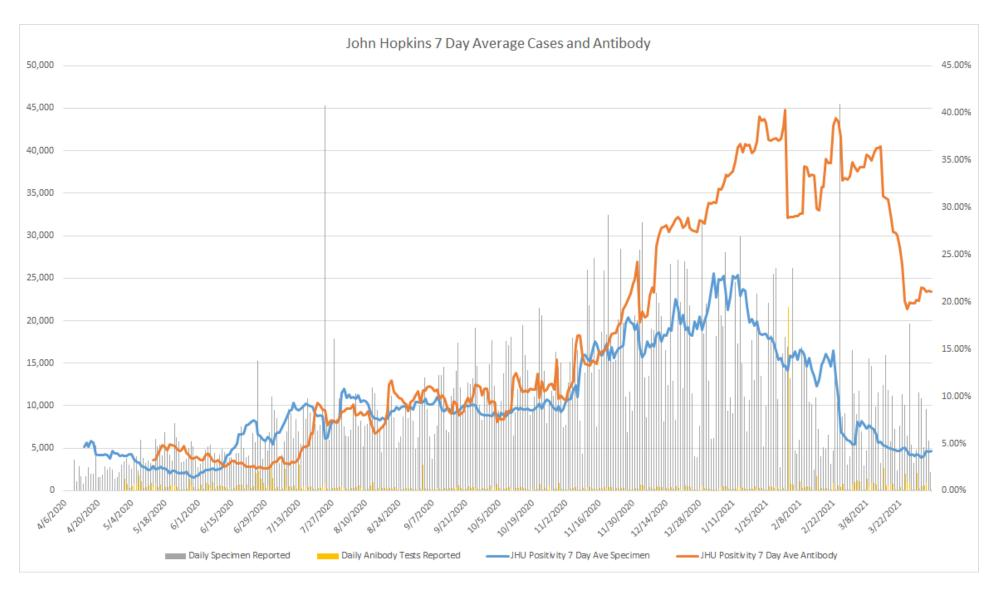
DISEASE TESTING

	Mar 28 – Apr 3	Total Number
Specimens tested, count	50,049	3,806,432
Specimens positive, count	1,652	399,283
Percent positive	3.3%	10.5%
Johns Hopkins positivity %	4.2%	11.5%
Antibody tested, count	4,576	172,862
Antibody positive, count	966	28,603
Antibody percent positive	21.1%	16.6%

Source: This data is obtained outside of individual case data reported to the OSDH Acute Disease Service and comes from a daily survey of state and private laboratories and facilities that are performing Covid-19 testing. Note: Specimen counts may not reflect unique individuals.



JOHNS HOPKINS 7 DAY AVERAGE POSITIVITY RATE FOR SPECIMEN AND ANTIBODY CASES



Oklahoma, April 04, 2021

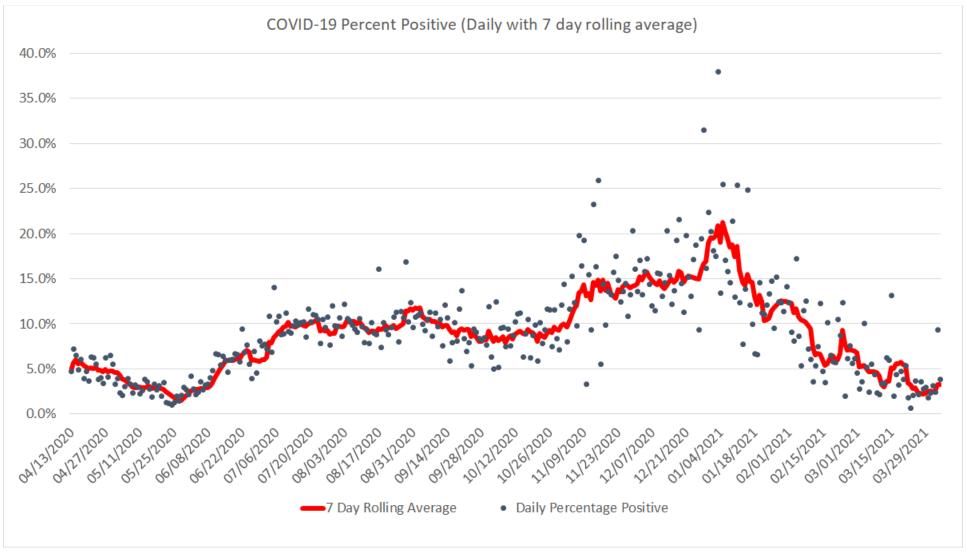
Source: This data is obtained outside of individual case data reported to the OSDH Acute Disease Service and comes from a daily survey of state and private laboratories and facilities that are performing Covid-19 testing.

Note: On July 24, 2020 fourteen labs began reporting to OSDH that had been testing since May 18, 2020.

Note: On February 3, 2021 a laboratory conducting a large amount of anti-body testing began reporting to OSDH.

Note: On February 3, 2021 fifteen labs halted reporting to OSDH; those same fifteen labs resumed reporting on February 24, 2021 aggregately.

COVID-19 TESTS DAILY PERCENT POSITIVE WITH 7 DAY ROLLING AVERAGE



Oklahoma, April 4, 2021

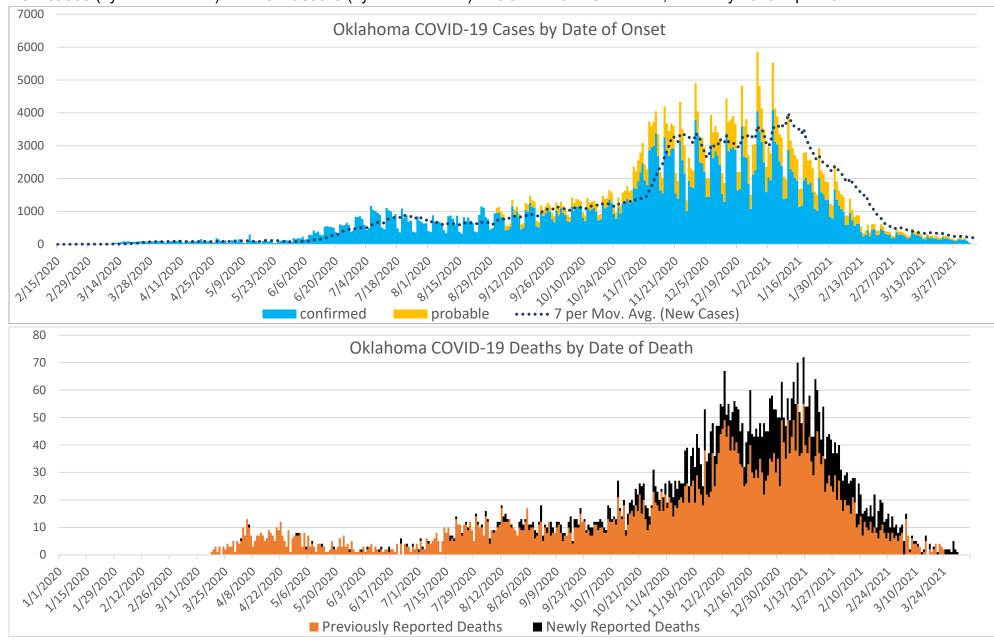
Source: This data is obtained outside of individual case data reported to the OSDH Acute Disease Service and comes from a daily survey of state and private laboratories and facilities that are performing Covid-19 testing.

EPIDEMIOLOGICAL ESTIMATES

	Estimate	Notes / Interpretation
Cases		
Cumulative incidence*	11,159.4 (per 100,000 persons)	From March 7, 2020 to April 3, 2021 there were about 11,159 (per 100,000) new cases of COVID-19 in Oklahoma.
Absolute change in cumulative incidence from previous week	-5.9 (per 100,000 persons)	Compared to March 21 – March 27 there were 5.9 (per 100,000) fewer cases of COVID-19 reported in Oklahoma during the past week (Mar 28– April 3).
Disease Severity		
Case-fatality risk (crude)	1.5%	The estimate is not adjusted for the lag time from reporting to death (i.e., delay between the time someone dies and the time their death is reported). The fatality estimate could be lower due to cases that were undiagnosed or had milder symptoms.
Cumulative Hospitalization rate (overall)	642.1 (per 100,000 persons)	About 642 people per 100,000 have ever been hospitalized for COVID-19 during this outbreak.

CASES AND DEATHS

New cases (by date of onset) and new deaths (by date of death) of COVID-19 in Oklahoma, February 2020–April 2021



Please note the different axes for new cases (top—from 0 to 7,000 for new cases) and new deaths (bottom—from 0 to 80 for new deaths). Additionally, a 7-day lag has been applied to the COVID-19 case trend line based on information. The large increase is deaths is due to reconciliation efforts that have been undertaken to resolve the discrepancy in deaths reported in the state disease investigation system and those reported through Vital Records over the past year.

DEMOGRAPHIC INFORMATION AS OF APRIL 3, 2021

	Case count (aths nt (%)¹	Cumulative Incidence Rate ²	Cumulative Mortality Rate ²
Oklahoma	440,0	23	6,	669	11,159.4	169.1
Gender					<u> </u>	
Male	207,554	(47.2)	3,734	(56.0)	10,627.2	191.2
Female	232,469	(52.8)	2,935	(44.0)	11,681.7	147.5
Unknown	0	(0.0)	0	(0.0)		
Age group				,		
Under 1- 4	8,481	(1.9)	0	(0.0)	3,256.5	0.0
5-14	31,084	(7.1)	2	(0.0)	5,778.7	0.4
15-24	77,070	(17.5)	6	(0.1)	14,329.8	1.1
25-34	72,606	(16.5)	41	(0.6)	13,365.9	7.5
35-44	70,009	(15.9)	104	(1.6)	14,276.2	21.2
45-54	62,204	(14.1)	326	(4.9)	13,513.5	70.8
55-64	55,537	(12.6)	887	(13.3)	11,255.0	179.8
65-74	35,864	(8.2)	1,686	(25.3)	9,999.8	470.1
75-84	18,757	(4.3)	1,873	(28.1)	9,992.5	997.8
85+	8,407	(1.9)	1,744	(26.2)	11,485.6	2,382.6
Unknown	4	(0.0)				
Race						
American Indian or Alaska Native	42,672	(9.7)	586	(8.8)	13,891.4	190.8
Asian or Pacific Islander	8,071	(1.8)	75	(1.1)	9,114.3	84.7
Black or African American	24,004	(5.5)	421	(6.3)	8,344.0	146.3
Multiracial/Other	14,907	(3.4)	178	(2.7)	3,602.8	43.0
White	250,604	(57.0)	4,874	(73.1)	8,805.8	171.3
Unknown	99,765	(22.7)	535	(8.0)		
Ethnicity		•		, ,		
Hispanic or Latino	44,390	(10.1)	342	(5.1)	10,345.4	79.7
Not Hispanic or Latino	277,047	(63.0)	5,568	(83.5)	7,884.1	158.5
Unknown/Other	118,586	(26.9)	759	(11.4)	•	

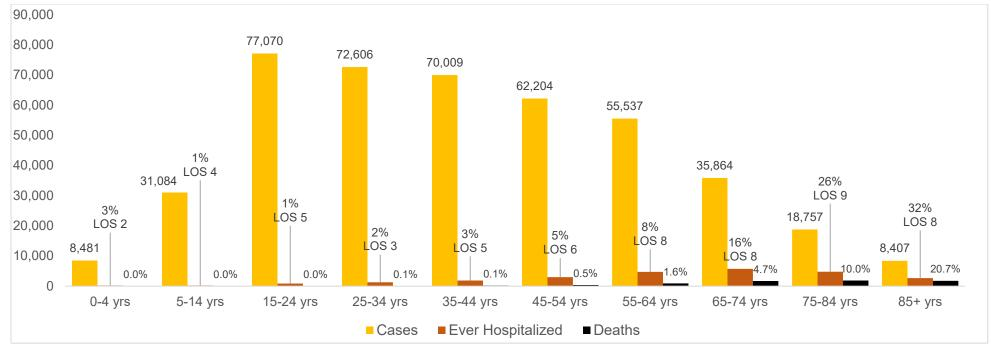
Percentages may not add up to 100 due to rounding.
 Rate per 100,000 population

AGE DISTRIBUTION OF NEW CASES/DEATHS FROM MARCH 28 - APRIL 31

Age group	New Cases	Percentage	New Deaths ²	Percentage
Under 1- 4	17	0.8%	0	0.0%
5-14	181	8.3%	1	0.1%
15-24	499	23.0%	2	0.1%
25-34	395	18.2%	8	0.5%
35-44	331	15.3%	27	1.6%
45-54	270	12.4%	77	4.5%
55-64	242	11.2%	216	12.6%
65-74	124	5.7%	424	24.7%
75-84	67	3.1%	480	28.0%
85+	44	2.0%	481	28.0%

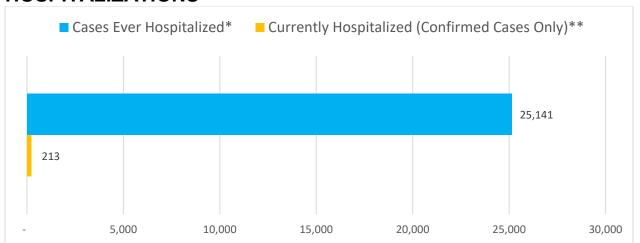
¹ Age distribution of cases and deaths from last reported weekly epidemiologic report (March 21- March 28)

CUMULATIVE CASES, PERCENT HOSPITALIZED, AVERAGE LENGTH OF STAY (FEB CASES) AND DEATHS BY AGE GROUP



² The large increase in deaths is due to reconciliation efforts that have been undertaken to resolve the discrepancy in deaths reported in the state disease investigation system and those reported through Vital Records over the past year.

HOSPITALIZATIONS



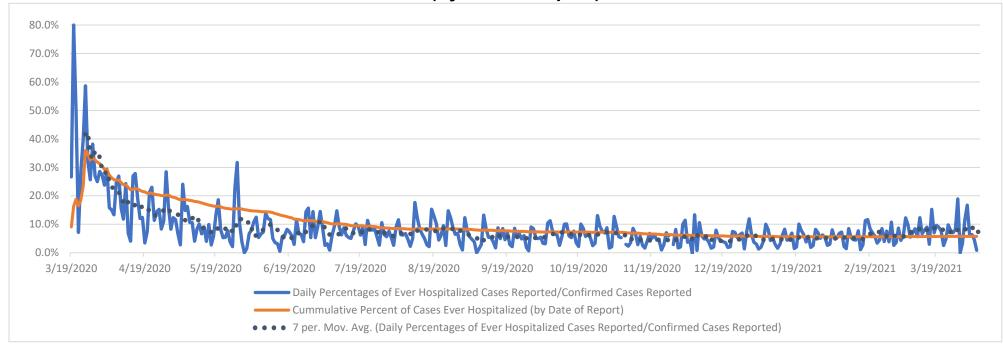
25,320 Ever Hospitalized Cases (includes discharged, deceased, currently hospitalized and recovered).

Average age of cases hospitalized: 62.4

Average age of cases not hospitalized: 39.2

^{**}Source OSDH Beds Survey. Note, facility response rate of 82% on 04/06/2021. This total reflects all cases as reported by Acute, Focus, Rehabilitation and Tribal facilities that responded to the survey on this date.





Source: OSDH Acute Disease Registry

^{*}Ever hospitalized includes discharged, deceased, currently hospitalized and recovered as of 04/06/2021.

.....

AT-RISK SETTINGS HEALTHCARE & NON-HEALTHCARE

Status	Non-Healthcare Worker count (%)	Healthcare Worker count (%)
Active	9,747 (2.3)	205 (1.3)
Deceased	6,617 (1.6)	52 (0.3)
Recovered	407,987 (96.1)	15,415 (98.4)
Total	424,351	15,672

CORRECTIONAL FACILITIES¹

	Cases (%)	Deaths (%)
Inmates	4,807 (76.5)	44 (89.8)
Staff	1,477 (23.5)	5 (10.2)
Total	6,284	49

¹Correctional facilities include prisons, jails, and juvenile detention center

LONG TERM CARE (LTC) FACILITIES²

	Cases (%)	Deaths (%)
Residents	8,281 (62.7)	1,559 (99.0)
Staff	4,921 (37.3)	16 (1.0)
Total	13,202	1,575

²Long term care facility or nursing home.

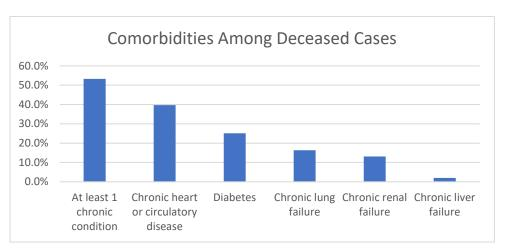
Detailed counts of LTC Cases by County and Facility can be found at the end of this report.

......

COMORBIDITIES AMONG DECEASED CASES

Comorbidities	Number (%)
At least 1 chronic condition ⁴	3,550 (53.2)
Chronic heart or circulatory disease	2,645 (39.7)
Diabetes	1,677 (25.1)
Chronic lung failure	1,091 (16.4)
Chronic renal failure	873 (13.1)
Chronic liver failure	136 (2.0)

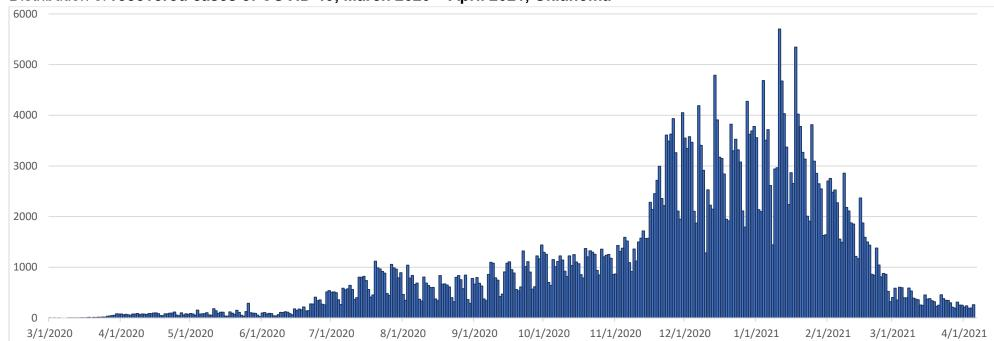
⁴Chronic conditions include chronic heart or circulatory disease, diabetes, chronic lung failure, chronic liver failure and renal failure.



.....

RECOVERED CASES

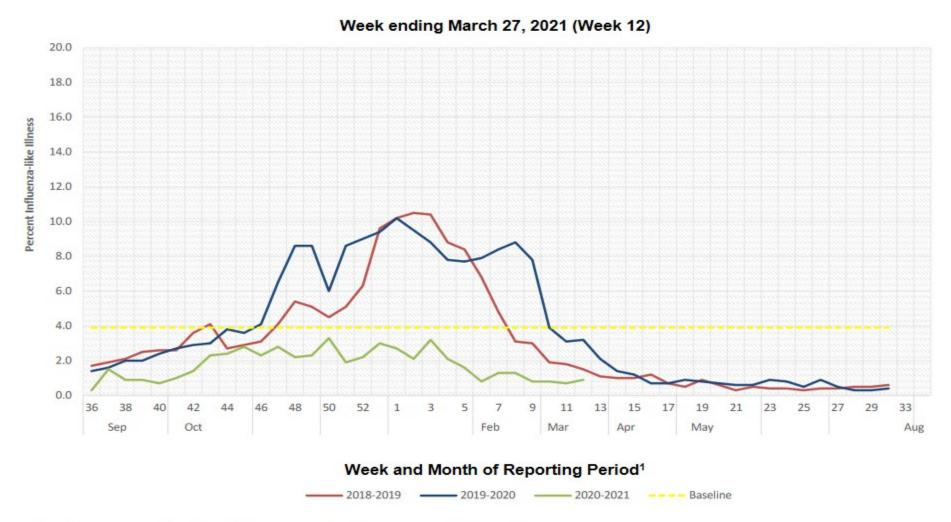
Distribution of recovered cases of COVID-19, March 2020 - April 2021, Oklahoma



Note: A recovered case is an individual currently not hospitalized or deceased AND 14 days after the onset of symptoms

SYMPTOMS CRITERIA

WEEKLY PERCENT OF INFLUENZA-LIKE ILLNESS BASED ON TOTAL PATIENT VISITS TO SENTINEL CLINICIANS, OKLAHOMA VIRAL RESPIRATORY ILLNESS SURVEILLANCE SYSTEM, 2018-2021



¹These units correspond to the number of weeks in a year and allow for a comparison between multiple seasons.

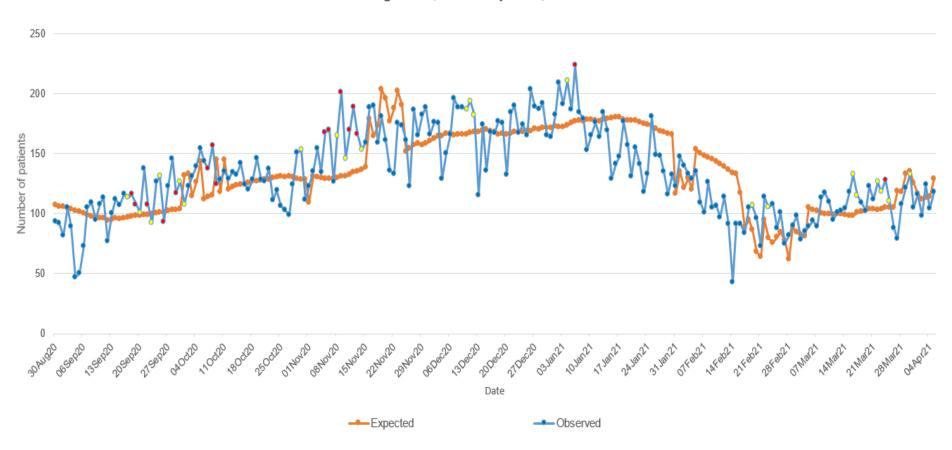
Interpretation: Data on Influenza-Like Illness (ILI) increased to 0.9% of outpatient visits exhibiting fever with cough or sore throat. This week's value of 0.9% is below Oklahoma's baseline ILI of 3.9%.

Note: Data current up to week ending March 27, 2021 (Week 12).

Source: https://oklahoma.gov/content/dam/ok/en/health/health2/aem-documents/prevention-and-preparedness/acute-disease-service/disease-information/flu-view

COVID-19 RELATED EMERGENCY DEPARTMENT VISITS

Oklahoma State Syndromic Surveillance of COVID-19 related ED Visits August 30, 2020 – April 05, 2021



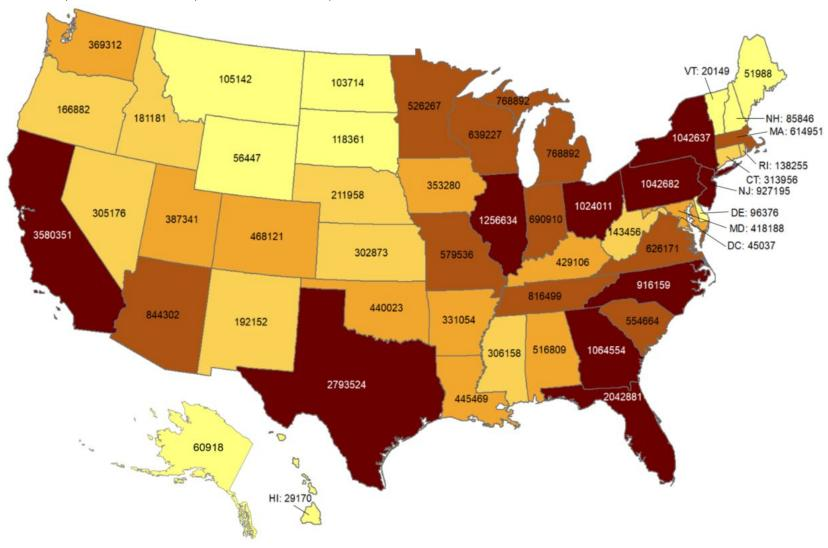
Interpretation: Data from syndromic surveillance shows that the number of COVID-19 related emergency department visits was significantly higher than the expected range on one day within the past 2 weeks as indicated by the red dot on the observed line.

COVID-19 Weekly Epidemiology Report / March 28- April 3, 2021 / Updated April 6, 2021

OKLAHOMA IN COMPARISON

Total number of reported COVID-19 cases

Oklahoma ranks **24** (out of all States and DC) in the total number of reported COVID-19 cases in the US.

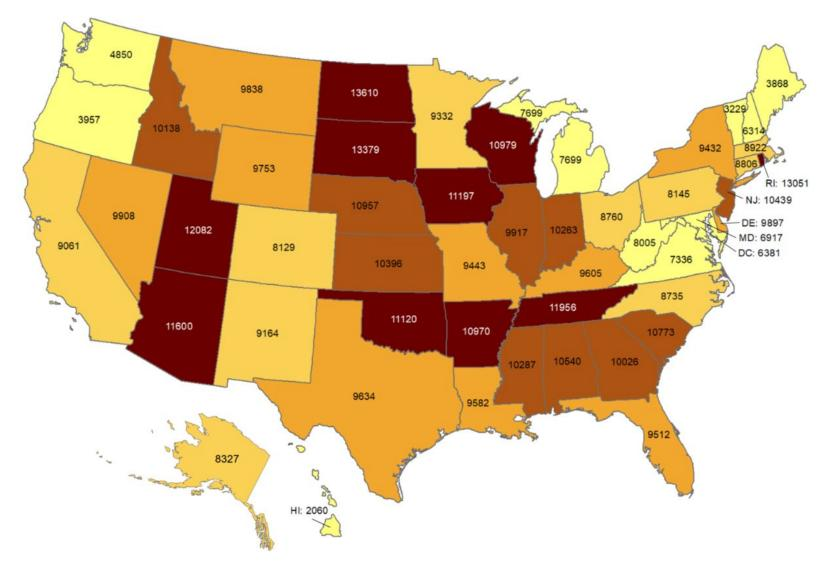


Data from CDC. Available at https://www.cdc.gov/covid-data-tracker/index.html Data as of April 5, 2021

NOTE: CDC numbers include both Confirmed and Probable cases.

Cumulative incidence of reported COVID-19 cases

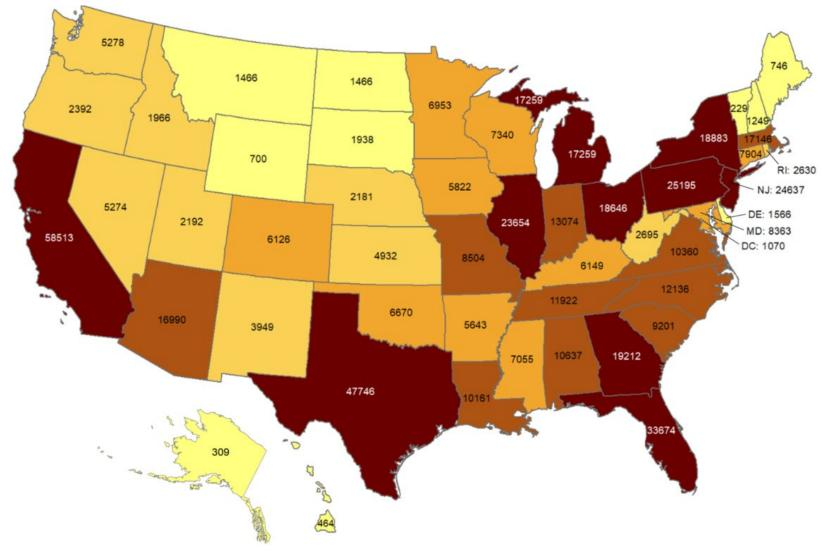
Oklahoma ranks **8** (out of all States and DC) in the cumulative incidence (per 100,000 persons) of reported COVID-19 cases in the US.



Data from CDC. Available at https://www.cdc.gov/covid-data-tracker/index.html Data as of April 5, 2021

Total number of reported COVID-19 deaths

Oklahoma ranks **26** (out of all States and DC) in the total number of reported COVID-19 deaths in the US.

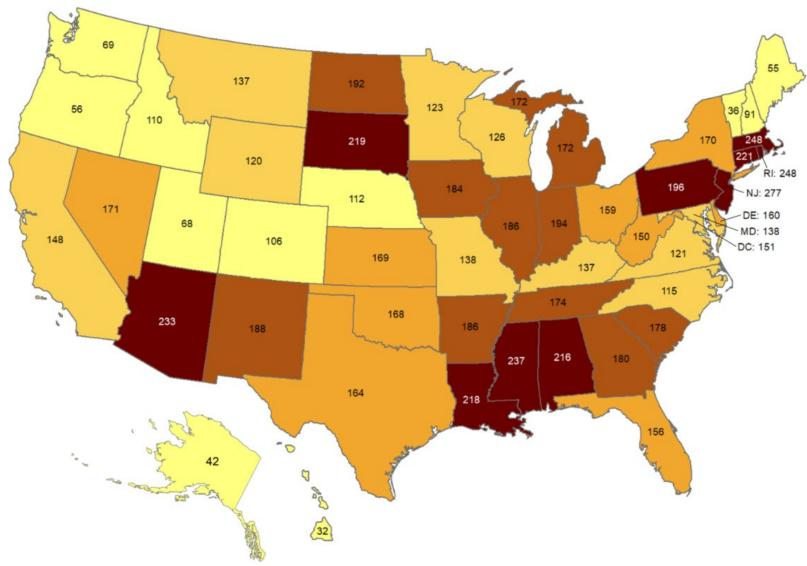


Data from CDC. Available at https://www.cdc.gov/covid-data-tracker/index.html
Data as of April 5, 2021

NOTE: CDC numbers include both Confirmed and Probable cases.

Cumulative death rate of reported COVID-19 cases

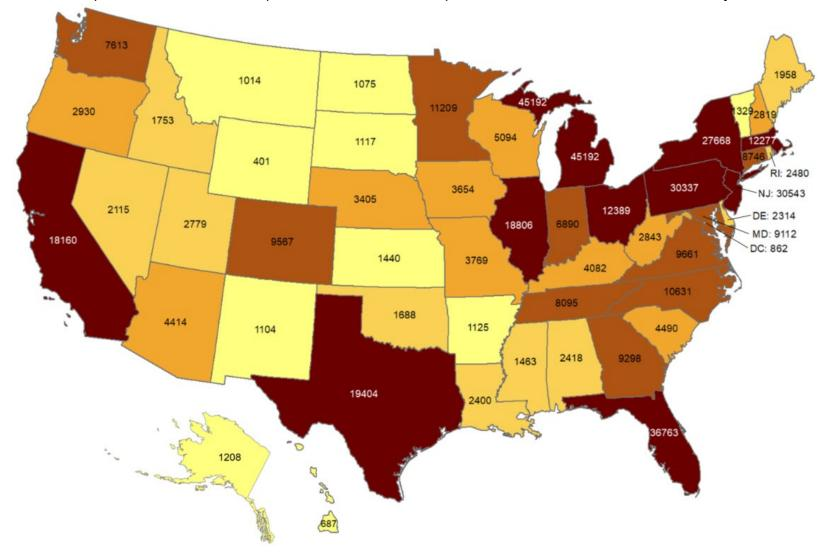
Oklahoma ranks **24** (out of all States and DC) in the cumulative death rate (per 100,000 persons) of reported COVID-19 cases in the US.



Data from CDC. Available at https://www.cdc.gov/covid-data-tracker/index.html Data as of April 5, 2021

Total number of reported COVID-19 cases in last 7 days

Oklahoma ranks **39** (out of all States and DC) in the total number of reported COVID-19 cases in the last 7 days.

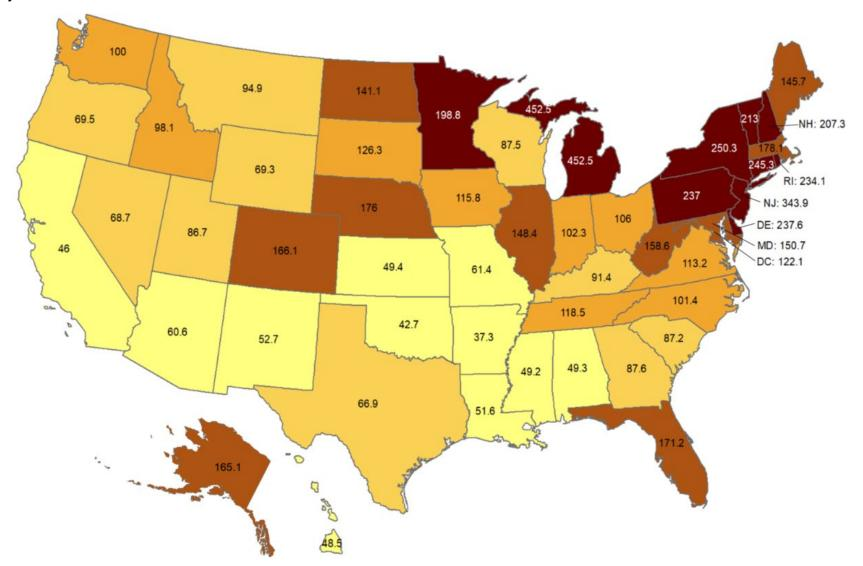


Data from CDC. Available at https://www.cdc.gov/covid-data-tracker/index.html
Data as of April 5, 2021

NOTE: CDC numbers include both Confirmed and Probable cases. Total new cases reported March 30, 2021 – April 5, 2021.

Cumulative incidence of reported COVID-19 cases in last 7 days

Oklahoma ranks **50** (out of all States and DC) in the cumulative incidence (per 100,000 persons) of reported COVID-19 cases in the last 7 days.

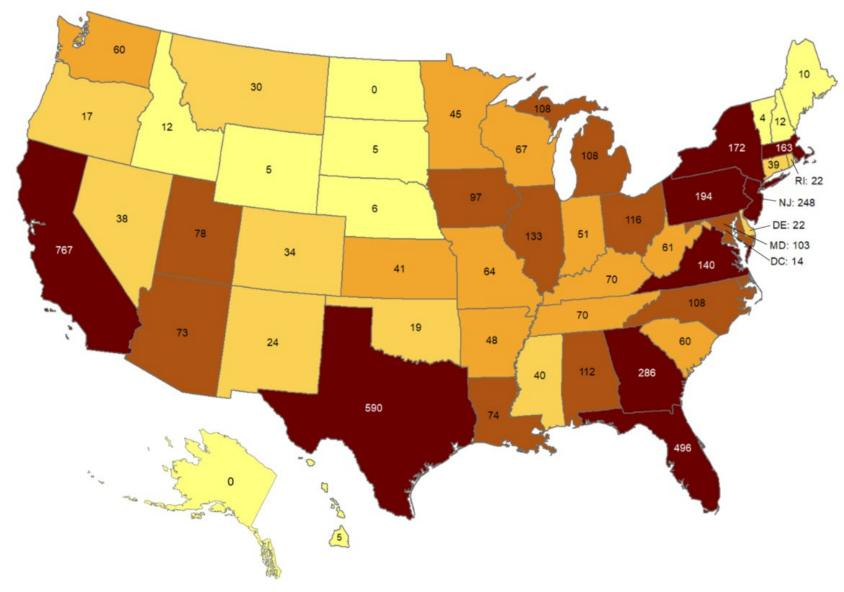


Data from CDC. Available at https://www.cdc.gov/covid-data-tracker/index.html
Data as of April 5, 2021

NOTE: Totals per 100,000 people in the last 7 days are calculated as the 7-day moving average of new cases or deaths (April 5+ 6 preceding days divided by 7) per 100,000 people using the U.S. Census Bureau, 2019.

Total number of reported COVID-19 deaths in last 7 days

Oklahoma ranks **39** (out of all States and DC) in the total number of reported COVID-19 deaths in the last 7 days.

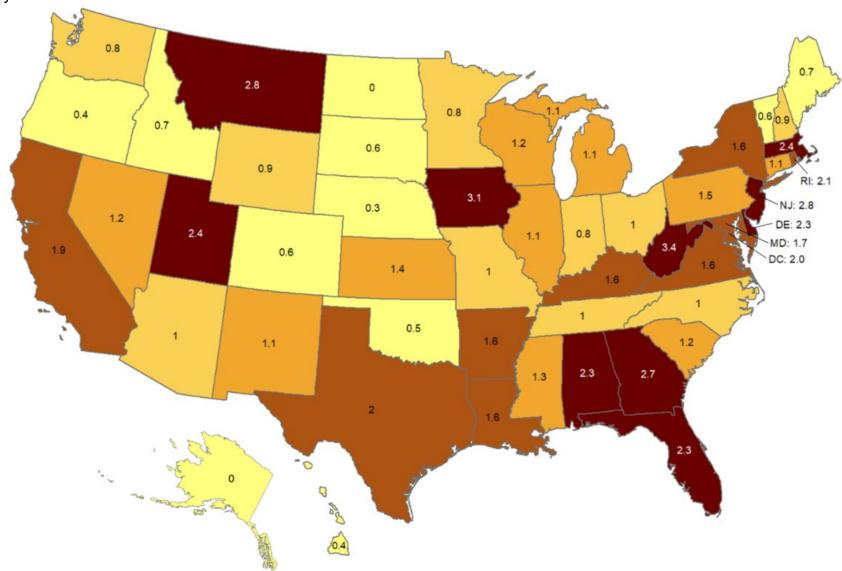


Data from CDC. Available at https://www.cdc.gov/covid-data-tracker/index.html Data as of April 5, 2021

NOTE: CDC numbers include both Confirmed and Probable cases. Total new cases reported March 30, 2021 – April 5, 2021.

Cumulative death rate of reported COVID-19 cases in last 7 days

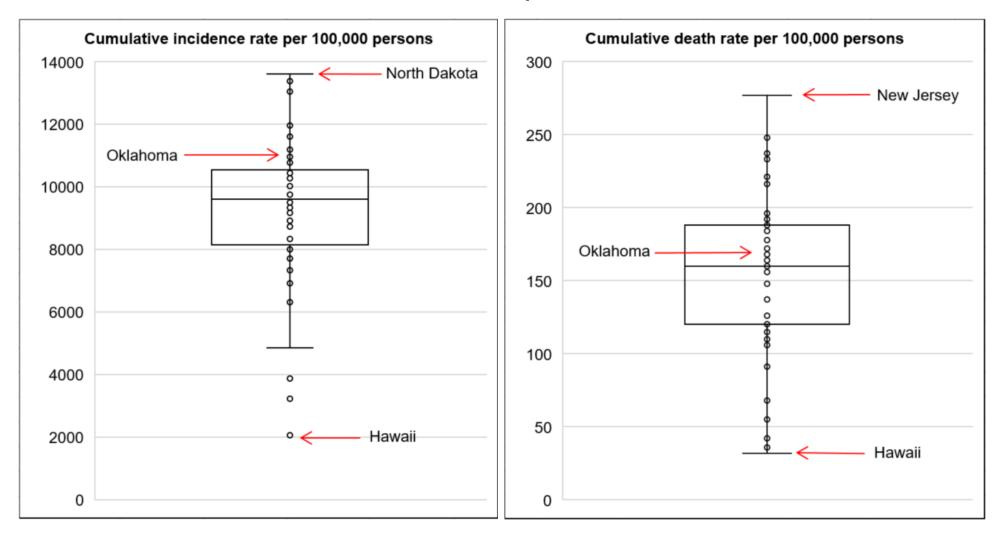
Oklahoma ranks **46** (out of all States and DC) in the cumulative death rate (per 100,000 persons) of reported COVID-19 cases in the last 7 days.



Data from CDC. Available at https://www.cdc.gov/covid-data-tracker/index.html Data as of April 5, 2021

NOTE: Totals per 100,000 people in the last 7 days are calculated as the 7-day moving average of new cases or deaths (April 5, 2021 + 6 preceding days divided by 7) per 100,000 people using the U.S. Census Bureau, 2019.

Cumulative incidence and cumulative death rate of reported COVID-19 cases



Interpretation: Oklahoma has cumulative incidence that is above the 75th percentile of the US and cumulative death rate below the 75th percentile of the US.

......

OKLAHOMA EXCESS DEATH ANALYSIS

- + indicates observed count above threshold
- Predicted number of deaths from all causes
- upper bound threshold for excess deaths

Weekly number of deaths (from all causes)

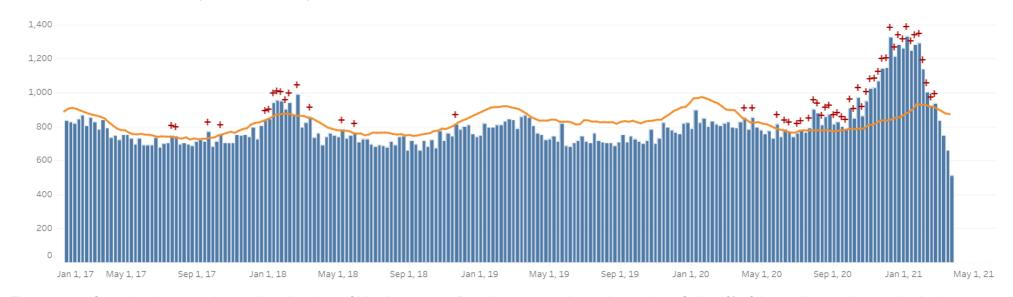


Figure notes: Contains data up to the week-ending date of March 20, 2021. Data in recent weeks are incomplete. Only 60% of the death records are submitted to NCHS within 1-days of the date of death, and completeness varies by jurisdiction.

Source: CDC, National Center for Health Statistics, https://www.cdc.gov/nchs/nvss/vsrr/covid19/excess_deaths.htm#dashboard, April 6, 2021 12:40PM

.....

COVID-19 LTC OR NURSING HOME ASSOCIATED CASES BY COUNTY

Status as of 7:00 AM April 6, 2021

Data are preliminary and are subject to change as cases are processed.

County of Residence	Cases	Recovered**	Deaths
Adair	39	30	6
Alfalfa	11	11	0
Atoka	90	82	6
Beaver	21	17	3
Beckham	165	141	16
Blaine	53	48	3
Bryan	180	143	18
Caddo	172	142	21
Canadian	233	209	16
Carter	174	139	28
Cherokee	158	127	25
Choctaw	107	98	6
Cleveland	757	620	111
Coal	72	60	8
Comanche	241	185	27
Cotton	51	42	9
Craig	46	41	3
Creek	244	216	22
Custer	239	186	46

County of Residence	Cases	Recovered**	Deaths
Delaware	235	186	41
Dewey	18	17	1
Ellis	7	7	0
Garfield	287	252	28
Garvin	90	81	7
Grady	221	185	31
Grant	15	14	1
Greer	57	47	7
Harmon	56	55	1
Harper	3	2	1
Haskell	58	50	5
Hughes	33	31	1
Jackson	118	88	20
Jefferson	29	25	3
Johnston	34	29	5
Kay	206	177	24
Kingfisher	120	102	14
Kiowa	47	36	9
Latimer	44	35	6
Le Flore	256	235	16
Lincoln	140	114	24
Logan	155	128	18
Love	31	27	2

County of Residence	Cases	Recovered**	Deaths
Major	78	65	11
Marshall	32	30	1
Mayes	121	109	5
McClain	156	139	14
McCurtain	100	73	19
McIntosh	125	102	11
Murray	58	55	2
Muskogee	413	323	44
Noble	157	152	3
Nowata	80	78	1
Okfuskee	41	39	1
Oklahoma	1,923	1,605	242
Okmulgee	95	91	1
Osage	113	98	13
Ottawa	251	225	20
Pawnee	109	86	20
Payne	152	138	8
Pittsburg	326	286	32
Pontotoc	72	60	7
Pottawatomie	224	198	21
Pushmataha	44	39	5
Roger Mills	3	1	1
Rogers	448	335	69

County of Residence	Cases	Recovered**	Deaths
Seminole	163	147	7
Sequoyah	104	87	12
Stephens	250	229	17
Texas	70	60	9
Tillman	32	29	2
Tulsa	1,487	1,167	261
Wagoner	175	152	18
Washington	344	287	44
Washita	43	38	2
Woods	39	34	5
Woodward	61	53	8
Total	13,202	11,070	1,575

^{**}Recovered: Currently not hospitalized or deceased and 14 days after onset/report.

COVID-19 LTC OR NURSING HOME ASSOCIATED CASES BY FACILITY

Status as of 7:00 AM April 6, 2021

Data are preliminary and are subject to change as cases are processed.

Facility	Cases	Recovered**	Deaths
Aberdeen Heights Assisted Living Community	14	8	3
Aberdeen Memory Care of Tulsa	6	2	4
Accel at Crystal Park	51	40	9
Ada Care Center	7	6	0
Adams PARC Post Acute Recovery Center	106	86	19
Albert Hall	7	7	0
Alcis Place	1	1	0
Ambassador Manor Nursing Center	31	16	10
Anadarko Nursing & Rehab	42	35	2
Angelwood Assisted Living and Memory Care	1	1	0
Antlers Manor	1	1	0
Arbor House Assisted Living Center - Norman	22	13	8
Arbor House Assisted Living Center of Mustang	37	28	6
Arbor House Assisted Living of Midwest City	4	3	1
Arbor House Reminisce	36	28	8
Arbor Village	10	10	0
Artesian Home	15	14	1
Ash Street Place	5	5	0
Ashbrook Village	5	5	0
Aspen Health and Rehab	13	13	0

Facility	Cases	Recovered**	Deaths
Atoka Manor	80	72	6
Autumn Leaves of Edmond	34	30	4
Autumn Leaves of Southwest Oklahoma City	3	2	1
Autumn Leaves of Tulsa	6	5	1
Avondale Cottage of Pryor	1	1	0
Avonlea Cottage of Seminole	21	20	1
Avonlea Cottage of Shawnee, LLC	10	9	0
Ayers Nursing Home	19	11	6
Ballard Nursing Center	26	19	5
Baptist Village of Hugo	61	56	3
Baptist Village of Oklahoma City	64	56	5
Baptist Village of Owasso	57	44	10
Baptist Village of Owasso AL	26	25	1
Barnsdall Nursing Home	13	12	1
Bartlesville Assisted Living	23	20	0
Bartlesville Health and Rehabilitation Community	107	84	21
Beacon Ridge	13	13	0
Beadles Nursing Home	32	27	5
Beare Manor	31	21	9
Beaver County Nursing Home	21	17	3
Beehive Homes of Broken Arrow	1	1	0
Belfair of McAlester	10	9	1
Belfair of Shawnee	2	2	0

Facility	Cases	Recovered**	Deaths
Bell Avenue Nursing Center	43	36	4
Bellarose Senior Living	8	6	2
Bellevue Health and Rehabilitation	106	85	17
Betty Ann Nursing Center	22	20	1
Beverly Place	1	1	0
Billings Fairchild Center, Inc	132	129	1
Binger Nursing and Rehabilitation	63	50	11
Blue Ridge Place	1	1	0
Blue River Healthcare, Inc	26	21	5
Boyce Manor Nursing Home	13	12	1
Bradford Village Healthcare Center: Nursing Home	20	12	4
Brentwood Extended Care & Rehab	23	18	2
Broadway Living Center	5	4	1
Broadway Manor Nursing Home	45	31	8
Broken Arrow Assisted Living	7	5	2
Broken Arrow Nursing Home, Inc.	36	30	6
Broken Bow Nursing Home	56	41	11
Brookdale Ada	4	4	0
Brookdale Bartlesville North	23	20	3
Brookdale Bartlesville South	16	13	2
Brookdale Broken Arrow	12	10	2
Brookdale Cedar Ridge	11	9	2
Brookdale Chickasha	23	17	6

Facility	Cases	Recovered**	Deaths
Brookdale Claremore	6	4	1
Brookdale Durant	27	21	2
Brookdale Edmond Danforth	20	16	4
Brookdale Edmond Santa Fe	5	5	0
Brookdale Enid	3	3	0
Brookdale Muskogee	23	12	6
Brookdale Norman	1	1	0
Brookdale Owasso	2	2	0
Brookdale Shawnee	1	0	1
Brookdale Stillwater	5	4	1
Brookdale Tulsa 71st and Sheridan	67	53	13
Brookdale Tulsa Midtown	12	6	3
Brookdale Tulsa South	5	4	1
Brookdale Village	3	2	1
Brookdale Weatherford	14	11	2
Brookridge Retirement Community	8	6	0
Brookside Nursing Center	7	7	0
Brookwood Skilled Nursing and Therapy	8	6	1
Burford Manor	16	15	0
Calera Manor, LLC	2	1	0
Callaway Nursing Home	13	13	0
Canoe Brook Ardmore	1	1	0
Capitol Hill Skilled Nursing and Therapy	48	41	7

Facility	Cases	Recovered**	Deaths
Carnegie Nursing Home, Inc.	39	30	6
Cedar Creek Nursing Center	78	72	4
Cedar Crest Manor	25	24	0
Cedarcrest Care Center	53	42	8
Center of Family Love	14	14	0
Chandler Therapy & Living Center, LLC	58	48	9
Checotah Nursing Center	8	6	1
Cherokee County Nursing Center	65	56	9
Chickasha Nursing Center, Inc	13	10	3
Chisholm Trail Assisted Living	20	17	1
Choctaw Nation Nursing Home	37	32	5
Cimarron Nursing Center	18	12	4
Cimarron Pointe Care Center	26	22	3
Claremore Skilled Nursing and Therapy	14	10	2
Cleveland Manor Nursing & Rehab	62	52	10
Clinton Therapy & Living Center	5	5	0
Colonial Manor II	59	58	1
Colonial Manor Nursing Home	23	17	4
Colonial Park Manor, LLC	5	4	0
Colonial Terrace Care Center	26	25	0
Community Health Care of Gore	11	10	0
Community Health Center	11	10	1
Copp's Residential Care, Inc	3	3	0

Facility	Cases	Recovered**	Deaths
Cordell Christian	11	10	0
Corn Heritage Village and Rehab	27	26	1
Corn Heritage Village and Rehab of Weatherford	63	52	11
Cottonwood Creek Skilled Nursing & Therapy	33	26	5
Country Club Care	89	85	4
Country Club at Woodland Hills	8	7	0
Country Lane	3	2	0
Country Place	1	1	0
Countryside Estates	16	12	2
Countrywood Assisted Living and Memory Care	12	7	4
Covenant Living at Inverness	29	25	2
Covenant Living of Bixby	5	5	0
Coweta Manor Nursing Home	70	59	11
Creek Place	3	3	0
Creekside Village	14	14	0
Cross Place	1	1	0
Cross Timbers Nursing and Rehabilitation	58	53	3
Crossroads Residential Care	16	13	1
Crystal Place, LLC	1	1	0
Dogwood Creek Retirement Center	8	5	0
Dorset Place - Assisted Living	1	1	0
Dr W F & Mada Dunaway Manor	40	35	5
Drumright Nursing Home	46	44	1

Facility	Cases	Recovered**	Deaths
Duncan Assisted Living	19	18	1
Duncan Community Residence	1	1	0
Eastgate Village Retirement Center	100	87	8
Eastwood Manor	93	89	4
Eden Care - The Greens	1	1	0
Edith Kassanavoid Gordon Assisted Living Center	2	2	0
Edmond Healthcare Center	46	36	9
El Reno Post-Acute Rehabilitation Center	10	8	2
Elk City Nursing Center	59	48	8
Elk Crossing	36	29	7
Elkwood Assisted Living and Memory Care	25	21	3
Elmbrook Home	13	9	0
Elmwood Manor Nursing Home	14	12	0
Emerald Care Center Claremore	124	105	15
Emerald Care Center Midwest	72	61	5
Emerald Care Center Southwest LLC	58	55	2
Emerald Care Center Tulsa	39	34	4
Emerald Square Assisted Living Community	3	3	0
English Village Manor	49	34	11
Enid Senior Care	14	13	1
Epworth Villa Health Services	30	28	2
Eufaula Manor Nursing and Rehabilitation Center	78	67	7
Fairfax Manor	31	25	5

Facility	Cases	Recovered**	Deaths
Fairmont Skilled Nursing and Therapy	78	72	6
Fairview Fellowship Home for Senior Citizens, Inc	86	75	9
Family Care Center of Fairland	2	2	0
Family Care Center of Kingston	19	17	1
Faye's Place	7	7	0
Featherstone Assisted Living Community of Ada	4	2	0
Featherstone Assisted Living Community of Moore	37	32	5
First Shamrock Care Center	4	4	0
Forest Hills Care and Rehabilitation Center	27	20	6
Forrest Manor Nursing Center	52	49	1
Fort Gibson Nursing Home	21	14	4
Fountain View Manor, Inc	9	9	0
FountainBrook Assisted Living and Memory Support	10	10	0
Four Seasons Rehabilitation & Care	36	29	1
Franciscan Villa	124	104	19
Garland Road Nursing and Rehab Center	9	8	1
Gatesway Foundation, Inc	3	3	0
Glade Avenue Assisted Living	4	4	0
Glade Avenue South	6	1	3
Glenhaven Retirement Village	77	69	8
Glenwood Healthcare	20	11	8
Go Ye Village Continuum of Care Retirement Community	9	4	5
Golden Age Nursing Home of Guthrie, LLC	84	60	18

Facility	Cases	Recovered**	Deaths
Golden Oaks Village	37	27	9
Grace Living Center - Buffalo	1	0	1
Grace Living Center - Clinton	19	12	4
Grace Living Center - Jenks	40	30	9
Grace Living Center - Norman	88	70	17
Grace Living Center - Stillwater	15	14	1
Grace Living Center - Tahlequah East Shawnee	4	1	2
Gracewood Health and Rehab	44	33	8
Gran Grans Place	1	1	0
Grand Lake Villa	33	20	9
Grandwood Assisted Living, LC	40	34	6
Green Country Care Center	101	88	12
Green Country Village Assisted Living Center	4	4	0
Green Tree at Sand Springs	15	14	1
Greenbrier Nursing Home	48	46	2
Greenbrier Village Residential Living, LLC	13	13	0
Gregston Nursing Home, Inc.	11	9	1
Grove Nursing Center	93	74	19
Harborchase of Oklahoma City	1	1	0
Harrah Nursing Center	48	40	6
Haskell Care Center	8	8	0
Haskell County Nursing Center, Inc	55	47	5
Hays House	37	37	0

Facility	Cases	Recovered**	Deaths
Heartsworth Center for Nursing and Rehabilitation	38	34	3
Heartsworth House Assisted Living	1	1	0
Heatheridge Residential Care Center	21	13	5
Heavener Nursing & Rehab	55	44	8
Hennessey Nursing & Rehab	79	73	6
Henryetta Community Skilled Healthcare & Rehab	6	6	0
Hensley Nursing & Rehab	36	30	5
Heritage Assisted Living	4	4	0
Heritage Community	31	26	4
Heritage Hills Living & Rehabilitation Center	70	66	2
Heritage Manor	30	29	1
Heritage Park	7	4	3
Heritage Point of Oklahoma City	2	2	0
Heritage Point of Tulsa	6	6	0
Heritage Skilled Nursing & Therapy	6	6	0
Heritage Villa Nursing Center	20	13	4
Heritage Village Nursing Home	14	11	0
Heritage at Brandon Place Health and Rehabilitation	56	47	5
High Cedar Residential Care	1	1	0
Higher Call Nursing Center	37	31	6
Highland Park Health Care	9	7	1
Hill Nursing Home, Inc	16	14	1
Hillcrest Manor Nursing Center	7	2	5

Facility	Cases	Recovered**	Deaths
Hillcrest Nursing Center	21	19	1
Hobart Nursing & Rehab	23	20	3
Holiday Heights Nursing Home	12	10	2
Home of Hope Elmwood House	1	1	0
Home of Hope Scraper House	1	0	0
Homestead Residential Care	2	2	0
Homestead of Bethany, LLC	9	7	1
Homestead of Hugo	44	40	3
Homestead of Owasso	14	14	0
Ignite Medical Resort Norman, LLC	46	34	8
Ignite Medical Resort OKC	106	91	14
Iris Memory Care of Edmond	10	7	3
Jacquelyn House	2	2	0
Jan Frances Care Center	13	12	1
John H. Johnson Care Suites	9	9	0
Kenwood Manor	23	21	1
Kingwood Skilled Nursing and Therapy	27	21	3
Lake Country Nursing Center	30	27	2
Lake Drive Care and Rehabilitation Center	41	41	0
Lakeland Manor, Inc	14	12	2
Lakeview Nursing & Rehab	20	15	2
Landmark of Midwest City Rehabilitation and Nursing	43	36	5
Lane Nursing & Ventilator Care	2	2	0

Facility	Cases	Recovered**	Deaths
Latimer Nursing Home	24	19	4
Legacy Village of Stillwater	16	16	0
Legend at 71st St	16	13	3
Legend at Council Road	7	7	0
Legend at Mingo Road	4	4	0
Legend at Rivendell	60	46	12
Leisure Village Health Care Center	49	36	11
Lexington Nursing Home	14	13	1
Liberty Place	2	2	0
Lindsay Nursing & Rehab	33	28	3
Linwood Village Nursing & Retirement Apts	14	14	0
Lyndale at Edmond	2	2	0
Magnolia Creek Skilled Nursing and Therapy	41	28	9
Mangum Skilled Nursing and Therapy	57	48	6
Maple Lawn Nursing and Rehabilitation	20	15	4
Maplewood Care Center	27	22	3
Marlow Nursing & Rehab	16	15	1
McAlester Nursing & Rehab	50	46	3
McCall's Chapel School, Inc #11	2	2	0
McCall's Chapel School, Inc #13	1	1	0
McCall's Chapel School, Inc #4	1	1	0
McCall's Chapel School, Inc #7	1	1	0
McCall's Chapel School, Inc #8	1	1	0

Facility	Cases	Recovered**	Deaths
McCall's Chapel School, Inc #9	1	1	0
McLoud Nursing Center	5	5	0
McMahon-Tomlinson Nursing Center	41	35	4
Meadow Brook Residential Care	29	28	0
Meadowbrook Nursing Center	34	28	2
Meadowlake Estates	84	70	13
Meadowlakes Retirement Village	1	1	0
Medical Park West Rehabilitation	8	5	2
Medicallodges Dewey	4	4	0
Meeker Nursing Center	50	35	15
Memorial Heights Nursing Center	27	17	7
Memorial Nursing Center	27	25	1
Memory Care Center at Emerald	13	11	1
Meridian Nursing Home	16	15	1
Miami Nursing Center, LLC	87	78	6
Mid-Del Skilled Nursing and Therapy	25	21	1
Miller's Residential Care, LLC	1	1	0
Mitchell Manor	83	79	4
Monroe Manor	11	7	2
Montereau, Inc Assisted Living	9	6	2
Montereau, Inc LTC/SNF	8	8	0
Montevista Rehabilitation and Skilled Care	21	13	3
Mooreland Heritage Manor	25	22	3

Facility	Cases	Recovered**	Deaths
Muscogee (Creek) Nation Skilled Nursing Facility	1	1	0
Muskogee Nursing Center	20	11	0
New Hope Retirement & Care Center	3	3	0
Noble Health Care Center	80	73	3
North County Assisted Living	6	4	1
North County Center for Nursing and Rehabilitation	33	30	3
North Winds Living Center	2	2	0
Northhaven Place	10	8	1
Northwest Nursing Center	3	3	0
Nowata Nursing Center	5	3	1
Oak Hills Living Center	19	17	1
Oakridge Home	11	10	1
Oakridge Nursing Center	58	46	7
Okemah Care Center	27	25	2
Oklahoma Methodist Manor AL	4	3	1
Oklahoma Methodist Manor NH	35	29	3
Oklahoma Veterans Center, Ardmore Division	30	16	12
Oklahoma Veterans Center, Claremore Division	254	180	41
Oklahoma Veterans Center, Clinton Division	151	113	30
Oklahoma Veterans Center, Lawton-Ft. Sill Division	41	30	6
Oklahoma Veterans Center, Norman Division	89	58	27
Oklahoma Veterans Center, Sulfur Division	39	38	1
Oklahoma Veterans Center, Talihina Division	30	24	4

Facility	Cases	Recovered**	Deaths
Okmulgee Terrace	1	1	0
Osage Nursing Home, LLC	30	29	1
Oxford Glen at Owasso	25	20	5
Parkhill North Nursing Home	21	18	2
Parkland Manor	1	1	0
Parkview Pointe Senior Living	1	1	0
Pauls Valley Care Center	1	1	0
Perry Green Valley Nursing Center, LLC	29	27	2
Pleasant Valley Health Care Center	78	69	4
Pocola Health & Rehab	60	56	4
Ponca City Nursing and Rehabilitation	67	59	7
Prairie House Assisted Living & Memory Care	8	5	2
Prairie Pointe at Stroud	10	9	0
Primrose Retirement Community of Shawnee	13	12	0
Primrose Retirement Community of Stillwater	3	3	0
Providence House	8	8	0
Providence Place	1	1	0
Purcell Care Center, LLC	41	34	5
Quail Creek Senior Living	23	18	4
Quail Ridge Living Center, Inc (Colcord, OK)	35	32	2
Quail Ridge Senior Living	26	19	6
Quinton Manor Nursing Home	10	10	0
RT 66 Residential Care Home, LLC	7	4	0

Facility	Cases	Recovered**	Deaths
Rainbow Health Care Community: Nursing Home	82	70	8
Rambling Oaks (Norman)	29	23	3
Rambling Oaks Courtyard Assisted Living & Memory Care	9	9	0
Ranch Terrace Nursing Home	21	19	2
Ranchwood Nursing Center	35	33	2
Reliant Living Center	19	17	1
Reliant Living Center of Del City	3	3	0
River Oaks Skilled Nursing	46	39	5
Riverside Health Services LLC	17	17	0
Robert M Greer Center	1	1	0
Rolling Hills Care Center	26	15	9
Ruth Wilson Hurley Manor	74	62	8
Saint Simeons Episcopal Home	28	24	3
Sand Plum Assisted Living Community	12	11	1
Sand Springs Nursing and Rehabilitation	6	6	0
Seiling Nursing Center	7	5	2
Seminole Care and Rehabilitation Center	89	79	5
Seminole Pioneer Nursing Home	20	20	0
Seminole Place	2	2	0
Senior Star The Brook	3	3	0
Senior Suites Healthcare	15	12	3
Senior Village	11	7	2
Sequoyah East Nursing Center, LLC	15	14	1

Facility	Cases	Recovered**	Deaths
Sequoyah Manor	55	44	9
Sequoyah Pointe Living Center	24	19	3
Shady Rest Care Center	27	27	0
Shanoan Springs Nursing and Rehabilitation	62	54	6
Share Medical Center	5	5	0
Shattuck Nursing Center	5	5	0
Shawn Manor Nursing Home	2	2	0
Shawnee Care Center	38	31	7
Shawnee Colonial Estates Nursing Home	73	63	10
Sherwood Manor Nursing Home	16	11	5
Shiloh Manor	14	14	0
Sienna Extended Care & Rehab	38	37	1
Skiatook Nursing Home	43	37	6
Skyview Nursing Center	3	2	0
Sommerset Neighborhood	23	22	1
South Park East	46	37	4
South Pointe Rehabilitation and Care Center	189	157	24
Southbrook Healthcare, Inc.	35	29	4
Southern Hills Rehabilitation Center	84	70	12
Southern Oaks Care Center	55	40	11
Southern Plaza Assisted Living and Memory Care	30	29	0
Southern Pointe Living Center	49	40	7
Southridge Place	1	1	0

Facility	Cases	Recovered**	Deaths
Spanish Cove Housing Authority	15	15	0
Spiro Nursing Home, Inc.	52	51	1
St. Ann's Skilled Nursing and Therapy	85	56	28
St. Katharine Drexel Retirement Center	10	10	0
Stilwell Nursing Home, LLC	33	26	6
Stonecreek Assisted Living and Memory Care	6	4	2
Storey Oaks	48	42	5
Stroud Health Care Center South	8	8	0
Summers Healthcare, LLC	30	28	1
Sunset Estates of Purcell	84	79	5
Tamarack Retirement Center	18	14	2
Teal Creek Assisted Living & Memory Care	6	6	0
Tealridge Assisted Living	11	11	0
Temple Manor Nursing Home	44	36	7
Ten Oaks Place	12	7	4
The Arbors Assisted Living Center	8	7	0
The Brentwood Senior Living	20	13	2
The Chateau	10	6	2
The Commons	105	95	9
The Commons - AL	2	2	0
The Cottage Extended Care	28	17	8
The Courtyards at Claremore Assisted Living	7	5	1
The Courtyards at Magnolia Creek	9	9	0

Facility	Cases	Recovered**	Deaths
The Fountains at Canterbury Health Center	34	28	3
The Gardens	16	12	4
The Gardens at Rivermont	3	3	0
The Golden Rule Home	55	50	3
The Grand at Bethany Skilled Nursing and Therapy	7	7	0
The Health Center at Concordia	29	26	2
The Health Center at Concordia ALC	8	8	0
The Heaven House Elmwood	1	1	0
The Highlands at Owasso	34	22	8
The King's Daughters & Sons Nursing Home	23	22	1
The Lakes	12	10	1
The Legend at Jefferson's Garden	1	1	0
The Linden at Stonehaven Square	17	9	7
The Living Centre	36	27	6
The Lodge at Brookline	14	12	2
The Mansion at Waterford	21	17	4
The Neighborhoods at Baptist Village of Ada	3	3	0
The Neighborhoods at Baptist Village of Elk City	9	9	0
The Neighborhoods at Baptist Village of Okmulgee	1	1	0
The Nova Center	1	1	0
The Oaks Healthcare Center	28	25	1
The Parke Assisted Living	17	15	2
The Regency Skilled Nursing and Therapy	15	13	1

Facility	Cases	Recovered**	Deaths
The Renaissance of Stillwater - Assisted Living	4	4	0
The Springs Skilled Nursing and Therapy	47	29	9
The Timbers Skilled Nursing and Therapy	67	56	8
The Veraden	9	9	0
The Villages at Southern Hills	82	61	19
The Willows	1	1	0
The Wilshire Skilled Nursing and Therapy	5	5	0
The Wolfe Living Center at Summit Ridge	16	13	1
Tidwell Living Center	1	1	0
Timberwood Assisted Living & Memory Care	1	1	0
Touchmark at Coffee Creek	26	25	1
Town Village Assisted Living	2	2	0
Town of Vici Nursing Home	18	17	1
Tulsa Assisted Living and Memory Care	3	3	0
Tulsa Nursing Center	32	26	3
Tuscany Village Nursing Center	23	20	1
Tuttle Care Center	27	25	2
University Park Skilled Nursing & Therapy	64	55	6
University Village	70	60	9
Van Buren House Assisted Living	2	1	0
Via Christi Village Ponca City	77	71	5
Vian Nursing & Rehab, LLC	22	18	2
Victorian Estates	8	7	1

Facility	Cases	Recovered**	Deaths
Village Health Care Center	11	10	1
Village Lodge of Ardmore Village	11	10	1
Village at Oakwood	8	7	1
Village on the Park	40	31	8
Villagio of Oklahoma City	1	0	1
Wagoner Health & Rehab	42	39	2
Wagoner Health & Rehab Res Care	8	7	0
Walnut Grove Living Center	70	55	13
Warr Acres Nursing Center	20	18	1
Washita Valley Living Center	35	32	3
Weatherwood Assisted Living and Memory Care	10	10	0
Wellington Parke, LLC	4	4	0
West Wind Assisted Living	21	20	1
Westbrook Gardens	6	5	1
Westbrook Healthcare, Inc	19	17	2
Westhaven Nursing Home	77	69	3
Westview Cottages	34	31	0
Wewoka Healthcare Center	12	12	0
Whispering Oaks	3	3	0
Wildewood Skilled Nursing and Therapy	6	5	1
Wildwood Care Center, Inc	37	34	3
Wilkins Health and Rehabilitation Community	20	19	0
Willow Creek Health Care	2	1	0

Facility	Cases	Recovered**	Deaths
Willow Haven Nursing Home	31	23	6
Willow Park Health Care Center	66	52	9
Willow Place	4	4	0
Willowood at Mustang Assisted Living and Memory Care	7	7	0
Wilson Nursing Center	46	38	7
Windridge Nursing and Rehabilitation Center	17	13	3
Windsor Hills Nursing Center	6	5	1
Woodland Park Home, Inc	6	4	1
Woodlands Skilled Nursing & Therapy	3	3	0
Woodview Home, Inc.	18	18	0
Woodward Skilled Nursing and Therapy	32	28	4
York Manor Nursing Home	43	39	2
Zarrow Pointe	16	11	3
Total	13,202	11,070	1,575

^{**}Recovered: Currently not hospitalized or deceased and 14 days after onset/report.

ACKNOWLEDGEMENT

The weekly report is made by possible through the efforts of county and city public health and healthcare professionals.

.....

NOTES

Every effort is made to ensure accuracy and the data is up-to-date for the time period reported.

For daily updates on COVID-19, please visit https://coronavirus.health.ok.gov/

DISCLAIMER

The purpose of publishing aggregated statistical COVID-19 data through the OSDH Dashboard, the Executive Order Report, and the Weekly Epidemiology and Surveillance Report is to support the needs of the general public in receiving important and necessary information regarding the state of the health and safety of the citizens of Oklahoma. These resources may be used only for statistical purposes and may not be used in any way that would determine the identity of any reported cases.