OKLAHOMA COVID-19 WEEKLY REPORT

Weekly Epidemiology and Surveillance Report March 21 – March 27, 2021



PURPOSE To provide up-to-date weekly epidemiological data on COVID-19 in Oklahoma.

SNAPSHOT

	Mar 21 – Mar 27	Change ¹	Total
Cases	2,404	-9.5%	437,853
Recovered cases ²	2,667	-23.1%	422,360
Deaths	103	66.1%	4,953

CAS	<u>CASES</u>		THS
Persons aged 50 and over	Females	Persons aged 50 and over	Males
34%	53%	95%	57%
of <u>cases</u>	of <u>cases</u>	of <u>deaths</u>	of <u>deaths</u>

KEY POINTS

- **2,404** cases were reported in the past week 9.5% decrease from the week before (Mar 14– Mar 20)
- 103 deaths were reported in the past week
 66.1% increase from the week before (Mar 14– Mar 20)
- 25,141 (5.7%) cases have been hospitalized
- 3,772,770 specimens have been tested in total
- 1,600,013 vaccine doses have been administered in total

The average age of cases was 41 years.

The youngest case was **less than a year old** and the oldest case was **100+ years**.

The average age of individuals who died was **75** years.

The youngest individual to die from COVID-19 was less than 15 years and the oldest was 100+ years.

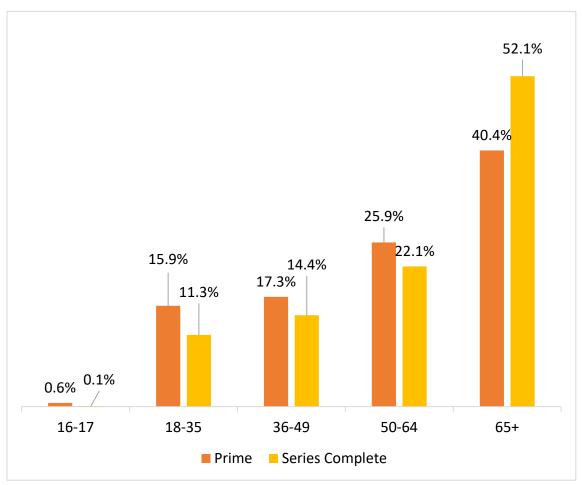
^{1.} Change from the week of Mar 14- Mar 20, 2021.

^{2.} Currently not hospitalized or deceased and 14 days after onset/report.

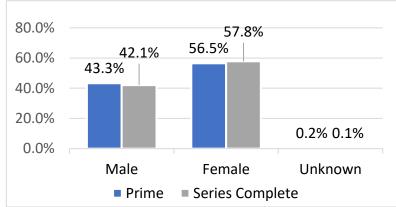
COVID- 19 VACCINE DATA BY TOTAL AND KEY METRICS

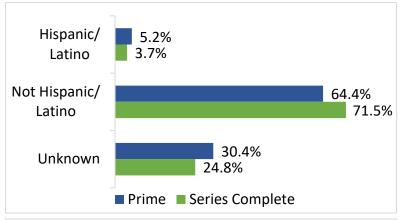
	Mar 23- Mar 29	Total Number
Doses Administered	176,679	1,600,013
- Prime	86,018	1,004,983
- Boost	90,661	595,030

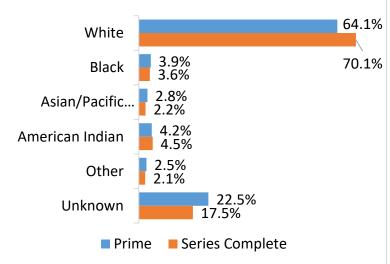
Doses administered amount does not include doses administered by federal entities in Oklahoma.



Source: COVID-19 Vaccination Reporting Specification Dataset Oklahoma State Immunization Information System (OSIIS). Data reflect information entered as of 11:59PM 3/29/2021





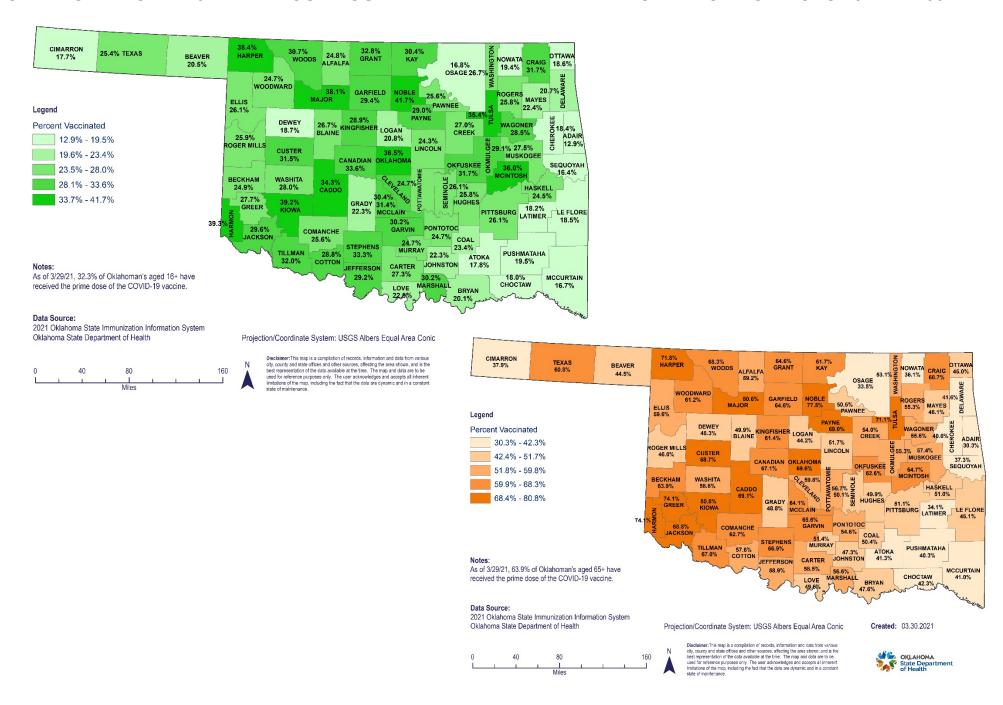


COVID- 19 VACCINE DATA

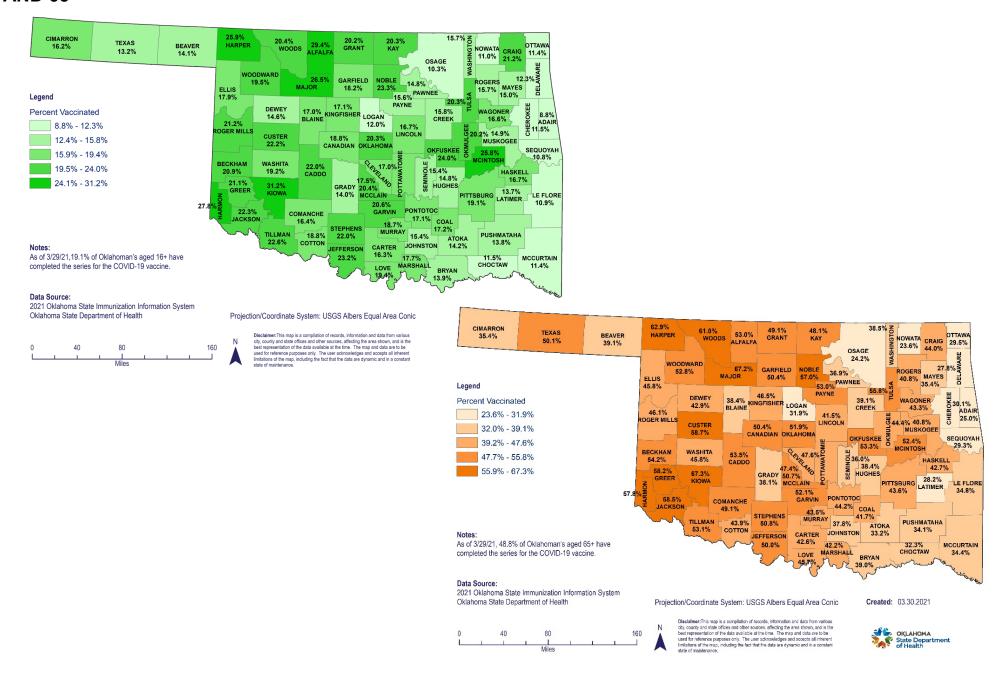
Demographic Summary	Total Population ≥16 years of age	People who received Prime Dose	People who have Completed the Series
Oklahoma	3,110,214	1,004,983 (32.3%)	595,030 (19.9%)
Gender			•
Male	1,528,522 (49.1%)	435,040 (28.5%)	250,325 (16.4%)
Female	1,582,692 (50.9%)	567,988 (35.9%)	343,978 (21.7%)
Unknown	-	1,955	727
Age Group			
16-17	105,481 (3.4%)	6,259 (5.9%)	783 (0.7%)
18-35	976,999 (31.4%)	159,521 (16.3%)	67,379 (6.9%)
36-49	675,766 (21.7%)	173,439 (25.7%)	85,418 (12.6%)
50-64	716,836 (23%)	259,989 (36.3%)	131,239 (18.3%)
65+	635,132 (20.4%)	405,726 (63.9%)	310,209 (48.8%)
Race			
White	2,366,465 (76.1%)	643,782 (27.2%)	417,247 (17.6%)
Black	236,099 (7.6%)	39,553 (16.8%)	21,187 (9.0%)
Asian/PI	82,291 (2.6%)	27,890 (33.9%)	13,013 (15.8%)
American Indian	281,001 (8.7%)	42,597 (15.7%)	26,954 (9.9%)
Other	154,358 (5%)	24,884 (16.1%)	12,395 (8.0%)
Unknown	-	226,277	104,234
Ethnicity			
Hispanic	286,504 (9.2%)	52,526 (18.3%)	22,143 (7.7%)
Not Hispanic	2,823,710 (90.8%)	646,980 (22.9%)	425,339 (15.1%)
Unknown	-	305,477	147,548

Data Source: 1.Single-race Population Estimates, United States, 2010-2019. July 1st resident population by state, age, sex, single-race, and Hispanic origin, on CDC WONDER Online Database. Vintage 2019 estimates released by U.S. Census Bureau on June 25, 2020 COVID-19 2. Vaccination Reporting Specification (CVRS) Dataset - Oklahoma State Immunization Information System (OSIIS); Data reflect information entered as of 11:59PM 3/29//2021

OKLAHOMA COVID-19 PRIME DOSE COUNTY LEVEL VACCINE ADMINISTRATION FOR AGES 16+ AND 65+



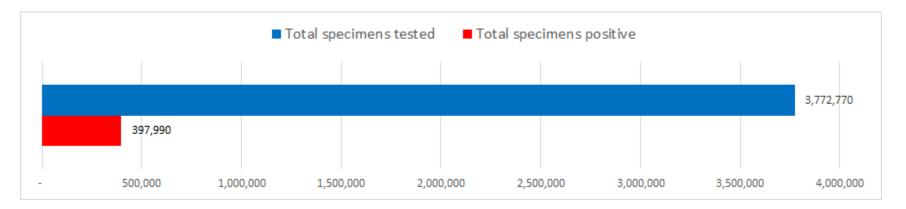
OKLAHOMA COVID-19 SERIES COMPLETE COUNTY LEVEL VACCINE ADMINISTRATION FOR AGES 16+ AND 65+



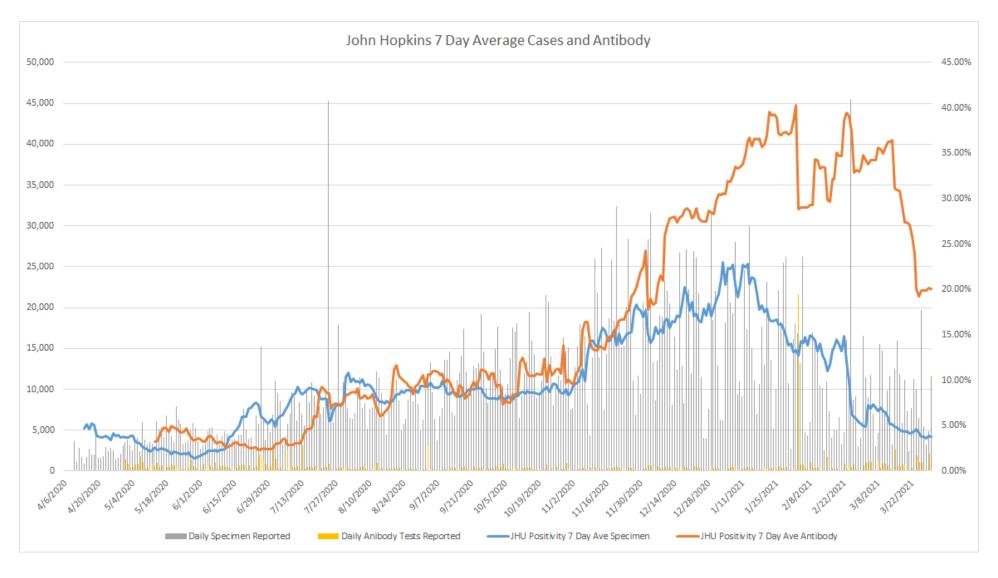
DISEASE TESTING

	Mar 24 – Mar 30	Total Number
Specimens tested, count	61,321	3,772,770
Specimens positive, count	1,532	397,990
Percent positive	2.5%	10.5%
Johns Hopkins positivity %	3.8%	11.5%
Antibody tested, count	6,512	170,641
Antibody positive, count	1,307	28,124
Antibody percent positive	20.1%	16.5%

Source: This data is obtained outside of individual case data reported to the OSDH Acute Disease Service and comes from a daily survey of state and private laboratories and facilities that are performing Covid-19 testing. Note: Specimen counts may not reflect unique individuals.



JOHNS HOPKINS 7 DAY AVERAGE POSITIVITY RATE FOR SPECIMEN AND ANTIBODY CASES



Oklahoma, March 30, 2021

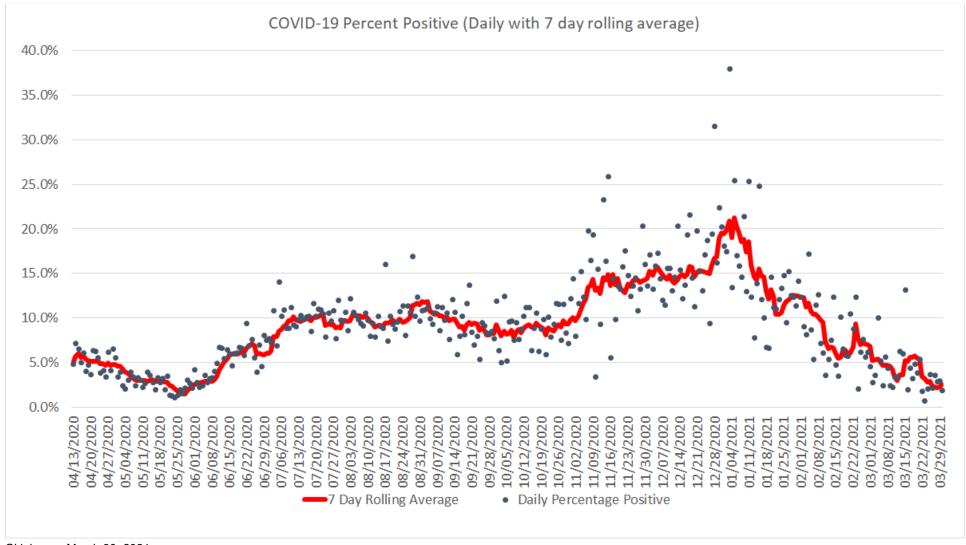
Source: This data is obtained outside of individual case data reported to the OSDH Acute Disease Service and comes from a daily survey of state and private laboratories and facilities that are performing Covid-19 testing.

Note: On July 24, 2020 fourteen labs began reporting to OSDH that had been testing since May 18, 2020.

Note: On February 3, 2021 a laboratory conducting a large amount of anti-body testing began reporting to OSDH.

Note: On February 3, 2021 fifteen labs halted reporting to OSDH; those same fifteen labs resumed reporting on February 24, 2021 aggregately.

COVID-19 TESTS DAILY PERCENT POSITIVE WITH 7 DAY ROLLING AVERAGE



Oklahoma, March 30, 2021

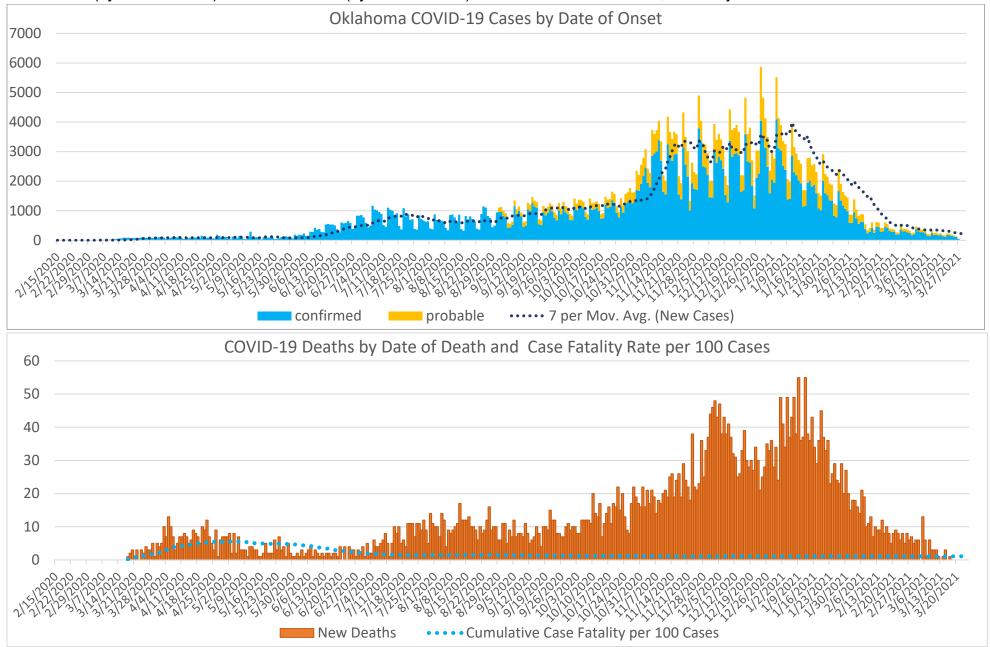
Source: This data is obtained outside of individual case data reported to the OSDH Acute Disease Service and comes from a daily survey of state and private laboratories and facilities that are performing Covid-19 testing.

EPIDEMIOLOGICAL ESTIMATES

	Estimate	Notes / Interpretation
Cases		
Cumulative incidence*	11,104.3 (per 100,000 persons)	From March 7, 2020 to March 27, 2021 there were about 11,104 (per 100,000) new cases of COVID-19 in Oklahoma.
Absolute change in cumulative incidence from previous week	-6.4 (per 100,000 persons)	Compared to March 14 – March 20 there were 6.4 (per 100,000) less cases of COVID-19 reported in Oklahoma during the past week (Mar 21– Mar 27).
Disease Severity		
Case-fatality risk (crude)	1.1%	The estimate is not adjusted for the lag time from reporting to death (i.e., delay between the time someone dies and the time their death is reported). The fatality estimate could be lower due to cases that were undiagnosed or had milder symptoms.
Cumulative Hospitalization rate (overall)	637.6 (per 100,000 persons)	About 637 people per 100,000 have ever been hospitalized for COVID-19 during this outbreak.

CASES AND DEATHS

New cases (by date of onset) and new deaths (by date of death) of COVID-19 in Oklahoma, February 2020–March 2021



Please note the different axes for new cases (top—from 0 to 7,000 for new cases) and new deaths (bottom—from 0 to 60 for new deaths). Additionally, a 7-day lag has been applied to the trend line based on information-collected to-date for 7/19 and 7/25 where within 7 days of onset date approximately 80% of the cases had been reported.

DEMOGRAPHIC INFORMATION AS OF MARCH 27, 2021

	Cases Deaths count (%) ¹ count (%) ¹			Cumulative Incidence Rate ²	Cumulative Mortality Rate ²	
0111			,			
Oklahoma	437,8	53	49	953	11,104.3	125.6
Gender						
Male	206,505	(47.2)	2821	(57.0)	10,573.5	144.4
Female	231,348	(52.8)	2132	(43.0)	11,625.3	107.1
Unknown	0	(0.0)	0	(0.0)		
Age group						
Under 1- 4	8,464	(1.9)	0	(0.0)	3,250.0	0.0
5-14	30,903	(7.1)	1	(0.0)	5,745.0	0.2
15-24	76,571	(17.5)	4	(0.1)	14,237.0	0.7
25-34	72,211	(16.5)	33	(0.7)	13,293.2	6.1
35-44	69,678	(15.9)	77	(1.6)	14,208.7	15.7
45-54	61,934	(14.1)	249	(5.0)	13,454.8	54.1
55-64	55,295	(12.6)	671	(13.5)	11,205.9	136.0
65-74	35,740	(8.2)	1262	(25.5)	9,965.3	351.9
75-84	18,690	(4.3)	1393	(28.1)	9,956.8	742.1
85+	8,363	(1.9)	1263	(25.5)	11,425.5	1725.5
Unknown	4	(0.0)				
Race						
American Indian or Alaska Native	42,513	(9.7)	425	(8.6)	13,839.6	138.4
Asian or Pacific Islander	8,021	(1.8)	61	(1.2)	9,057.9	68.9
Black or African American	23,793	(5.4)	307	(6.2)	8,270.6	106.7
Multiracial/Other	14,790	(3.4)	137	(2.8)	3,574.6	33.1
White	249,048	(56.9)	3535	(71.4)	8,751.1	124.2
Unknown	99,688	(22.8)	488	(9.9)	•	
Ethnicity	·	•		•		
Hispanic or Latino	44,068	(10.1)	255	(5.1)	10,270.4	59.4
Not Hispanic or Latino	274,973	(62.8)	3943	(79.6)	7,825.1	112.2
Unknown/Other	118,812	(27.1)	755	(15.2)	•	

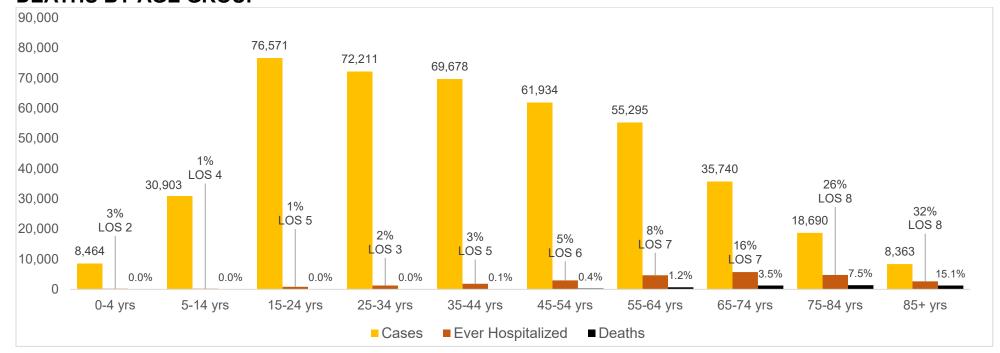
Percentages may not add up to 100 due to rounding.
 Rate per 100,000 population

AGE DISTRIBUTION OF NEW CASES/DEATHS FROM MARCH 21 – MARCH 27¹

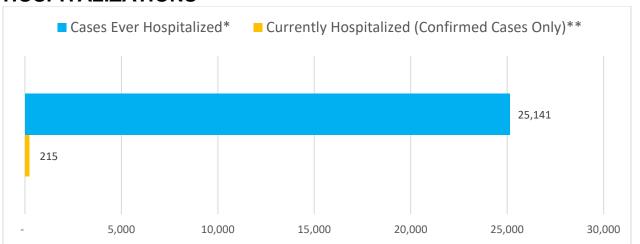
Age group	New Cases	Percentage	New Deaths	Percentage
Under 1- 4	70	2.9%	0	0.0%
5-14	218	9.1%	0	0.0%
15-24	521	21.7%	0	0.0%
25-34	436	18.1%	0	0.0%
35-44	351	14.6%	0	0.0%
45-54	314	13.1%	4	3.9%
55-64	279	11.6%	14	13.6%
65-74	126	5.2%	34	33.0%
75-84	62	2.6%	23	22.3%
85+	27	1.1%	28	27.2%

^{1.} Age distribution of cases and deaths from last reported weekly epidemiologic report (March 14- March 20)

CUMULATIVE CASES, PERCENT HOSPITALIZED, AVERAGE LENGTH OF STAY (FEB CASES) AND DEATHS BY AGE GROUP



HOSPITALIZATIONS



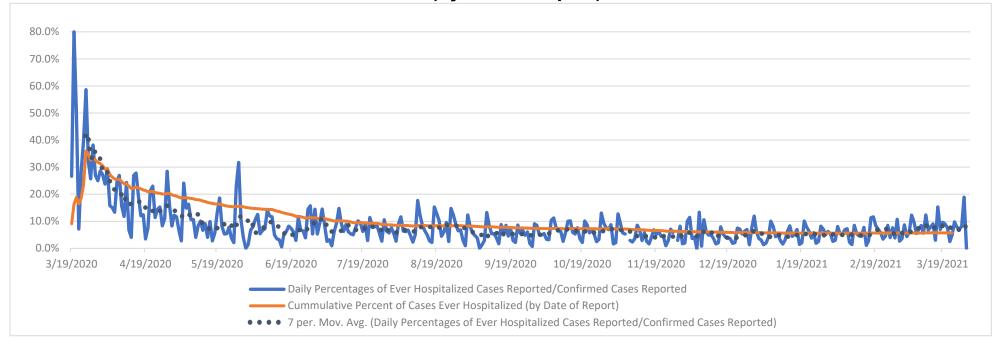
25,141 Ever Hospitalized Cases (includes discharged, deceased, currently hospitalized and recovered).

Average age of cases hospitalized: 62.4

Average age of cases not hospitalized: 39.2

^{**}Source OSDH Beds Survey. Note, facility response rate of 89% on 03/30/2021. This total reflects all cases as reported by Acute, Focus, Rehabilitation and Tribal facilities that responded to the survey on this date.





Source: OSDH Acute Disease Registry

^{*}Ever hospitalized includes discharged, deceased, currently hospitalized and recovered as of 03/30/2021.

.....

AT-RISK SETTINGS HEALTHCARE & NON-HEALTHCARE

Status	Non-Healthcare Worker count (%)	Healthcare Worker count (%)
Active	10,320 (2.4)	220 (1.4)
Deceased	4,910 (1.2)	43 (0.3)
Recovered	407,000 (96.4)	15,360 (98.3)
Total	422,230	15,623

CORRECTIONAL FACILITIES¹

	Cases (%)	Deaths (%)
Inmates	4,802 (75.8)	39 (88.6)
Staff	1,534 (24.2)	5 (11.4)
Total	6,336	44

¹Correctional facilities include prisons, jails, and juvenile detention center

LONG TERM CARE (LTC) FACILITIES²

	Cases (%)	Deaths (%)
Residents	8,239 (62.7)	1,257 (99.1)
Staff	4,904 (37.3)	12 (0.9)
Total	13,143	1,269

²Long term care facility or nursing home.

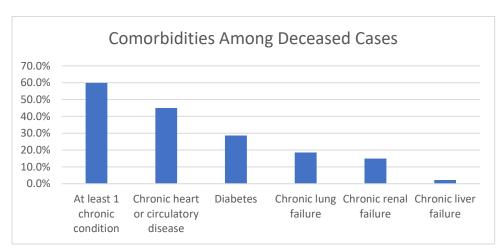
Detailed counts of LTC Cases by County and Facility can be found at the end of this report.

......

COMORBIDITIES AMONG DECEASED CASES

Comorbidities	Number (%)
At least 1 chronic condition ⁴	2,966 (59.9)
Chronic heart or circulatory disease	2,228 (45.0)
Diabetes	1,417 (28.6)
Chronic lung failure	921 (18.6)
Chronic renal failure	742 (15.0)
Chronic liver failure	112 (2.3)

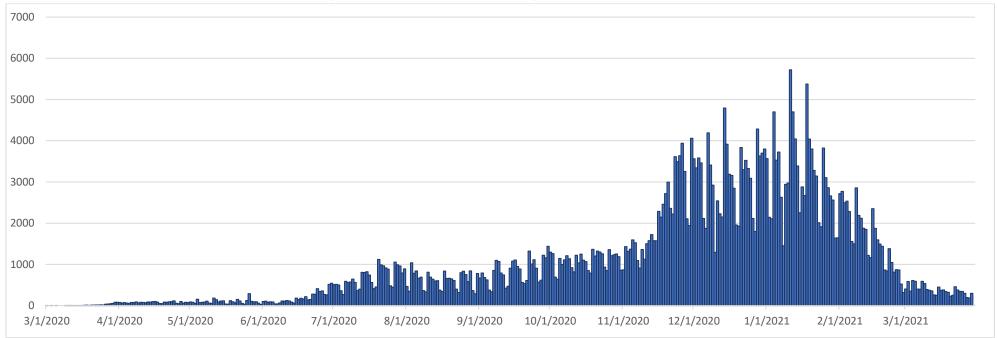
⁴Chronic conditions include chronic heart or circulatory disease, diabetes, chronic lung failure, chronic liver failure and renal failure.



.....

RECOVERED CASES

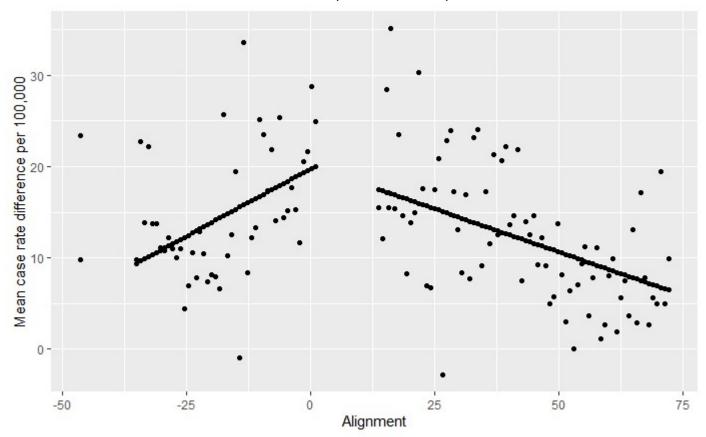
Distribution of recovered cases of COVID-19, March 2020 - March 2021, Oklahoma



Note: A recovered case is an individual currently not hospitalized or deceased AND 14 days after the onset of symptoms

IMPACT OF MASK MANDATE

Rates of COVID-19 were examined from March 17, 2020 - March 1, 2021.



All communities that implemented mask mandates at any point in that interval were identified, with a date of implementation and expiration. Rate of new cases were calculated for each day for each community with a mask mandate (determined as number of new cases divided by the estimated 2019 population). Daily rates were also calculated for all communities without mandates. The difference between these two rates were then calculated for each community for each day. Because mandates were implemented at different times, the case rate differences were then set to a Day 0 basis (i.e., day 0 equals the day the mandate went into effect). The mean (average) of the difference was then determined for each day from day -45 (45 days prior to mandate implementation) to day 90 (90 days after implementation). A difference of zero would be interpreted as the rate of new cases was equal between communities with a mask mandate and the rest of the state without mask mandates. We then examined for the trend of differences in case rates for two time periods: from D-45 to D0, and from D14 to D90. We chose D14 because of the fact that case rates cannot be expected to immediately decline, regardless of mitigation efforts.

The graph shows that from day -45 to day 0 rates were notably higher, and increasing, in those communities that would implement mandates. This indicates that leaders were responding to local events, where their case rates were outpacing the remainder of the state.

IMPACT OF MASK MANDATES (continued)

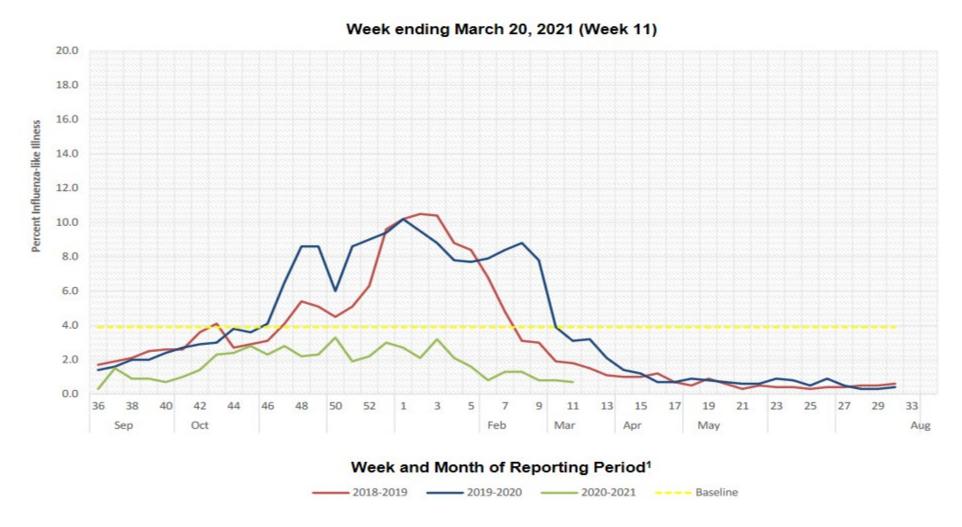
The increase in difference was approximately 0.28 additional cases per 100,000 per day. Once mask mandates were in effect, the difference between mandated communities and non-mandated communities began to shrink, converging by approximately 0.2 cases per 100,000 per day. This reversal in slope (-0.48) is highly statistically significant (p<0.0001).

This analysis included mask mandates that took effect in the summer of 2020, as well as those implemented in late fall/early winter. A similar analysis was done in January only examining those communities that had implemented mandates earlier, and very similar results were seen.

It is important to note that this is an observational study, done at an ecological level. That means that we looked at data at a community level, not for specific individuals. We cannot confirm that individuals in the mandated communities were wearing masks more frequently than individuals in communities without mandates. Nor can we confirm whether individuals who became cases did or did not wear masks regularly. As such, it is impossible to assert causation. However, the methods are scientifically rigorous, and the data are consistent and notable. The differences are not only statistically significant but also clinically meaningful. We believe that this information should be considered useful for policy makers in considering whether to adopt mandates related to masking or other mitigation efforts.

SYMPTOMS CRITERIA

WEEKLY PERCENT OF INFLUENZA-LIKE ILLNESS BASED ON TOTAL PATIENT VISITS TO SENTINEL CLINICIANS, OKLAHOMA VIRAL RESPIRATORY ILLNESS SURVEILLANCE SYSTEM, 2018-2021



¹These units correspond to the number of weeks in a year and allow for a comparison between multiple seasons.

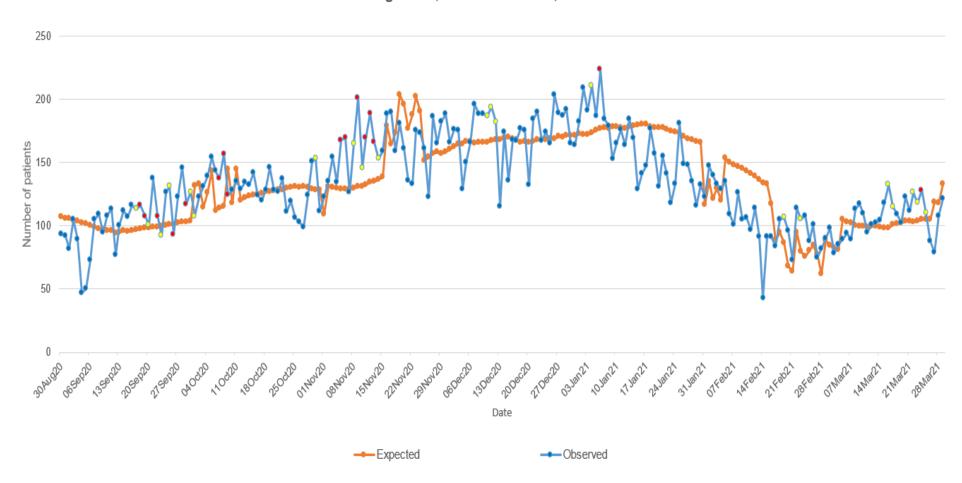
Interpretation: Data on Influenza-Like Illness (ILI) decreased to 0.7% of outpatient visits exhibiting fever with cough or sore throat. This week's value of 0.7% is below Oklahoma's baseline ILI of 3.9%.

Note: Data current up to week ending March 20, 2021 (Week 11).

Source: https://oklahoma.gov/content/dam/ok/en/health/health2/aem-documents/prevention-and-preparedness/acute-disease-service/disease-information/flu-view

COVID-19 RELATED EMERGENCY DEPARTMENT VISITS

Oklahoma State Syndromic Surveillance of COVID-19 related ED Visits August 30, 2020 – March 29, 2021

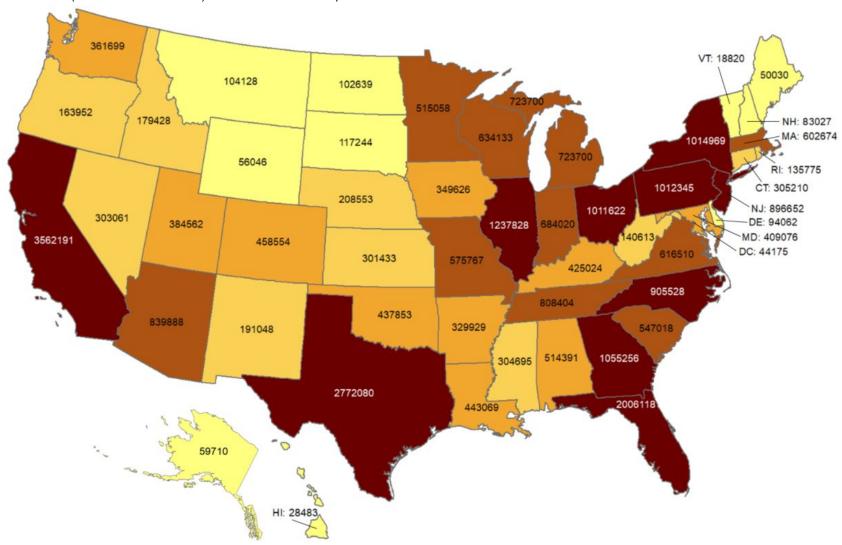


Interpretation: Data from syndromic surveillance shows that the number of COVID-19 related emergency department visits was significantly higher than the expected range on one day within the past 2 weeks as indicated by the red dot on the observed line.

OKLAHOMA IN COMPARISON

Total number of reported COVID-19 cases

Oklahoma ranks **24** (out of all States and DC) in the total number of reported COVID-19 cases in the US.

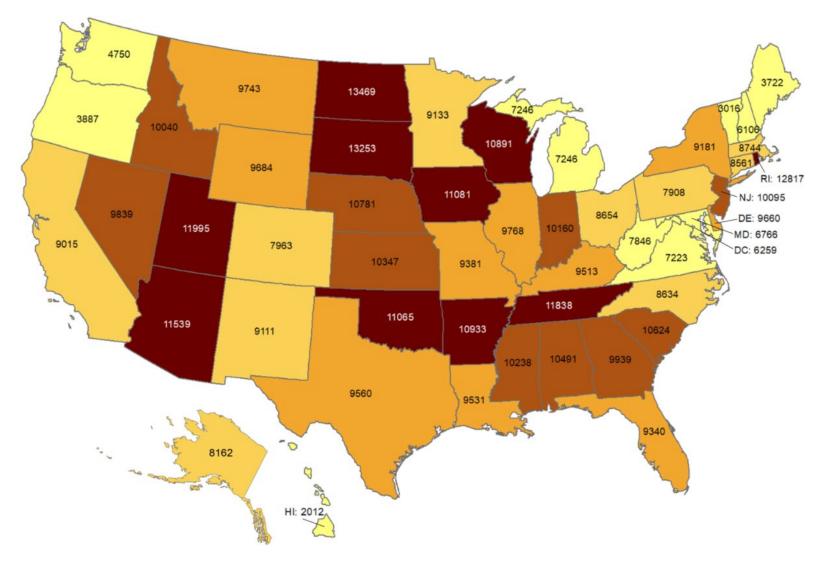


Data from CDC. Available at https://www.cdc.gov/covid-data-tracker/index.html Data as of March 29, 2021

NOTE: CDC numbers include both Confirmed and Probable cases.

Cumulative incidence of reported COVID-19 cases

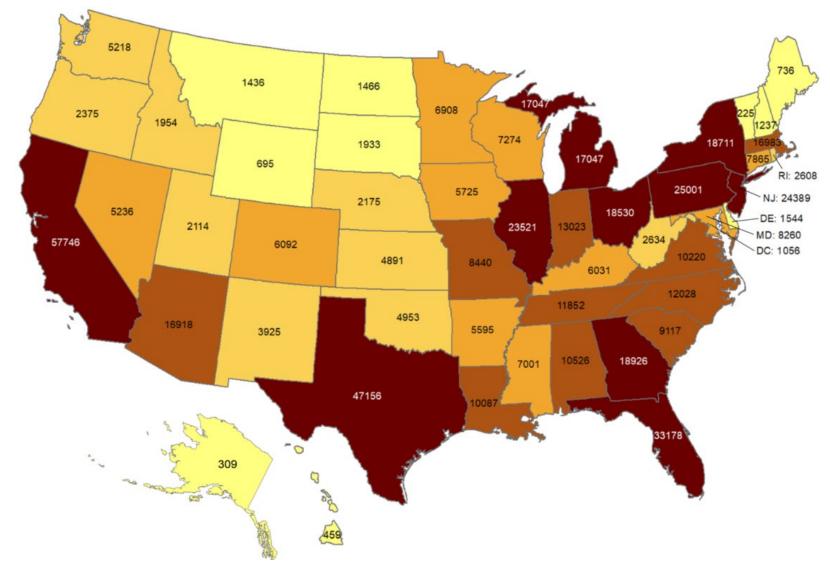
Oklahoma ranks **8** (out of all States and DC) in the cumulative incidence (per 100,000 persons) of reported COVID-19 cases in the US.



Data from CDC. Available at https://www.cdc.gov/covid-data-tracker/index.html Data as of March 29, 2021

Total number of reported COVID-19 deaths

Oklahoma ranks 32 (out of all States and DC) in the total number of reported COVID-19 deaths in the US.

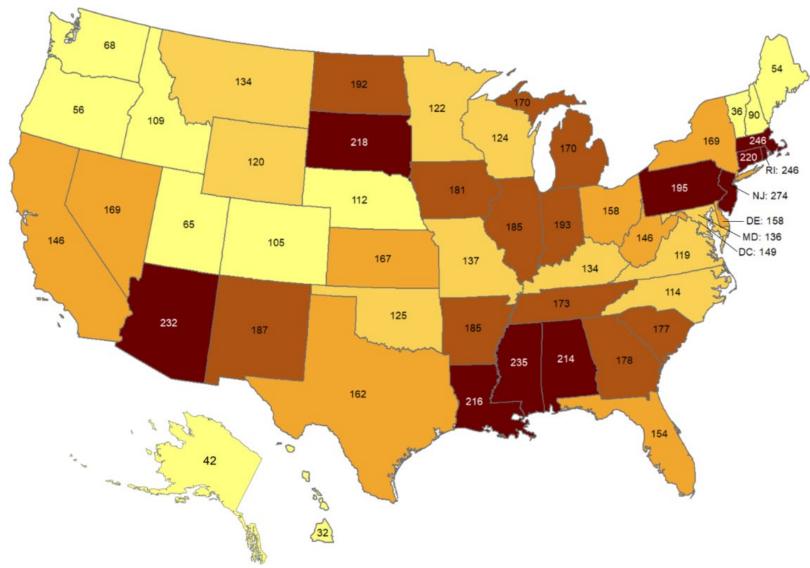


Data from CDC. Available at https://www.cdc.gov/covid-data-tracker/index.html
Data as of March 29, 2021

NOTE: CDC numbers include both Confirmed and Probable cases.

Cumulative death rate of reported COVID-19 cases

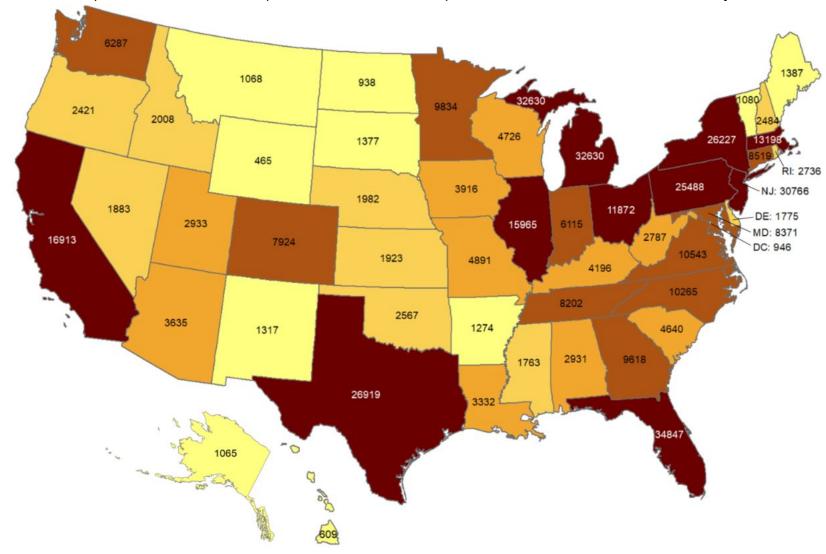
Oklahoma ranks **35** (out of all States and DC) in the cumulative death rate (per 100,000 persons) of reported COVID-19 cases in the US.



Data from CDC. Available at https://www.cdc.gov/covid-data-tracker/index.html Data as of March 29, 2021

Total number of reported COVID-19 cases in last 7 days

Oklahoma ranks **32** (out of all States and DC) in the total number of reported COVID-19 cases in the last 7 days.

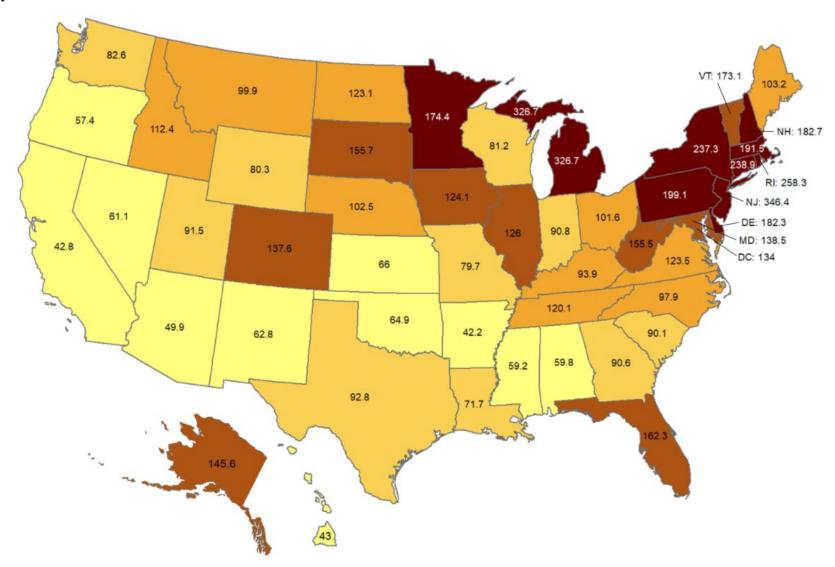


Data from CDC. Available at https://www.cdc.gov/covid-data-tracker/index.html Data as of March 29, 2021

NOTE: CDC numbers include both Confirmed and Probable cases. Total new cases reported March 23, 2021 – March 29, 2021.

Cumulative incidence of reported COVID-19 cases in last 7 days

Oklahoma ranks **42** (out of all States and DC) in the cumulative incidence (per 100,000 persons) of reported COVID-19 cases in the last 7 days.

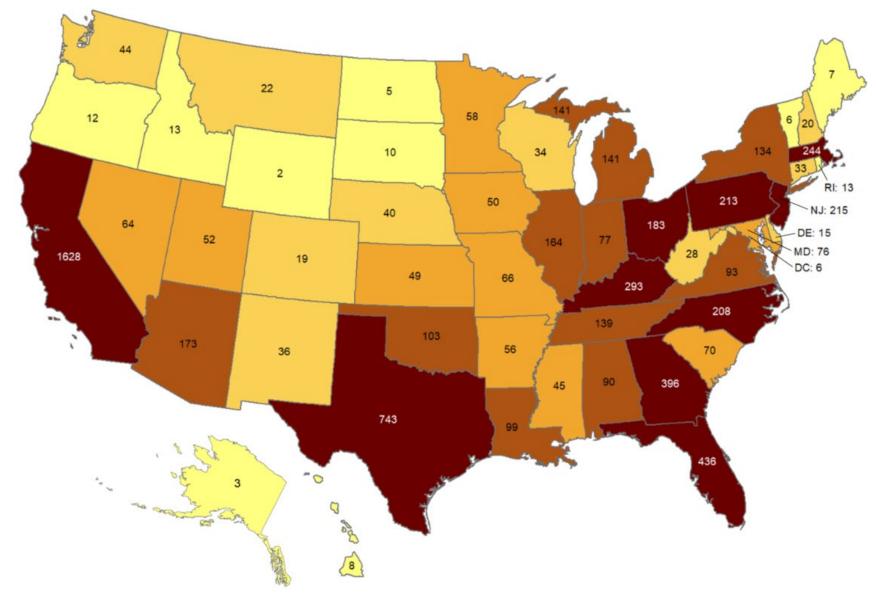


Data from CDC. Available at https://www.cdc.gov/covid-data-tracker/index.html Data as of March 29, 2021

NOTE: Totals per 100,000 people in the last 7 days are calculated as the 7-day moving average of new cases or deaths (March 29, 2021 + 6 preceding days divided by 7) per 100,000 people using the U.S. Census Bureau, 2019.

Total number of reported COVID-19 deaths in last 7 days

Oklahoma ranks 16 (out of all States and DC) in the total number of reported COVID-19 deaths in the last 7 days.

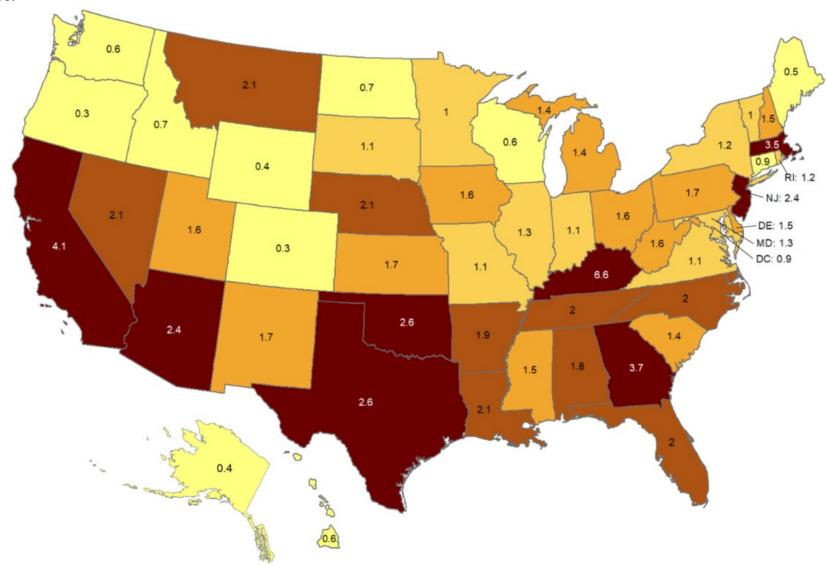


Data from CDC. Available at https://www.cdc.gov/covid-data-tracker/index.html
Data as of March 29, 2021

NOTE: CDC numbers include both Confirmed and Probable cases. Total new cases reported March 23, 2021 – March 29, 2021.

Cumulative death rate of reported COVID-19 cases in last 7 days

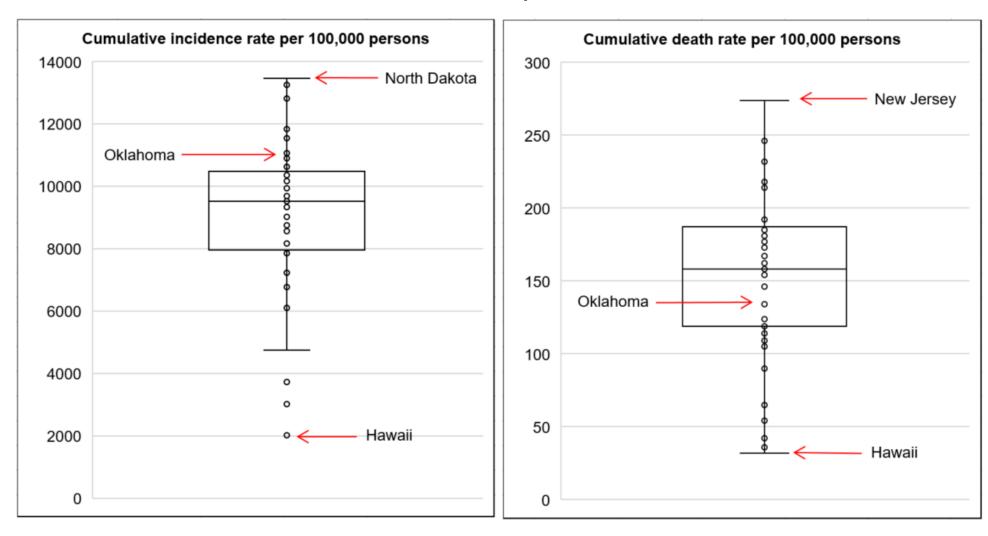
Oklahoma ranks **6** (out of all States and DC) in the cumulative death rate (per 100,000 persons) of reported COVID-19 cases in the last 7 days.



Data from CDC. Available at https://www.cdc.gov/covid-data-tracker/index.html Data as of March 29, 2021

NOTE: Totals per 100,000 people in the last 7 days are calculated as the 7-day moving average of new cases or deaths (March 29, 2021 + 6 preceding days divided by 7) per 100,000 people using the U.S. Census Bureau, 2019.

Cumulative incidence and cumulative death rate of reported COVID-19 cases



Interpretation: Oklahoma has cumulative incidence that is above the 75th percentile of the US and cumulative death rate below the median of the US.

......

OKLAHOMA EXCESS DEATH ANALYSIS

- + indicates observed count above threshold
- Predicted number of deaths from all causes
- upper bound threshold for excess deaths

Weekly number of deaths (from all causes)



Figure notes: Contains data up to the week-ending date of March 13, 2021. Data in recent weeks are incomplete. Only 60% of the death records are submitted to NCHS within 1-days of the date of death, and completeness varies by jurisdiction.

Source: CDC, National Center for Health Statistics, https://www.cdc.gov/nchs/nvss/vsrr/covid19/excess_deaths.htm#dashboard, Mar 30, 2021 12PM

.....

COVID-19 LTC OR NURSING HOME ASSOCIATED CASES BY COUNTY

Status as of 7:00 AM March 30, 2021

Data are preliminary and are subject to change as cases are processed.

County of Residence	Cases	Recovered**	Deaths
Adair	39	31	5
Alfalfa	11	11	0
Atoka	90	82	5
Beaver	20	16	3
Beckham	164	143	13
Blaine	53	50	1
Bryan	180	145	16
Caddo	172	143	20
Canadian	232	211	12
Carter	171	144	22
Cherokee	158	134	17
Choctaw	107	99	5
Cleveland	757	631	96
Coal	72	60	8
Comanche	241	188	23
Cotton	51	42	9
Craig	46	41	2
Creek	244	218	18
Custer	239	192	40

County of Residence	Cases	Recovered**	Deaths
Delaware	233	189	35
Dewey	18	17	1
Ellis	7	7	0
Garfield	286	261	18
Garvin	90	82	6
Grady	220	188	27
Grant	15	14	1
Greer	57	47	7
Harmon	55	54	1
Harper	2	2	0
Haskell	58	52	3
Hughes	33	32	0
Jackson	117	88	18
Jefferson	28	25	3
Johnston	34	32	2
Kay	206	180	20
Kingfisher	119	102	8
Kiowa	47	39	5
Latimer	44	36	5
Le Flore	254	235	14
Lincoln	140	114	23
Logan	155	134	10
Love	30	27	1

County of Residence	Cases	Recovered**	Deaths
Major	78	70	5
Marshall	31	30	1
Mayes	121	112	2
McClain	156	140	13
McCurtain	100	74	18
McIntosh	123	100	9
Murray	58	56	1
Muskogee	412	334	30
Noble	157	151	3
Nowata	80	78	1
Okfuskee	41	40	0
Oklahoma	1,918	1,634	202
Okmulgee	95	92	0
Osage	111	100	9
Ottawa	250	226	14
Pawnee	109	89	16
Payne	152	138	7
Pittsburg	326	290	28
Pontotoc	70	63	4
Pottawatomie	222	200	16
Pushmataha	44	40	4
Roger Mills	3	1	1
Rogers	448	343	58

County of Residence	Cases	Recovered**	Deaths
Seminole	161	149	5
Sequoyah	103	90	8
Stephens	247	233	9
Texas	70	62	7
Tillman	31	28	2
Tulsa	1,476	1,203	207
Wagoner	174	154	16
Washington	343	289	42
Washita	43	38	1
Woods	38	35	3
Woodward	57	52	4
Total	13,143	11,272	1,269

^{**}Recovered: Currently not hospitalized or deceased and 14 days after onset/report.

COVID-19 LTC OR NURSING HOME ASSOCIATED CASES BY FACILITY

Status as of 7:00 AM March 30, 2021

Data are preliminary and are subject to change as cases are processed.

Facility	Cases	Recovered**	Deaths
Aberdeen Heights Assisted Living Community	14	10	1
Aberdeen Memory Care of Tulsa	6	2	3
Accel at Crystal Park	51	41	8
Ada Care Center	7	6	0
Adams PARC Post Acute Recovery Center	106	87	16
Albert Hall	7	7	0
Alcis Place	1	1	0
Ambassador Manor Nursing Center	29	19	5
Anadarko Nursing & Rehab	42	35	2
Angelwood Assisted Living and Memory Care	1	1	0
Antlers Manor	1	1	0
Arbor House Assisted Living Center - Norman	22	14	7
Arbor House Assisted Living Center of Mustang	37	29	5
Arbor House Assisted Living of Midwest City	4	2	0
Arbor House Reminisce	36	28	8
Arbor Village	10	10	0
Artesian Home	15	14	1
Ash Street Place	5	5	0
Ashbrook Village	5	5	0
Aspen Health and Rehab	13	13	0

Facility	Cases	Recovered**	Deaths
Atoka Manor	80	72	5
Autumn Leaves of Edmond	34	30	4
Autumn Leaves of Southwest Oklahoma City	3	2	1
Autumn Leaves of Tulsa	6	5	1
Avondale Cottage of Pryor	1	1	0
Avonlea Cottage of Seminole	21	20	1
Avonlea Cottage of Shawnee, LLC	10	9	0
Ayers Nursing Home	19	13	3
Ballard Nursing Center	25	21	3
Baptist Village of Hugo	61	57	2
Baptist Village of Oklahoma City	64	57	4
Baptist Village of Owasso	57	45	8
Baptist Village of Owasso AL	26	25	0
Barnsdall Nursing Home	13	12	1
Bartlesville Assisted Living	23	20	0
Bartlesville Health and Rehabilitation Community	107	84	21
Beacon Ridge	13	13	0
Beadles Nursing Home	31	28	3
Beare Manor	31	23	7
Beaver County Nursing Home	20	16	3
Beehive Homes of Broken Arrow	1	1	0
Belfair of McAlester	10	9	1
Belfair of Shawnee	2	2	0

Facility	Cases	Recovered**	Deaths
Bell Avenue Nursing Center	42	37	2
Bellarose Senior Living	8	6	2
Bellevue Health and Rehabilitation	106	88	14
Betty Ann Nursing Center	22	21	0
Beverly Place	1	1	0
Billings Fairchild Center, Inc	132	128	1
Binger Nursing and Rehabilitation	63	50	11
Blue Ridge Place	1	1	0
Blue River Healthcare, Inc	26	24	2
Boyce Manor Nursing Home	13	13	0
Bradford Village Healthcare Center: Nursing Home	20	14	2
Brentwood Extended Care & Rehab	23	19	1
Broadway Living Center	5	4	1
Broadway Manor Nursing Home	45	31	8
Broken Arrow Assisted Living	7	5	2
Broken Arrow Nursing Home, Inc.	36	31	5
Broken Bow Nursing Home	56	41	11
Brookdale Ada	4	4	0
Brookdale Bartlesville North	23	20	3
Brookdale Bartlesville South	15	13	2
Brookdale Broken Arrow	12	10	2
Brookdale Cedar Ridge	11	10	1
Brookdale Chickasha	22	16	6

Facility	Cases	Recovered**	Deaths
Brookdale Claremore	6	4	1
Brookdale Durant	27	21	2
Brookdale Edmond Danforth	20	18	2
Brookdale Edmond Santa Fe	5	5	0
Brookdale Enid	3	3	0
Brookdale Muskogee	23	12	6
Brookdale Norman	1	1	0
Brookdale Owasso	2	2	0
Brookdale Shawnee	1	0	1
Brookdale Stillwater	5	4	1
Brookdale Tulsa 71st and Sheridan	67	54	12
Brookdale Tulsa Midtown	12	6	2
Brookdale Tulsa South	5	4	1
Brookdale Village	3	3	0
Brookdale Weatherford	14	11	2
Brookridge Retirement Community	8	6	0
Brookside Nursing Center	7	7	0
Brookwood Skilled Nursing and Therapy	8	6	1
Burford Manor	16	15	0
Calera Manor, LLC	2	1	0
Callaway Nursing Home	13	13	0
Canoe Brook Ardmore	1	1	0
Capitol Hill Skilled Nursing and Therapy	48	40	7

Facility	Cases	Recovered**	Deaths
Carnegie Nursing Home, Inc.	39	30	6
Cedar Creek Nursing Center	78	73	3
Cedar Crest Manor	25	24	0
Cedarcrest Care Center	53	41	8
Center of Family Love	14	8	0
Chandler Therapy & Living Center, LLC	58	48	9
Checotah Nursing Center	8	6	0
Cherokee County Nursing Center	65	61	4
Chickasha Nursing Center, Inc	13	10	3
Chisholm Trail Assisted Living	20	18	0
Choctaw Nation Nursing Home	37	33	4
Cimarron Nursing Center	17	13	2
Cimarron Pointe Care Center	26	22	2
Claremore Skilled Nursing and Therapy	14	10	2
Cleveland Manor Nursing & Rehab	62	54	8
Clinton Therapy & Living Center	5	5	0
Colonial Manor II	58	57	1
Colonial Manor Nursing Home	23	17	4
Colonial Park Manor, LLC	5	4	0
Colonial Terrace Care Center	26	24	0
Community Health Care of Gore	11	10	0
Community Health Center	11	10	1
Copp's Residential Care, Inc	3	3	0

Facility	Cases	Recovered**	Deaths
Cordell Christian	11	10	0
Corn Heritage Village and Rehab	27	26	1
Corn Heritage Village and Rehab of Weatherford	63	56	7
Cottonwood Creek Skilled Nursing & Therapy	33	28	3
Country Club Care	89	87	2
Country Club at Woodland Hills	8	7	0
Country Lane	3	2	0
Country Place	1	1	0
Countryside Estates	16	13	1
Countrywood Assisted Living and Memory Care	12	9	2
Covenant Living at Inverness	29	26	1
Covenant Living of Bixby	5	5	0
Coweta Manor Nursing Home	70	59	11
Creek Place	3	3	0
Creekside Village	14	14	0
Cross Place	1	1	0
Cross Timbers Nursing and Rehabilitation	58	53	3
Crossroads Residential Care	15	12	1
Crystal Place, LLC	1	1	0
Dogwood Creek Retirement Center	8	5	0
Dorset Place - Assisted Living	1	1	0
Dr W F & Mada Dunaway Manor	40	35	5
Drumright Nursing Home	46	44	1

Facility	Cases	Recovered**	Deaths
Duncan Assisted Living	19	18	0
Duncan Community Residence	1	1	0
Eastgate Village Retirement Center	100	92	3
Eastwood Manor	93	91	2
Eden Care - The Greens	1	1	0
Edith Kassanavoid Gordon Assisted Living Center	2	2	0
Edmond Healthcare Center	46	36	9
El Reno Post-Acute Rehabilitation Center	10	8	2
Elk City Nursing Center	59	48	8
Elk Crossing	34	29	4
Elkwood Assisted Living and Memory Care	25	21	2
Elmbrook Home	9	9	0
Elmwood Manor Nursing Home	13	12	0
Emerald Care Center Claremore	124	109	9
Emerald Care Center Midwest	71	60	4
Emerald Care Center Southwest LLC	58	55	2
Emerald Care Center Tulsa	39	37	1
Emerald Square Assisted Living Community	3	3	0
English Village Manor	49	35	9
Enid Senior Care	14	13	1
Epworth Villa Health Services	30	28	2
Eufaula Manor Nursing and Rehabilitation Center	77	66	7
Fairfax Manor	29	27	1

Facility	Cases	Recovered**	Deaths
Fairmont Skilled Nursing and Therapy	78	73	5
Fairview Fellowship Home for Senior Citizens, Inc	86	80	3
Family Care Center of Fairland	2	2	0
Family Care Center of Kingston	18	17	1
Faye's Place	7	7	0
Featherstone Assisted Living Community of Ada	3	2	0
Featherstone Assisted Living Community of Moore	37	32	5
First Shamrock Care Center	4	4	0
Forest Hills Care and Rehabilitation Center	26	20	3
Forrest Manor Nursing Center	52	50	0
Fort Gibson Nursing Home	20	17	1
Fountain View Manor, Inc	9	9	0
FountainBrook Assisted Living and Memory Support	10	10	0
Four Seasons Rehabilitation & Care	36	29	1
Franciscan Villa	123	106	17
Garland Road Nursing and Rehab Center	9	9	0
Gatesway Foundation, Inc	3	3	0
Glade Avenue Assisted Living	4	4	0
Glade Avenue South	6	2	2
Glenhaven Retirement Village	77	70	7
Glenwood Healthcare	20	12	7
Go Ye Village Continuum of Care Retirement Community	9	5	4
Golden Age Nursing Home of Guthrie, LLC	84	66	10

Facility	Cases	Recovered**	Deaths
Golden Oaks Village	37	27	8
Grace Living Center - Clinton	19	14	2
Grace Living Center - Jenks	39	30	8
Grace Living Center - Norman	88	73	14
Grace Living Center - Stillwater	15	14	1
Grace Living Center - Tahlequah East Shawnee	4	2	1
Gracewood Health and Rehab	44	34	7
Gran Grans Place	1	1	0
Grand Lake Villa	33	20	7
Grandwood Assisted Living, LC	39	34	5
Green Country Care Center	100	93	6
Green Country Village Assisted Living Center	4	4	0
Green Tree at Sand Springs	15	14	1
Greenbrier Nursing Home	48	46	2
Greenbrier Village Residential Living, LLC	13	13	0
Gregston Nursing Home, Inc.	10	9	1
Grove Nursing Center	93	75	18
Harborchase of Oklahoma City	1	1	0
Harrah Nursing Center	48	42	4
Haskell Care Center	8	8	0
Haskell County Nursing Center, Inc	55	49	3
Hays House	37	37	0
Heartsworth Center for Nursing and Rehabilitation	38	34	3

Facility	Cases	Recovered**	Deaths
Heartsworth House Assisted Living	1	1	0
Heatheridge Residential Care Center	21	14	4
Heavener Nursing & Rehab	55	44	8
Hennessey Nursing & Rehab	79	75	4
Henryetta Community Skilled Healthcare & Rehab	6	6	0
Hensley Nursing & Rehab	36	30	5
Heritage Assisted Living	4	4	0
Heritage Community	31	28	2
Heritage Hills Living & Rehabilitation Center	70	67	1
Heritage Manor	30	29	1
Heritage Park	7	4	3
Heritage Point of Oklahoma City	2	2	0
Heritage Point of Tulsa	6	6	0
Heritage Skilled Nursing & Therapy	6	6	0
Heritage Villa Nursing Center	20	13	4
Heritage Village Nursing Home	13	11	0
Heritage at Brandon Place Health and Rehabilitation	56	47	4
High Cedar Residential Care	1	1	0
Higher Call Nursing Center	37	32	5
Highland Park Health Care	9	8	0
Hill Nursing Home, Inc	16	14	1
Hillcrest Manor Nursing Center	7	2	5
Hillcrest Nursing Center	21	19	1

Facility	Cases	Recovered**	Deaths
Hobart Nursing & Rehab	23	21	2
Holiday Heights Nursing Home	12	10	2
Home of Hope Elmwood House	1	1	0
Home of Hope Scraper House	1	0	0
Homestead Residential Care	2	2	0
Homestead of Bethany, LLC	9	7	1
Homestead of Hugo	44	40	3
Homestead of Owasso	14	14	0
Ignite Medical Resort Norman, LLC	47	35	7
Ignite Medical Resort OKC	106	93	12
Iris Memory Care of Edmond	10	9	1
Jacquelyn House	2	2	0
Jan Frances Care Center	13	13	0
John H. Johnson Care Suites	9	9	0
Kenwood Manor	23	21	1
Kingwood Skilled Nursing and Therapy	25	20	2
Lake Country Nursing Center	30	28	1
Lake Drive Care and Rehabilitation Center	41	41	0
Lakeland Manor, Inc	13	11	1
Lakeview Nursing & Rehab	20	15	2
Landmark of Midwest City Rehabilitation and Nursing	43	36	5
Lane Nursing & Ventilator Care	2	2	0
Latimer Nursing Home	24	19	4

Facility	Cases	Recovered**	Deaths
Legacy Village of Stillwater	16	16	0
Legend at 71st St	16	15	1
Legend at Council Road	7	7	0
Legend at Mingo Road	4	4	0
Legend at Rivendell	60	50	7
Leisure Village Health Care Center	49	40	7
Lexington Nursing Home	14	13	1
Liberty Place	2	2	0
Lindsay Nursing & Rehab	33	29	2
Linwood Village Nursing & Retirement Apts	14	14	0
Lyndale at Edmond	2	2	0
Magnolia Creek Skilled Nursing and Therapy	40	27	9
Mangum Skilled Nursing and Therapy	57	48	6
Maple Lawn Nursing and Rehabilitation	20	17	2
Maplewood Care Center	26	22	3
Marlow Nursing & Rehab	16	15	1
McAlester Nursing & Rehab	50	47	2
McCall's Chapel School, Inc #11	2	2	0
McCall's Chapel School, Inc #13	1	1	0
McCall's Chapel School, Inc #4	1	1	0
McCall's Chapel School, Inc #7	1	1	0
McCall's Chapel School, Inc #8	1	1	0
McCall's Chapel School, Inc #9	1	1	0

Facility	Cases	Recovered**	Deaths
McLoud Nursing Center	5	5	0
McMahon-Tomlinson Nursing Center	41	36	3
Meadow Brook Residential Care	28	27	0
Meadowbrook Nursing Center	34	30	0
Meadowlake Estates	84	74	8
Meadowlakes Retirement Village	1	1	0
Medical Park West Rehabilitation	8	5	2
Medicallodges Dewey	4	4	0
Meeker Nursing Center	50	35	14
Memorial Heights Nursing Center	27	18	6
Memorial Nursing Center	26	24	1
Memory Care Center at Emerald	13	11	1
Meridian Nursing Home	16	16	0
Miami Nursing Center, LLC	87	79	4
Mid-Del Skilled Nursing and Therapy	25	22	0
Miller's Residential Care, LLC	1	1	0
Mitchell Manor	83	79	4
Monroe Manor	11	7	2
Montereau, Inc Assisted Living	9	7	1
Montereau, Inc LTC/SNF	8	7	0
Montevista Rehabilitation and Skilled Care	21	14	2
Mooreland Heritage Manor	21	20	1
Muscogee (Creek) Nation Skilled Nursing Facility	1	1	0

Facility	Cases	Recovered**	Deaths
Muskogee Nursing Center	20	11	0
New Hope Retirement & Care Center	3	3	0
Noble Health Care Center	80	74	2
North County Assisted Living	6	4	1
North County Center for Nursing and Rehabilitation	33	31	2
North Winds Living Center	2	2	0
Northhaven Place	10	8	1
Northwest Nursing Center	3	3	0
Nowata Nursing Center	4	3	0
Oak Hills Living Center	19	17	1
Oakridge Home	11	10	1
Oakridge Nursing Center	58	46	7
Okemah Care Center	27	27	0
Oklahoma Methodist Manor AL	4	4	0
Oklahoma Methodist Manor NH	34	28	3
Oklahoma Veterans Center, Ardmore Division	30	17	11
Oklahoma Veterans Center, Claremore Division	254	181	40
Oklahoma Veterans Center, Clinton Division	151	114	29
Oklahoma Veterans Center, Lawton-Ft. Sill Division	41	31	4
Oklahoma Veterans Center, Norman Division	88	58	25
Oklahoma Veterans Center, Sulfur Division	39	39	0
Oklahoma Veterans Center, Talihina Division	30	25	3
Okmulgee Terrace	1	1	0

Facility	Cases	Recovered**	Deaths
Osage Nursing Home, LLC	30	29	1
Oxford Glen at Owasso	25	20	5
Parkhill North Nursing Home	21	18	2
Parkland Manor	1	1	0
Parkview Pointe Senior Living	1	1	0
Pauls Valley Care Center	1	1	0
Perry Green Valley Nursing Center, LLC	29	27	2
Pleasant Valley Health Care Center	78	70	2
Pocola Health & Rehab	60	56	4
Ponca City Nursing and Rehabilitation	67	60	5
Prairie House Assisted Living & Memory Care	8	5	2
Prairie Pointe at Stroud	10	9	0
Primrose Retirement Community of Shawnee	13	12	0
Primrose Retirement Community of Stillwater	3	3	0
Providence House	8	8	0
Providence Place	1	1	0
Purcell Care Center, LLC	41	35	4
Quail Creek Senior Living	23	18	4
Quail Ridge Living Center, Inc (Colcord, OK)	34	33	1
Quail Ridge Senior Living	26	19	6
Quinton Manor Nursing Home	10	10	0
RT 66 Residential Care Home, LLC	7	4	0
Rainbow Health Care Community: Nursing Home	82	71	6

Facility	Cases	Recovered**	Deaths
Rambling Oaks (Norman)	29	23	3
Rambling Oaks Courtyard Assisted Living & Memory Care	9	9	0
Ranch Terrace Nursing Home	21	19	2
Ranchwood Nursing Center	35	33	2
Reliant Living Center	19	17	1
Reliant Living Center of Del City	3	3	0
River Oaks Skilled Nursing	45	41	3
Riverside Health Services LLC	17	17	0
Robert M Greer Center	1	1	0
Rolling Hills Care Center	26	19	5
Ruth Wilson Hurley Manor	74	62	8
Saint Simeons Episcopal Home	28	24	2
Sand Plum Assisted Living Community	12	11	1
Sand Springs Nursing and Rehabilitation	6	6	0
Seiling Nursing Center	7	5	2
Seminole Care and Rehabilitation Center	89	81	3
Seminole Pioneer Nursing Home	20	20	0
Seminole Place	2	2	0
Senior Star The Brook	3	3	0
Senior Suites Healthcare	15	13	2
Senior Village	11	7	2
Sequoyah East Nursing Center, LLC	14	14	0
Sequoyah Manor	55	46	7

Facility	Cases	Recovered**	Deaths
Sequoyah Pointe Living Center	24	20	2
Shady Rest Care Center	27	27	0
Shanoan Springs Nursing and Rehabilitation	62	54	6
Share Medical Center	5	5	0
Shattuck Nursing Center	5	5	0
Shawn Manor Nursing Home	2	2	0
Shawnee Care Center	36	30	6
Shawnee Colonial Estates Nursing Home	73	65	8
Sherwood Manor Nursing Home	16	13	3
Shiloh Manor	14	14	0
Sienna Extended Care & Rehab	38	37	1
Skiatook Nursing Home	43	37	6
Skyview Nursing Center	3	2	0
Sommerset Neighborhood	23	22	1
South Park East	46	38	3
South Pointe Rehabilitation and Care Center	189	158	23
Southbrook Healthcare, Inc.	35	32	1
Southern Hills Rehabilitation Center	84	70	12
Southern Oaks Care Center	55	41	9
Southern Plaza Assisted Living and Memory Care	30	29	0
Southern Pointe Living Center	49	41	6
Southridge Place	1	1	0
Spanish Cove Housing Authority	15	15	0

Facility	Cases	Recovered**	Deaths
Spiro Nursing Home, Inc.	51	51	0
St. Ann's Skilled Nursing and Therapy	85	59	25
St. Katharine Drexel Retirement Center	10	10	0
Stilwell Nursing Home, LLC	33	27	5
Stonecreek Assisted Living and Memory Care	6	4	2
Storey Oaks	48	44	3
Stroud Health Care Center South	8	8	0
Summers Healthcare, LLC	30	29	0
Sunset Estates of Purcell	84	78	5
Tamarack Retirement Center	18	14	2
Teal Creek Assisted Living & Memory Care	6	6	0
Tealridge Assisted Living	11	11	0
Temple Manor Nursing Home	44	36	7
Ten Oaks Place	12	7	4
The Arbors Assisted Living Center	8	7	0
The Brentwood Senior Living	20	13	1
The Chateau	10	6	2
The Commons	105	100	4
The Commons - AL	2	2	0
The Cottage Extended Care	27	17	7
The Courtyards at Claremore Assisted Living	7	5	1
The Courtyards at Magnolia Creek	9	9	0
The Fountains at Canterbury Health Center	33	28	2

Facility	Cases	Recovered**	Deaths
The Gardens	16	13	3
The Gardens at Rivermont	3	3	0
The Golden Rule Home	55	50	2
The Grand at Bethany Skilled Nursing and Therapy	7	7	0
The Health Center at Concordia	29	27	1
The Health Center at Concordia ALC	8	8	0
The Heaven House Elmwood	1	1	0
The Highlands at Owasso	34	23	7
The King's Daughters & Sons Nursing Home	23	23	0
The Lakes	12	10	1
The Legend at Jefferson's Garden	1	1	0
The Linden at Stonehaven Square	16	9	7
The Living Centre	35	28	4
The Lodge at Brookline	14	12	2
The Mansion at Waterford	21	19	2
The Neighborhoods at Baptist Village of Ada	3	3	0
The Neighborhoods at Baptist Village of Elk City	9	9	0
The Neighborhoods at Baptist Village of Okmulgee	1	1	0
The Nova Center	1	1	0
The Oaks Healthcare Center	28	26	0
The Parke Assisted Living	17	15	2
The Regency Skilled Nursing and Therapy	15	14	0
The Renaissance of Stillwater - Assisted Living	4	4	0

Facility	Cases	Recovered**	Deaths
The Springs Skilled Nursing and Therapy	46	30	6
The Timbers Skilled Nursing and Therapy	66	56	7
The Veraden	9	9	0
The Villages at Southern Hills	82	63	16
The Willows	1	1	0
The Wilshire Skilled Nursing and Therapy	5	5	0
The Wolfe Living Center at Summit Ridge	16	13	1
Tidwell Living Center	1	1	0
Timberwood Assisted Living & Memory Care	1	1	0
Touchmark at Coffee Creek	26	26	0
Town Village Assisted Living	2	2	0
Town of Vici Nursing Home	18	18	0
Tulsa Assisted Living and Memory Care	3	3	0
Tulsa Nursing Center	31	26	3
Tuscany Village Nursing Center	23	20	1
Tuttle Care Center	27	25	2
University Park Skilled Nursing & Therapy	64	55	5
University Village	70	61	7
Van Buren House Assisted Living	2	1	0
Via Christi Village Ponca City	77	73	3
Vian Nursing & Rehab, LLC	22	18	2
Victorian Estates	8	7	1
Village Health Care Center	11	11	0

Facility	Cases	Recovered**	Deaths
Village Lodge of Ardmore Village	11	10	1
Village at Oakwood	8	7	1
Village on the Park	40	31	8
Villagio of Oklahoma City	1	0	1
Wagoner Health & Rehab	42	40	1
Wagoner Health & Rehab Res Care	8	7	0
Walnut Grove Living Center	70	55	13
Warr Acres Nursing Center	20	18	1
Washita Valley Living Center	35	32	3
Weatherwood Assisted Living and Memory Care	10	10	0
Wellington Parke, LLC	4	4	0
West Wind Assisted Living	21	20	1
Westbrook Gardens	6	5	1
Westbrook Healthcare, Inc	19	17	2
Westhaven Nursing Home	77	70	2
Westview Cottages	34	31	0
Wewoka Healthcare Center	12	12	0
Whispering Oaks	3	3	0
Wildewood Skilled Nursing and Therapy	6	5	1
Wildwood Care Center, Inc	37	35	2
Wilkins Health and Rehabilitation Community	20	19	0
Willow Creek Health Care	2	1	0
Willow Haven Nursing Home	31	23	6

Facility	Cases	Recovered**	Deaths
Willow Park Health Care Center	66	52	9
Willow Place	4	4	0
Willowood at Mustang Assisted Living and Memory Care	7	7	0
Wilson Nursing Center	46	39	6
Windridge Nursing and Rehabilitation Center	17	10	3
Windsor Hills Nursing Center	6	5	1
Woodland Park Home, Inc	6	4	1
Woodlands Skilled Nursing & Therapy	3	3	0
Woodview Home, Inc.	18	18	0
Woodward Skilled Nursing and Therapy	32	28	3
York Manor Nursing Home	43	39	2
Zarrow Pointe	16	11	3
Total	13,143	11,272	1,269

^{**}Recovered: Currently not hospitalized or deceased and 14 days after onset/report.

ACKNOWLEDGEMENT

The weekly report is made by possible through the efforts of county and city public health and healthcare professionals.	

NOTES

Every effort is made to ensure accuracy and the data is up-to-date for the time period reported. For daily updates on COVID-19, please visit https://coronavirus.health.ok.gov/

.....

DISCLAIMER

The purpose of publishing aggregated statistical COVID-19 data through the OSDH Dashboard, the Executive Order Report, and the Weekly Epidemiology and Surveillance Report is to support the needs of the general public in receiving important and necessary information regarding the state of the health and safety of the citizens of Oklahoma. These resources may be used only for statistical purposes and may not be used in any way that would determine the identity of any reported cases.