OKLAHOMA COVID-19 WEEKLY REPORT

Weekly Epidemiology and Surveillance Report March 14 – March 20, 2021



PURPOSE To provide up-to-date weekly epidemiological data on COVID-19 in Oklahoma.

SNAPSHOT

	Mar 14 – Mar 20	Change ¹	Total
Cases	2,656	-26.9%	435,449
Recovered cases ²	3,466	-4.7%	419,693
Deaths	62	-28.7%	4,850

<u>CASES</u>		<u>DEA</u>	THS
Persons aged 50 and over	Females	Persons aged 50 and over	Males
34%	53%	95%	57%
of <u>cases</u>	of <u>cases</u>	of <u>deaths</u>	of <u>deaths</u>

KEY POINTS

- **2,656** cases were reported in the past week 26.9% decrease from the week before (Mar 7– Mar 13)
- 62 deaths were reported in the past week
 28.7% decrease from the week before (Mar 7– Mar 13)
- 24,936 (5.7%) cases have been hospitalized
- 3,711,449 specimens have been tested in total
- 1,423,334 vaccine doses have been administered in total

The average age of cases was 41 years.

The youngest case was **less than a year old** and the oldest case was **100+ years**.

The average age of individuals who died was **75** years.

The youngest individual to die from COVID-19 was less than 15 years and the oldest was 100+ years.

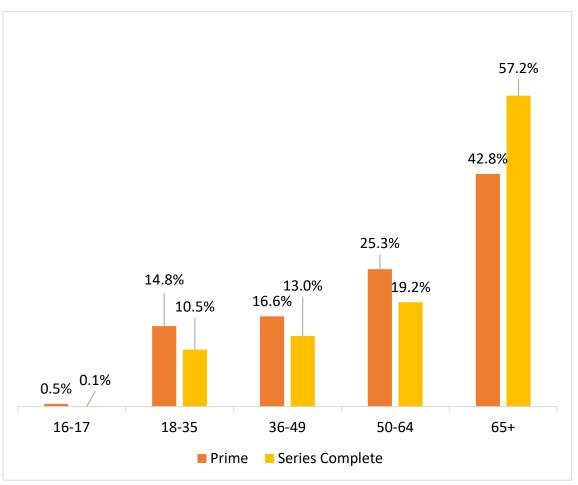
^{1.} Change from the week of Mar 7- Mar 13, 2021.

^{2.} Currently not hospitalized or deceased and 14 days after onset/report.

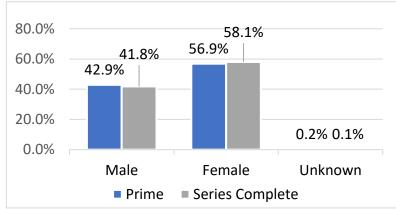
COVID- 19 VACCINE DATA BY TOTAL AND KEY METRICS

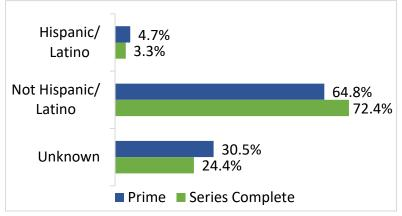
	Mar 16- Mar 22	Total Number
Doses Administered	163,757	1,423,334
- Prime	107,677	918,965
- Boost	56,080	504,369

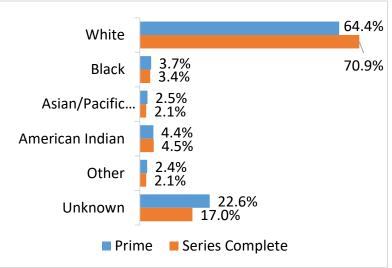
Doses administered amount does not include doses administered by federal entities in Oklahoma.



Source: COVID-19 Vaccination Reporting Specification Dataset Oklahoma State Immunization Information System (OSIIS). Data reflect information entered as of 11:59PM 3/22/2021





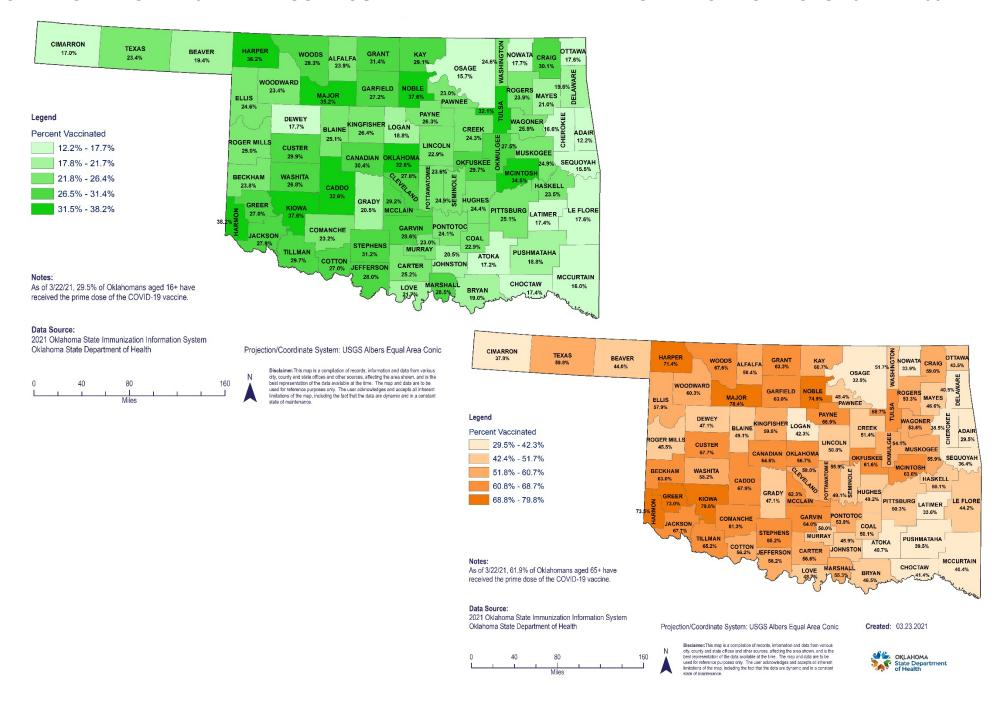


COVID- 19 VACCINE DATA

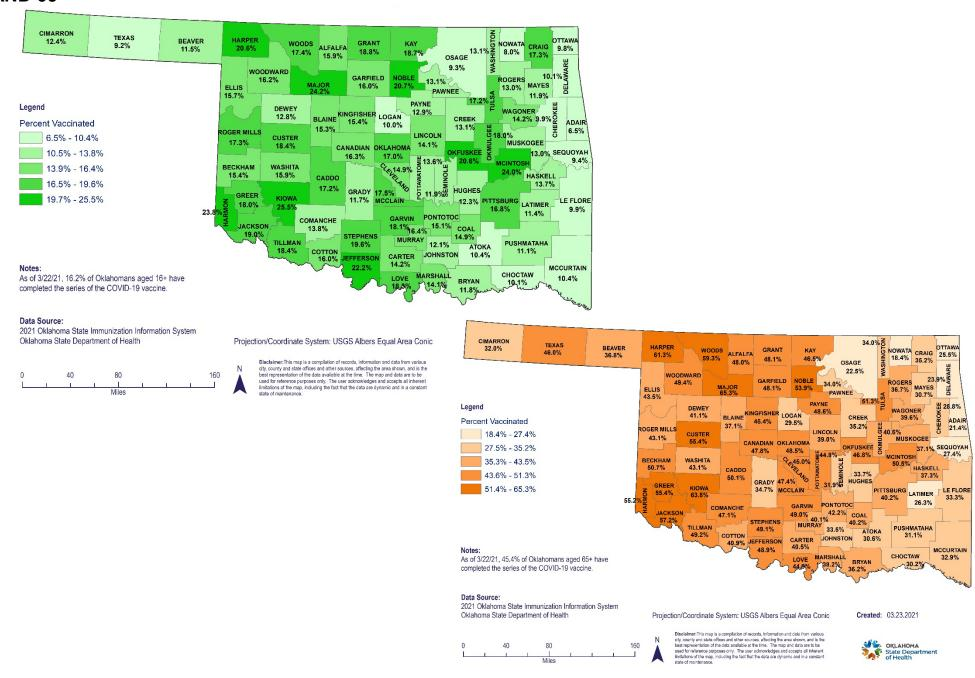
Demographic Summary	Total Population ≥16 years of age	People who received Prime Dose	People who have Completed the Series
Oklahoma	3,110,214	918,965 (29.5%)	504,369 (16.2%)
Gender			
Male	1,528,522 (49.1%)	394,423 (25.8%)	210,726 (13.8%)
Female	1,582,692 (50.9%)	522,744 (33.0%)	292,994 (18.5%)
Unknown	-	1,798	649
Age Group			•
16-17	105,481 (3.4%)	4,707 (4.5%)	394 (0.4%)
18-35	976,999 (31.4%)	136,242 (13.9%)	53,109 (5.4%)
36-49	675,766 (21.7%)	152,283 (22.5%)	65,517 (9.7%)
50-64	716,836 (23%)	232,700 (32.5%)	96,861 (13.5%)
65+	635,132 (20.4%)	392,998 (61.9%)	288,488 (45.4%)
Race			
White	2,366,465 (76.1%)	592,242 (25.0%)	357,509 (15.1%)
Black	236,099 (7.6%)	34,421 (14.6%)	16,898 (7.2%)
Asian/PI	82,291 (2.6%)	23,596 (28.7%)	10,708 (13.0%)
American Indian	281,001 (8.7%)	39,714 (14.7%)	22,881 (8.4%)
Other	154,358 (5%)	21,647 (14.0%)	10,434 (6.8%)
Unknown	-	207,345	85,939
Ethnicity			
Hispanic	286,504 (9.2%)	43,255 (15.1%)	16,664 (5.8%)
Not Hispanic	2,823,710 (90.8%)	595,048 (21.1%)	364,586 (12.9%)
Unknown	-	280,662	123,119

Data Source: 1.Single-race Population Estimates, United States, 2010-2019. July 1st resident population by state, age, sex, single-race, and Hispanic origin, on CDC WONDER Online Database. Vintage 2019 estimates released by U.S. Census Bureau on June 25, 2020 COVID-19 2. Vaccination Reporting Specification (CVRS) Dataset - Oklahoma State Immunization Information System (OSIIS); Data reflect information entered as of 11:59PM 3/22//2021

OKLAHOMA COVID-19 PRIME DOSE COUNTY LEVEL VACCINE ADMINISTRATION FOR AGES 16+ AND 65+



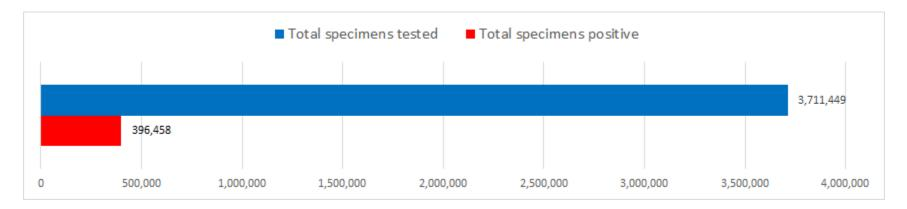
OKLAHOMA COVID-19 SERIES COMPLETE COUNTY LEVEL VACCINE ADMINISTRATION FOR AGES 16+ AND 65+



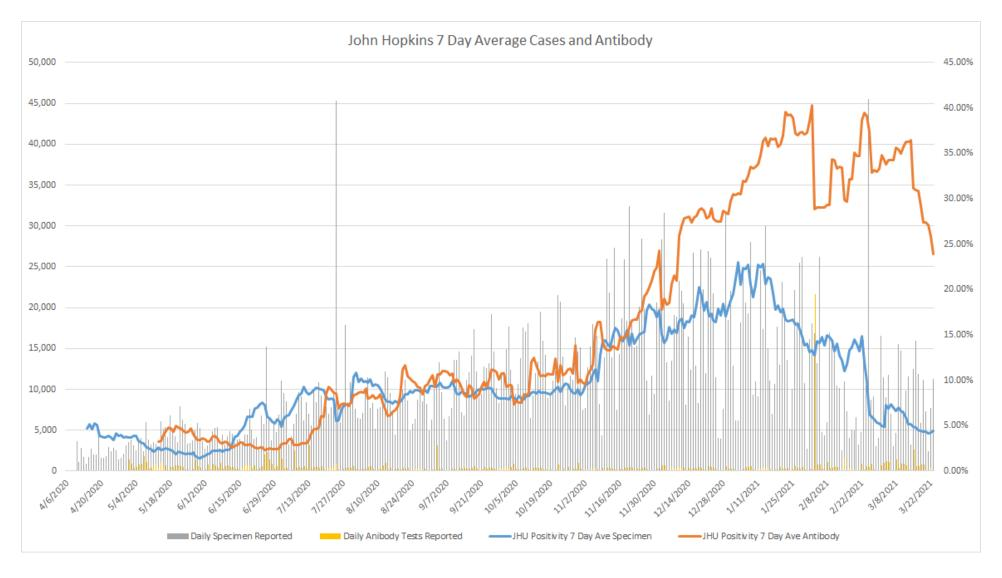
DISEASE TESTING

	Mar 17 – Mar 23	Total Number
Specimens tested, count	57,548	3,711,449
Specimens positive, count	1,874	396,458
Percent positive	3.3%	10.7%
Johns Hopkins positivity %	4.5%	11.7%
Antibody tested, count	2,808	164,129
Antibody positive, count	669	26,817
Antibody percent positive	23.9%	16.3%

Source: This data is obtained outside of individual case data reported to the OSDH Acute Disease Service and comes from a daily survey of state and private laboratories and facilities that are performing Covid-19 testing. Note: Specimen counts may not reflect unique individuals.



JOHNS HOPKINS 7 DAY AVERAGE POSITIVITY RATE FOR SPECIMEN AND ANTIBODY CASES



Oklahoma, March 23, 2021

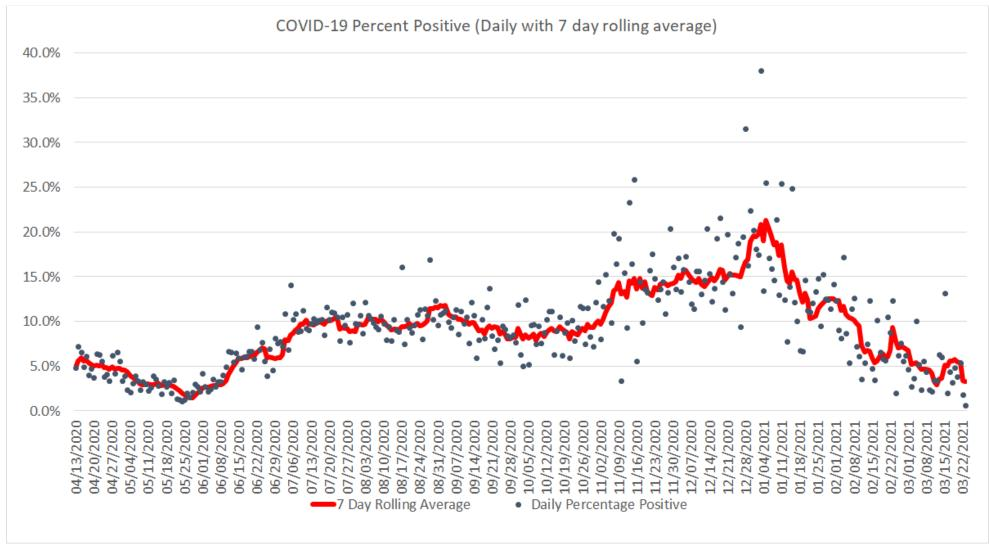
Source: This data is obtained outside of individual case data reported to the OSDH Acute Disease Service and comes from a daily survey of state and private laboratories and facilities that are performing Covid-19 testing.

Note: On July 24, 2020 fourteen labs began reporting to OSDH that had been testing since May 18, 2020.

Note: On February 3, 2021 a laboratory conducting a large amount of anti-body testing began reporting to OSDH.

Note: On February 3, 2021 fifteen labs halted reporting to OSDH; those same fifteen labs resumed reporting on February 24, 2021 aggregately.

COVID-19 TESTS DAILY PERCENT POSITIVE WITH 7 DAY ROLLING AVERAGE



Oklahoma, March 23, 2021

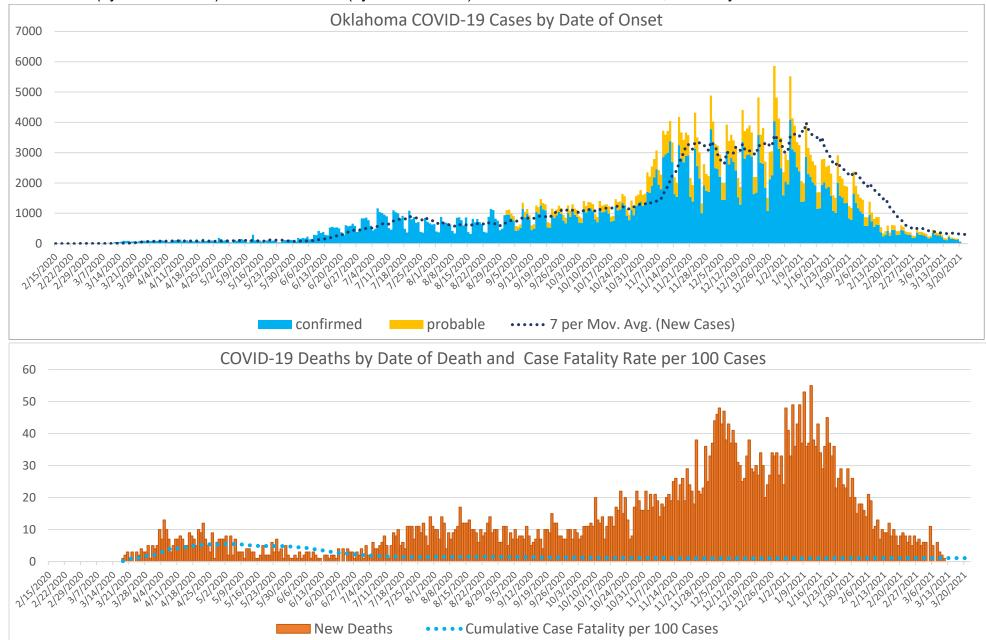
Source: This data is obtained outside of individual case data reported to the OSDH Acute Disease Service and comes from a daily survey of state and private laboratories and facilities that are performing Covid-19 testing.

EPIDEMIOLOGICAL ESTIMATES

	Estimate	Notes / Interpretation
Cases		
Cumulative incidence*	11,043.4 (per 100,000 persons)	From March 7, 2020 to March 20, 2021 there were about 11,043 (per 100,000) new cases of COVID-19 in Oklahoma.
Absolute change in cumulative incidence from previous week	-24.7 (per 100,000 persons)	Compared to March 7 – March 13 there were 24.7 (per 100,000) less cases of COVID-19 reported in Oklahoma during the past week (Mar 14– Mar 20).
Disease Severity		
Case-fatality risk (crude)	1.1%	The estimate is not adjusted for the lag time from reporting to death (i.e., delay between the time someone dies and the time their death is reported). The fatality estimate could be lower due to cases that were undiagnosed or had milder symptoms.
Cumulative Hospitalization rate (overall)	632.4 (per 100,000 persons)	About 632 people per 100,000 have ever been hospitalized for COVID-19 during this outbreak.

CASES AND DEATHS

New cases (by date of onset) and new deaths (by date of death) of COVID-19 in Oklahoma, February 2020–March 2021



Please note the different axes for new cases (top—from 0 to 7,000 for new cases) and new deaths (bottom—from 0 to 60 for new deaths). Additionally, a 7-day lag has been applied to the trend line based on information-collected to-date for 7/19 and 7/25 where within 7 days of onset date approximately 80% of the cases had been reported.

DEMOGRAPHIC INFORMATION AS OF MARCH 20, 2021

	Cases Deaths count (%) ¹ count (%) ¹				Cumulative	Cumulative
			Incidence Rate ²	Mortality Rate ²		
Oklahoma	435,4	49	48	350	11,043.4	123.0
Gender						
Male	205,328	(47.2)	2763	(57.0)	10,513.2	141.5
Female	230,121	(52.8)	2087	(43.0)	11,563.7	104.9
Unknown	0	(0.0)	0	(0.0)		
Age group						
Under 1- 4	8,394	(1.9)	0	(0.0)	3,223.1	0.0
5-14	30,685	(7.0)	1	(0.0)	5,704.5	0.2
15-24	76,050	(17.5)	4	(0.1)	14,140.2	0.7
25-34	71,775	(16.5)	33	(0.7)	13,212.9	6.1
35-44	69,327	(15.9)	77	(1.6)	14,137.2	15.7
45-54	61,620	(14.2)	245	(5.1)	13,386.6	53.2
55-64	55,016	(12.6)	657	(13.5)	11,149.4	133.1
65-74	35,614	(8.2)	1228	(25.3)	9,930.1	342.4
75-84	18,628	(4.3)	1370	(28.2)	9,923.8	729.8
85+	8,336	(1.9)	1235	(25.5)	11,388.6	1687.3
Unknown	4	(0.0)				
Race						
American Indian or Alaska Native	42,302	(9.7)	418	(8.6)	13,770.9	136.1
Asian or Pacific Islander	7,973	(1.8)	61	(1.3)	9,003.6	68.9
Black or African American	23,571	(5.4)	299	(6.2)	8,193.5	103.9
Multiracial/Other	14,669	(3.4)	131	(2.7)	3,545.3	31.7
White	247,697	(56.9)	3470	(71.5)	8,703.6	121.9
Unknown	99,237	(22.8)	471	(9.7)		
Ethnicity						
Hispanic or Latino	43,817	(10.1)	253	(5.2)	10,211.9	59.0
Not Hispanic or Latino	273,317	(62.8)	3867	(79.7)	7,777.9	110.0
Unknown/Other	118,315	(27.2)	730	(15.1)		

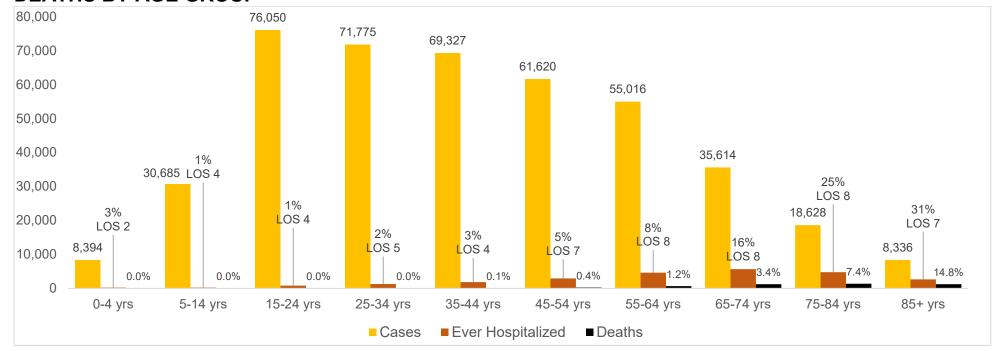
Percentages may not add up to 100 due to rounding.
 Rate per 100,000 population

AGE DISTRIBUTION OF NEW CASES/DEATHS FROM MARCH 14 - MARCH 201

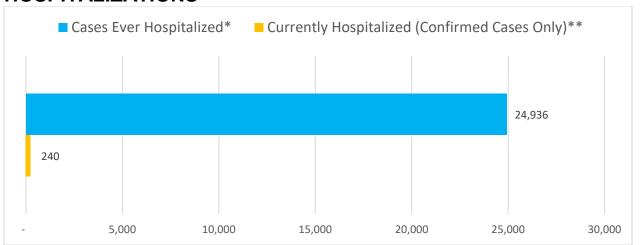
Age group	New Cases	Percentage	New Deaths	Percentage
Under 1- 4	80	3.0%	0	0.0%
5-14	202	7.6%	0	0.0%
15-24	560	21.1%	0	0.0%
25-34	468	17.6%	3	4.8%
35-44	389	14.6%	1	1.6%
45-54	354	13.3%	3	4.8%
55-64	337	12.7%	9	14.5%
65-74	159	6.0%	16	25.8%
75-84	77	2.9%	16	25.8%
85+	31	1.2%	14	22.6%

^{1.} Age distribution of cases and deaths from last reported weekly epidemiologic report (March 7- March 13)

CUMULATIVE CASES, PERCENT HOSPITALIZED, AVERAGE LENGTH OF STAY (JAN CASES) AND DEATHS BY AGE GROUP



HOSPITALIZATIONS



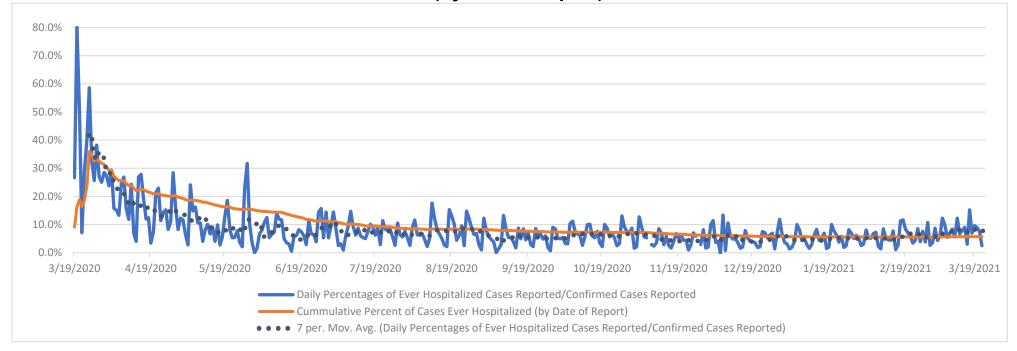
24,936 Ever Hospitalized Cases (includes discharged, deceased, currently hospitalized and recovered).

Average age of cases hospitalized: 62.4

Average age of cases not hospitalized: 39.3

^{**}Source OSDH Beds Survey. Note, facility response rate of 88% on 03/23/2021. This total reflects all cases as reported by Acute, Focus, Rehabilitation and Tribal facilities that responded to the survey on this date.





Source: OSDH Acute Disease Registry

^{*}Ever hospitalized includes discharged, deceased, currently hospitalized and recovered as of 03/23/2021.

.....

AT-RISK SETTINGS HEALTHCARE & NON-HEALTHCARE

Status	Non-Healthcare Worker count (%)	Healthcare Worker count (%)
Active	10,677 (2.5)	229 (1.5)
Deceased	4,807 (1.1)	43 (0.3)
Recovered	404,394 (96.3)	15,299 (98.3)
Total	419,878	15,571

CORRECTIONAL FACILITIES¹

	Cases (%)	Deaths (%)
Inmates	4,764 (76.5)	37 (88.1)
Staff	1,464 (23.5)	5 (11.9)
Total	6,228	42

¹Correctional facilities include prisons, jails, and juvenile detention center

LONG TERM CARE (LTC) FACILITIES²

	Cases (%)	Deaths (%)
Residents	8,232 (62.7)	1,246 (99.0)
Staff	4,896 (37.3)	12 (1.0)
Total	13,128	1,258

²Long term care facility or nursing home.

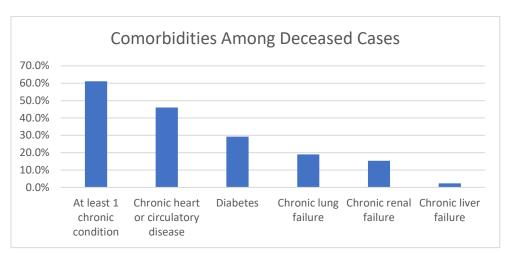
Detailed counts of LTC Cases by County and Facility can be found at the end of this report.

......

COMORBIDITIES AMONG DECEASED CASES

Comorbidities	Number (%)
At least 1 chronic condition ⁴	2,928 (61.2)
Chronic heart or circulatory disease	2,202 (46.0)
Diabetes	1,401 (29.3)
Chronic lung failure	909 (19.0)
Chronic renal failure	733 (15.3)
Chronic liver failure	110 (2.3)

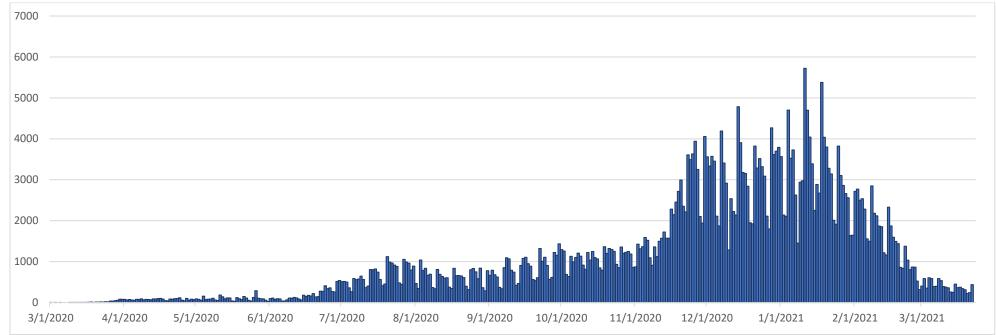
⁴Chronic conditions include chronic heart or circulatory disease, diabetes, chronic lung failure, chronic liver failure and renal failure.



.....

RECOVERED CASES

Distribution of recovered cases of COVID-19, March 2020 - March 2021, Oklahoma



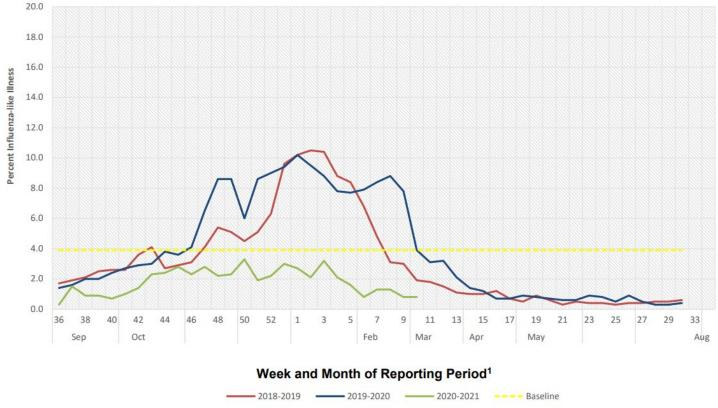
Note: A recovered case is an individual currently not hospitalized or deceased AND 14 days after the onset of symptoms

SYMPTOMS CRITERIA

WEEKLY PERCENT OF INFLUENZA-LIKE ILLNESS BASED ON TOTAL PATIENT VISITS TO SENTINEL CLINICIANS, OKLAHOMA VIRAL RESPIRATORY ILLNESS SURVEILLANCE SYSTEM, 2018-2021

Weekly Percent of Influenza-like Illness Based on Total Patient Visits to Sentinel Clinicians, Oklahoma Viral Respiratory Illness Surveillance System, 2018-2021





¹These units correspond to the number of weeks in a year and allow for a comparison between multiple seasons.

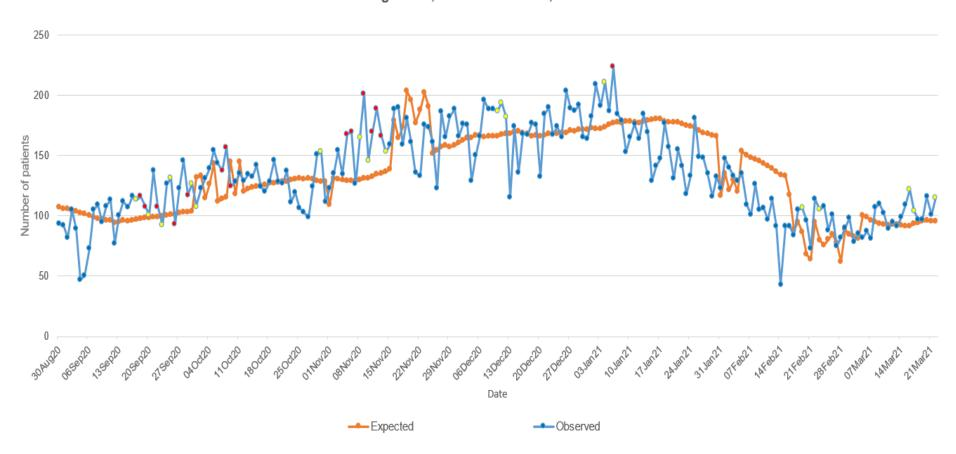
Interpretation: Data on Influenza-Like Illness (ILI) was unchanged at 0.8% of outpatient visits exhibiting fever with cough or sore throat. This week's value of 0.8% is below Oklahoma's baseline ILI of 3.9%.

Note: Data current up to week ending March 13, 2021 (Week 10).

Source: https://oklahoma.gov/content/dam/ok/en/health/health2/aem-documents/prevention-and-preparedness/acute-disease-service/disease-information/flu-view

COVID-19 RELATED EMERGENCY DEPARTMENT VISITS

Oklahoma State Syndromic Surveillance of COVID-19 related ED Visits August 30, 2020 – March 22, 2021

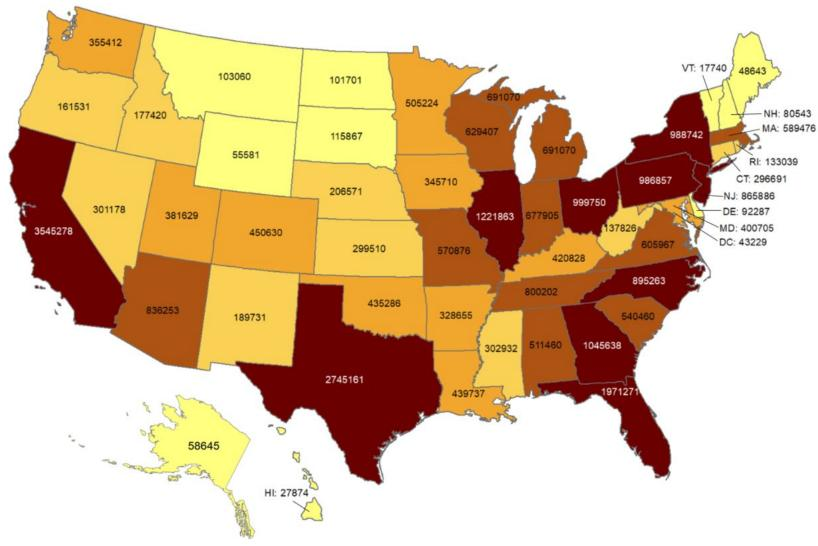


Interpretation: Data from syndromic surveillance shows that the number of COVID-19 related emergency department visits has been within the expected range for the past 2 weeks except 3 days as indicated by the blue dots on the observed line.

OKLAHOMA IN COMPARISON

Total number of reported COVID-19 cases

Oklahoma ranks **24** (out of all States and DC) in the total number of reported COVID-19 cases in the US.

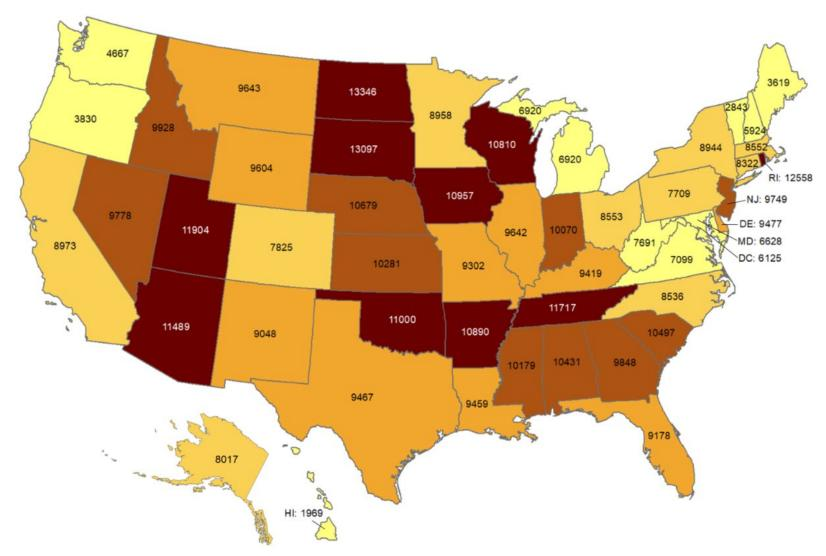


Data from CDC. Available at https://www.cdc.gov/covid-data-tracker/index.html
Data as of March 22, 2021

NOTE: CDC numbers include both Confirmed and Probable cases.

Cumulative incidence of reported COVID-19 cases

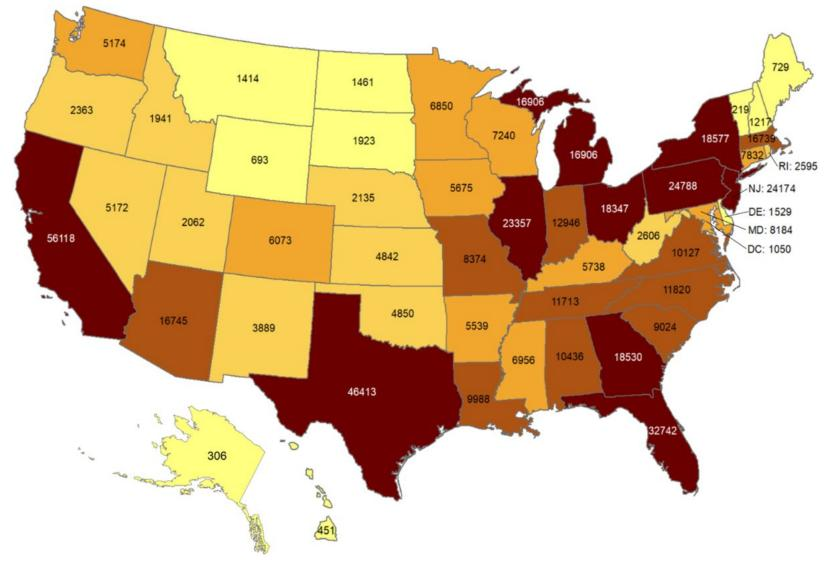
Oklahoma ranks 7 (out of all States and DC) in the cumulative incidence (per 100,000 persons) of reported COVID-19 cases in the US.



Data from CDC. Available at https://www.cdc.gov/covid-data-tracker/index.html Data as of March 22, 2021

Total number of reported COVID-19 deaths

Oklahoma ranks 32 (out of all States and DC) in the total number of reported COVID-19 deaths in the US.

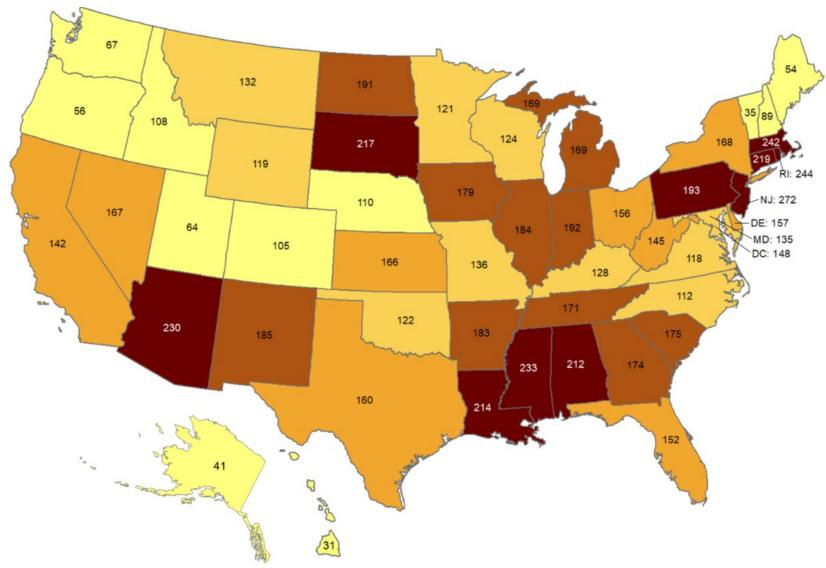


Data from CDC. Available at https://www.cdc.gov/covid-data-tracker/index.html Data as of March 22, 2021

NOTE: CDC numbers include both Confirmed and Probable cases.

Cumulative death rate of reported COVID-19 cases

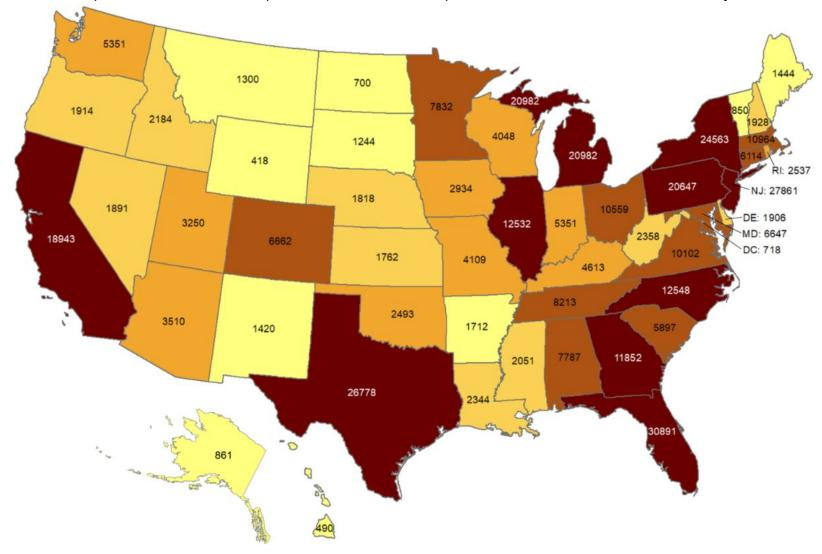
Oklahoma ranks **36** (out of all States and DC) in the cumulative death rate (per 100,000 persons) of reported COVID-19 cases in the US.



Data from CDC. Available at https://www.cdc.gov/covid-data-tracker/index.html
Data as of March 22, 2021

Total number of reported COVID-19 cases in last 7 days

Oklahoma ranks 30 (out of all States and DC) in the total number of reported COVID-19 cases in the last 7 days.

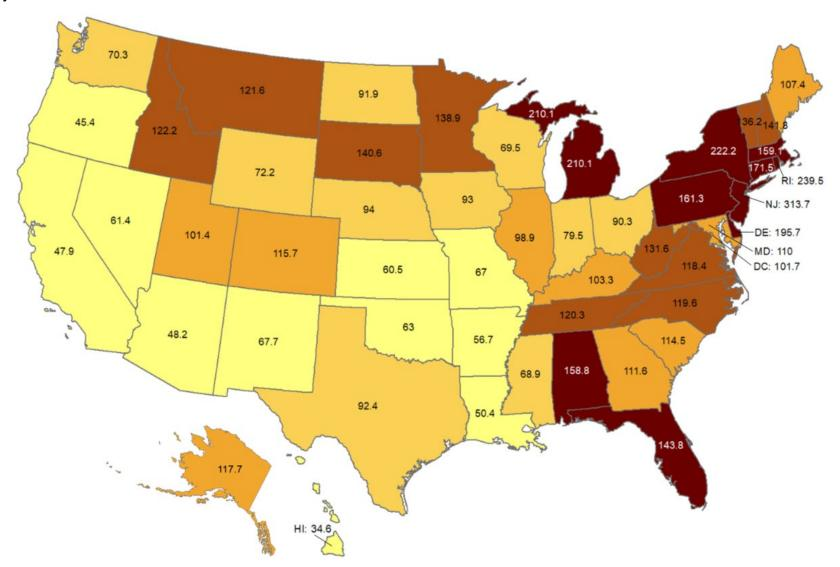


Data from CDC. Available at https://www.cdc.gov/covid-data-tracker/index.html Data as of March 22, 2021

NOTE: CDC numbers include both Confirmed and Probable cases. Total new cases reported March 16, 2021 – March 22, 2021.

Cumulative incidence of reported COVID-19 cases in last 7 days

Oklahoma ranks 43 (out of all States and DC) in the cumulative incidence (per 100,000 persons) of reported COVID-19 cases in the last 7 days.

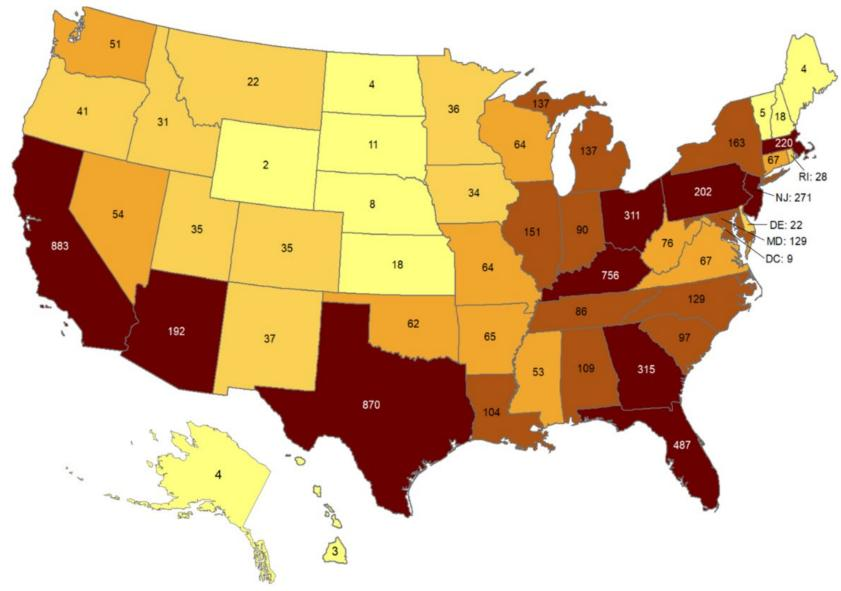


Data from CDC. Available at https://www.cdc.gov/covid-data-tracker/index.html Data as of March 22, 2021

NOTE: Totals per 100,000 people in the last 7 days are calculated as the 7-day moving average of new cases or deaths (March 22, 2021 + 6 preceding days divided by 7) per 100,000 people using the U.S. Census Bureau, 2019.

Total number of reported COVID-19 deaths in last 7 days

Oklahoma ranks **27** (out of all States and DC) in the total number of reported COVID-19 deaths in the last 7 days.

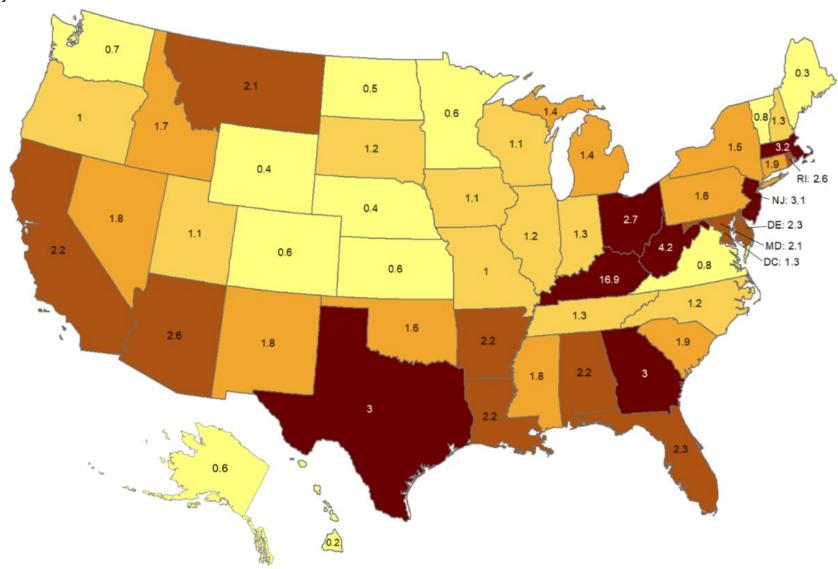


Data from CDC. Available at https://www.cdc.gov/covid-data-tracker/index.html Data as of March 22, 2021

NOTE: CDC numbers include both Confirmed and Probable cases. Total new cases reported March 16, 2021 - March 22, 2021.

Cumulative death rate of reported COVID-19 cases in last 7 days

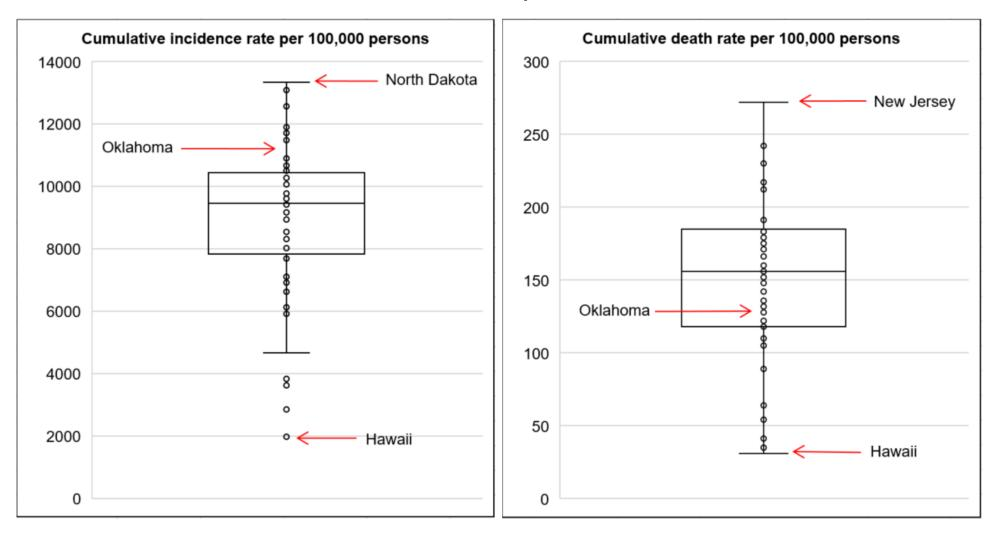
Oklahoma ranks **25** (out of all States and DC) in the cumulative death rate (per 100,000 persons) of reported COVID-19 cases in the last 7 days.



Data from CDC. Available at https://www.cdc.gov/covid-data-tracker/index.html Data as of March 22, 2021

NOTE: Totals per 100,000 people in the last 7 days are calculated as the 7-day moving average of new cases or deaths (March 22, 2021 + 6 preceding days divided by 7) per 100,000 people using the U.S. Census Bureau, 2019.

Cumulative incidence and cumulative death rate of reported COVID-19 cases



Interpretation: Oklahoma has cumulative incidence that is **above the 75**th **percentile** of the US and cumulative death rate **below the median** of the US.

......

OKLAHOMA EXCESS DEATH ANALYSIS

- + indicates observed count above threshold
- Predicted number of deaths from all causes
- upper bound threshold for excess deaths

Weekly number of deaths (from all causes)



Figure notes: Contains data up to the week-ending date of March 6, 2021. Data in recent weeks are incomplete. Only 60% of the death records are submitted to NCHS within 1-days of the date of death, and completeness varies by jurisdiction.

Source: CDC, National Center for Health Statistics, https://www.cdc.gov/nchs/nvss/vsrr/covid19/excess_deaths.htm#dashboard, Mar 23, 2021 9AM

COVID-19 LTC OR NURSING HOME ASSOCIATED CASES BY COUNTY

Status as of 7:00 AM March 23, 2021

Data are preliminary and are subject to change as cases are processed.

County of Residence	Cases	Recovered**	Deaths
Adair	39	30	5
Alfalfa	11	11	0
Atoka	90	82	5
Beaver	20	16	3
Beckham	164	143	13
Blaine	53	50	1
Bryan	179	145	16
Caddo	172	142	20
Canadian	232	211	12
Carter	171	144	22
Cherokee	158	134	17
Choctaw	107	99	5
Cleveland	756	630	96
Coal	72	60	8
Comanche	241	187	23
Cotton	51	42	9
Craig	45	40	2
Creek	244	218	18
Custer	239	192	40

County of Residence	Cases	Recovered**	Deaths
Delaware	233	189	35
Dewey	18	17	1
Ellis	7	7	0
Garfield	286	261	18
Garvin	90	82	6
Grady	220	188	27
Grant	15	14	1
Greer	57	47	7
Harmon	55	54	1
Harper	2	2	0
Haskell	58	52	3
Hughes	33	32	0
Jackson	117	88	18
Jefferson	28	25	3
Johnston	34	32	2
Kay	205	179	20
Kingfisher	119	102	8
Kiowa	47	39	5
Latimer	44	36	5
Le Flore	253	234	14
Lincoln	140	114	23
Logan	155	134	10
Love	30	27	1

County of Residence	Cases	Recovered**	Deaths
Major	78	70	5
Marshall	31	30	1
Mayes	122	113	2
McClain	156	141	13
McCurtain	100	74	18
McIntosh	122	99	9
Murray	58	54	1
Muskogee	412	331	30
Noble	157	151	2
Nowata	80	78	1
Okfuskee	41	40	0
Oklahoma	1,916	1,632	201
Okmulgee	94	92	0
Osage	111	100	9
Ottawa	250	226	14
Pawnee	109	90	16
Payne	152	138	7
Pittsburg	326	289	28
Pontotoc	70	62	4
Pottawatomie	222	200	16
Pushmataha	44	40	4
Roger Mills	3	1	1
Rogers	447	344	56

County of Residence	Cases	Recovered**	Deaths
Seminole	161	149	5
Sequoyah	103	90	8
Stephens	247	234	8
Texas	70	62	7
Tillman	31	28	2
Tulsa	1,472	1,201	201
Wagoner	174	154	16
Washington	342	289	42
Washita	42	37	1
Woods	38	35	3
Woodward	57	52	4
Total	13,128	11,257	1,258

^{**}Recovered: Currently not hospitalized or deceased and 14 days after onset/report.

COVID-19 LTC OR NURSING HOME ASSOCIATED CASES BY FACILITY

Status as of 7:00 AM March 23, 2021

Data are preliminary and are subject to change as cases are processed.

Facility	Cases	Recovered**	Deaths
Aberdeen Heights Assisted Living Community	13	10	1
Aberdeen Memory Care of Tulsa	6	2	3
Accel at Crystal Park	51	41	8
Ada Care Center	7	6	0
Adams PARC Post Acute Recovery Center	105	87	15
Albert Hall	7	7	0
Alcis Place	1	1	0
Ambassador Manor Nursing Center	29	19	5
Anadarko Nursing & Rehab	42	35	2
Angelwood Assisted Living and Memory Care	1	1	0
Antlers Manor	1	1	0
Arbor House Assisted Living Center - Norman	22	14	7
Arbor House Assisted Living Center of Mustang	37	29	5
Arbor House Assisted Living of Midwest City	2	2	0
Arbor House Reminisce	36	28	8
Arbor Village	10	10	0
Artesian Home	15	14	1
Ash Street Place	5	5	0
Ashbrook Village	5	5	0
Aspen Health and Rehab	13	13	0

Facility	Cases	Recovered**	Deaths
Atoka Manor	80	72	5
Autumn Leaves of Edmond	34	30	4
Autumn Leaves of Southwest Oklahoma City	3	2	1
Autumn Leaves of Tulsa	6	5	1
Avondale Cottage of Pryor	1	1	0
Avonlea Cottage of Seminole	21	20	1
Avonlea Cottage of Shawnee, LLC	10	9	0
Ayers Nursing Home	19	13	3
Ballard Nursing Center	25	21	3
Baptist Village of Hugo	61	57	2
Baptist Village of Oklahoma City	64	57	4
Baptist Village of Owasso	57	45	8
Baptist Village of Owasso AL	26	25	0
Barnsdall Nursing Home	13	12	1
Bartlesville Assisted Living	23	20	0
Bartlesville Health and Rehabilitation Community	107	84	21
Beacon Ridge	13	13	0
Beadles Nursing Home	31	28	3
Beare Manor	31	23	7
Beaver County Nursing Home	20	16	3
Beehive Homes of Broken Arrow	1	1	0
Belfair of McAlester	10	9	1
Belfair of Shawnee	2	2	0

Facility	Cases	Recovered**	Deaths
Bell Avenue Nursing Center	41	36	2
Bellarose Senior Living	8	6	2
Bellevue Health and Rehabilitation	106	88	14
Betty Ann Nursing Center	22	21	0
Beverly Place	1	1	0
Billings Fairchild Center, Inc	132	128	0
Binger Nursing and Rehabilitation	63	50	11
Blue Ridge Place	1	1	0
Blue River Healthcare, Inc	26	24	2
Boyce Manor Nursing Home	13	13	0
Bradford Village Healthcare Center: Nursing Home	20	14	2
Brentwood Extended Care & Rehab	23	19	1
Broadway Living Center	5	4	1
Broadway Manor Nursing Home	45	31	8
Broken Arrow Assisted Living	7	5	2
Broken Arrow Nursing Home, Inc.	36	32	4
Broken Bow Nursing Home	56	41	11
Brookdale Ada	4	3	0
Brookdale Bartlesville North	23	20	3
Brookdale Bartlesville South	15	13	2
Brookdale Broken Arrow	12	10	2
Brookdale Cedar Ridge	11	9	1
Brookdale Chickasha	22	16	6

Facility	Cases	Recovered**	Deaths
Brookdale Claremore	6	4	1
Brookdale Durant	27	21	2
Brookdale Edmond Danforth	20	18	2
Brookdale Edmond Santa Fe	5	5	0
Brookdale Enid	3	3	0
Brookdale Muskogee	23	12	6
Brookdale Norman	1	1	0
Brookdale Owasso	2	2	0
Brookdale Shawnee	1	0	1
Brookdale Stillwater	5	4	1
Brookdale Tulsa 71st and Sheridan	67	54	12
Brookdale Tulsa Midtown	12	7	1
Brookdale Tulsa South	5	4	1
Brookdale Village	3	3	0
Brookdale Weatherford	14	11	2
Brookridge Retirement Community	8	6	0
Brookside Nursing Center	7	7	0
Brookwood Skilled Nursing and Therapy	7	5	1
Burford Manor	16	15	0
Calera Manor, LLC	2	1	0
Callaway Nursing Home	13	13	0
Canoe Brook Ardmore	1	1	0
Capitol Hill Skilled Nursing and Therapy	48	40	7

Facility	Cases	Recovered**	Deaths
Carnegie Nursing Home, Inc.	39	30	6
Cedar Creek Nursing Center	78	73	3
Cedar Crest Manor	25	24	0
Cedarcrest Care Center	53	41	8
Center of Family Love	14	7	0
Chandler Therapy & Living Center, LLC	58	48	9
Checotah Nursing Center	8	6	0
Cherokee County Nursing Center	65	61	4
Chickasha Nursing Center, Inc	13	10	3
Chisholm Trail Assisted Living	20	18	0
Choctaw Nation Nursing Home	37	33	4
Cimarron Nursing Center	17	13	2
Cimarron Pointe Care Center	26	22	2
Claremore Skilled Nursing and Therapy	14	10	2
Cleveland Manor Nursing & Rehab	62	54	8
Clinton Therapy & Living Center	5	5	0
Colonial Manor II	58	57	1
Colonial Manor Nursing Home	23	17	4
Colonial Park Manor, LLC	5	4	0
Colonial Terrace Care Center	27	25	0
Community Health Care of Gore	11	10	0
Community Health Center	11	10	1
Copp's Residential Care, Inc	3	3	0

Facility	Cases	Recovered**	Deaths
Cordell Christian	11	10	0
Corn Heritage Village and Rehab	27	26	1
Corn Heritage Village and Rehab of Weatherford	63	56	7
Cottonwood Creek Skilled Nursing & Therapy	33	28	3
Country Club Care	89	87	2
Country Club at Woodland Hills	8	7	0
Country Lane	3	2	0
Country Place	1	1	0
Countryside Estates	16	13	1
Countrywood Assisted Living and Memory Care	12	9	2
Covenant Living at Inverness	29	26	1
Covenant Living of Bixby	5	5	0
Coweta Manor Nursing Home	70	59	11
Creek Place	3	3	0
Creekside Village	14	14	0
Cross Place	1	1	0
Cross Timbers Nursing and Rehabilitation	58	53	3
Crossroads Residential Care	14	11	1
Crystal Place, LLC	1	1	0
Dogwood Creek Retirement Center	8	4	0
Dorset Place - Assisted Living	1	1	0
Dr W F & Mada Dunaway Manor	40	35	5
Drumright Nursing Home	46	44	1

Facility	Cases	Recovered**	Deaths
Duncan Assisted Living	19	18	0
Duncan Community Residence	1	1	0
Eastgate Village Retirement Center	100	91	3
Eastwood Manor	93	91	2
Eden Care - The Greens	1	1	0
Edith Kassanavoid Gordon Assisted Living Center	2	2	0
Edmond Healthcare Center	46	36	9
El Reno Post-Acute Rehabilitation Center	10	8	2
Elk City Nursing Center	59	48	8
Elk Crossing	34	29	4
Elkwood Assisted Living and Memory Care	25	21	2
Elmbrook Home	9	9	0
Elmwood Manor Nursing Home	13	12	0
Emerald Care Center Claremore	124	110	8
Emerald Care Center Midwest	71	58	4
Emerald Care Center Southwest LLC	58	55	2
Emerald Care Center Tulsa	39	37	1
Emerald Square Assisted Living Community	3	3	0
English Village Manor	49	35	9
Enid Senior Care	14	13	1
Epworth Villa Health Services	30	28	2
Eufaula Manor Nursing and Rehabilitation Center	77	66	7
Fairfax Manor	29	27	1

Facility	Cases	Recovered**	Deaths
Fairmont Skilled Nursing and Therapy	78	73	5
Fairview Fellowship Home for Senior Citizens, Inc	86	80	3
Family Care Center of Fairland	2	2	0
Family Care Center of Kingston	18	17	1
Faye's Place	7	7	0
Featherstone Assisted Living Community of Ada	3	2	0
Featherstone Assisted Living Community of Moore	37	32	5
First Shamrock Care Center	4	4	0
Forest Hills Care and Rehabilitation Center	26	20	3
Forrest Manor Nursing Center	52	50	0
Fort Gibson Nursing Home	20	16	1
Fountain View Manor, Inc	9	9	0
FountainBrook Assisted Living and Memory Support	10	10	0
Four Seasons Rehabilitation & Care	36	29	1
Franciscan Villa	123	105	17
Garland Road Nursing and Rehab Center	9	9	0
Gatesway Foundation, Inc	3	3	0
Glade Avenue Assisted Living	4	4	0
Glade Avenue South	6	2	2
Glenhaven Retirement Village	77	70	7
Glenwood Healthcare	19	12	7
Go Ye Village Continuum of Care Retirement Community	9	5	4
Golden Age Nursing Home of Guthrie, LLC	84	66	10

Facility	Cases	Recovered**	Deaths
Golden Oaks Village	37	27	8
Grace Living Center - Clinton	19	14	2
Grace Living Center - Jenks	39	30	8
Grace Living Center - Norman	88	73	14
Grace Living Center - Stillwater	15	14	1
Grace Living Center - Tahlequah East Shawnee	4	2	1
Gracewood Health and Rehab	44	34	7
Gran Grans Place	1	1	0
Grand Lake Villa	33	20	7
Grandwood Assisted Living, LC	39	34	5
Green Country Care Center	99	93	5
Green Country Village Assisted Living Center	4	4	0
Green Tree at Sand Springs	15	14	1
Greenbrier Nursing Home	48	46	2
Greenbrier Village Residential Living, LLC	13	13	0
Gregston Nursing Home, Inc.	10	10	0
Grove Nursing Center	93	75	18
Harborchase of Oklahoma City	1	1	0
Harrah Nursing Center	48	42	4
Haskell Care Center	8	8	0
Haskell County Nursing Center, Inc	55	49	3
Hays House	37	37	0
Heartsworth Center for Nursing and Rehabilitation	38	34	3

Facility	Cases	Recovered**	Deaths
Heartsworth House Assisted Living	1	1	0
Heatheridge Residential Care Center	21	14	4
Heavener Nursing & Rehab	55	44	8
Hennessey Nursing & Rehab	79	75	4
Henryetta Community Skilled Healthcare & Rehab	6	6	0
Hensley Nursing & Rehab	36	30	5
Heritage Assisted Living	4	4	0
Heritage Community	31	28	2
Heritage Hills Living & Rehabilitation Center	70	67	1
Heritage Manor	30	29	1
Heritage Park	7	4	3
Heritage Point of Oklahoma City	2	2	0
Heritage Point of Tulsa	6	5	0
Heritage Skilled Nursing & Therapy	6	6	0
Heritage Villa Nursing Center	20	13	4
Heritage Village Nursing Home	13	11	0
Heritage at Brandon Place Health and Rehabilitation	56	47	4
High Cedar Residential Care	1	1	0
Higher Call Nursing Center	37	32	5
Highland Park Health Care	9	8	0
Hill Nursing Home, Inc	16	14	1
Hillcrest Manor Nursing Center	7	2	5
Hillcrest Nursing Center	21	19	1

Facility	Cases	Recovered**	Deaths
Hobart Nursing & Rehab	23	21	2
Holiday Heights Nursing Home	12	10	2
Home of Hope Elmwood House	1	1	0
Home of Hope Scraper House	1	0	0
Homestead Residential Care	2	2	0
Homestead of Bethany, LLC	9	7	1
Homestead of Hugo	44	40	3
Homestead of Owasso	14	14	0
Ignite Medical Resort Norman, LLC	47	35	7
Ignite Medical Resort OKC	106	93	12
Iris Memory Care of Edmond	10	10	0
Jacquelyn House	2	2	0
Jan Frances Care Center	13	13	0
John H. Johnson Care Suites	9	9	0
Kenwood Manor	23	21	1
Kingwood Skilled Nursing and Therapy	25	20	2
Lake Country Nursing Center	30	28	1
Lake Drive Care and Rehabilitation Center	41	41	0
Lakeland Manor, Inc	13	11	1
Lakeview Nursing & Rehab	20	15	2
Landmark of Midwest City Rehabilitation and Nursing	43	36	5
Lane Nursing & Ventilator Care	2	2	0
Latimer Nursing Home	24	19	4

Facility	Cases	Recovered**	Deaths
Legacy Village of Stillwater	16	16	0
Legend at 71st St	16	15	1
Legend at Council Road	7	7	0
Legend at Mingo Road	4	4	0
Legend at Rivendell	59	50	7
Leisure Village Health Care Center	49	40	6
Lexington Nursing Home	14	13	1
Liberty Place	2	2	0
Lindsay Nursing & Rehab	33	29	2
Linwood Village Nursing & Retirement Apts	14	14	0
Lyndale at Edmond	2	2	0
Magnolia Creek Skilled Nursing and Therapy	40	27	9
Mangum Skilled Nursing and Therapy	57	48	6
Maple Lawn Nursing and Rehabilitation	20	17	2
Maplewood Care Center	26	22	3
Marlow Nursing & Rehab	16	15	1
McAlester Nursing & Rehab	50	46	2
McCall's Chapel School, Inc #11	2	2	0
McCall's Chapel School, Inc #13	1	1	0
McCall's Chapel School, Inc #4	1	1	0
McCall's Chapel School, Inc #7	1	1	0
McCall's Chapel School, Inc #8	1	1	0
McCall's Chapel School, Inc #9	1	1	0

Facility	Cases	Recovered**	Deaths
McLoud Nursing Center	5	5	0
McMahon-Tomlinson Nursing Center	41	36	3
Meadow Brook Residential Care	28	27	0
Meadowbrook Nursing Center	34	30	0
Meadowlake Estates	84	74	8
Meadowlakes Retirement Village	1	1	0
Medical Park West Rehabilitation	8	5	2
Medicallodges Dewey	4	4	0
Meeker Nursing Center	50	35	14
Memorial Heights Nursing Center	27	18	6
Memorial Nursing Center	26	24	1
Memory Care Center at Emerald	13	11	1
Meridian Nursing Home	16	16	0
Miami Nursing Center, LLC	87	79	4
Mid-Del Skilled Nursing and Therapy	25	22	0
Mitchell Manor	83	79	4
Monroe Manor	11	7	2
Montereau, Inc Assisted Living	9	7	1
Montereau, Inc LTC/SNF	7	7	0
Montevista Rehabilitation and Skilled Care	21	14	2
Mooreland Heritage Manor	21	20	1
Muscogee (Creek) Nation Skilled Nursing Facility	1	1	0
Muskogee Nursing Center	20	11	0

Facility	Cases	Recovered**	Deaths
New Hope Retirement & Care Center	3	3	0
Noble Health Care Center	80	74	2
North County Assisted Living	6	4	1
North County Center for Nursing and Rehabilitation	33	31	2
North Winds Living Center	2	2	0
Northhaven Place	10	8	1
Northwest Nursing Center	3	3	0
Nowata Nursing Center	4	3	0
Oak Hills Living Center	19	17	1
Oakridge Home	11	10	1
Oakridge Nursing Center	58	46	7
Okemah Care Center	27	27	0
Oklahoma Methodist Manor AL	4	4	0
Oklahoma Methodist Manor NH	34	28	3
Oklahoma Veterans Center, Ardmore Division	30	17	11
Oklahoma Veterans Center, Claremore Division	253	181	39
Oklahoma Veterans Center, Clinton Division	151	114	29
Oklahoma Veterans Center, Lawton-Ft. Sill Division	41	30	4
Oklahoma Veterans Center, Norman Division	89	57	25
Oklahoma Veterans Center, Sulfur Division	39	37	0
Oklahoma Veterans Center, Talihina Division	30	25	3
Okmulgee Terrace	1	1	0
Osage Nursing Home, LLC	30	29	1

Facility	Cases	Recovered**	Deaths
Oxford Glen at Owasso	25	20	5
Parkhill North Nursing Home	21	18	2
Parkland Manor	1	1	0
Parkview Pointe Senior Living	1	1	0
Pauls Valley Care Center	1	1	0
Perry Green Valley Nursing Center, LLC	29	27	2
Pleasant Valley Health Care Center	78	70	2
Pocola Health & Rehab	60	56	4
Ponca City Nursing and Rehabilitation	67	60	5
Prairie House Assisted Living & Memory Care	8	5	2
Prairie Pointe at Stroud	10	9	0
Primrose Retirement Community of Shawnee	13	12	0
Primrose Retirement Community of Stillwater	3	3	0
Providence House	8	8	0
Providence Place	1	1	0
Purcell Care Center, LLC	41	36	4
Quail Creek Senior Living	23	18	4
Quail Ridge Living Center, Inc (Colcord, OK)	34	33	1
Quail Ridge Senior Living	26	19	6
Quinton Manor Nursing Home	10	10	0
RT 66 Residential Care Home, LLC	7	4	0
Rainbow Health Care Community: Nursing Home	82	71	6
Rambling Oaks (Norman)	29	23	3

Facility	Cases	Recovered**	Deaths
Rambling Oaks Courtyard Assisted Living & Memory Care	9	9	0
Ranch Terrace Nursing Home	21	19	2
Ranchwood Nursing Center	35	33	2
Reliant Living Center	19	17	1
Reliant Living Center of Del City	3	3	0
River Oaks Skilled Nursing	45	41	3
Riverside Health Services LLC	17	17	0
Robert M Greer Center	1	1	0
Rolling Hills Care Center	26	19	5
Ruth Wilson Hurley Manor	74	62	8
Saint Simeons Episcopal Home	28	24	2
Sand Plum Assisted Living Community	12	11	1
Sand Springs Nursing and Rehabilitation	6	6	0
Seiling Nursing Center	7	5	2
Seminole Care and Rehabilitation Center	89	81	3
Seminole Pioneer Nursing Home	20	20	0
Seminole Place	2	2	0
Senior Star The Brook	3	3	0
Senior Suites Healthcare	15	13	2
Senior Village	11	7	2
Sequoyah East Nursing Center, LLC	14	14	0
Sequoyah Manor	55	46	7
Sequoyah Pointe Living Center	24	20	2

Facility	Cases	Recovered**	Deaths
Shady Rest Care Center	27	27	0
Shanoan Springs Nursing and Rehabilitation	62	54	6
Share Medical Center	5	5	0
Shattuck Nursing Center	5	5	0
Shawn Manor Nursing Home	2	2	0
Shawnee Care Center	36	30	6
Shawnee Colonial Estates Nursing Home	73	65	8
Sherwood Manor Nursing Home	16	13	3
Shiloh Manor	14	14	0
Sienna Extended Care & Rehab	38	37	1
Skiatook Nursing Home	43	37	6
Skyview Nursing Center	3	2	0
Sommerset Neighborhood	23	22	1
South Park East	46	38	3
South Pointe Rehabilitation and Care Center	189	158	23
Southbrook Healthcare, Inc.	35	32	1
Southern Hills Rehabilitation Center	84	70	12
Southern Oaks Care Center	55	42	9
Southern Plaza Assisted Living and Memory Care	30	29	0
Southern Pointe Living Center	49	41	6
Southridge Place	1	1	0
Spanish Cove Housing Authority	15	15	0
Spiro Nursing Home, Inc.	51	51	0

Facility	Cases	Recovered**	Deaths
St. Ann's Skilled Nursing and Therapy	85	59	25
St. Katharine Drexel Retirement Center	10	10	0
Stilwell Nursing Home, LLC	33	26	5
Stonecreek Assisted Living and Memory Care	6	4	2
Storey Oaks	48	44	3
Stroud Health Care Center South	8	8	0
Summers Healthcare, LLC	30	29	0
Sunset Estates of Purcell	83	78	5
Tamarack Retirement Center	18	14	2
Teal Creek Assisted Living & Memory Care	6	6	0
Tealridge Assisted Living	11	11	0
Temple Manor Nursing Home	44	36	7
Ten Oaks Place	12	7	4
The Arbors Assisted Living Center	8	7	0
The Brentwood Senior Living	20	13	1
The Chateau	10	6	2
The Commons	105	100	4
The Commons - AL	2	2	0
The Cottage Extended Care	27	17	7
The Courtyards at Claremore Assisted Living	7	5	1
The Courtyards at Magnolia Creek	9	9	0
The Fountains at Canterbury Health Center	33	28	2
The Gardens	16	13	3

Facility	Cases	Recovered**	Deaths
The Gardens at Rivermont	3	3	0
The Golden Rule Home	55	50	2
The Grand at Bethany Skilled Nursing and Therapy	7	7	0
The Health Center at Concordia	29	27	1
The Health Center at Concordia ALC	8	8	0
The Heaven House Elmwood	1	1	0
The Highlands at Owasso	34	23	7
The King's Daughters & Sons Nursing Home	23	23	0
The Lakes	12	10	1
The Legend at Jefferson's Garden	1	1	0
The Linden at Stonehaven Square	15	9	6
The Living Centre	35	28	4
The Lodge at Brookline	14	12	2
The Mansion at Waterford	21	19	2
The Neighborhoods at Baptist Village of Ada	3	3	0
The Neighborhoods at Baptist Village of Elk City	9	9	0
The Neighborhoods at Baptist Village of Okmulgee	1	1	0
The Nova Center	1	1	0
The Oaks Healthcare Center	27	25	0
The Parke Assisted Living	17	15	2
The Regency Skilled Nursing and Therapy	15	14	0
The Renaissance of Stillwater - Assisted Living	4	4	0
The Springs Skilled Nursing and Therapy	46	30	6

Facility	Cases	Recovered**	Deaths
The Timbers Skilled Nursing and Therapy	66	56	7
The Veraden	9	9	0
The Villages at Southern Hills	82	63	16
The Willows	1	1	0
The Wilshire Skilled Nursing and Therapy	5	5	0
The Wolfe Living Center at Summit Ridge	16	13	1
Tidwell Living Center	1	1	0
Timberwood Assisted Living & Memory Care	1	1	0
Touchmark at Coffee Creek	26	26	0
Town Village Assisted Living	2	2	0
Town of Vici Nursing Home	18	18	0
Tulsa Assisted Living and Memory Care	3	3	0
Tulsa Nursing Center	31	26	3
Tuscany Village Nursing Center	23	20	1
Tuttle Care Center	27	25	2
University Park Skilled Nursing & Therapy	64	55	5
University Village	70	61	7
Van Buren House Assisted Living	2	1	0
Via Christi Village Ponca City	76	72	3
Vian Nursing & Rehab, LLC	22	18	2
Victorian Estates	8	7	1
Village Health Care Center	11	11	0
Village Lodge of Ardmore Village	11	10	1

Facility	Cases	Recovered**	Deaths
Village at Oakwood	8	7	1
Village on the Park	40	31	8
Villagio of Oklahoma City	1	0	1
Wagoner Health & Rehab	42	40	1
Wagoner Health & Rehab Res Care	8	7	0
Walnut Grove Living Center	70	55	13
Warr Acres Nursing Center	20	18	1
Washita Valley Living Center	35	32	3
Weatherwood Assisted Living and Memory Care	10	10	0
Wellington Parke, LLC	4	4	0
West Wind Assisted Living	21	20	1
Westbrook Gardens	6	5	1
Westbrook Healthcare, Inc	19	17	2
Westhaven Nursing Home	77	70	2
Westview Cottages	34	31	0
Wewoka Healthcare Center	12	12	0
Whispering Oaks	3	3	0
Wildewood Skilled Nursing and Therapy	6	5	1
Wildwood Care Center, Inc	37	35	2
Wilkins Health and Rehabilitation Community	20	19	0
Willow Creek Health Care	2	1	0
Willow Haven Nursing Home	31	23	6
Willow Park Health Care Center	66	52	9

Facility	Cases	Recovered**	Deaths
Willow Place	4	4	0
Willowood at Mustang Assisted Living and Memory Care	7	7	0
Wilson Nursing Center	46	39	6
Windridge Nursing and Rehabilitation Center	17	10	3
Windsor Hills Nursing Center	6	5	1
Woodland Park Home, Inc	6	4	1
Woodlands Skilled Nursing & Therapy	3	3	0
Woodview Home, Inc.	18	18	0
Woodward Skilled Nursing and Therapy	32	28	3
York Manor Nursing Home	43	39	2
Zarrow Pointe	16	10	3
Total	13,128	11,257	1,258

^{**}Recovered: Currently not hospitalized or deceased and 14 days after onset/report.

ACKNOWLEDGEMENT

The weekly report is made by possible through the efforts of county and city public health and healthcare professionals.

NOTES

Every effort is made to ensure accuracy and the data is up-to-date for the time period reported. For daily updates on COVID-19, please visit https://coronavirus.health.ok.gov/

DISCLAIMER

The purpose of publishing aggregated statistical COVID-19 data through the OSDH Dashboard, the Executive Order Report, and the Weekly Epidemiology and Surveillance Report is to support the needs of the general public in receiving important and necessary information regarding the state of the health and safety of the citizens of Oklahoma. These resources may be used only for statistical purposes and may not be used in any way that would determine the identity of any reported cases.