OKLAHOMA COVID-19 WEEKLY REPORT

Weekly Epidemiology and Surveillance Report January 15 - 21, 2021



PURPOSE To provide up-to-date weekly epidemiological data on COVID-19 in Oklahoma.

SNAPSHOT

	Jan 15 – Jan 21	Change ¹	Total
Cases	18,540	-36.4%	363,046
Recovered cases ²	23,659	-7.8%	327,135
Deaths	258	22.9%	3,140

<u>CASES</u>		<u>DEA</u>	THS
Persons aged 50 and over	Females	Persons aged 50 and over	Males
34%	53%	95%	56%
of <u>cases</u>	of <u>cases</u>	of <u>deaths</u>	of <u>deaths</u>

KEY POINTS

- 18,540 cases were reported in the past week
 36.4 decrease from the week before (Jan 8 Jan 14)
- **258** deaths were reported in the past week 22.9% increase from the week before (Jan 8 Jan 14)
- 20,505 (5.6%) cases have been hospitalized
- 3,025,993 specimens have been tested in total
- 278,151 vaccine doses have been administered in total

The average age of cases was 41 years.

The youngest case was **less than a year old** and the oldest case was **100+ years**.

The average age of individuals who died was **75** years.

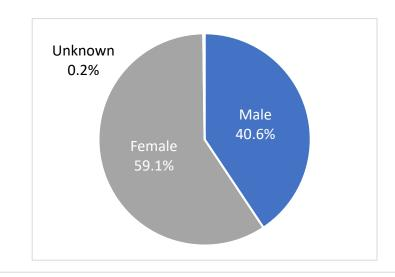
The youngest individual to die from COVID-19 was less than 15 years and the oldest was 100+ years.

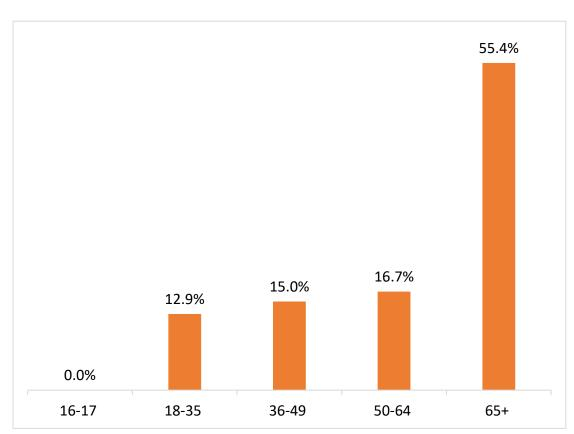
^{1.} Change from the week of Jan 8- Jan 14, 2020.

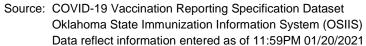
^{2.} Currently not hospitalized or deceased and 14 days after onset/report.

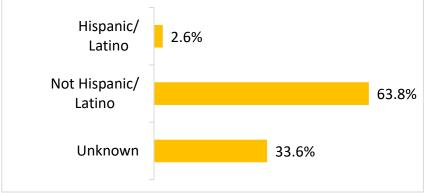
COVID- 19 VACCINE DATA BY TOTAL AND KEY METRICS

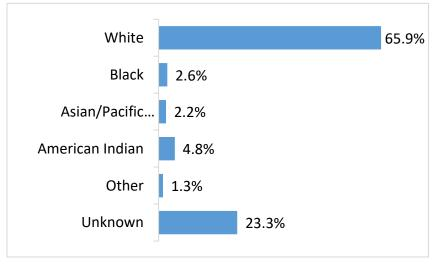
	Jan 15 – Jan 21	Total Number
Doses Allocated	180,475	490,775
Doses Administered	80,331	278,151
- Prime	72,918	242,329
- Boost	7,413	35,822







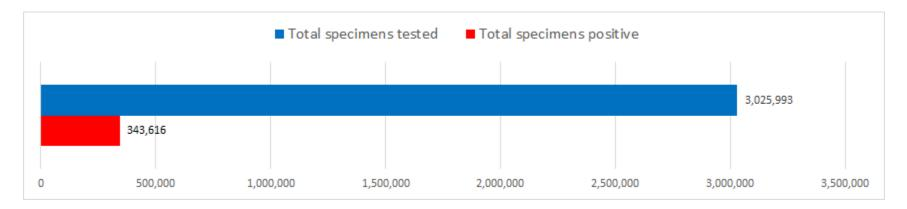




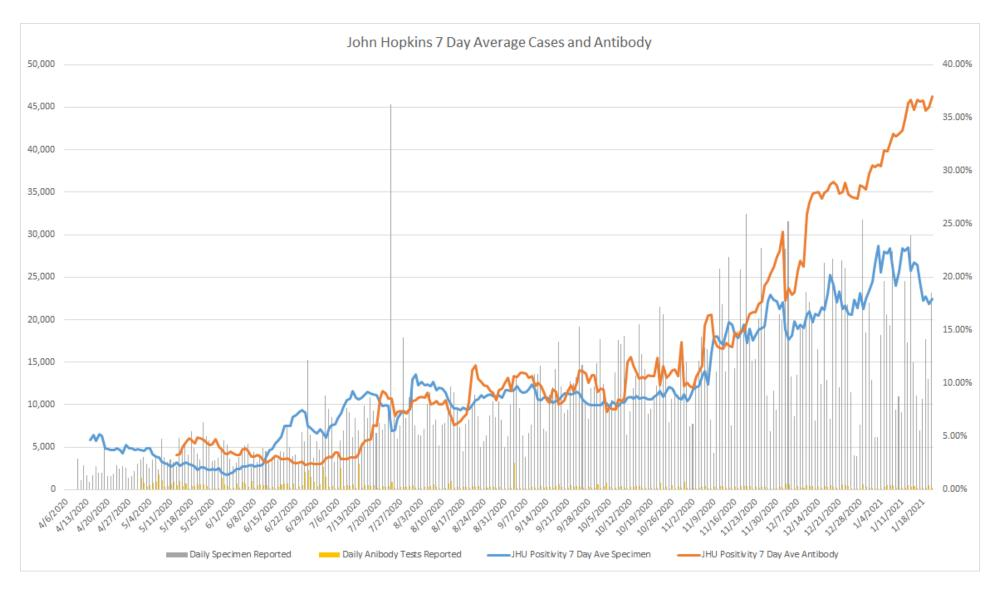
DISEASE TESTING

	Jan 15 – Jan 21	Total Number
Specimens tested, count	97,580	3,025,993
Specimens positive, count	12,166	343,616
Percent positive	12.5%	11.4%
Johns Hopkins positivity %	17.9%	12.0%
Antibody tested, count	1,840	113,470
Antibody positive, count	681	11,016
Antibody percent positive	37.0%	9.7%

Source: This data is obtained outside of individual case data reported to the OSDH Acute Disease Service and comes from a daily survey of state and private laboratories and facilities that are performing Covid-19 testing. Note: Specimen counts may not reflect unique individuals.



JOHNS HOPKINS 7 DAY AVERAGE POSITIVITY RATE FOR SPECIMEN AND ANTIBODY CASES

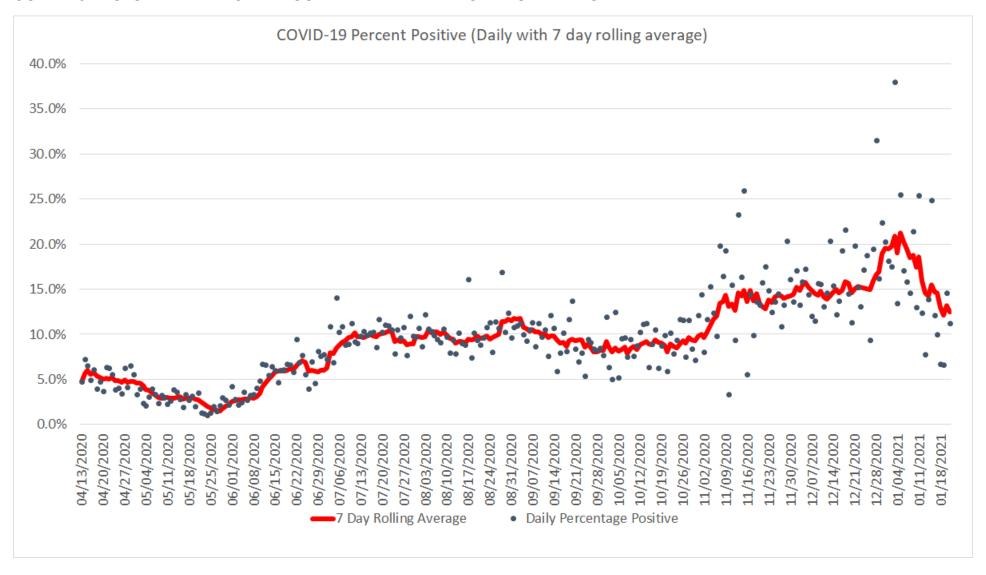


Oklahoma, January 21, 2021

Source: This data is obtained outside of individual case data reported to the OSDH Acute Disease Service and comes from a daily survey of state and private laboratories and facilities that are performing Covid-19 testing.

Note: On July 24, 2020 fourteen labs began reporting to OSDH that had been testing since May 18, 2020.

COVID-19 TESTS DAILY PERCENT POSITIVE WITH 7 DAY ROLLING AVERAGE



Oklahoma, January 21, 2020

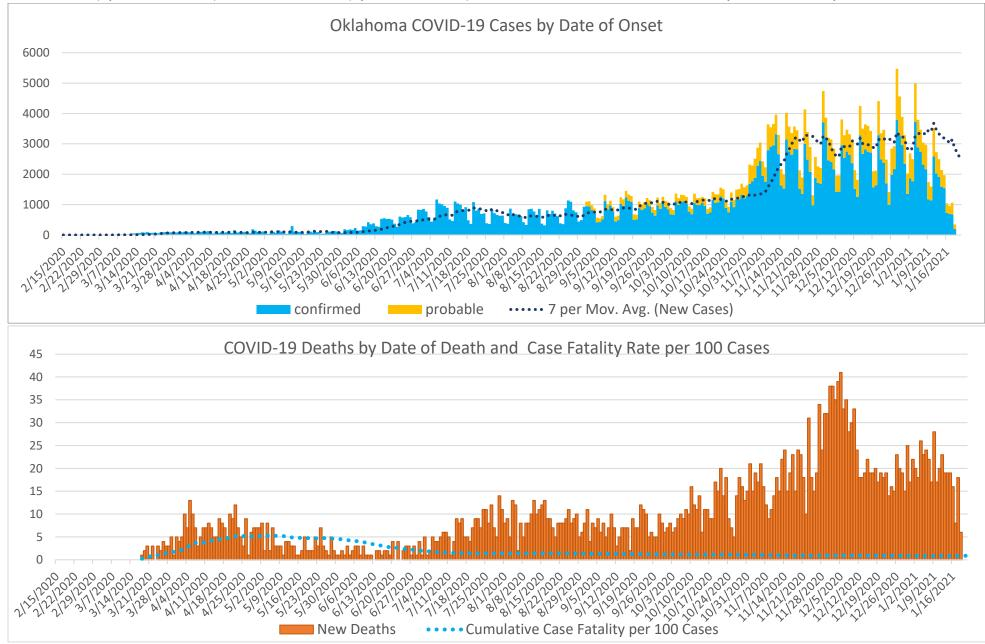
Source: This data is obtained outside of individual case data reported to the OSDH Acute Disease Service and comes from a daily survey of state and private laboratories and facilities that are performing Covid-19 testing.

EPIDEMIOLOGICAL ESTIMATES

	Estimate	Notes / Interpretation
Cases		
Cumulative incidence*	9,207.2 (per 100,000 persons)	From March 7, 2020 to January 21, 2021 there were about 9,207 (per 100,000) new cases of COVID-19 in Oklahoma.
Absolute change in cumulative incidence from previous week	-269.13 (per 100,000 persons)	Compared to January 8 – January 14 there were 269 (per 100,000) less cases of COVID-19 reported in Oklahoma during the past week (Jan 15– Jan 21).
Disease Severity		
Case-fatality risk (crude)	0.9%	The estimate is not adjusted for the lag time from reporting to death (i.e., delay between the time someone dies and the time their death is reported). The fatality estimate could be lower due to cases that were undiagnosed or had milder symptoms.
Cumulative Hospitalization rate (overall)	520.0 (per 100,000 persons)	About 520 people per 100,000 have ever been hospitalized for COVID-19 during this outbreak.

CASES AND DEATHS

New cases (by date of onset) and new deaths (by date of death) of COVID-19 in Oklahoma, February 2020–January 2021



Please note the different axes for new cases (top—from 0 to 6,000 for new cases) and new deaths (bottom—from 0 to 45 for new deaths). Additionally, a 7-day lag has been applied to the trend line based on information collected to-date for 7/19 and 7/25 where within 7 days of onset date approximately 80% of the cases had been reported.

DEMOGRAPHIC INFORMATION AS OF JANUARY 21, 2021

	Case count (aths t (%) ^{1,3}	Cumulative Incidence Rate ²	Cumulative Mortality Rate ²
Oklahoma	363,0	46	3140		9,207.2	79.6
Gender	·				·	
Male	170,778	(47.0)	1770	(56.4)	8,744.2	90.6
Female	192,268	(53.0)	1370	(43.6)	9,661.5	68.8
Unknown	0	(0.0)	0	(0.0)		
Age group				-		
Under 1- 4	6,826	(1.9)	0	(0.0)	2,621.1	0.0
5-14	24,017	(6.6)	1	(0.0)	4,464.9	0.2
15-24	63,403	(17.5)	3	(0.1)	11,788.7	0.6
25-34	60,097	(16.6)	23	(0.7)	11,063.1	4.2
35-44	58,083	(16.0)	46	(1.5)	11,844.3	9.4
45-54	51,535	(14.2)	160	(5.1)	11,195.7	34.8
55-64	45,856	(12.6)	410	(13.1)	9,293.1	83.1
65-74	30,339	(8.4)	816	(26.0)	8,459.3	227.5
75-84	15,855	(4.4)	883	(28.1)	8,446.5	470.4
85+	7,028	(1.9)	798	(25.4)	9,601.6	1090.2
Unknown	7	(0.0)				
Race						
American Indian or Alaska Native	35,766	(9.9)	281	(8.9)	11,643.2	91.5
Asian or Pacific Islander	6,652	(1.8)	45	(1.4)	7,511.9	50.8
Black or African American	19,529	(5.4)	192	(6.1)	6,788.4	66.7
Multiracial/Other	12,069	(3.3)	87	(2.8)	2,916.9	21.0
White	206,455	(56.9)	2265	(72.1)	7,254.5	79.6
Unknown	82,575	(22.7)	270	(8.6)		
Ethnicity						
Hispanic or Latino	37,463	(10.3)	170	(5.4)	8,731.0	39.6
Not Hispanic or Latino	223,746	(61.6)	2565	(81.7)	6,367.3	73.0
Unknown/Other	101,837	(28.1)	405	(12.9)		

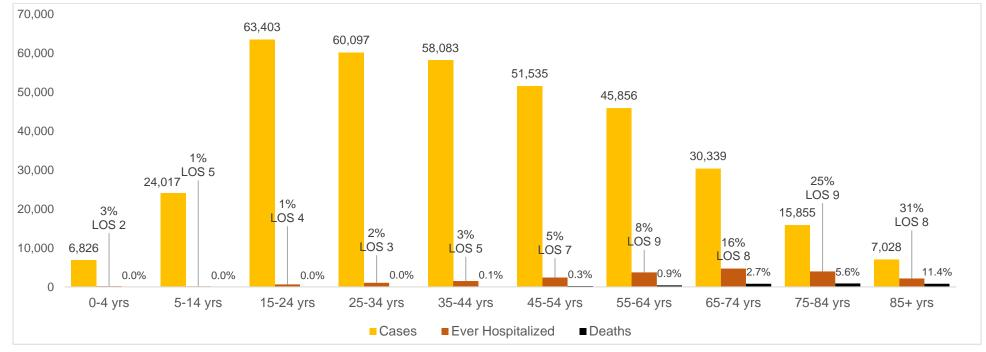
Percentages may not add up to 100 due to rounding.
 Rate per 100,000 population

^{3.} One death was previously misidentified as occurring in the under 1-4 age group within the December 24th Weekly Epi Report, this has been corrected.

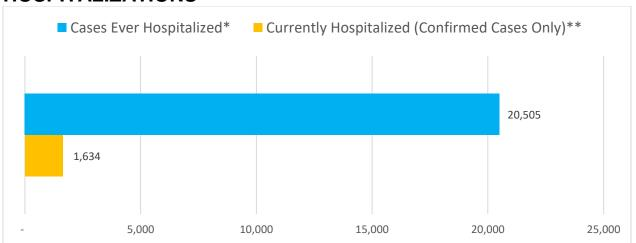
AGE DISTRIBUTION OF NEW CASES/DEATHS FROM JANUARY 15 - JANUARY 21

Age group	New Cases	Percentage	New Deaths	Percentage
Under 1- 4	435	2.3%	0	0.0%
5-14	1,534	8.3%	0	0.0%
15-24	3,091	16.7%	0	0.0%
25-34	2,972	16.0%	2	0.8%
35-44	2,784	15.0%	3	1.2%
45-54	2,614	14.1%	14	5.4%
55-64	2,408	13.0%	35	13.6%
65-74	1,529	8.2%	70	27.1%
75-84	833	4.5%	67	26.0%
85+	335	1.8%	67	26.0%

CUMULATIVE CASES, PERCENT HOSPITALIZED, AVERAGE LENGTH OF STAY (NOV CASES) AND DEATHS BY AGE GROUP



HOSPITALIZATIONS

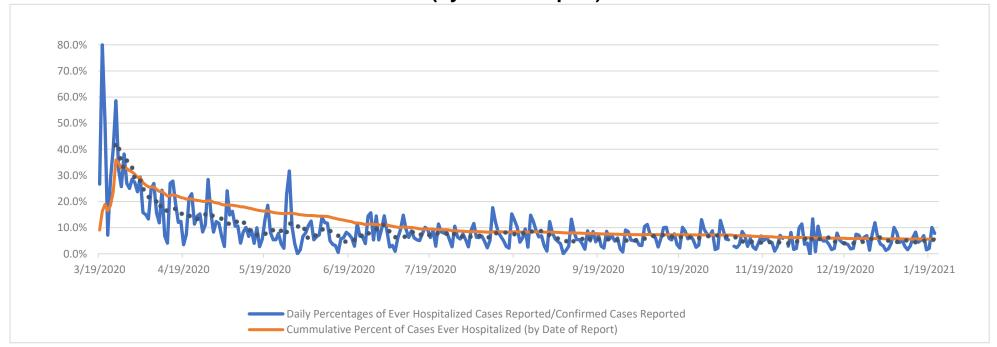


20,505 Ever Hospitalized Cases (includes discharged, deceased, currently hospitalized and recovered).

Average age of cases hospitalized: 62.7

Average age of cases not hospitalized: 39.5

PERCENT OF CASES EVER HOSPITALIZED (by date of report)



Source: OSDH Acute Disease Registry

^{*}Ever hospitalized includes discharged, deceased, currently hospitalized and recovered as of 1/21/2021.

^{**}Source OSDH Beds Survey. Note, facility response rate of 95% on 1/21/2021. This total reflects all cases as reported by Acute, Focus, Rehabilitation and Tribal facilities that responded to the survey on this date.

.....

AT-RISK SETTINGS HEALTHCARE & NON-HEALTHCARE

Status	Non-Healthcare Worker count (%)	Healthcare Worker count (%)
Active	32,253 (9.2)	518 (3.7)
Deceased	3,110 (0.9)	30 (0.2)
Recovered	313,824 (89.9)	13,311 (96.1)
Total	349,187	13,859

CORRECTIONAL FACILITIES¹

	Cases (%)	Deaths (%)
Inmates	4,205 (76.7)	34 (91.9)
Staff	1,276 (23.3)	3 (8.1)
Total	5,481	37

¹Correctional facilities include prisons, jails, and juvenile detention center

LONG TERM CARE (LTC) FACILITIES²

	Cases (%)	Deaths (%)
Residents	7,090 (62.1)	894 (99.1)
Staff	4,333 (37.9)	8 (0.9)
Total	11,423	902

²Long term care facility or nursing home.

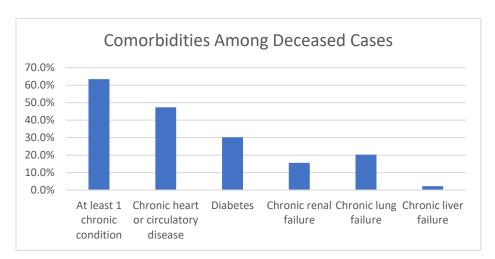
Detailed counts of LTC Cases by County and Facility can be found at the end of this report.

.....

COMORBIDITIES AMONG DECEASED CASES

Comorbidities	Number (%)
At least 1 chronic condition ³	1,991 (63.4)
Chronic heart or circulatory disease	1,487 (47.4)
Diabetes	949 (30.2)
Chronic renal failure	488 (15.5)
Chronic lung failure	636 (20.3)
Chronic liver failure	68 (2.2)

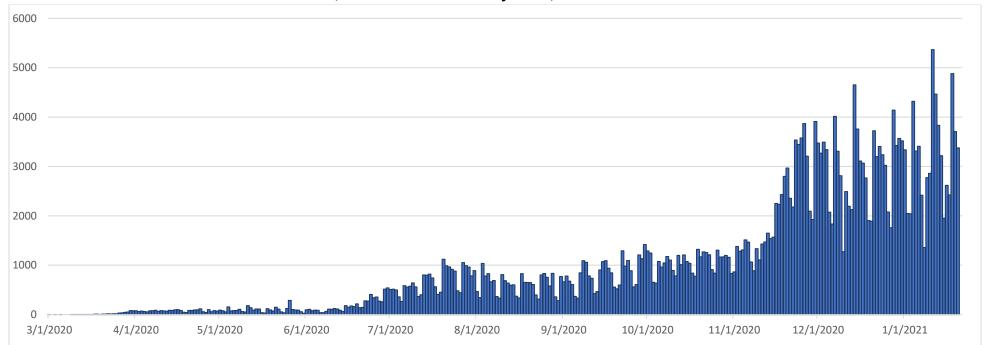
³Chronic conditions include; chronic heart or circulatory disease, diabetes, chronic lung failure, chronic liver failure and renal failure.



.....

RECOVERED CASES

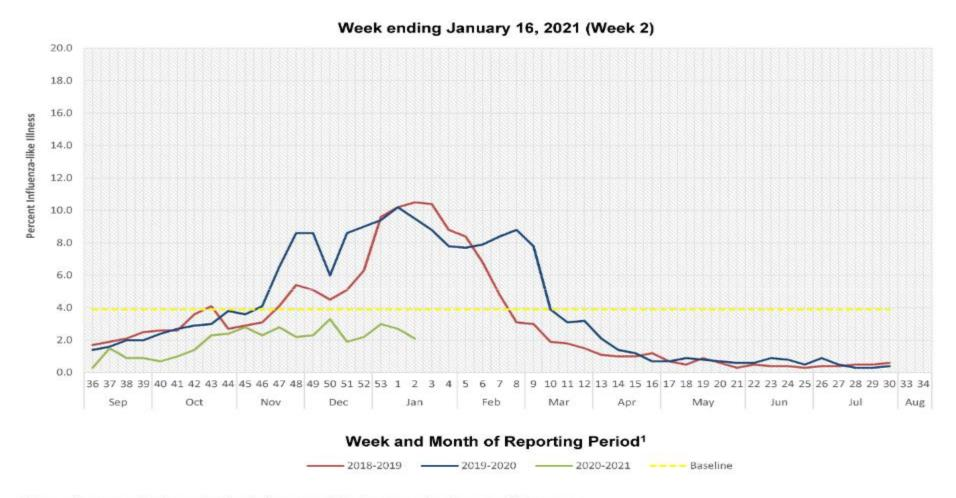
Distribution of recovered cases of COVID-19, March 2020 - January 2021, Oklahoma



Note: A recovered case is an individual currently not hospitalized or deceased AND 14 days after the onset of symptoms

SYMPTOMS CRITERIA

WEEKLY PERCENT OF INFLUENZA-LIKE ILLNESS BASED ON TOTAL PATIENT VISITS TO SENTINEL CLINICIANS, OKLAHOMA VIRAL RESPIRATORY ILLNESS SURVEILLANCE SYSTEM, 2018-2021



¹These units correspond to the number of weeks in a year and allow for a comparison between multiple seasons.

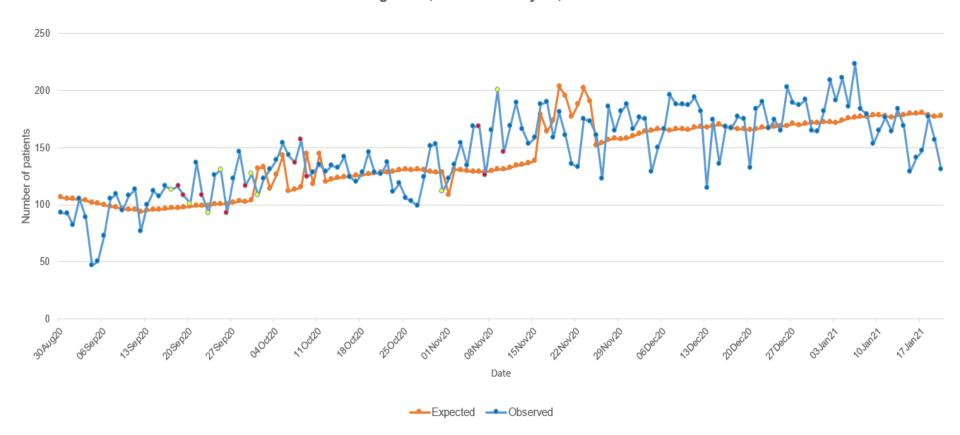
Interpretation: Data on Influenza-Like Illness (ILI) decreased to 2.1% of outpatient visits exhibiting fever with cough or sore throat. This week's value of 2.1% is below Oklahoma's baseline ILI of 3.9%.

Note: Data current up to week ending January 16, 2021 (Week 2).

Source: https://oklahoma.gov/content/dam/ok/en/health/health2/aem-documents/prevention-and-preparedness/acute-disease-service/disease-information/flu-view

COVID-19 RELATED EMERGENCY DEPARTMENT VISITS

Oklahoma State Syndromic Surveillance of COVID-19 related ED Visits August 30, 2020 - January 20, 2021



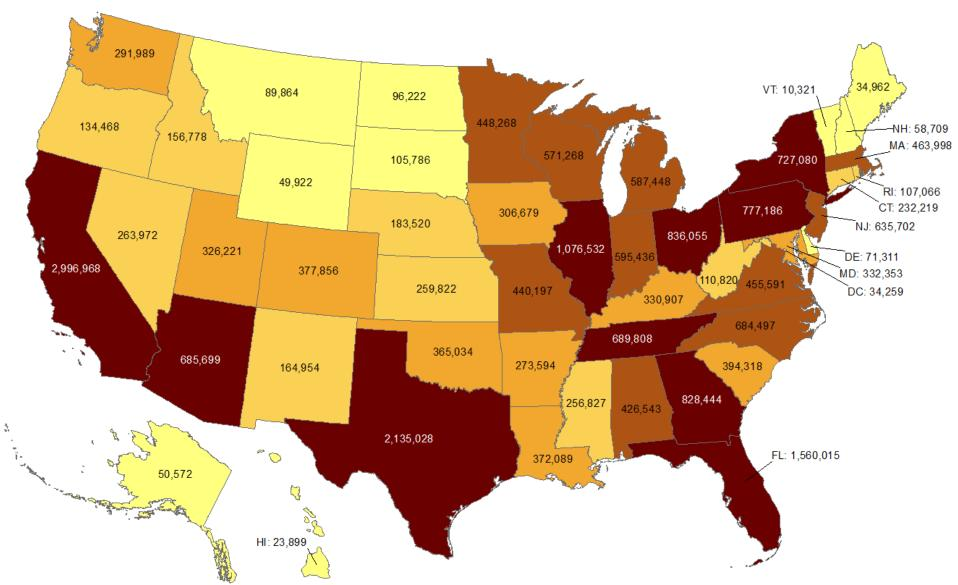
Interpretation: Data from syndromic surveillance shows that the number of COVID-19 related emergency department visits has been within the expected range for the past 2 weeks as indicated by the blue dots on the observed line.

.....

OKLAHOMA IN COMPARISON

Total number of reported COVID-19 cases

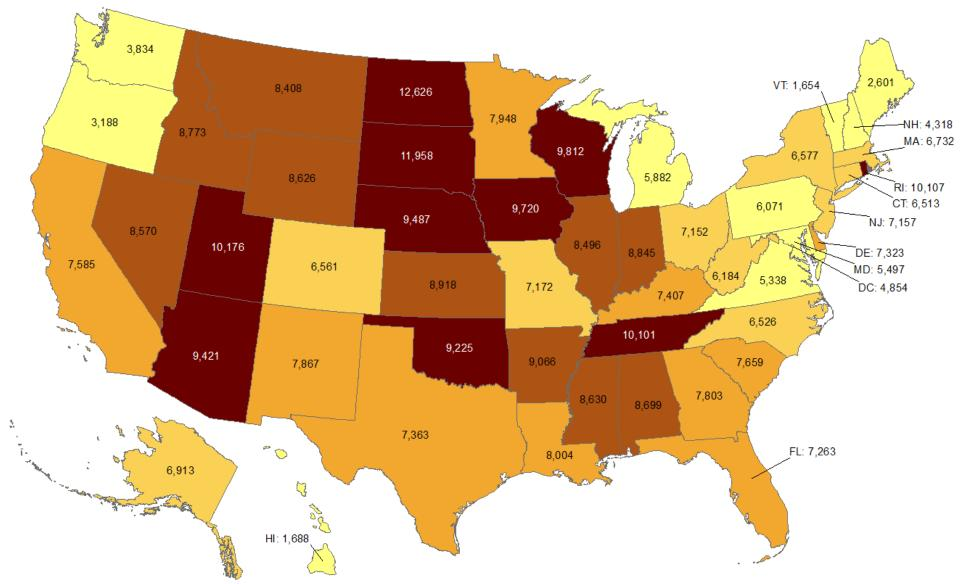
Oklahoma ranks 24 (out of all States and DC) in the total number of reported COVID-19 cases in the US.



Data from CDC. Available at https://www.cdc.gov/covid-data-tracker/index.html Data as of January 20, 2021

Cumulative incidence of reported COVID-19 cases

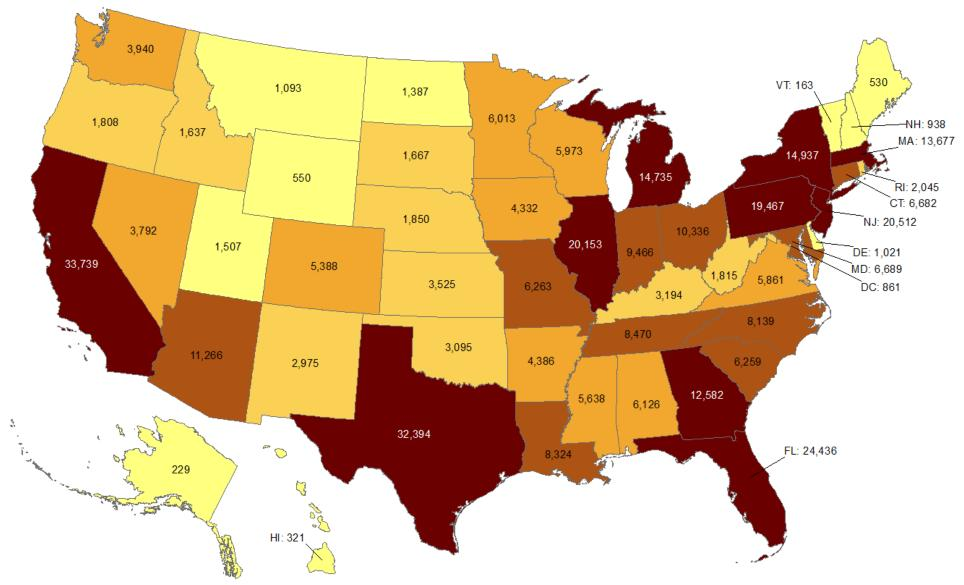
Oklahoma ranks 10 (out of all States and DC) in the cumulative incidence (per 100,000 persons) of reported COVID-19 cases in the US.



Data from CDC. Available at https://www.cdc.gov/covid-data-tracker/index.html Data as of January 20, 2021

Total number of reported COVID-19 deaths

Oklahoma ranks 33 (out of all States and DC) in the total number of reported COVID-19 deaths in the US.

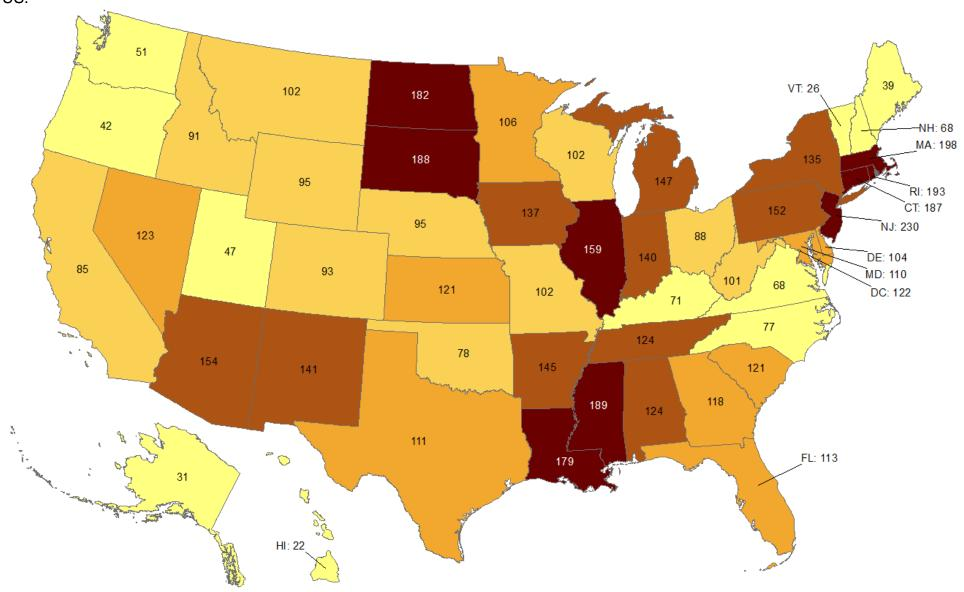


Data from CDC. Available at https://www.cdc.gov/covid-data-tracker/index.html
Data as of January 20, 2021

NOTE: CDC numbers include both Confirmed and Probable cases.

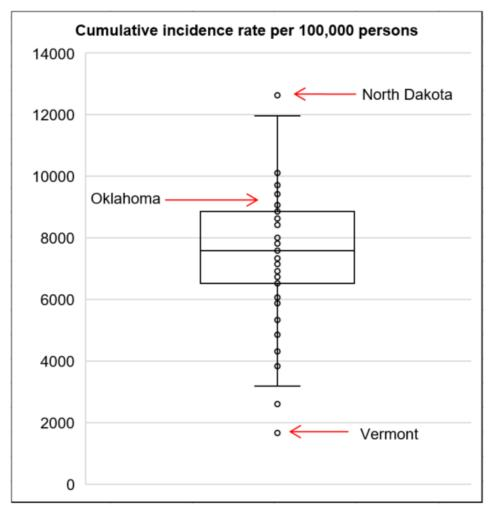
Cumulative death rate of reported COVID-19 cases

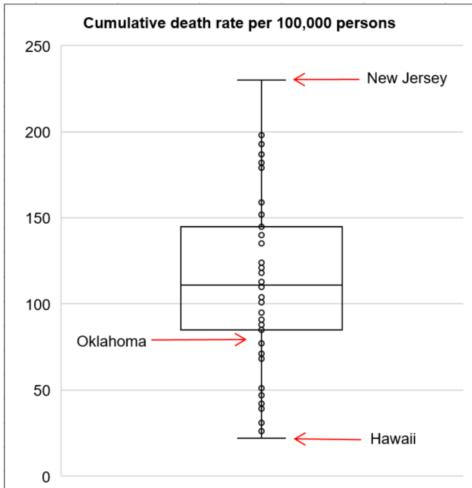
Oklahoma ranks 40 (out of all States and DC) in the cumulative death rate (per 100,000 persons) of reported COVID-19 cases in the US.



Data from CDC. Available at https://www.cdc.gov/covid-data-tracker/index.html Data as of January 20, 2021

Cumulative incidence and cumulative death rate of reported COVID-19 cases





Interpretation: Oklahoma has cumulative incidence that is above the 75th percentile of the US and cumulative death rate below the 25th percentile of the US.

.....

OKLAHOMA EXCESS DEATH ANALYSIS

- + indicates observed count above threshold
- Predicted number of deaths from all causes
- threshold for excess deaths

Weekly number of deaths (from all causes)

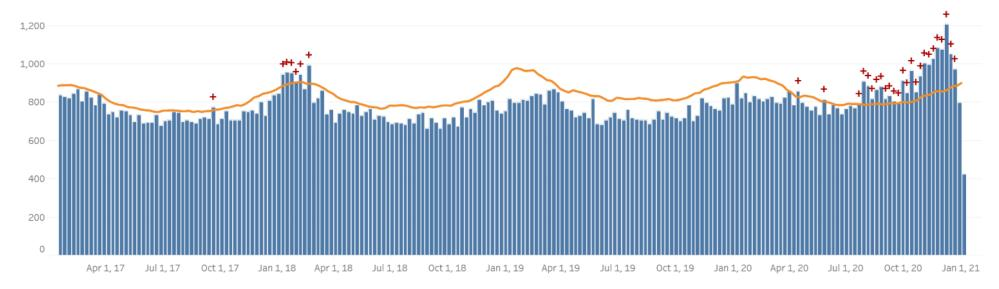


Figure notes: Contains data up to the week-ending date of January 2, 2020. Data in recent weeks are incomplete. Only 60% of the death records are submitted to NCHS within 1-days of the date of death, and completeness varies by jurisdiction.

Source: CDC, National Center for Health Statistics, https://www.cdc.gov/nchs/nvss/vsrr/covid19/excess_deaths.htm#dashboard, Jan 21, 2021 4:30PM

.....

COVID-19 LTC OR NURSING HOME ASSOCIATED CASES BY COUNTY

Status as of Midnight January 20 2021

Data are preliminary and are subject to change as cases are processed.

County of Residence	Cases	Recovered**	Deaths
Adair	32	25	3
Alfalfa	6	5	0
Atoka	86	77	4
Beaver	20	18	1
Beckham	137	124	5
Blaine	49	46	0
Bryan	159	127	13
Caddo	162	132	17
Canadian	193	177	8
Carter	124	100	4
Cherokee	152	136	8
Choctaw	105	101	2
Cleveland	654	505	71
Coal	70	59	5
Comanche	187	141	17
Cotton	48	39	9
Craig	40	36	1
Creek	227	196	12
Custer	211	169	27

County of Residence	Cases	Recovered**	Deaths
Delaware	202	159	30
Dewey	17	16	1
Ellis	7	6	0
Garfield	188	169	9
Garvin	70	65	2
Grady	199	172	18
Grant	14	13	1
Greer	54	43	7
Harmon	54	52	1
Harper	2	2	0
Haskell	58	52	3
Hughes	27	23	0
Jackson	110	82	17
Jefferson	25	23	2
Johnston	26	22	0
Kay	185	159	13
Kingfisher	110	100	4
Kiowa	46	38	5
Latimer	44	36	3
Le Flore	212	189	12
Lincoln	133	106	21
Logan	110	95	6
Love	30	27	1

County of Residence	Cases	Recovered**	Deaths
Major	74	68	3
Marshall	25	24	0
Mayes	107	90	2
McClain	152	135	9
McCurtain	96	72	16
McIntosh	111	93	6
Murray	44	44	0
Muskogee	345	260	19
Noble	151	140	1
Nowata	53	52	0
Okfuskee	17	16	0
Oklahoma	1,718	1,457	152
Okmulgee	81	79	0
Osage	84	72	7
Ottawa	237	221	7
Pawnee	106	91	8
Payne	144	131	5
Pittsburg	274	237	22
Pontotoc	61	55	3
Pottawatomie	191	175	7
Pushmataha	42	38	4
Roger Mills	2	2	0
Rogers	412	317	43

County of Residence	Cases	Recovered**	Deaths
Seminole	139	125	4
Sequoyah	91	77	4
Stephens	226	213	6
Texas	70	62	7
Tillman	30	27	2
Tulsa	1,185	928	147
Wagoner	142	117	13
Washington	298	236	36
Washita	37	32	1
Woods	37	35	2
Woodward	56	51	3
Total	11,423	9,634	902

^{**}Recovered: Currently not hospitalized or deceased and 14 days after onset/report.

COVID-19 LTC OR NURSING HOME ASSOCIATED CASES BY FACILITY

Status as of Midnight January 20, 2021

Data are preliminary and are subject to change as cases are processed.

Facility	Cases	Recovered**	Deaths
Aberdeen Heights Assisted Living Community	11	10	0
Aberdeen Memory Care of Tulsa	6	3	2
Accel at Crystal Park	40	26	6
Ada Care Center	6	5	0
Adams PARC Post Acute Recovery Center	104	87	14
Albert Hall	7	7	0
Alcis Place	1	1	0
Ambassador Manor Nursing Center	25	15	4
Anadarko Nursing & Rehab	42	32	1
Antlers Manor	1	1	0
Arbor House Assisted Living Center - Norman	20	16	2
Arbor House Assisted Living Center of Mustang	34	26	5
Arbor House Reminisce	35	28	7
Arbor Village	10	10	0
Artesian Home	10	10	0
Ash Street Place	3	3	0
Ashbrook Village	5	5	0
Aspen Health and Rehab	12	12	0
Atoka Manor	79	70	4
Autumn Leaves of Edmond	34	30	4

Facility	Cases	Recovered**	Deaths
Autumn Leaves of Southwest Oklahoma City	3	2	1
Autumn Leaves of Tulsa	2	1	0
Avondale Cottage of Pryor	1	1	0
Avonlea Cottage of Seminole	19	18	0
Avonlea Cottage of Shawnee, LLC	10	9	0
Ayers Nursing Home	18	12	3
Ballard Nursing Center	25	21	3
Baptist Village of Hugo	60	57	1
Baptist Village of Oklahoma City	56	45	4
Baptist Village of Owasso	50	35	3
Baptist Village of Owasso AL	25	18	0
Barnsdall Nursing Home	2	2	0
Bartlesville Assisted Living	23	20	0
Bartlesville Health and Rehabilitation Community	105	81	21
Beacon Ridge	13	13	0
Beadles Nursing Home	31	29	2
Beare Manor	29	21	6
Beaver County Nursing Home	20	18	1
Belfair of McAlester	10	9	0
Belfair of Shawnee	2	2	0
Bell Avenue Nursing Center	20	17	2
Bellarose Senior Living	2	2	0
Bellevue Health and Rehabilitation	102	83	10

Facility	Cases	Recovered**	Deaths
Betty Ann Nursing Center	10	9	0
Beverly Place	1	1	0
Billings Fairchild Center, Inc	130	128	0
Binger Nursing and Rehabilitation	61	50	11
Blue Ridge Place	1	1	0
Blue River Healthcare, Inc	21	17	0
Boyce Manor Nursing Home	13	13	0
Bradford Village Healthcare Center: Nursing Home	15	8	2
Brentwood Extended Care & Rehab	21	19	0
Broadway Living Center	5	4	1
Broadway Manor Nursing Home	45	33	5
Broken Arrow Assisted Living	7	5	2
Broken Arrow Nursing Home, Inc.	34	29	4
Broken Bow Nursing Home	56	41	11
Brookdale Ada	2	2	0
Brookdale Bartlesville North	20	17	3
Brookdale Bartlesville South	11	11	0
Brookdale Broken Arrow	10	8	2
Brookdale Cedar Ridge	8	8	0
Brookdale Chickasha	20	17	3
Brookdale Claremore	6	4	1
Brookdale Durant	27	22	1
Brookdale Edmond Danforth	15	8	0

Facility	Cases	Recovered**	Deaths
Brookdale Edmond Santa Fe	5	5	0
Brookdale Enid	1	1	0
Brookdale Muskogee	23	12	6
Brookdale Norman	1	1	0
Brookdale Owasso	1	1	0
Brookdale Shawnee	1	0	1
Brookdale Stillwater	4	3	1
Brookdale Tulsa 71st and Sheridan	65	51	12
Brookdale Tulsa Midtown	12	5	1
Brookdale Tulsa South	5	4	1
Brookdale Village	3	3	0
Brookdale Weatherford	14	11	2
Brookridge Retirement Community	5	3	0
Brookside Nursing Center	7	7	0
Brookwood Skilled Nursing and Therapy	6	4	1
Burford Manor	13	13	0
Callaway Nursing Home	12	12	0
Canoe Brook Ardmore	1	1	0
Capitol Hill Skilled Nursing and Therapy	47	39	7
Carnegie Nursing Home, Inc.	39	31	4
Cedar Creek Nursing Center	81	32	0
Cedar Crest Manor	5	5	0
Cedarcrest Care Center	49	39	7

Facility	Cases	Recovered**	Deaths
Center of Family Love	7	7	0
Chandler Therapy & Living Center, LLC	55	45	9
Checotah Nursing Center	6	5	0
Cherokee County Nursing Center	65	65	0
Chickasha Nursing Center, Inc	12	10	2
Chisholm Trail Assisted Living	19	18	0
Choctaw Nation Nursing Home	36	32	4
Cimarron Nursing Center	17	13	1
Cimarron Pointe Care Center	27	24	1
Claremore Skilled Nursing and Therapy	12	10	1
Cleveland Manor Nursing & Rehab	59	55	4
Clinton Therapy & Living Center	5	5	0
Colonial Manor II	57	55	1
Colonial Manor Nursing Home	23	19	2
Colonial Park Manor, LLC	5	4	0
Colonial Terrace Care Center	16	4	0
Community Health Care of Gore	11	10	0
Community Health Center	11	10	1
Copp's Residential Care, Inc	2	2	0
Cordell Christian	9	8	0
Corn Heritage Village and Rehab	26	25	1
Corn Heritage Village and Rehab of Weatherford	43	37	6
Cottonwood Creek Skilled Nursing & Therapy	29	27	1

Facility	Cases	Recovered**	Deaths
Country Club Care	80	79	1
Country Club at Woodland Hills	7	6	0
Country Lane	3	2	0
Country Place	1	1	0
Countryside Estates	11	6	0
Countrywood Assisted Living and Memory Care	12	9	1
Covenant Living at Inverness	24	19	1
Covenant Living of Bixby	1	1	0
Coweta Manor Nursing Home	68	57	11
Creek Place	3	3	0
Creekside Village	2	2	0
Cross Timbers Nursing and Rehabilitation	46	41	3
Crossroads Residential Care	8	5	1
Crystal Place, LLC	1	1	0
Dogwood Creek Retirement Center	1	0	0
Dr W F & Mada Dunaway Manor	40	35	5
Drumright Nursing Home	46	40	0
Duncan Assisted Living	18	18	0
Duncan Community Residence	1	1	0
Eastgate Village Retirement Center	87	60	2
Eastwood Manor	92	90	1
Edith Kassanavoid Gordon Assisted Living Center	2	2	0
Edmond Healthcare Center	45	36	8

Facility	Cases	Recovered**	Deaths
El Reno Post-Acute Rehabilitation Center	7	6	1
Elk City Nursing Center	57	51	3
Elk Crossing	30	25	3
Elkwood Assisted Living and Memory Care	25	22	1
Elmbrook Home	8	8	0
Elmwood Manor Nursing Home	11	11	0
Emerald Care Center Claremore	121	109	6
Emerald Care Center Midwest	26	21	3
Emerald Care Center Southwest LLC	52	49	2
Emerald Care Center Tulsa	12	10	0
Emerald Square Assisted Living Community	3	3	0
English Village Manor	47	33	9
Enid Senior Care	14	13	1
Epworth Villa Health Services	26	21	1
Eufaula Manor Nursing and Rehabilitation Center	77	68	4
Fairfax Manor	12	12	0
Fairmont Skilled Nursing and Therapy	78	74	4
Fairview Fellowship Home for Senior Citizens, Inc	80	74	2
Family Care Center of Fairland	2	2	0
Family Care Center of Kingston	13	13	0
Featherstone Assisted Living Community of Ada	3	2	0
Featherstone Assisted Living Community of Moore	37	33	4
First Shamrock Care Center	3	3	0

Facility	Cases	Recovered**	Deaths
Forest Hills Care and Rehabilitation Center	16	10	2
Forrest Manor Nursing Center	23	7	0
Fort Gibson Nursing Home	16	14	0
Fountain View Manor, Inc	7	7	0
FountainBrook Assisted Living and Memory Support	7	7	0
Four Seasons Rehabilitation & Care	35	29	1
Franciscan Villa	118	95	16
Garland Road Nursing and Rehab Center	9	9	0
Gatesway Foundation, Inc	3	3	0
Glade Avenue Assisted Living	3	3	0
Glade Avenue South	6	2	2
Glenhaven Retirement Village	62	53	4
Glenwood Healthcare	19	12	6
Go Ye Village Continuum of Care Retirement Community	5	3	2
Golden Age Nursing Home of Guthrie, LLC	82	68	6
Golden Oaks Village	34	26	5
Grace Living Center - Clinton	12	7	1
Grace Living Center - Jenks	25	18	6
Grace Living Center - Norman	88	74	12
Grace Living Center - Stillwater	13	13	0
Grace Living Center - Tahlequah East Shawnee	2	1	1
Gracewood Health and Rehab	43	33	6
Gran Grans Place	1	1	0

Facility	Cases	Recovered**	Deaths
Grand Lake Villa	32	19	7
Grandwood Assisted Living, LC	38	33	4
Green Country Care Center	26	22	4
Green Country Village Assisted Living Center	4	4	0
Green Tree at Sand Springs	5	4	1
Greenbrier Nursing Home	10	10	0
Greenbrier Village Residential Living, LLC	6	4	0
Gregston Nursing Home, Inc.	10	9	0
Grove Nursing Center	91	71	16
Harborchase of Oklahoma City	1	1	0
Harrah Nursing Center	44	39	3
Haskell County Nursing Center, Inc	55	49	3
Hays House	37	37	0
Heartsworth Center for Nursing and Rehabilitation	35	32	2
Heartsworth House Assisted Living	1	1	0
Heatheridge Residential Care Center	16	3	2
Heavener Nursing & Rehab	54	45	7
Hennessey Nursing & Rehab	77	75	2
Henryetta Community Skilled Healthcare & Rehab	3	3	0
Hensley Nursing & Rehab	34	30	2
Heritage Assisted Living	4	4	0
Heritage Community	31	28	2
Heritage Hills Living & Rehabilitation Center	59	50	0

Facility	Cases	Recovered**	Deaths
Heritage Manor	30	29	1
Heritage Park	6	5	1
Heritage Point of Tulsa	1	1	0
Heritage Villa Nursing Center	18	15	0
Heritage Village Nursing Home	11	8	0
Heritage at Brandon Place Health and Rehabilitation	56	45	4
High Cedar Residential Care	1	1	0
Higher Call Nursing Center	37	36	1
Highland Park Health Care	8	8	0
Hill Nursing Home, Inc	16	14	1
Hillcrest Manor Nursing Center	6	3	3
Hillcrest Nursing Center	20	19	0
Hobart Nursing & Rehab	23	21	2
Holiday Heights Nursing Home	11	10	1
Home of Hope Elmwood House	1	1	0
Home of Hope Scraper House	1	0	0
Homestead Residential Care	1	1	0
Homestead of Bethany, LLC	9	8	0
Homestead of Hugo	42	41	1
Homestead of Owasso	2	2	0
Ignite Medical Resort Norman, LLC	46	34	7
Ignite Medical Resort OKC	100	89	11
Iris Memory Care of Edmond	6	6	0

Facility	Cases	Recovered**	Deaths
Jacquelyn House	2	2	0
Jan Frances Care Center	11	11	0
John H. Johnson Care Suites	4	4	0
Kenwood Manor	23	21	1
Kingwood Skilled Nursing and Therapy	26	22	1
Lake Country Nursing Center	30	28	1
Lake Drive Care and Rehabilitation Center	41	41	0
Lakeland Manor, Inc	13	9	1
Lakeview Nursing & Rehab	20	14	2
Landmark of Midwest City Rehabilitation and Nursing	42	34	4
Lane Nursing & Ventilator Care	2	2	0
Latimer Nursing Home	24	20	2
Legacy Village of Stillwater	16	16	0
Legend at 71st St	9	7	1
Legend at Council Road	6	6	0
Legend at Mingo Road	4	4	0
Legend at Rivendell	56	49	5
Leisure Village Health Care Center	48	40	5
Lexington Nursing Home	13	12	0
Liberty Place	2	2	0
Lindsay Nursing & Rehab	15	14	0
Linwood Village Nursing & Retirement Apts	14	14	0
Lyndale at Edmond	2	2	0

Facility	Cases	Recovered**	Deaths
Magnolia Creek Skilled Nursing and Therapy	37	25	8
Mangum Skilled Nursing and Therapy	55	45	6
Maple Lawn Nursing and Rehabilitation	20	17	1
Maplewood Care Center	20	17	1
Marlow Nursing & Rehab	16	15	1
McAlester Nursing & Rehab	47	44	2
McCall's Chapel School, Inc #11	2	2	0
McCall's Chapel School, Inc #13	1	1	0
McCall's Chapel School, Inc #4	1	1	0
McCall's Chapel School, Inc #7	1	1	0
McCall's Chapel School, Inc #8	1	1	0
McCall's Chapel School, Inc #9	1	1	0
McLoud Nursing Center	4	3	0
McMahon-Tomlinson Nursing Center	26	21	2
Meadow Brook Residential Care	28	27	0
Meadowbrook Nursing Center	34	31	0
Meadowlake Estates	80	73	5
Meadowlakes Retirement Village	1	1	0
Medical Park West Rehabilitation	8	4	2
Medicallodges Dewey	4	4	0
Meeker Nursing Center	46	34	11
Memorial Heights Nursing Center	24	17	4
Memorial Nursing Center	25	23	1

Facility	Cases	Recovered**	Deaths
Memory Care Center at Emerald	4	3	0
Meridian Nursing Home	14	13	0
Miami Nursing Center, LLC	80	73	3
Mid-Del Skilled Nursing and Therapy	25	22	0
Mitchell Manor	52	50	2
Monroe Manor	11	7	2
Montereau, Inc Assisted Living	6	5	1
Montereau, Inc LTC/SNF	6	6	0
Montevista Rehabilitation and Skilled Care	16	10	2
Mooreland Heritage Manor	21	20	0
Muscogee (Creek) Nation Skilled Nursing Facility	1	1	0
Muskogee Nursing Center	18	8	0
New Hope Retirement & Care Center	3	3	0
Noble Health Care Center	14	14	0
North County Assisted Living	6	4	1
North County Center for Nursing and Rehabilitation	32	30	2
North Winds Living Center	1	1	0
Northhaven Place	10	8	1
Northwest Nursing Center	2	2	0
Nowata Nursing Center	4	3	0
Oak Hills Living Center	18	14	1
Oakridge Home	11	10	1
Oakridge Nursing Center	58	46	5

Facility	Cases	Recovered**	Deaths
Okemah Care Center	1	1	0
Oklahoma Methodist Manor	33	28	3
Oklahoma Veterans Center, Ardmore Division	23	19	1
Oklahoma Veterans Center, Claremore Division	247	171	35
Oklahoma Veterans Center, Clinton Division	141	112	17
Oklahoma Veterans Center, Lawton-Ft. Sill Division	30	20	3
Oklahoma Veterans Center, Norman Division	83	56	21
Oklahoma Veterans Center, Sulfur Division	24	23	0
Oklahoma Veterans Center, Talihina Division	28	23	3
Okmulgee Terrace	1	1	0
Osage Nursing Home, LLC	4	4	0
Oxford Glen at Owasso	25	21	4
Parkland Manor	1	0	0
Parkview Pointe Senior Living	1	1	0
Pauls Valley Care Center	1	1	0
Perry Green Valley Nursing Center, LLC	26	17	1
Pleasant Valley Health Care Center	49	44	0
Pocola Health & Rehab	59	56	3
Ponca City Nursing and Rehabilitation	67	55	4
Prairie House Assisted Living & Memory Care	7	5	0
Prairie Pointe at Stroud	10	9	0
Primrose Retirement Community of Shawnee	12	10	0
Primrose Retirement Community of Stillwater	3	3	0

Facility	Cases	Recovered**	Deaths
Providence House	3	3	0
Providence Place	1	1	0
Purcell Care Center, LLC	40	34	2
Quail Creek Senior Living	23	18	4
Quail Ridge Living Center, Inc (Colcord, OK)	34	33	1
Quail Ridge Senior Living	26	19	6
Quinton Manor Nursing Home	10	10	0
RT 66 Residential Care Home, LLC	7	4	0
Rainbow Health Care Community: Nursing Home	71	62	4
Rambling Oaks (Norman)	28	23	2
Rambling Oaks Courtyard Assisted Living & Memory Care	8	6	0
Ranch Terrace Nursing Home	21	19	2
Ranchwood Nursing Center	32	31	1
Reliant Living Center	11	9	0
Reliant Living Center of Del City	2	2	0
River Oaks Skilled Nursing	41	39	2
Riverside Health Services LLC	14	4	0
Robert M Greer Center	1	1	0
Rolling Hills Care Center	26	21	2
Ruth Wilson Hurley Manor	74	63	5
Saint Simeons Episcopal Home	21	18	0
Sand Plum Assisted Living Community	4	3	1
Sand Springs Nursing and Rehabilitation	6	6	0

Facility	Cases	Recovered**	Deaths
Seiling Nursing Center	7	6	1
Seminole Care and Rehabilitation Center	76	69	3
Seminole Pioneer Nursing Home	20	17	0
Seminole Place	1	1	0
Senior Star The Brook	3	3	0
Senior Suites Healthcare	11	10	1
Senior Village	11	7	2
Sequoyah East Nursing Center, LLC	13	13	0
Sequoyah Manor	55	49	3
Sequoyah Pointe Living Center	24	20	1
Shady Rest Care Center	27	27	0
Shanoan Springs Nursing and Rehabilitation	62	55	5
Share Medical Center	3	3	0
Shattuck Nursing Center	5	4	0
Shawn Manor Nursing Home	2	2	0
Shawnee Care Center	34	34	0
Shawnee Colonial Estates Nursing Home	71	65	6
Sherwood Manor Nursing Home	13	10	2
Shiloh Manor	2	2	0
Sienna Extended Care & Rehab	37	36	1
Skiatook Nursing Home	43	37	6
Sommerset Neighborhood	15	13	1
South Park East	45	40	2

Facility	Cases	Recovered**	Deaths
South Pointe Rehabilitation and Care Center	179	155	14
Southbrook Healthcare, Inc.	34	31	1
Southern Hills Rehabilitation Center	83	71	10
Southern Oaks Care Center	55	43	4
Southern Plaza Assisted Living and Memory Care	28	27	0
Southern Pointe Living Center	40	31	6
Spanish Cove Housing Authority	12	12	0
Spiro Nursing Home, Inc.	39	39	0
St. Ann's Skilled Nursing and Therapy	83	67	15
St. Katharine Drexel Retirement Center	7	7	0
Stilwell Nursing Home, LLC	26	21	3
Stonecreek Assisted Living and Memory Care	3	3	0
Storey Oaks	48	46	0
Stroud Health Care Center South	7	7	0
Summers Healthcare, LLC	30	29	0
Sunset Estates of Purcell	80	75	4
Tamarack Retirement Center	18	14	2
Teal Creek Assisted Living & Memory Care	4	4	0
Tealridge Assisted Living	9	9	0
Temple Manor Nursing Home	43	35	7
Ten Oaks Place	10	5	4
The Arbors Assisted Living Center	8	7	0
The Brentwood Senior Living	20	13	1

Facility	Cases	Recovered**	Deaths
The Chateau	11	7	2
The Commons	54	52	0
The Commons - AL	1	1	0
The Cottage Extended Care	25	15	5
The Courtyards at Claremore Assisted Living	7	5	1
The Courtyards at Magnolia Creek	9	9	0
The Fountains at Canterbury Health Center	31	27	1
The Gardens	15	13	1
The Gardens at Rivermont	2	2	0
The Golden Rule Home	45	42	0
The Grand at Bethany Skilled Nursing and Therapy	4	4	0
The Health Center at Concordia	27	25	1
The Health Center at Concordia ALC	8	8	0
The Heaven House Elmwood	1	1	0
The Highlands at Owasso	30	24	4
The King's Daughters & Sons Nursing Home	11	11	0
The Lakes	11	6	1
The Linden at Stonehaven Square	15	10	5
The Living Center	31	25	3
The Lodge at Brookline	14	12	2
The Mansion at Waterford	21	19	2
The Neighborhoods at Baptist Village of Ada	3	3	0
The Neighborhoods at Baptist Village of Elk City	8	8	0

Facility	Cases	Recovered**	Deaths
The Neighborhoods at Baptist Village of Okmulgee	1	1	0
The Oaks Healthcare Center	3	3	0
The Parke Assisted Living	6	3	1
The Regency Skilled Nursing and Therapy	7	5	0
The Renaissance of Stillwater - Assisted Living	3	3	0
The Springs Skilled Nursing and Therapy	39	27	3
The Timbers Skilled Nursing and Therapy	64	53	7
The Veraden	4	4	0
The Villages at Southern Hills	81	65	13
The Willows	1	1	0
The Wilshire Skilled Nursing and Therapy	4	4	0
The Wolfe Living Center at Summit Ridge	14	11	1
Tidwell Living Center	1	1	0
Timberwood Assisted Living & Memory Care	1	1	0
Touchmark at Coffee Creek	5	5	0
Town Village Assisted Living	1	1	0
Town of Vici Nursing Home	17	17	0
Tulsa Assisted Living and Memory Care	3	3	0
Tulsa Nursing Center	31	28	1
Tuscany Village Nursing Center	22	19	1
Tuttle Care Center	26	24	2
University Park Skilled Nursing & Therapy	64	57	3
University Village	36	29	3

Facility	Cases	Recovered**	Deaths
Via Christi Village Ponca City	71	65	3
Vian Nursing & Rehab, LLC	17	10	1
Victorian Estates	2	2	0
Village Health Care Center	11	11	0
Village Lodge of Ardmore Village	9	8	1
Village at Oakwood	8	7	1
Village on the Park	40	32	6
Villagio of Oklahoma City	1	1	0
Wagoner Health & Rehab	28	20	0
Walnut Grove Living Center	67	53	12
Warr Acres Nursing Center	19	16	1
Washita Valley Living Center	34	32	1
Weatherwood Assisted Living and Memory Care	10	10	0
Wellington Parke, LLC	3	3	0
West Wind Assisted Living	21	19	1
Westbrook Gardens	6	5	1
Westbrook Healthcare, Inc	19	18	1
Westhaven Nursing Home	77	70	2
Westview Cottages	8	6	0
Wewoka Healthcare Center	7	6	0
Whispering Oaks	1	1	0
Wildewood Skilled Nursing and Therapy	5	4	1
Wildwood Care Center, Inc	26	18	2

Facility	Cases	Recovered**	Deaths
Wilkins Health and Rehabilitation Community	19	18	0
Willow Creek Health Care	1	1	0
Willow Haven Nursing Home	30	24	4
Willow Park Health Care Center	65	55	6
Willow Place	1	0	0
Willowood at Mustang Assisted Living and Memory Care	4	4	0
Wilson Nursing Center	21	10	0
Windridge Nursing and Rehabilitation Center	14	11	2
Windsor Hills Nursing Center	6	5	1
Woodland Park Home, Inc	5	4	0
Woodlands Skilled Nursing & Therapy	3	2	0
Woodview Home, Inc.	13	11	0
Woodward Skilled Nursing and Therapy	32	28	3
York Manor Nursing Home	42	39	2
Zarrow Pointe	14	10	2
Total	11,423	9,634	902

^{**}Recovered: Currently not hospitalized or deceased and 14 days after onset/report.

ACKNOWLEDGEMENT

The weekly report is made by possible through the efforts of county and city public health and healthcare professionals	

NOTES

Every effort is made to ensure accuracy and the data is up-to-date for the time period reported.

For daily updates on COVID-19, please visit https://coronavirus.health.ok.gov/

DISCLAIMER

The purpose of publishing aggregated statistical COVID-19 data through the OSDH Dashboard, the Executive Order Report, and the Weekly Epidemiology and Surveillance Report is to support the needs of the general public in receiving important and necessary information regarding the state of the health and safety of the citizens of Oklahoma. These resources may be used only for statistical purposes and may not be used in any way that would determine the identity of any reported cases.